

OONERFOOTBALL

UKLAH	<u>UIVIA SCHEDULE</u>
Διια 30	NUBLH LEXVS (EUX,

NORTH TEXAS (FOX)	W, 37-3
at Alabama (ESPN)	W, 20-13
FRESNO STATE (PPV)	W, 52-28
UCLA (ABC)	W, 59-24
at Iowa State (TBS)	6 p.m.
vs. Texas at Dallas	tba
MISSOURI	tba
at Colorado	tba
OKLAHOMA STATE	tba
TEXAS A&M	tba
BAYLOR	tba
at Texas Tech	tba
Big 12 Championship (at K	(ansas City)
	at Alabama (ESPN) FRESNO STATE (PPV) UCLA (ABC) at lowa State (TBS) vs. Texas at Dallas MISSOURI at Colorado OKLAHOMA STATE TEXAS A&M BAYLOR at Texas Tech

OKLAHOMA COACH STAFF

Bob Stoops, head coach (F)

Mike Stoops, assoc. head coach/co-def. coor. (F)

Chuck Long, offensive coordinator/QB (P)

Brent Venables, co-defensive coordinator/LB (F)

Cale Gundy, running backs (F)

Jackie Shipp, defensive line (F)

Kevin Sumlin, tight ends (P)

Kevin Wilson, running game coordinator/OL (F)

Bobby Jack Wright, defensive ends (P)

Darrell Wyatt, receivers (F)

Game day location: F -- Field, P -- Press Box

OU ATHLETICS MEDIA RELATIONS

Main football contacts ...

Director of Media Relations	Kenny Mossman*
Office phone	405-325-8231
Fax	405-325-7623
E-mail	kmossman@ou.edu
Home phone	405-321-2220
Assistant Director	Danielle Felter*
E-mail	dfelter@ou.edu
Assistant Director	Chris Freet*
E-mail	cfreet@ou.edu



SoonerSports.com

OKLAHOMA SOONERS (4-0, 0-0) vs. Iowa State Cyclones (2-2, 0-0) Oct. 4. 2003 • 6 p.m. Jack Trice Stadium • Ames, Iowa

SCENE SETTER

After two straight home games then a bye week, Oklahloma begins defense of its Big 12 championship at Iowa State. OU, which doesn't play at home until Oct. 18, went unbeaten in nonconference play for a fourth straight season, a first in school history. Iowa State, which is playing a ranked opponent for the third time in as many weeks, is back home after suffering a 24-16 loss at Northern Illinois last Saturday. The Cyclones, who are also opening league play with this game, will be looking to snap a two-game losing streak.

THE POLLS

Oklahoma is No. 1 in both the Associated Press and ESPN/USA Today polls. Iowa State is not ranked heading into this game.

SERIES HISTORY

Oklahoma leads the series, 64-5-2, including a 31-2-1 mark in games played at Ames. The Sooners have won the last eight games in the series dating back to a 33-31 Cyclone triumph at Norman in 1990. OU has won the last 18 meetings between the two in Ames. Last season in Norman, the matchup featured a pair of top 10 teams with OU at No. 2 and ISU at No. 9. The Sooners raced to a 35-0 halftime lead and posted a 49-3 victory.

LAST MEETING


Oklahoma entered the game ranked No. 2 in the polls, while Iowa State came in No. 9 in the AP poll and No. 13 in the ESPN/USA Today Coaches poll. A guick start by OU kept the game from living up to the hype. The Sooners blocked ISU's first punt and recovered it in the end zone for a touchdown. It was the beginning of OU's 35 unanswered points to start the game. The final was 49-3 with the point total representing Oklahoma's best-ever against a top 10ranked opponent. OU rushed for 199 yards, while limiting Cyclone quarterback Seneca Wallace to just 4-of-22 passing. He was picked off three times. The Sooners logged 25 first downs while limiting the visitors to five.

THE COACHES

Oklahoma: Bob Stoops (lowa '78), now in his fifth season with the Sooners, is 47-9 overall. He is 3-1 in bowls, 3-0 in January bowls, 2-0 in BCS games, 26-7 vs. the Big 12, 15-5 vs. the Big 12 South, 11-2 vs. the Big 12 North, 2-0 in the Big 12 Championship game, 21-2 vs. nonconference foes, 26-1 at home, 13-6 on the road, 8-2 on neutral fields and 2-0 vs. Iowa State. lowa State: Dan McCarney (lowa, 1975) is 38-59 in his ninth season at lowa State. He is 0-4 against Oklahoma.

ON THE AIR

TBS has the national cablecast. The broadcast team is Ron Thulin (play by-play), Charles Davis (color), Erin Andrews (sideline) and Craig Sager (sideline). This marks OU's third appearance on TBS (last year's games against South Florida and Texas Tech also were shown on the Superstation). The Sooner Network has the radio call with Bob Barry, Sr., (play-by-play), Merv Johnson (color) and Mark Rodgers (sideline).



OU Tops Big 12 Grad Rates

University of Oklahoma has announced that its students athletes achieved a record graduation rate of 74%, leading the Big 12 Conference. The graduation rate was announced as part of a national release by the NCAA. This report, which measures the class that entered in 1996, recognizes OU as one of 15 institutions that will receive a \$20,000 achievement award sponsored by *USA Today*. The OU rate, which showed a 40% hike, experienced the greatest increase in I-A. OU also announced a record rate in football of 65%, which ranks No. 2 in the Big 12 behind Baylor's 75%. Eleven of 17 football players graduated. Four of the six who did not transferred in good academic standing.

TEAM COMPARISON

	OU	ISU
Record	4-0	2-2
Scoring Offense	42.0	25.5
Scoring Defense	17.0	23.5
First Downs	83	80
Opp. First Downs	59	57
Rushing Yards	125.5	171.0
Rushing Defense	108.2	156.0
Passing Yards	288.5	227.8
Passing Defense	140.0	154.5
Total Offense	414.0	398.8
Total Defense	248.2	310.5
Interceptions	6-5.7	1-9.0
Punt Returns	20-17.9	25-9.3
Kickoff Returns	7-17.3	12-20.2
Fumbles Lost	3-0	6-1
Penalties	26-225	20-187
Field Goals	7-8	6-7

BEST IN MODERN ERA

By victories, here are the top college football programs since WWII ...

<u>5</u>	
Oklahoma	484
Penn State	468
Alabama	467
Nebraska	464
Texas	450
Michigan	447
Ohio State	447
Tennessee	445
Notre Dame	438
USC	422

ABOUT THE OPPONENT

lowa State was idle on Sept. 20 then returned to action last week and suffered a 24-16 setback at Northern Illinois. Here is more on the Cyclones \dots

- ISU opened with a pair of home wins over I-AA Northern Iowa (17-10) and Ohio (48-20). The Cyclones then dropped 40-21 home decision to in-state rival Iowa.
- QB Austin Flynn has completed 63-of-119 passes for 831 yards with four touchdowns and four interceptions. His top target has been Lane Danielsen, who has 14 grabs for 237 yards and a pair of TD. The ground attack is led by Michael Wagner, whose 63 attempts have gone for 299 yards and two touchdowns, although Flynn also has rushed for 231 yards. Iowa State's top tackler is LB Brandon Brown, who has 38 stops. Kicker Adam Bike is 5-of-6 on field goals this season and has made all 12 PAT tries.

OU-IOWA STATE TIES

- Iowa State Athletics Director Bruce Van De Velde was senior associate athletics director at Oklahoma for two years from 1999-2000.
- Dan McCarney was lowa's defensive line coach during the player careers of OU coaches Bob Stoops, Mike Stoops and Chuck Long.
- Oklahoma defensive ends coach Bobby Jack Wright and Iowa State offensive coordinator Steve Brickey coached together at Texas from 1987-91.
- Iowa State strength and conditioning coach Matt McGettigan was an assistant to OU's Jerry Schmidt when both were at Notre Dame.

OKLAHOMA'S LAST GAME

A record-setting performance by Antonio Perkins propelled Oklahoma to a 59-24 thumping of UCLA in Norman on Sept. 20 ...

- Perkins established NCAA marks with three punt returns for touchdowns and 277 punt return yards (seven attempts). The three TDs eclipsed the mark of two held by several players, while the yardage broke the record of 219 (five returns) by BYU's Golden Richards against North Texas in 1971.
- It was the highest point total against UCLA since Washington scored 61 on Nov. 14, 1970.
- OU trailed, 10-7, after one quarter, the first time the Sooners had trailed in five games dating back to last season.
- The Sooners had 354 total yards, but lost three potential possessions with Perkins' punt returns for touchdowns. The OU defense also scored once on Eric Bassey's 34-yard interception return
- UCLA scored 24 points. One offensive drive covered just six yards and another touchdown came on a kickoff return. Eleven of the Bruins' 16 possessions were over in three plays or less.

SOONERS NO. 1

Oklahoma is ranked No. 1 in both polls and was the preseason No. 1, too. It is the ninth time overall and the first time since 1987 that the Sooners have entered a year atop the AP rankings. In four of those seasons, OU went on to win the national championship.

- The Sooners are 62-6-0 when carrying the No. 1 ranking.
- Oklahoma has the third-longest active streak in terms of consecutive weeks in the AP rankings. Michigan tops the list at 82, followed by Miami at 60 and OU at 58.

BIG 12 OPENER

- OU is 33-23 in Big 12 play since the conference formed for the 1996 season. Since Bob Stoops arrived (1999), the Sooners are 25-7 against the league (8-16 before his arrival).
- The Sooners were Big 12 champions in 2000 and 2002. OU has won 38 conference championships over its history.
- Oklahoma is 3-4 in Big 12 openers, but 3-0 over the last three seasons. This is the first time that OU and Iowa State have squared off in a Big 12 opener.

SEE YOU IN SEPTEMBER

Bob Stoops' Oklahoma teams just finished off another unbeaten September. The Sooners are now 15-0 in the ninth month under their current coach. The October mark is 10-4.

OU IN THE POLLS

Oklahoma in the polls under Bob Stoops	
Date	AP Poll
• 2003	AF FUII
Oct. 4	No. 1
Sept. 20	No. 1
	No. 1
Sept. 13 Sept. 6	No. 1
Aug. 30	No. 1
• 2002	INU. I
Jan. 5	No. 5
Dec. 7	No. 8
	No. 4
Nov. 30 Nov. 23	No. 4
Nov. 16	No. 4
Nov. 9	No. 4
Nov. 2	No. 2
Oct. 19	No. 2
Oct. 17	No. 2
Oct. 12	No. 3
Sept. 28	No. 2
Sept. 14	No. 2
Sept. 7	No. 2
Aug. 30	No. 1
• 2001	110. 1
Jan. 4	No. 6
Jan. 1	No. 10
Dec. 1	No. 11
Nov. 24	No. 4
Nov. 3-Nov. 17	No. 3
Oct. 20-27	No. 2
Aug. 25-Oct. 13	No. 3
• 2000	
Nov. 4-Jan. 3	No. 1
Oct. 28	No. 3
Oct. 14	No. 8
Oct. 7	No. 10
Sept. 30	No. 14
Sept. 23	No. 17
Sept. 9	No. 20

<u>WHEN OKLAHOMA IS NO. 1</u>	I (AP)	
• All	62-6	(91%)
Home		31-0
Away		23-3*
Neutral		8-3**
• vs Top 25	15-5	(75%)
Home		7-0
Away		3-2
Neutral		5-3
· vs Top 10	7-5	(58%)
Home		1-0
Away		2-2
Neutral		4-3
• vs #2		0-3***
Away		0-1
Neutral		0-2
• vs NR	47-1	(98%)
Home		24-0
Away		20-1
Neutral		3-0
• Bowls		2-2
 Big 12 Championship Game 		1-0

^{*} The three losses were 1978 Nebraska, 1986 Miami, and 2002 Texas A&M

GOOD USE OF PREP TIME

When Oklahoma meets Iowa State, it will have been 14 days since the Sooners' most recent game. Including season openers, bye weeks and bowls, OU has had more than the standard six days of preparation for 14 previous games during the Stoops era. The Sooners are 13-1 in those contests and have won by an average score of 35 to 13 ...

Date	Opponent	Reason for extra time	Loc.	OU Result
9/11/99	Indiana State	season opener	Н	W, 51-0
10/23/99	Texas A&M	bye week	Н	W, 51-6
12/31/99	Mississippi	bowl game (Independence)	N	L, 27-25
9/2/00	Texas-El Paso	season opener	Н	W, 55-14
9/23/00	Rice	bye week	Н	W, 42-14
10/28/00	Nebraska	bye week	Н	W, 31-14
1/3/01	Florida State	bowl game (Orange)	N	W, 13-2
8/25/01	North Carolina	season opener	Н	W, 41-27
9/29/01	Kansas State	bye week	Н	W, 38-37
1/1/02	Arkansas	bowl game (Cotton)	N	W, 10-3
9/28/02	South Florida	bye week	Н	W, 31-14
11/2/02	Colorado	bye week	Н	W, 27-11
1/1/02	Washington State	bowl game (Rose)	N	W, 34-14
8/30/03	North Texas	season opener	Н	W, 37-3

ATTENDANCE STREAK HITS FIVE

Oklahoma has played in front of at least 80,000 fans in five straight games dating back to the Rose Bowl. That's the longest such streak in school history. Depending on the number of games played, OU has a shot at playing in front of one million people this season. That has never happened before. OU drew a record 83,317 for its most recent home game (UCLA).

MAKING THEIR POINT(S)

Oklahoma scored at least 50 points in each of its last two games (52 vs. Fresno State, 59 vs. UCLA). That hadn't happened since 1990 when the Sooners did so in back-to-back games against Pittsburgh and Tulsa. The Sooners haven't reached 50 points in three straight since the last three games of the 1956 season -- 67-14 over Missouri, 54-6 over Nebraska and 53-0 over Oklahoma State. That '56 club won the national championship.

• OU has scored on its first possession in all four games -- field goals in the first three and a touchdown in the fourth.

PERKING UP

Data on punt returner extraordinaire Antonio Perkins ...

- He ranks No. 6 in the nation in average per return at 17.85. He's tops in touchdowns with three.
- · His three TD returns against UCLA gave him six for his career, just one off the longest-standing NCAA record, which also happens to be a Sooner record. OU's Jack Mitchell was the first of several to set the NCAA mark of seven from 1946-48. All six of Perkins' career returns have covered more than 50 yards.
- With 1,000 career punt return yards, Perkins ranks No. 2 at OU behind Jarrail Jackson, who had 1,238 from 1996-99.

TURNOVERS TURNED OFF

- Oklahoma has not lost a fumble this season (Ball State and Fresno State are the only others who can make that claim). Between 282 total plays and 34 returns, that's 316 ball-handling opportunities. The Sooners have put the ball on the ground three times, but recovered all three. OU opponents have fumbled nine times and lost two.
- OU has had fewer turnovers than its opponent in 13 of 18 games over the last two seasons.
- OU ranks No. 14 nationally in turnover margin at +1.25.

The three losses were 1950 Kentucky, 1963 Texas, 1987 Miami

^{**} The three losses were 1963 Texas, 1986 and 1987 Miami

OU BESTS AGAINST IOWA STATE

Rushing yards - 248 Steve Owens, 1969 (53 Rushes) Rushing TDs - 4 Owens 1968 & 69; Billy Sims, 1979

Passing Yards - 333 Cale Gundy, 1992 (21-28)

Completions - 24 Josh Heupel, 1999 (42 Att.)

TD Passes - 3 Cale Gundy, 1991

Receptions - 8 Eddie Hinton, 1966 (115 yards)

Rec. yards - 135 John Harrison, 1971 (5 Catches)

Rec. TDs - 2 Corey Warren, 1991 (5 Catches)

Tackles - 20 Daryl Hunt, 1976

Tackles for Loss - 5 Tony Casillas 1984 (5-25)

Sacks - 3 Tony Casillas 1984 3-20, Brian Bosworth 1984 3-12, Stacy Dillard 1991 3-10

Interceptions - 2, six players, most recent: Corey Ivy

Longest Field Goal - 52 yards Scott Blanton, 1993.

STREAKS

- 58 -- Number of consecutive games in which OU has scored at least one touchdown.
- 27 -- Consecutive sellouts at Gaylord Family -Oklahoma Memorial Stadium.
- 18 -- Number of consecutive wins by OU over non-conference opponents.
- 17 -- Number of consecutive games in which OU has thrown a touchdown pass.
- 12 -- Number of consecutive games in which OU has gone for it at least once on fourth down AND number of consecutive games since OU had more turnovers than an opponent
- 10 -- Number of consecutive games in which OU has completed at least 50% of its passes.
- 9 -- Number of consecutive home victories for the Sooners.
- 6 -- Current OU wining streak, which is third nationally among active streaks, trailing Ohio State (19) and USC (11).

SOONERS ON WATCH LISTS

Some of college football's most prestigious awards have listed OU players on their current watch lists ...

Camp -- Tommie Harris, Teddy Lehman

Butkus -- Teddy Lehman, Lance Mitchell

Groza - Trey DiCarlo

Hendricks -- Jonathan Jackson

Lombardi -- Teddy Lehman, Tommie Harris

Nagurski -- Everage, Harris, Lehman, Strait

Outland -- Tommie Harris

Rimington -- Vince Carter

Thorpe -- Brandon Everage, Derrick Strait

THE WHITE STUFF

QB Jason White tore his left ACL in the 2001 game at Nebraska. He then tore his right ACL in last season's game against Alabama. In neither case was he injured by contact.

- He has drilled 86-of-132 passes (.652) for 1,088 yards with 11 touchdowns and three interceptions. Threw two of his picks against UCLA and was hit on the release both times.
- White is now No. 13 on OU's career passing list with 1,950 yards, just 329 behind No. 12 Steve Davis. White has played in 15 games during his career.
- White has thrown 17 touchdown passes over his last nine games, only eight of which were starting assignments. In his eight career starts combined, White is 143-of-223 (.641) for 1,662 yards and 13 TDs with six interceptions. He did not play past the mid-point of the second quarter in two of those starts. OU is 7-1 in White's starts.
- The 64-yard TD from White to Brandon Jones (vs. North Texas) was a personal long for both. White's 56-yard pass to Mark Clayton (vs. Fresno St.) was the second-longest completion of his
- Rates high in several NCAA stats: No. 8 in points responsible for per game (16.5), No. 8 in the nation in pass efficiency (157.34), No. 16 in completions per game (21.5) and No. 20 in total offense per game (270.5).

BEST FOUR-GAME QB STARTS

Here is a look at the best four-game starts by Oklahoma guarterbacks ...

- Jason White's efficiency rating of 157.34 ranks No. 1 in OU history.
- · His 11 touchdowns are No. 2.

- His three interceptions are No. 3, but lowest among those with at least 10 TD tosses.
- Only Josh Heupel, who did it twice, can boast of a better completion percentage.
- *Only QBs with at least 50 attempts were considered ...

Jason Wh	nite	Att.	Comp.	Yards	Comp.%	Int.	TD	Eff.
2003	North Texas, W	35	23	248	65.71%	1	3	147.81
	Alabama, W	35	21	259	60.00%	0	2	141.02
	Fresno State, W	37	25	338	67.57%	0	4	179.98
	UCLA, W	25	17	243	68.00%	2	2	160.05
Totals		132	86	1088	65.15%	3	11	157.34
Nate Hyb		Att.	Comp.	Yards	Comp.%	Int.	TD	Eff.
2002	Tulsa, W	2	1	5	50.00%	0	0	71.00
	Alabama, W	30	16	251	53.33%	0	1	134.61
	UTEP, W	22	13	278	59.09%	0	2	195.24
	South Florida, W	30	19	177	63.33%	0	2	134.89
Totals		84	49	711	58.33%	0	5	149.08
Josh Heu	ipel	Att.	Comp.	Yards	Comp.%	Int.	TD	Eff.
1999	Indiana State, W 41	32	353	78.05%	1	5	185.74	
	Baylor, W	54	37	420	68.52%	2	3	144.78
	Louisville, W	42	29	429	69.05%	1	5	189.37
	Notre Dame, L	40	22	168	55.00%	1	3	110.03
Totals		177	120	1370	67.80%	5	16	156.99
Josh Heu		Att.	Comp.	Yards	Comp.%	Int.	TD	Eff.
Josh Heu 2000	i pel UTEP, W	36	18	274	50.00%	1	2	126.71
	UTEP, W Rice, W	36 35	18 27	274 324	50.00% 77.14%	1 2	2	126.71 162.33
	UTEP, W	36 35 32	18	274	50.00%	1	2 2 3	126.71
2000	UTEP, W Rice, W	36 35	18 27 24 29	274 324	50.00% 77.14%	1 2	2 2 3 1	126.71 162.33
	UTEP, W Rice, W Arkansas State, W	36 35 32	18 27 24	274 324 301	50.00% 77.14% 75.00%	1 2 1	2 2 3	126.71 162.33 178.70
2000 Totals Cale Gun	UTEP, W Rice, W Arkansas State, W Kansas, W	36 35 32 43 146 Att .	18 27 24 29 98 Comp .	274 324 301 346 1245 Yards	50.00% 77.14% 75.00% 67.44%	1 2 1 0 4 Int.	2 2 3 1 8 TD	126.71 162.33 178.70 142.71 151.36
2000 Totals	UTEP, W Rice, W Arkansas State, W Kansas, W dy TCU, W	36 35 32 43 146	18 27 24 29 98 Comp.	274 324 301 346 1245	50.00% 77.14% 75.00% 67.44% 67.12%	1 2 1 0 4	2 2 3 1 8	126.71 162.33 178.70 142.71 151.36
2000 Totals Cale Gun	UTEP, W Rice, W Arkansas State, W Kansas, W	36 35 32 43 146 Att .	18 27 24 29 98 Comp .	274 324 301 346 1245 Yards	50.00% 77.14% 75.00% 67.44% 67.12% Comp.%	1 2 1 0 4 Int.	2 2 3 1 8 TD	126.71 162.33 178.70 142.71 151.36
2000 Totals Cale Gun	UTEP, W Rice, W Arkansas State, W Kansas, W dy TCU, W Texas A&M, W Tulsa, W	36 35 32 43 146 Att . 24	18 27 24 29 98 Comp.	274 324 301 346 1245 Yards 246	50.00% 77.14% 75.00% 67.44% 67.12% Comp.% 66.67%	1 2 1 0 4 Int .	2 2 3 1 8 TD	126.71 162.33 178.70 142.71 151.36 Eff. 166.52
2000 Totals Cale Gun	UTEP, W Rice, W Arkansas State, W Kansas, W dy TCU, W Texas A&M, W	36 35 32 43 146 Att . 24 24	18 27 24 29 98 Comp. 16 13	274 324 301 346 1245 Yards 246 167	50.00% 77.14% 75.00% 67.44% 67.12% Comp.% 66.67% 54.17%	1 2 1 0 4 Int. 0 0	2 2 3 1 8 TD 1 2	126.71 162.33 178.70 142.71 151.36 Eff. 166.52 140.12
2000 Totals Cale Gun	UTEP, W Rice, W Arkansas State, W Kansas, W dy TCU, W Texas A&M, W Tulsa, W	36 35 32 43 146 Att . 24 24	18 27 24 29 98 Comp. 16 13	274 324 301 346 1245 Yards 246 167 149	50.00% 77.14% 75.00% 67.44% 67.12% Comp.% 66.67% 54.17% 68.42%	1 2 1 0 4 Int. 0 0	2 2 3 1 8 TD 1 2 3	126.71 162.33 178.70 142.71 151.36 Eff. 166.52 140.12 186.40
2000 Totals Cale Gun 1993	dy TCU, W Texas A&M, W Tulsa, W IOWA State, W Towas A&M, W Tulsa, W Iowa State, W	36 35 32 43 146 Att. 24 24 19 23	18 27 24 29 98 Comp. 16 13 13	274 324 301 346 1245 Yards 246 167 149 190 752 Yards	50.00% 77.14% 75.00% 67.44% 67.12% Comp.% 66.67% 54.17% 68.42% 60.87%	1 2 1 0 4 Int. 0 0	2 2 3 1 8 TD 1 2 3 0 6	126.71 162.33 178.70 142.71 151.36 Eff. 166.52 140.12 186.40 112.87
Totals Cale Gun 1993 Totals	dy TCU, W Texas A&M, W Tulsa, W IOWA State, W Towas A&M, W Tulsa, W Iowa State, W	36 35 32 43 146 Att. 24 24 19 23 90 Att. 26	18 27 24 29 98 Comp. 16 13 13 14 56 Comp. 10	274 324 301 346 1245 Yards 246 167 149 190 752 Yards	50.00% 77.14% 75.00% 67.44% 67.12% Comp.% 66.67% 54.17% 68.42% 60.87% 62.22%	1 2 1 0 4 Int. 0 0 0 2 2 Int. 0	2 2 3 1 8 TD 1 2 3 0 6 TD 3	126.71 162.33 178.70 142.71 151.36 Eff. 166.52 140.12 186.40 112.87 149.96
Totals Cale Gun 1993 Totals Bobby W	dy TCU, W Texas A&M, W Tulsa, W Iowa State, W Towas A&M, W Tulsa, W Iowa State, W	36 35 32 43 146 Att. 24 24 19 23 90 Att.	18 27 24 29 98 Comp. 16 13 13 14 56 Comp.	274 324 301 346 1245 Yards 246 167 149 190 752 Yards	50.00% 77.14% 75.00% 67.44% 67.12% Comp.% 66.67% 54.17% 68.42% 60.87% 62.22% Comp.%	1 2 1 0 4 Int. 0 0 0 2 2	2 2 3 1 8 TD 1 2 3 0 6 TD 3	126.71 162.33 178.70 142.71 151.36 Eff. 166.52 140.12 186.40 112.87 149.96 Eff.
Totals Cale Gun 1993 Totals Bobby W	dy TCU, W Texas A&M, W Tulsa, W Iowa State, W Towa State, W Tusa, W Towa State, W	36 35 32 43 146 Att. 24 24 19 23 90 Att. 26	18 27 24 29 98 Comp. 16 13 13 14 56 Comp. 10	274 324 301 346 1245 Yards 246 167 149 190 752 Yards	50.00% 77.14% 75.00% 67.44% 67.12% Comp.% 66.67% 54.17% 68.42% 60.87% 62.22% Comp.% 38.46%	1 2 1 0 4 Int. 0 0 0 2 2 Int. 0	2 2 3 1 8 TD 1 2 3 0 6 TD 3	126.71 162.33 178.70 142.71 151.36 Eff. 166.52 140.12 186.40 112.87 149.96 Eff.
Totals Cale Gun 1993 Totals Bobby W	dy TCU, W Texas A&M, W Tulsa, W Iowa State, W Arkansas, W	36 35 32 43 146 Att. 24 29 23 90 Att. 26 15	18 27 24 29 98 Comp. 16 13 13 14 56 Comp. 10 8	274 324 301 346 1245 Yards 246 167 149 190 752 Yards 172 128	50.00% 77.14% 75.00% 67.44% 67.12% Comp.% 66.67% 54.17% 68.42% 60.87% 62.22% Comp.% 38.46% 53.33%	1 2 1 0 4 Int. 0 0 2 2 Int. 0 2	2 2 3 1 8 TD 1 2 3 0 6 TD 3	126.71 162.33 178.70 142.71 151.36 Eff. 166.52 140.12 186.40 112.87 149.96 Eff. 132.11 142.35

SBC BIG 12 PLAYERS OF THE WEEK

Aug. 30 • CB Derrick Strait (defense)

Sept. 6 • P Blake Ferguson (special teams)

Sept. 20 · LB T. Lehman (defense); PR A. Perkins (ST)

RED ZONE

Opponent	Oklahoma	Орр
North Texas	4-4 (3 TD, 1 FG)	1-1 (1 FG)
Alabama	1-2 (1 FG)	2-2 (1 TD, 1 FG)
Fresno State	7-7 (7 TD)	3-4 (3 TD)
UCLA	3-3 (3 TD)	2-2 (2 TD)

POINTS OFF TURNOVERS

Points scored by the offense, defense or special teams after a fumble recovery or interceptions ...

Opponent	Oklahoma	Орр.
North Texas	7 (1 TD)	0
Alabama	3 (1 FG)	0
Fresno State	7 (1 TD)	0
UCLA	(14) 2 TD)	7 (TD)

Big Plays

Plays from scrimmage of 20+ yards			
	OU	Орр.	
North Texas	2 (2 rec.)	3 (1 ru., 2 rec.)	
Alabama	5 (5 rec.)	3 (3 rec.)	
Fresno State	4 (4 rec., 1 ru.)	3 (2 rec., 1 ru.)	
UCLA	4 (4 rec.)	1 (1 rec.)	

OU CAREER GAMES STARTED

Career Games Started since 1980

Started		Years
47	Anthony Phillips	1985-88
47	Keith Jackson	1984-87
46	R.D. Lashar	1987-90
46	Tim Lashar	1983-86
45	Brad Reddell	1989-92
44	Jarrail Jackson	1996-99
44	Scott Blanton	1991-94
44	Darrell Reed	1984-87
43	DERRICK STRAIT	1999-02
43	Buster Rhymes	1980-84

CATCHING ON

Oklahoma entered this season minus the top four pass catchers in school history (by receptions). RB Quentin Griffin, WR Curtis Fagan, WR Antwone Savage and TE Trent Smith all finished their eligibility last season. Couple that with the fact that Will Peoples, the top returning receiver with 39 catches a year ago, missed the first two games with a mild knee/ankle ailment, and the early-season performance by the receiving corps has been impressive ...

- Through his first two seasons of eligibility, Brandon Jones had nine receptions for 133 yards and three touchdowns. Through FOUR games this season, he has 26 catches for 298 yards and three touchdowns. In the opener against North Texas, Jones caught 10 passes for 121 yards and one touchdown. He also had a career-long grab of 64 yards in that game.
- Mark Clayton, a junior, is fashioning some impressive career numbers. In 29 games, he has 86 receptions for 1,231 yards and 10 touchdowns. He has five career 100-yard receiving games, including each of the last two. He is the first Sooner to exceed 100 yards in five games. Clayton's 56-yard reception against Fresno State was the longest of his career and his third of 50 or more yards.
- Jejuan Rankins' three-yard touchdown reception from Jason White in the first quarter of the opener against North Texas was the first reception and touchdown of his career. The last player to score a touchdown on his first career pass reception was Arthur Guess in 1987 against Tulsa on a 21-yard play. Rankins later caught another TD in the game.
- Mark Bradley had his first career reception at Alabama. He actually caught two passes in the game -- one for 35 yards and another for 44.

TREY GOOD FOR THREE

K Trey DiCarlo is off to a fast start this season...

- He has made 7-of-8 field goals.
- Four of his field goal makes came from 40 yards or longer. He had just three makes from at least 40 yards all of last season.
- Equaled his career-long field goal with a 46-yarder in the opener against North Texas.
- His miss at Alabama ended a string of six consecutive field goal makes dating back to the Rose Bowl. He has made 14 of his last 16 field goal attempts and now ranks No. 7 on the school's career list with 23.
- He has eight multiple field goal games including two this season.
- He has 14 touchbacks on kickoffs. Last year, he had just nine all season.

JA•MAUL

Oklahoma right tackle Jammal Brown is having an All-America type season. Through four games, he has 40 knockdowns and no sacks.

WILL THAT BE PAPER OR PLASTIC?

Oklahoma has launched 142 passing attempts this season, but has suffered just four sacks. The Sooner defense has 12 sacks.

- The Alabama game was the ninth in which a Stoops team did not surrender a sack. The others were the 1999 games against Indiana State, Texas A&M, Missouri and Iowa State; the 2000 game against Texas Tech; the 2001 game at Air Force and the 2002 outings against Texas Tech and Colorado.
- OU's defense registered six sacks at Alabama. Here's a look at the big sack games during Bob Stoops' time with the Sooners ...

Jan. 1, 2002	Arkansas (Cotton Bowl)	9 sacks
Nov. 23, 2002	Texas Tech	7 sacks
Sept. 6, 2003	at Alabama	6 sacks
Jan. 1, 2003	Washington State (Rose Bowl)	6 sacks
Sept. 30, 2000	Kansas	6 sacks

SPECIAL PLAYS

Here are special teams touchdowns and other big special teams plays during the Stoops era (touchdowns in italics) ...

- Brandon Daniels 89-yard kickoff return at Notre Dame, 1999 (TD)
- K Tim Duncan 4-yard pass from Patrick Fletcher vs. Texas on a faked FG, 1999 (TD)
- Seth Littrell 41-yard run on a faked punt vs. Texas A&M, 1999 (first down, eventual field goal)
- · Jarrail Jackson 70-yard PR vs. Missouri, 1999 (TD)
- J.T. Thatcher 81-yard punt return vs. Oklahoma State, 1999 (TD)
- Brandon Daniels pass to Antwone Savage vs. Mississippi on a faked punt, 1999 (incomplete)
- · J.T. Thatcher 66-yard PR vs. Arkansas St., 2000 (TD)
- J.T. Thatcher 60-yard PR vs. Baylor, 2000 (TD)
- Antwone Savage 88-yard KOR vs. North Carolina, 2001 (TD)
- Hunter Wall 33-yard pass from Antwone Savage vs.
 Kansas State on a faked punt, 2001 (TD)
- K Tim Duncan 10-yard run vs. Texas A&M on a faked field goal, 2001 (TD)
- · Antonio Perkins 91-yard PR vs. Tulsa, 2002 (TD)
- Antonio Perkins 82-yard PR vs. UTEP, 2002 (TD)
- Chris Chester 14-yard pass from holder Matt McCoy vs. Missouri on a faked field goal, 2002 (TD)
- Terrance Simms recovered blocked punt in end zone vs. Iowa State, 2002.
- Will Peoples recovered blocked punt in end zone vs. Texas Tech, 2002 (TD)
- Antonio Perkins 51-yard PR vs. Washington State, 2002 (TD)
- Blake Ferguson 22-yard pass to Michael Thompson vs. Alabama, 2003 (first down, eventual touchdown)
- Faked PAT vs. Fresno State, with Matt McCoy rushing 2003 (2 pt.)
- Antonio Perkins three PR for touchdowns (74, 84, 65) vs. UCLA in 2003

ABOUT THE SOONER DEFENSE

- OU ranks No. 5 nationally in total defense (248.25), No. 5 in pass efficiency defense (86.35), No. 17 in scoring defense (17.00) and No. 28 in rushing defense (108.25).
- Since 1999, no college team has more interceptions than Oklahoma's 88. The Sooners also have given up just 88 touchdowns in that time, which is second only to Southern Miss' 78.
- Oklahoma has forced at least one turnover in 50 of the 56 games over the last five years and has at least one interception in 38 of the last 44 contests. Perhaps even more impressive is the fact that OU has had multiple interceptions in 11 of the last 16 contests.
- Sooner opponents have completed 50% of their passes just 22 times in the 56 games coached by Stoops.
- OU foes have scored 14 or more points just 22 times in the last 56 games.
- Under Stoops, the Sooners have five shutouts. Opponents failed to score more than seven points in 19 of the 56 games.
- Last season, Oklahoma led the nation with 24 interceptions. It was the third straight season the team posted 20, a first at OU.
- Over its last three bowl games, all in January and two as part of the BCS, OU has given up a grand total of 19 points. Only two touchdowns have been scored against the Sooner defense.

ABOUT THE SOONER OFFENSE

- OU ranks No. 6 in the nation in scoring offense (42.00) and No. 6 in pass efficiency (159.64).
- With 212 yards against Fresno State, Oklahoma has now exceeded the 200-yard rushing mark in eight games over the last two seasons.
- OU ranked among the top 30 in the nation in scoring in each of Bob Stoops' four years.
- Last season, the Sooners rushed for 190.6 yards per game, an increase of 71.2 yards over the previous season.
- Under Bob Stoops, OU's offense has produced the career passing leader, the top four career receivers and the No. 4 career rusher in school history.
- Over the last five seasons, the Sooners have scored 54 TDs that covered 25 or more yards.
- The guick-striking offense has 152 scoring drives of two minutes or less under Bob Stoops.

MANY HAPPY RETURNS

A look at the OU special teams under Bob Stoops ...

- Kickoff Returns -- There have been 23 returns of 25 vards or more with four touchdowns.
- Punt Returns -- There have been 28 returns of 15 or more yards with 10 touchdowns.
- Interceptions -- There have been 38 returns of 10 or more yards with 10 touchdowns.
- Fumbles -- Two returns of 15 or more yards with two touchdowns.

SPECIAL? THEY'RE MORE THAN SPECIAL

A look at special teams notes from Bob Stoops' era as OU's head coach ...

- There have been 18 special teams touchdowns, including 11 in the last 27 regular season games. Those 11 came via four different plays -- five punt returns, two faked field goals, a blocked punt, a kickoff return and a faked punt. The special teams also own one safety.
- OU has returned four kickoffs and 10 punts for touchdowns.
- The Sooners have blocked 14 kicks.
- The current special teams rank No. 4 in the nation in punt returns (17.85).

SOONER STUFF

Under Bob Stoops, Oklahoma has held a double-digit lead in 48 of the 56 games ... twenty of the players listed on Oklahoma's depth chart are freshmen or sophomores ... the offensive line contains no seniors, but has a combined 103 starts.

\cap	г	г	г	NΙ	\sim
()	H	r	H	IV	SI

WR	9	Mark Clayton	5-11	187	Jr2L	
	4	Travis Wilson	6-3	216	So1L	
LT	60	Wes Sims	6-5	317	Jr2L	
	79	Chris Messner	6-7	270	FrRS	
LG	70	Kelvin Chaisson	6-5	303	So1L	
	52	Chris Bush	6-4	282	So1L	
<u>C</u>	50	Vince Carter	6-3	289	Jr2L	
	52	Chris Bush	6-4	282	So1L	
RG	77	Davin Joseph	6-4	312	So1L	
KG	73	John Flynn	6-1	242	JrSq	
	13	JOHITT IYIHI	0-1	242	JISY	
RT	55	Jammal Brown	6-6	313	Jr-2L	
<u>····</u>	69	Akim Millington	6-6	300	FrHS	
	07	7 iiiiii iyiiiiiiigtori	0.0	000	111110	
TE	86	Lance Donley	6-4	226	Sr3L	
	89	James Moses	6-3	246	Jr1L	
WR	3	Jejuan Rankins	5-11	172	So1L	
	29	Will Peoples	6-1	191	Jr2L	
WR	81	Brandon Jones	6-2	203	Jr2L	
	1	Mark Bradley	6-2	190	JrSq.	
QB	18	Jason White	6-3	221	Sr3L	
	12	Paul Thompson	6-4	201	So1L	
DD	47	Donalde Marilia	, 1	222	C* 01	
RB	47	Renaldo Works	6-1	220	Sr3L	<u>or</u>
	20	Kejuan Jones	5-9	187	So1L	
HB*	38	J.D. Runnels	6-1	246	So 11	
ПD	39	Dan Townsend	6-0	220	So1L FrHS	or
	<u>39</u> 44	Shawn Farria	6-0 6-1	231	SrSq	<u>or</u>
	44	SHAWH FAIHA	0-1	231	J1J4	

Roster Note: *TE Chris Chester wears No. 84 as his principle number. On occasion, he plays in the offensive line. During those times, he wears No. 65.*

DEFENSE

DE	49	Jonathan Jackson	6-3	235	Jr2L	
	92	Larry Birdine	6-4	254	FrRS	
DT	97	Tommie Harris	6-3	289	Jr2L	
	93	Kory Klein	6-2	281	Sr3L	
DT	94	Dusty Dvoracek	6-3	282	Jr2L	
	96	Lynn McGruder	6-3	290	Jr1L	
DE	80	Dan Cody	6-5	270	Jr2L	
	58	Calvin Thibodeaux	6-1	248	SoSq	
WLB	11	Teddy Lehman	6-2	243	Sr3L	
	48	Gayron Allen	5-10	220	Jr2L	
MLB	15	Wayne Chambers	6-3	225	So1L	
-	48	Gayron Allen	5-10	220	Jr2L	<u>or</u>
	44	Clint Ingram	6-2	230	So1L	
01 D	F0	D 1 1 1		0.40	0 41	
SLB	53	Pasha Jackson	6-3	240	Sr1L	
	36 57	Russell Dennison Smokey Hurst	6-3 6-1	240 244	So1L Sr2L	or
	37	Sillokey nuisi	0-1	244	SIZL	
СВ	28	Antonio Perkins	6-0	188	Jr2L	
<u>CD</u>	13	Eric Bassey	6-1	197	So1L	
	-10	Liio Bassey	0.	.,,	00. 12	
FS	7	Brandon Everage	6-0	202	Sr3L	
	23	Brodney Pool	6-3	198	So-1L	
		J				
SS	8	Donte Nicholson	6-2	210	JrTR	
	34	Matt McCoy	5-11	201	Sr3L	
СВ	2	Derrick Strait	5-11	195	Sr3L	
	21	Jowahn Poteat	6-1	191	So1L	
		SPECIAL	ISTS			
SNP	68	Jacob Rice	6-3	225	So1L	
H	34	Matt McCoy	5-11	201	Sr3L	
K	83	Trey DiCarlo	6-0	180	So1L	
<u>P</u>	87	Blake Ferguson	6-0	190	Jr-1L	
PR	28	Antonio Perkins	6-0	188	Jr2L	
	3	Jejuan Rankins	5-11	172	So1L	
KR	3	Jejuan Rankins	5-11	172	So1L	and
	00	A D	, ,	400	0 41	

6-0

182

So.-1L

28

Antonio Perkins

The Stoops Ledger

2002	Oklahoma, head coach (12-2)
2001	Oklahoma, head coach (11-2)
2000	Oklahoma, head coach (13-0)
1999	Oklahoma, head coach (7-5)
1998	Florida, defensive coordinator
1997	Florida, defensive coordinator
1996	Florida, defensive coordinator
1995	Kansas State, defensive coordinator
1994	Kansas State, defensive coordinator
1993	Kansas State, defensive coordinator
1992	Kansas State, defensive coordinator
1991	Kansas State, defensive coordinator
1990	Kansas State, defensive backs
1989	Kansas State, defensive backs
1988	Kent State, assistant coach
1987	Iowa, graduate assistant
1986	Iowa, graduate assistant
1985	Iowa, graduate assistant
1984	lowa, graduate assistant
1983	Iowa, volunteer assistant

Stoops' Honors

- 2003 East-West Shrine game Head Coach
- 2002 AFCA District IV Co-Coach of the Year
- · 2001 Hula Bowl Head Coach
- 2000 Associated Press Coach of the Year
- 2000 FWAA Coach of the Year
- 2000 Chevrolet Coach of the Year
- 2000 Walter Camp Coach of the Year
- 2000 Munger Award (Maxwell Football Club)
- 2000 Woody Hayes Award (Touchdown Club)
- 2000 Football News Coach of the Year
- 2000 Big 12 Coach of the Year
- 2000 Paul Bear Bryant Coach of the Year

Oklahoma's Head Coaches

A look at the top 10 by winning percentage ...

Bob Stoops	47-9-0	.839	
Barry Switzer	157-29-4	.837	
Bud Wilkinson	145-29-4	.826	
Vernon Parrington	9-2-1	.792	
Tom Stidham	27-8-3	.750	
Chuck Fairbanks	49-18-1	.728	
Jim Tatum	8-3-0	.727	
Bennie Owen	122-54-16	6.693	
Gary Gibbs	44-23-2	.652	
Fred Roberts	3-2-0	.600	

When Bob Stoops arrived at Oklahoma prior to the 1999 season, it had been five

seasons since the storied Sooner program had finished above .500, four since it last played in a bowl game.

In Stoops' first four seasons, OU captured a national championship, 43 victories and four bowl appearances. The lightning-quick return to national prominence was so complete as to almost obliterate perhaps the most impressive achievement of all ... the turnaround itself.

Few could have envisioned OU's dip in the middle '90's. Fewer

could have predicted the extent to which the Schooner would be righted under Stoops.

The head coach stubbornly points to the program as a whole when defining the resurgence. Humility aside, it is Stoops who deserve a lion's share of the credit ...

- · He is the first OU coach to take his first four teams to bowl games.
- · One of 18 head coaches hired on the D-I level in 1999, he has been the most successful of the class with a 47-9 mark.
- · More than 70 school records have been set during the his tenure.
- In 27 home games, his teams have out-scored their opponents 933-263.
- Every home game of his OU tenure has been a sellout.
- During his tenure, OU has 20 national television appearances, nine vists from ESPN's GameDay and five cover photos on Sports Illustrated.
- The team set a record football graduation rate of 65%, which ranked No. 2 in the Big 12 Conference in the most recently released figures.

If not for its meteoric pace, Stoops' career would read like a textbook rise in the coaching profession.

A four-year starter as a player at lowa, he began his coaching career in a volunteer

capacity at his alma mater in 1983. He worked through the ranks until he became co-defensive coordinator at Kansas State from 1991-95. With the Wildcats, he played a key role in the impressive turnaround. During his final four seasons there, K-State was 35-12 with three bowl appearances.

Then came a threeyear stint as Florida's defensive coordinator from 1996-98. It was during that time that the national spotlight

focused on his accomplishments. The move to a head coaching role was a hiring for the ages in Norman.

Stoops Against Ranked Teams
1999 • No. 23 Texas 38, OU 28 (n)
1999 • OU 51, No. 10 Texas A&M 6
2000 • No. 11 OU 63, No. 10 Texas 14 (n)
2000 • No. 8 OU 41, @ No. 2 Kansas St. 31
2000 • No. 3 OU 31, No. 1 Nebraska 14
2000 • No. 1 OU 35, @ No. 23 Texas A&M 31
2000 • No. 1 OU 27, No. 8 Kansas St. 24 (n)
2000 • No. 1 OU 13, No. 3 Florida State 2 (n)
2001 • No. 3 OU 38, No. 9 Kansas State 37
2001 • No. 3 OU 14, No. 5 Texas 3
2001 • @ No. 3 Nebraska 20, No. 2 OU 10
2002 • No. 2 OU 35, No. 3 Texas 24 (n)
2002 • @ No. 2 OU 49, No. 9 Iowa St. 3
2002 • @ No. 2 OU 27, No. 13 Colorado 11
2002 • @No. 4 OU 60, No. 23 Texas Tech 15
2002 • No. 8 OU 29, o. 12 Colorado 7 (n)
2002 • No. 8 OU 34, No. 7 Wash. St. 14 (n)
n-neutral field

Vs. Ranked Teams Then & Now

A look at what OU has done against ranked opponents in the five years prior to Bob Stoops' arrival, and in the five years since ...

1994-98 vs. Top 25 Teams	1-18-1
1999-03 vs. Top 25 Teams	15-2
1994-98 vs. Top 10 Teams	0-9
1999-03 vs. Top 10 Teams	11-1

OU CHART CLIMBERS	
Passing Yards • Career	
1. Josh Heupel (1999-000)	7,456
12. Steve Davis (1973-75)	2,036
13. JASON WHITE (1999-)	1,950
10.0.000	.,,,,,
Receptions • Career	
1. Quentin Griffin (1999-02)	169
10. P.J. Mills (1992-95)	87
11. MARK CLAYTON (2001-)	82
11. Jarrail Jackson (1996-99)	77
danam danasi. (1770 77)	
Receiving Yards • Career	
1. Antwone Savage (1999-02)	2,009
11. Quentin Griffin	1,337
12. Derrick Shepard (1983-86)	1,237
13. Josh Norman (1998-01)	1,177
14. MARK CLAYTON (2001-)	1,126
	.,.20
100-Yard Receiving Leaders • Career	
1. MARK CLAYTON (2001-)	5
Punt Returns Yards • Career	
1. Jarrail Jackson (1996-99)	1,238
2. ANTONIO PERKINS (2001-)	1,000
	,
Field Goals • Career	
1. Tim Duncan (1999-01)	48
6. Jeremy Alexander (1994-97)	31
7. TREY DiCARLO (2002-)	23
Tackles for Loss • Career	
1. Rocky Calmus (1998-01)	59
10. Three players tied	37
15. Torrance Marshall (1999-00)	36
16. Roy Williams (1999-01)	34
17. Martin Chase (1994-97)	33.5
18. TEDDY LEHMAN (2000-)	31.5
Interceptions • Career	
1. Darrell Royal (1946-49)	18
12. DERRICK STRAIT (2000-)	11
18. BRANDON EVERAGE (2000-)	9
Interceptions Return Yards • Career	
1. Darrol Ray (1976-79)	312
2. Rickey Dixon (1984-87)	303
3. DERRICK STRAIT (2000-)	270
Pass Deflections • Career	
1. DERRICK STRAIT (2000-)	44
1. Roy Williams (1999-01)	44
7. BRANDON EVERAGE (2000-)	25

LB Gayron Allen

OU's shortest linebacker at 5-10 ... had first career sack in season opener against North Texas.

DB Eric Bassey

Started every game at strong safety in '02, but moved to CB, in the spring ... one of the team's fastest players ... returned a tipped interception 34 yards for a touchdown vs. UCLA (his second career TD when coupled with a 45-yard fumble return against Alabama last season) ... also forced a fumble against the Bruins.

DE Larry Birdine

Redshirt freshman has a sack in two of the last three games ... playing time is steadily increasing.

WR/DB Mark Bradley

Spent much of the fall at cornerback, then moved to receiver when bothered by a slight knee injury ... two receptions for 83 yards at Alabama and a tackle in punt coverage ... sat out Fresno State game with a slight shoulder injury.

LT Jammal Brown

AP All-Big 12 last season ... a starter in 16 consecutive games ... has graded the highest of all the OU offensive lineman thus far ... 40 knockdowns and no sacks allowed.

C Chris Bush

Started game one at center ... may be OU's most versatile lineman ... could also see action at guard.

C Vince Carte

On preseason watch list for the Rimington Award ... slowed by a sore knee in the preseason, he got his first start at Alabama.

OG Kelvin Chaisson

Has started nine straight games at left guard.

LB Wayne Chambers

Sophomore became the starter in the middle when Lance Mitchell went down ... had seven tackles against UCLA in his first start.

WR Mark Clayton

Just the ninth player in school history with 10 career touchdown receptions, he got No. 10 against Fresno State ... became the 18th player in school history to log 1,000 career receiving yards during the game at Alabama ... has at least one reception of 40 or more yards in three straight games.

DE Dan Cody

Two sacks in each of the first two games ... entered the season with three career sacks ... also had six QB hurries at Alabama.

K Trey DiCarlo

On preseason watch list for Groza Award ... had made 7-of-8 field goals ... has 14 touchbacks on kickoffs.

TE Lance Donley

Blue collar worker who is the most experienced of OU's large tight end corp ... had no TD receptions through the first 37 games of his career and now has one in two straight.

DT Dusty Dvoracek

Started every game after not starting any games in his first two seasons ... second on the team with two sacks.

FS Brandon Everage

On the preseason watch list for the Thorpe Award after being a semifinalist for that award last season ... sat out the first game for disciplinary reasons, then logged 10 tackles, including one for loss at Alabama.

P Blake Ferguson

Off to a fabulous start with a 42.9-yard average on 16 punts ... three have been downed inside the 20 (one at the four and another at the one).

DT Tommie Harris

On watch lists for the Lombardi, Nagurski and Outland ... recovered from groin pull that slowed him in '02 ... got his first sack of the season at Alabama ... returned a fumble 14 yards against UCLA.

DE Jonathan Jackson

OU's most experienced defensive end with 16 career starts ... led the team with 18 hurries last season and is leading again this year with 11.

LB Pasha Jackson

 $\mbox{OU}\mbox{'s}$ starter on the strong side all of last season ... gives the Sooners a physical presence.

WR Brandon Jones

Plays in the outfield for OU baseball team ... highest per catch average last season ... career highs with 10 grabs for 121 yards vs. North Texas (had 64-yard TD grab, longest reception of his career) ... 47-yard TD catch at Alabama.

RB Kejuan Jones

Got his first career start at Alabama ... 20 carries for 63 yards at Alabama ... OU's top ground gainer this season with 67 attempts for 231 yards.

OG Davin Joseph

A true sophomore, he is already talked about as one of the most talented players OU has ever had at his position ... moved into a starting role for the Big 12 Championship and Rose Bowl games last season.

SOONER TESTING RESULTS

■ Strength - Bench	
OL/DL	Lbs.
Kory Klein	470
Vershon Sublet	470
Tommie Harris	470
Wes Sims	440
DE/LB/TE/QB/RB	Lbs.
Renaldo Works	440
Teddy Lehman	405
Jason White	315
DB/WR	Lbs.
Eric Bassey	325
Travis Wilson	325
Mark Bradley	300
Jowahn Poteat	290

■ Power - Vertical Jump

OL/DL	Inches
Lynn McGruder	35
Davin Joseph	31.5
Kory Klein	30.5
Jammal Brown	30.5

DE/LB/TE/QB/RB	Inches
Renaldo Works	37
Paddyson Chidi	36.5
Jonathan Jackson	35.5

DB/WR	Inches
Antonio Perkins	41.5
Brodney Pool	40.5
Mark Bradley	40
Derrick Strait	39.5
Will Peoples	38.5

■ Broad Jump

Ft./In.
9-11
9-11
9-0
9-0

DE/LB/TE/QB/RB	Ft./In.
Renaldo Works	10-2
Paddyson Chidi	10-2
Russell Dennison	10-2
Michael Thompson	10-0

DB/WR	Ft./In.
Antonio Perkins	10-11
Mark Bradley	10-7
Brodney Pool	10-6
Jejuan Rankins	10-6'

■ 40-Yard Time

OL/DL	Time
Jonathan Jackson	4.55
Dan Cody	4.58
Tommie Harris	4.68

40-Yard Time

WR/DB	Time
Mark Bradley	4.34
Eric Bassey, Brandon Jones	4.41
Antonio Perkins, Jejuan Rankins, Travis Wilson	4.42
•	

WR/DB	Time
Teddy Lehman	4.45
Renaldo Works	4.48
Kejuan Jones	4.56
_	

DT Kory Klein

Has 35 starts at Oklahoma ... string of 28 consecutive starts ended at Alabama.

One of three finalists for the Butkus Award last season ... one of the fastest linebackers in the country ... has broken up three passes, including two against Fresno State ... 14 tackles and an interception against UCLA.

S Matt McCov

Will play mostly in nickel and dime situations ... has seven career takeaways (five INT, two FR), including a pick in the North Texas game ... the holder for placements, he ran in a two-point conversion on a faked PAT against Fresno State.

DT Lvnn McGruder

Along with Mark Clayton, pulled several injured passengers from an automobile accident on I-35 over the summer ... in the strong four-man rotation at defensive tackle.

OT Chris Messner

Made a splash in preseason camp and started at right tackle in the opener ... has worked in a reserve role since that time.

LB Lance Mitchell

OU's top tackler last season with 124, he is out for the season after tearing his left ACL vs. Fresno State. Had surgery 9/22/03.

TE James Moses

Three catches for 30 yards in his first career start (vs. North Texas) ... started the first two games ... 28-yard grab against UCLA.

SS Donte Nicholson

JUCO transfer who was on campus for spring football ... touchdown-saving interception at Alabama ... also had eight tackles in that game ... first career sack came against UCLA.

WR Will Peoples

Slowed in camp by a knee ailment suffered in the first scrimmage ... missed the first two games, then had three grabs for 29 yards against Fresno State.

CB Antonio Perkins

One of the top return men in college football also draws the start at CB this season ... intercepted a pass at Alabama.

Started the opener at free safety and had a career-best 11 tackles ... first career interception against Fresno State.

WR Jejuan Rankins

Two touchdowns vs. North Texas in first career start.

Starter at H-back ... excellent blocker and deceptively good receiver ... 17-yard reception at Alabama ... caught a TD pass against Fresno State.

DB Brandon Shelby

Used in extra DB sets ... HM All-Big 12 last season with no starts ... one INT, four sacks and two blocks in 2002.

Has 24 career starts, including 19 at left tackle ... came off the bench against North Texas, but has started since then ... will also get some work at guard.

CB Derrick Strait

On Thorpe and Nagurski Watch Lists ... Big 12 Defensive Player of the Week with seven tackles, 1 PBU and 1 FF vs. North Texas ... has the career leader for games started and consecutive starts by a defensive back, saw his streak end at 43 when he was sidelined for the UCLA game ... currently ranks No. 10 in career games started (tracked only since 1980).

OB Paul Thompson

Rangy QB with a quick release and good running ability ... Hit 5-of-6 for 38 yards and one TD in opener ... had a 50-yard rush against Fresno State, the longest by a Sooner quarterback since 1998.

OB Jason White

See notes earlier in this release.

OU Player/Team Stats In the NCAA Rankings

ream	
Scoring Offense	42.0 (6)
Scoring Defense	17.0 (27)
Passing Offense	288.50 (21)
Passing Defense	140.0 (5)
Rushing Offense	125.50 (80)
Rushing Defense	108.25 (28)
Total Offense	414.0 (37)
Total Defense	248.25 (5)
Kickoff Returns	17.3 (102)
Punt Returns	17.85 (4)

Net Punting	34.3 (85)
Turnover Margin	+1.25 (14)
Pass Eff. Offense	159.64 (6)
Pass Eff. Defense	86.35 (5)
Individual	
Total Offense	Jason White,270.5 (20)
Punt Returns	Antonio Perkins, 17.85 (6)
Pass Efficiency	Jason White, 157.34 (8)
Scoring	Trey DiCarlo, 10.00 (14)
Field Goals	Trey DiCarlo, 1.75/game, (13)

INTERVIEWS

Bob Stoops will do general interviews following Monday through Thursday practices. All other requests for interviews must be submitted to the media relations office at least 24 hours prior to the scheduled interview.

Every Monday morning, Coach Stoops will take part in the Big 12 Conference teleconference. Interested media representatives may call the Big 12 Conference office (214) 742-1212 to find out more about the teleconference. The briefings originate from conference headquarters on the 28th Floor of the Wyndham Anatole Hotel, 2201 Stemmons Freeway, Dallas, Texas 75207-2805.

Media wishing to attend the sessions at the conference office may do so. Those media wishing to dial into the conference should contact the Big 12 office for the phone number. This number is for media use ONLY, and media should identify themselves with media affiliations when accessing the call. The order of head coaches and other participants is:

10:00 - Mark Mangino, Kansas

10:10 - Bob Stoops, Oklahoma

10:20 - Les Miles, Oklahoma State

10:30 - Bill Snyder, Kansas State

10:40 - Gary Pinkel, Missouri

10:50 - Mike Leach, Texas Tech

11:00 - Guy Morriss, Baylor

11:10 – Dan McCarney, Iowa State 11:20 – Mack Brown, Texas

11:30 - Dennis Franchione, Texas A&M

11:40 - Gary Barnett, Colorado

11:50 - Frank Solich, Nebraska

Noon - Selected Student-Athletes

A replay of the briefing is available at 4 p.m. central time.

Each Tuesday during the season, OU will host a media luncheon inside the Barry Switzer Center, located on the south end of Memorial Stadium. The luncheon will begin at 11:15 a.m. with comments from the head coach of OU's opponent that week.

Lunch will be served at 11:30 a.m. and coach Stoops will address the attending media following lunch. There will also be a limited number of OU players on hand for interviews.

Assistant Coaches

Arrangements should be made through the media relations office. Most interviews will be conducted after practice Monday through Wednesday.

All interviews with players will take place at the media luncheon or after practice on Monday and Tuesday. Media should request players 24 hours in advance to allow the athletes to be notified about the interview. Players who attend the Tuesday luncheon will not be available following practice that day.

Post-game

Members of the Oklahoma Media Relations staff will escort media representatives to the appropriate locker room areas with five minutes remaining in the game. The home Oklahoma locker room, which is located behind the south end zone, is closed to the media at all times.

Head coach Bob Stoops and several Sooner players will be brought to the OU Red Room for interviews. The Red Room, which is located down the hall from the locker room, will be set up for writers to sit in front and camera operators may set up and shoot from the

At the beginning of the fourth quarter, interview requests will be collected. The top three OU players requested will be brought into the Red Room as soon as Coach Stoops is finished with his comments. Any other requested players will be brought into the room as soon as the first three players are finished.

The opposing head coach will meet with the media inside the opponent interview room. A representative from the OU Media Relations Office will be on hand to assist the media in finding this area. Interviews with the head coach and players from the visiting team will be based on the postgame policy of that institution.

PRACTICE

Practices will be open to the media for the first 15 minutes Monday, Tuesday and Wednesday. No practices will be open to fans unless previously announced. Members of the media are required to inform the media relations office when they plan to attend the beginning of a workout. Those in attendance are required to stay at the end of the practice field at all times unless escorted by a member of the media relations office.

VIDEO

Television outlets needing OU video highlights are directed to the Big 12's weekly satellite feed. feed is each Tuesday from Aug. 26-Dec. 9, 2003, from 3:30-4:30 p.m. (Central). Contact the conference office at (214) 742-1212 for more information and coordinates.

DAILY MEDIA AVAILABILITY

- ► Monday: Bob Stoops participates on the Big 12's Weekly Teleconference at 10:10 a.m. All coaches and players* available following practice. Practice is open to photographers for the first 15 minutes.
- ► Tuesday: Media Luncheon at 11:30 a.m. at the stadium. Coach Stoops' comments, beginning at noon, available via telephone to media only (contact Athletics Media Relations for more information). A few players also available. All coaches and players* who did not participate in the luncheon are available following practice. Practice open to photographers for first 15 minutes.
- ► Wednesday: Assistant coaches available following practice. Coach Stoops and players are not available. Practice is open to photographers for the first 15 minutes.
- ► Thursday: Bob Stoops available following practice. No player availability.
- Friday: No availability.
- ► Saturday: Post-game availability only.
- Some players have evening classes that could preclude post-practice interviews.

GAYRON ALLEN		Fumble recoveries	na	BRODNEY POOL	
Tackles	4, twice			Tackles	11, North Texas, 2003
Tackles for loss	1, twice	PASHA JACKSON		Tackles for loss	1, North Texas, 2003
Sacks	1, North Texas, 2003	Tackles	6, UTEP, 2002	Sacks	na
Interceptions	na _	Tackles for loss	2, Alabama, 2002	Fumble recoveries	na 1 FOUL 2002
PBU	na na	Sacks	2, Alabama, 2002	Interceptions	1, FSU, 2003
Fumble recoveries	1, Colorado, 2002	Interceptions	na 1 Alabama 2002	PBU	1, UCLA, 2003
ERIC BASSEY		Fumble recoveries	1, Alabama, 2002	JEJUAN RANKINS	
Tackles	6, twice	BRANDON JONES		Receptions	4, twice
Tackles for loss	2, twice	Receptions	10, North Texas, 2003	Receiving yards	67, FSU, 2003
Sacks	1, TAMU, 2002	Receiving yards	121, North Texas, 2003	TD receptions	2, North Texas, 2003
Fumble recoveries	1, TAMO, 2002 1, twice	Touchdown receptions	1, several	Long reception	35, FSU, 2003
Interceptions	1, several	Long reception	64, North Texas, 2003	Eorig reception	33, 1 30, 2003
Passes defended	2, Colorado, 2002	Punt returns	7, Tulsa, 2001	J.D. RUNNELS	
	_,,	Punt return yards	150, Tulsa, 2001	Rushing attempts	1,
MARK CLAYTON		Long punt return	56, Tulsa, 2001	Rushing yards	2,
Receptions	8, Baylor, 2001		55, 15,55, 255.	Rushing touchdowns	na
Receiving yards	129, Alabama, 2002	KEJUAN JONES		Longest rush	na
TD receptions	2, twice	Rushing attempts	25, Iowa State, 2002	Longest TD rush	na
Long reception	56, FSU, 2003	Rushing yards	89, Colorado, 2002	Receptions	3, FSU, 2003
		Rushing touchdowns	2, several	Receiving yards	18, FSU, 2003
DAN CODY		Longest rush	39, Tulsa, 2002	Touchdown Receptions	1, twice
Tackles	4, Kansas, 2000	Longest TD rush	8, twice		
Tackles for loss	2, twice	Receptions	2, UCLA, 2003	BRANDON SHELBY	
Sacks	2, North Texas, 2003	Receiving yards	18, FSU, 2003	Tackles	4, Iowa State, 2002
Fumble recoveries	1, several	Touchdown receptions	na _	Sacks	1, several
TDEV DIG: 5: 6		W0DV W ===		Fumble recoveries	na .
TREY DICARLO	4 TAMEL 0000	KORY KLEIN	/ Oldsham - Olds 2000	Interceptions	1, Missouri, 2002
Field goals made	4, TAMU, 2002	Tackles Tackles for less	6, Oklahoma State, 2000	PBU	na
Field goals attempted	4, twice	Tackles for loss	2, several	DEDDICK CEDAG	
	46, TAMU, 2002; North Texas, 2003	Sacks	1, several	DERRICK STRAIT	0
PAT made	8, UCLA, 2003	Interceptions Passes defended	1, Texas Tech, 2001	Tackles Tackles	8, several
PAT attempted	8, UCLA, 2003		na 1 North Tours 2001	Tackles for loss	2, twice
LANCE DONLEY		Fumble recoveries	1, North Texas, 2001	Sacks Fumble recoveries	1, twice 1, Colorado, 2002
Receptions	2, several	TEDDY LEHMAN		Interceptions	2, Oklahoma St., 2001
Receiving yards	26, FSU, 2003	Tackles	14, twice	Interception Yards	32, Nebraska, 2000
Touchdown receptions	1, twice	Tackles for loss	3, Alabama, 2002	PBU	3, North Carolina, 2001
Long reception	22, UCLA, 2003	Sacks	2, Washington St., 2002	100	3, North Garonna, 2001
Long reception	22, 0021, 2000	Interceptions	1, several	MICHAEL THOMPSON	
DUSTY DVORACEK		PBU	2, FSU, 2003	Tackles	9, twice
Tackles	9, Air Force, 2001	Fumble recoveries	1, several	Interceptions	1, Texas A&M, 2001
Tackles for loss	1, several		.,		.,
Sacks	1, twice	MATT MCCOY		PAUL THOMPSON	
Interceptions	na	Tackles	6, Tulsa, 2001	Completions	6, UTEP, 2002
Passes defended	na	Tackles for loss	1, Texas Tech, 2001	Attempts	10, UTEP, 2002
Fumble recoveries	na	Sacks	na	Passing yards	56, UTEP, 2002
		Fumble recoveries	1, several	Touchdown passes	1, UTEP, 2002
JERAD ESTUS		Interceptions	1, several	Long completion	14, UTEP, 2002
Rushing attempts	4, twice	PBU	3, Oklahoma State. 2001	Rushing attempts	4, FSU, 2003
Rushing yards	36, Tulsa, 2002			Rushing yards	48, FSU, 2003
Rushing touchdowns	1, Tulsa, 2002	LYNN MCGRUDER		Touchdowns rushing	1, FSU, 2003
Longest rush	11, Tulsa, 2002	Tackles	6, UTEP, 2002	Long rush	50, FSU, 2003
Longest TD rush	11, Tulsa, 2002	Tackles for loss	1, twice		
Receptions	1, North Texas, 2001	Sacks	<u>na</u>	TRAVIS WILSON	2
Receiving yards	1, North Texas, 2001	Interceptions	na na	Receptions	2, several
DDANDON EVEDACE		PBU Fumble recoveries	1, Tulsa, 2002	Receiving yards	22, UTEP, 2002
BRANDON EVERAGE Tackles	17, Colorado, 2002	Fumble recoveries	<u>na</u>	Touchdown receptions Long reception	1, twice 12, UCLA, 2003
Tackles for loss	2, Texas Tech, 2001	JAMES MOSES		Long reception	12, UCLA, 2003
Sacks	1, Iowa State, 2002	Receptions	3, North Texas, 2003	RENALDO WORKS	
Fumble recoveries	1, lowa State, 2002 1, Nebraska, 2001	Receiving yards	30, North Texas, 2003	Rushing attempts	19, UTEP, 2000
Interceptions	2, Iowa State, 2002	Touchdown receptions	na	Rushing yards	109, Arkansas State, 2000
Passes defended	4. lowa State, 2002	Long reception	28, UCLA, 2003	Rushing touchdowns	3, UTEP, 2000
. 20000 dololidod	1, 10Wd State, 2002	_ong.osopiion	20, 0001, 2000	Longest rush	75, Arkansas State, 2000
BLAKE FERGUSON		WILL PEOPLES		Longest TD rush	75, Arkansas State, 2000
Punts	8, Alabama, 2002	Receptions	6, Missouri, 2002	Receptions	4, North Carolina, 2001
Punting average	48.6, Alabama, 2003	Receiving yards	107, Missouri, 2002	Receiving yards	31, Kansas, 2001
Long punt	59, Alabama, 2003	Touchdown receptions	1, South Florida, 2002		
		Long reception	38, Missouri, 2002	JASON WHITE	
TOMMIE HARRIS				Completions	32, Baylor, 2001
Tackles	6, TAMU, 2002	ANTONIO PERKINS		Attempts	44, Baylor, 2001
Tackles for loss	3, Baylor, 2001	Tackles	9, FSU, 2003	Passing yards	343, Baylor, 2001
Sacks	2, Texas, 2002	Tackles for loss	1, several	Touchdown passes	4, twice
Interceptions	na	Interceptions	1, several	Long completion	56, FSU, 2003
Passes defended	1, three times	Interception for TD	1, UTEP, 2002	Rushing attempts	20, Baylor, 2001
Fumble recoveries	1, twice	Long interception return	50, UTEP, 2002	Rushing yards	120, Kansas, 2001
IONIATIIANI JAOVOON		PBU	3, South Florida, 2002	Touchdowns rushing	1, Kansas, 2001
JONATHAN JACKSON Tacklos	7 Alahama 2002	Punt returns Punt return yards	6, South Florida, 2002	Long rush	35, Kansas, 2001
Tackles Tackles for loss	7, Alabama, 2002	Punt return yards	150, South Florida, 2002		
Tackles for loss	2, twice 2, Washington State, 2000	Long punt return	91, Tulsa, 2002		
Sacks Interceptions	z, wasnington State, 2000 na	Punt return for TD	1, twice, 2002		
Passes defended	1, UCLA, 2003				
i asses ucitilutu	1, UCLA, 2003				

OKLAHOMA INDIVIDUAL Rushed for 100 yards

144, Quentin Griffin vs. Washington State, 1/1/03

Rushed for 200 vards

207, Quentin Griffin vs. Texas Tech, 11/23/02

Passed for 200 yards

243, Jason White vs. UCLA, 9/20/03

Passed for 300 yards

338, Jason White vs. Fresno State, 9/13/03

Passed for 400 yards

429, Josh Heupel at Louisville, 9/25/99

Had 100 yards receiving

118, Mark Clayton vs. UCLA, 9/20/03

Returned a punt for a touchdown

Antonio Perkins vs. UCLA, 9/20/03 (3x - 74, 84, 65)

Returned a kickoff for a touchdown

Curtis Fagan vs. North Carolina, 8/25/01 (88 yards)

Returned an interception for a touchdown

Eric Bassey vs. UCLA, 9/20/03 (34 yards)

Returned a fumble for a touchdown

Eric Bassey vs. Alabama, 9/7/02 (45 yards)

Returned a blocked field goal for a touchdown Darryl Bright vs. Texas Tech, 11/21/98 (48 yards)

Returned a blocked punt for a touchdown

Will Peoples vs. Texas Tech, 11/23/02

Rushed for three touchdowns

3, Quentin Griffin vs. Texas Tech, 11/23/02

Threw three touchdown passes

4, Jason White vs. Fresno State, 9/13/03

Caught three touchdown passes

4, Trent Smith at Kansas, 10/13/01

Kicked three field goals

3, Trey DiCarlo vs. North Texas, 8/30/03

Had a 70-yard run from scrimmage

72, Renaldo Works vs. North Texas, 8/8/01

Had a 70-vard pass completion

75, Nate Hybl to Antwone Savage, 9/29/01

Had 20 tackles

22, Rocky Calmus at Colorado, 10/30/99

Had 50-yard field goal

50, Jeremy Alexander vs. Texas Tech, 11/22/97

Had a 70-yard punt

71, Jeff Ferguson at Air Force, 9/1/01

OKLAHOMA TEAM

400 yards rushing

411 vs. Louisville, 9/27/97

300 yards rushing

329 vs. Texas Tech, 11/23/02

400 yards passing

429 at Louisville, 9/25/99

300 yards passing

344 vs. Fresno State, 9/13/03

500 yards total offense

556 vs. Fresno State, 9/13/03 30 first downs

32 vs. Fresno State, 9/13/03

50 points

59 vs. UCLA, 9/20/03

Scored a safety vs. Texas Tech, 11/23/02

Posted a shutout

68-0 vs. UTEP, 9/14/02

Held an opponent under 100 yards rushing

12 vs. Texas Tech, 11/23/02

Held an opponent under 100 yards passing

67 vs. Colorado, 12/7/02

Held an opponent under 200 total yards 193 vs. Colorado, 12/7/02

Held an opponent under 100 total yards

94 at Baylor, 11/4/00

Blocked a punt

vs. Texas Tech (11/23/02), recovered for TD

Blocked a field goal

vs. Colorado, 11/2/02

OPPONENT INDIVIDUAL

Rushed for 100 yards

122, Brian Calhoun, Colorado, 12/7/02

Rushed for 200 yards

213, Brad Smith, Missouri, 10/5/02

Passed for 200 yards

357, Josh Fields, Oklahoma State, 11/30/02

Passed for 300 yards

357, Josh Fields, Oklahoma State, 11/30/02

Passed for 400 yards

454, Steve Walsh, BYU, 12/29/94

Had 100 yards receiving

226, Rashaun Woods, Okla. State, 11/30/02

Returned a punt for a touchdown

80, Jeremy Bloom, Colorado, 12/7/02

Returned a kickoff for a touchdown

91, Muarice Drew, UCLA, 9/20/03 Returned an interception for a touchdown

73, Rod Babers, Texas, 10/12/02

Returned a fumble for a touchdown Kyle Shipley, Texas, 10/11/97

Returned a blocked punt for a touchdown Lance Taylor, Alabama, 9/7/02 (8 yards)

Rushed for three touchddowns

3, Ell Roberson, Kansas State, 9/29/01

Threw three touchdown passes

4, Josh Fields, Oklahoma State, 11/30/02

Caught three touchdown passes

3, Rashaun Woods, Oklahoma State, 11/30/02

Kicked three field goals

3, Chris Birkholz, Texas Tech, 11/20/99 Had a 70-yard run from scrimmage

80, Deuce McAllister, Mississippi, 12/31/99

Had a 70-yard pass completion

77, Mario Kinsey to Roger Ross, Kansas, 10/13/01 50-vard field goal

50, Tim Syndes, Oklahoma State, 1998

OPPONENT TEAM

400 yards rushing

409, Nebraska, 11/1/97

300 yards rushing

314, Colorado, 10/16/93

400 yards passing 485, Baylor, 12/29/94

300 yards passing

357, Oklahoma State, 11/30/02 500 yards total offense

506, Oklahoma State, 11/30/02

30 first downs

30, Iowa State, 11/13/99

50 points

51, Texas A&M, 11/15/97

Scored a safety

Kansas State, 9/29/01

Posted a shutout

29-0, Texas A&M, 11/7/98 Held OU under 100 yards rushing

-23, Alabama, 9/7/02

Held OU under 100 yards passing 49 vs. Texas Tech, 11/21/98

Held OU under 200 total yards

124 vs. Texas A&M, 11/7/98 Blocked a punt

Fresno State, 9/13/03 (twice)

Blocked a field goal attempt

Alabama, 9/7/02

THE SOONERS' RECORD WHEN 3-0 Playing at home 1-0 Playing on the road 0-0 Playing on a neutral field Playing at night 2-0 Playing during the day 2-0 4-0 OU scores on first possession Opponent scores on first possession 0-0 OU scores first 4-0 0-0 Opponent scores first OU leads after 1st quarter 3-0 Opponent leads after 1st quarter 1-0 OU leads at halftime 4-0 0-0 Opponent leads at halftime OU leads after 3rd quarter 4-0 Opponent leads after 3rd quarter 0-0 0-0 Game goes to overtime 4-0 OU has more total yards Opponent has more total yards 0-0 OU has more rushing yards 2-0 2-0 Opponent has more rushing yards 4-0 OU has more passing yards 0-0 Opponent has more passing yards 1-0 OU has more turnovers 3-0 Opponent has more turnovers 2-0 OU has more penalties Opponent has more penalties 2-0 OU has more time of possession 3-0 1-0 Opponent has more time of possession 1-0 OU has 100-yard rusher Opponent has 100-yard rusher 0-0 4-0 OU scores at least 20 points 3-0 Opponent scores at least 20 points OU throws for 300 yards 2-0 0-0 Opponent throws for 300 yards 3-0 Playing on natural grass Playing on artificial surface 1-0 2-0 OU defense scores 0-0 Opponent defense scores OU returns KO/Punt for touchdown 2-0 Opponent returns KO/Punt for touchdown 1-0

Individual

OFFENSE

Rushing Yards

248, Quentin Griffin vs. Texas, 2002 237, Quentin Griffin vs. Tulsa, 2002 207, Quentin Griffin vs. Texas Tech, 2002 201, Quentin Griffin vs. Air Force, 2001

188, Quentin Griffin vs. Colorado, 2002*

Rushing Attempts

32, Quentin Griffin vs. Texas, 2002

31, Quentin Griffin vs. Texas Tech, 2002 30, Quentin Griffin vs. Washington State, 2002

29, Quentin Griffin vs. Colorado, 2002*

26, Quentin Griffin vs. Air Force, 2001

Rushing Touchdowns

6, Quentin Griffin vs. Texas, 2000 3. six times

Passing Yards

429, Josh Heupel vs. Louisville, 1999

420, Josh Heupel vs. Baylor, 1999

390, Josh Heupel vs. Mississippi, 1999 374, Josh Heupel vs. Kansas State, 1999 372, Josh Heupel vs. Texas A&M, 1999

Pass Completions

39, Josh Heupel vs. Mississippi, 1999

37, Josh Heupel vs. Baylor, 1999

36, Nate Hybl vs. Tulsa, 2001

34, Nate Hybl vs. Texas Tech, 2001

31, Josh Heupel vs. Indiana State, 1999

31, Josh Heupel vs. Texas, 1999

31, Josh Heupel vs. Texas A&M, 1999

Pass Attempts

58, Josh Heupel vs. Colorado, 1999

54, Josh Heupel vs. Baylor, 1999 53, Josh Heupel vs. Mississippi, 1999

51, Nate Hybl vs. Texas Tech, 2001 50, Josh Heupel two times

Passing Touchdowns

5, Josh Heupel vs. Indiana State, 1999

5, Josh Heupel vs. Louisville, 1999

4, Jason White at Kansas, 2001

4, Jason White vs. Fresno State, 2003

3. nine times

Receptions

11, Trent Smith vs. Kansas, 2001

11, Josh Norman vs. Texas Tech, 2001

10, Brandon Jones vs. North Texas, 2003

10, Jarrail Jackson vs. Mississippi, 1999

10, Quentin Griffin vs. North Texas, 1999 9, Trent Smith vs. Tulsa, 2001

9, Quentin Griffin vs. Arkansas, 2001

9, Brandon Daniels vs. Texas Tech, 1999

Receiving Yards

148, Jarrail Jackson vs. Colorado, 1999

138, Antwone Savage vs. Kansas State, 2001 129, Mark Clayton vs. Alabama, 2002

121, Brandon Jones vs. North Texas, 2003

120, Josh Norman vs. North Texas, 2001

118, Mark Clayton vs. UCLA, 2003

Receiving Touchdowns

4, Trent Smith vs. Kansas, 2001

3, Curtis Fagan vs. Baylor, 2000

2. five times

Total Offense

410, Josh Heupel vs. Louisville, 1999

397, Josh Heupel vs. Baylor, 1999

397, Josh Heupel vs. Mississippi, 1999

377, Josh Heupel vs. Texas A&M, 1999

362, Nate Hybl vs. North Texas, 2001

All Purpose Yards

277, Antonio Perkins vs. UCLA, 2003 268, Brandon Daniels vs. Notre Dame, 1999

251, Quentin Griffin vs. Texas, 2002 236, Quentin Griffin vs. Tulsa, 2002

234, Quentin Griffin vs. Texas Tech, 2002

232, Antwone Savage vs. Kansas State, 2001

36, Quentin Griffin vs. Texas, 2000

24, Trent Smith vs. Kansas, 2001

24, Quentin Griffin vs. Baylor, 2002

24, Quentin Griffin vs. Tulsa, 2001

Touchdowns

6. Quentin Griffin vs. Texas. 2000

4, Trent Smith vs. Kansas, 2001

4, Quentin Griffin vs. Baylor, 2002

4, Quentin Griffin vs. Tulsa, 2001

DEFENSE

Tackles

22, Rocky Calmus vs. Colorado, 1999

20, Rodney Rideau vs. Notre Dame, 1999

19, Lance Mitchell vs. Missouri, 2002

17, Brandon Everage vs. Colorado, 2002

17, Rocky Calmus vs. Texas A&M, 2000

Interceptions

3, J.T. Thatcher vs. Kansas, 2000 2, Mike Woods vs. Oklahoma State, 1999

2, Roy Williams vs. North Texas, 2001

2, Brandon Everage vs. Iowa State, 2002

2, Derrick Strait vs. Baylor, 2002

SPECIAL TEAMS

Field Goals

4, Trey DiCarlo vs. Texas A&M, 2002

3, Trey DiCarlo vs. North Texas, 2003

3, Tim Duncan vs. North Carolina, 2001

LONGEST PLAYS

Rush

75, Renaldo Works vs. Arkansas State, 2000#

72, Renaldo Works vs. North Texas, 2001# 63, Quentin Griffin vs. Colorado, 2002

62, Quentin Griffin vs. Texas Tech, 2002# 61, Quentin Griffin vs. Baylor, 2002

75, N. Hybl to A. Savage vs. Kansas St., 2001#

74, J. Heupel to A. Savage vs. Kan. St., 2000#

73, J. Heupel to C. Fagan vs. Okla. State, 1999

68, N. Hybl to C. Fagan vs. Texas A&M, 2002#

65, N. Hybl to C. Fagan vs. Missouri, 2002#

73, Jeff Ferguson vs. Colorado, 1999 71, Jeff Ferguson vs. Air Force, 2001 66, Jeff Ferguson vs. Arkansas State, 2000

64, Jeff Ferguson vs. Texas, 1999

63, Jeff Ferguson vs. Texas A&M, 2001

Punt Return

91, Antonio Perkins vs. Tulsa, 2002#

84, Antonio Perkins vs. UCLA, 2003#

82, Antonio Perkins vs. South Florida, 2002#

81, J.T. Thatcher vs. Oklahoma State, 1999

74, Antonio Perkins vs. UCLA, 2003# 70, Jarrail Jackson vs. Missouri, 1999#

66, J.T. Thatcher vs. Arkansas State, 2000#

Kickoff Return

93, J.T. Thatcher vs. Kansas State, 2000

89, Brandon Daniels vs. Notre Dame, 1999#

88, Antwone Savage vs. North Carolina, 2001# 81, Antwone Savage vs. Texas, 2002

Interception Return

85, J.T. Thatcher vs. Texas Tech, 2000#

75, Derrick Strait vs. Baylor, 2002#

64, Brandon Everage vs. Colorado, 2002 52, Derrick Strait vs. Baylor, 2002 51, Cory Heinecke vs. Mississippi, 1999

Field Goal

47, Tim Duncan vs. Air Force, 2001

46, Trey DiCarlo vs. North Texas, 2003

46, Trey DiCarlo vs. Texas A&M, 2002 46, Tim Duncan vs. Texas Tech, 2000

46, Tim Duncan vs. Kansas State, 2000

45, Trey DiCarlo vs. Washington State, 2002

Fumble Return

69, Cory Heinecke vs. Air Force, 2001#

45, Eric Bassey vs. Alabama, 2002# 18, Roy Williams vs. Kansas State, 2001#

Team

Offense

First Downs 32 vs. Fresno State, 2003

30 vs. Baylor, 2000

30 vs. Indiana State, 1999

30 Baylor, 1999

30 vs. Texas A&M, 1999

28 vs. Baylor, 2001 28 vs. Texas, 2000

Rushing Yards 378 vs. Tulsa, 2002

329 vs. Texas Tech, 2002 301 vs. Iowa State, 1999 287 vs. Colorado, 2002*

266 vs. Texas. 2002

Rushing Attempts 66 vs. Iowa State, 2002

61 vs. Texas Tech, 2002

56 vs. Colorado, 2002 (2) 56 vs. Texas, 2000

46 vs. Washington State, 2002 46 vs. Texas, 2002

Passing Yards

429 vs. Baylor, 1999 429 vs. Louisville, 1999

390 vs. Mississippi, 1999 387 vs. Texas A&M, 2000

387 vs. Baylor, 1999

Pass Completions

39 vs. Tulsa, 2001

39 vs. Mississippi, 1999 38 vs. Baylor, 1999 34 vs. Texas A&M, 1999

33 vs. Texas Tech, 2001

Pass Attempts

58 vs. Colorado, 1999 56 vs. Baylor, 1999

54 vs. Mississippi, 1999 53 vs. Tulsa, 2001

53 vs. Texas A&M, 1999

Total Offense

557 vs. Baylor, 1999 556 vs. Fresno State, 2003 552 vs. Texas A&M, 1999

549 vs. Texas-El Paso, 2002

544 vs. Louisville, 1999 543 vs. North Texas, 2001

Points 68 vs. Texas-El Paso, 2002

63 vs. Texas, 2000 60 vs. Texas Tech, 2002

59 vs. UCLA, 2003 58 vs. Tulsa, 2001

56 vs. Baylor, 2000

Defense

Fewest First Downs Allowed

5, Iowa State, 2002 5, Texas A&M, 2001

6, Arkansas, 2001

7, Baylor, 2000 8, Kansas, 2001

-7, Texas, 2000

12, Texas Tech, 2002 17, Iowa State, 2002

13, Arkansas, 2001

25, Baylor, 2000

43, Iowa State, 2002 58, Texas A&M, 2001

7, North Texas, 2003 (7-25) 9, three times

50, Arkansas, 2001 (55 plays)

60, Iowa State, 2002 (45 plays)

132, Texas A&M, 2001 (50 plays) 138, Tulsa, 2001 (66 plays)

Fewest Points Allowed

0 vs. Tulsa, 2001

0 vs. Missouri, 1999

8, Texas Tech, 2002 7, Arkansas, 2001

3, six times

7 vs. Kansas, 2000

5 vs. Texas-El Paso, 2002 5 vs. Indiana State, 1999

Most Time of Possession

42:13 vs. Iowa State, 2002 40:27 vs. Texas Tech, 2001

*Indicates Big 12 Championship game #Long play that resulted in touchdown

Fewest Rushing Yards Allowed

-7, Texas Tech, 2001

4, Washington State, 2002

Fewest Passing Yards Allowed

36, Indiana State, 1999

Fewest Pass Completions Allowed

2, Arkansas, 2001 (2-13) 2, Indiana State, 1999 (2-9) 4, Iowa State, 2002 (4-22) 6, Colorado, 2002 (6-15)

Fewest Total Yards Allowed

94, Baylor, 2000 (58 plays)

0 vs. Texas-El Paso, 2002 0 vs. Tulsa. 2002

0 vs. Indiana State, 1999

Most Sacks

6, Washington State, 2002

Most Interceptions 5, Kansas, 2000 4, Texas, 2001

Most Turnovers Forced 7 vs. Texas-El Paso, 2000

4 vs. six times

39:16 vs. Texas Tech, 2002 38:29 vs. Texas A&M, 1999

38:03 vs. Colorado, 2002*

Offense	WR	LT	LG	С	RG	RT	TE	RB	QB	WR	FL
North Texas	Rankins	Messner	Chaisson	Bush	Joseph	Brown	Moses	Works	White	Jones	Clayton
Alabama	Rankins	Sims	Chaisson	Carter	Bush	Brown	Moses	Jones	White	Jones	Clayton
Fresno State	Rankins	Sims	Chaisson	Carter	Joseph	Brown	Donley	Works	White	Jones	Clayton
UCLA	Rankins	Sims	Chaisson	Carter	Joseph	Brown	Donley	Works	White	Jones	Clayton
Iowa State											
Texas											
Missouri											
Colorado											
Oklahoma State											
Texas A&M											
Baylor											
Texas Tech											
Defense	DE	DT	DT	DE	SLB	MLB	WLB	СВ	SS	FS	СВ
North Texas	Jackson	Dvoracek	Klein	Cody	Jackson	Mitchell	Lehman	Strait	Nicholson	Pool	Perkins
Alabama	Jackson	Dvoracek	Harris	Cody	Jackson	Mitchell	Lehman	Strait	Nicholson	Everage	Perkins
Fresno State	Jackson	Dvoracek	Harris	Cody	Pool#	Mitchell	Lehman	Strait	Nicholson	Everage	Perkins
UCLA	Jackson	Dvoracek	Harris	Cody	Jackson	Chambers	Lehman	Bassey	Nicholson	Everage	Perkins
Iowa State											
Texas											
Missouri											
Colorado											
Oklahoma State											
Texas A&M											
Baylor											
Texas Tech											

^{# -} featured in a two-linebacker set

	UNT	UA	CSUF	UCLA	ISU	UT	MU	CU	OSU	A&M	BU	TTU
Allen, Gayron	Х	Х	Х	Х								
Bassey, Eric	Х	Х	Х	Х								
Birdine, Larry	Х	Х	Х	Х								
Bradley, Mark	Х	Х	dnp	Х								
Brown, Jammal	S-RT	S-RT	S-RT	S-RT								
Bush, Chris	S-C	S-RG	Х	Х								
Carter, Jason	Х	dnp	X	X								
Carter, Vince	dnp	S-C	S-C	S-C								
Chaisson, Kelvin	S-LG	S-LG	S-LG	S-LG								
Wayne Chambers Chester, Chris	dnp	dnp	dnp	S-MLB								
Clayton, Mark	S-WR	S-WR	S-WR	dnp S-WR								
Cody, Dan	S-DE	S-DE	S-DE	S-DE								
Dennison, Russell	X	Х	Х	Х								
DiCarlo, Trey	S-K	S-K	S-K	S-K								
Donley, Lance	Х	Х	S-TE	S-TE								
Dvoracek, Dusty	S-DT	S-DT	S-DT	S-DT								
Ekuri, Ntuna	Х	dnp	dnp	dnp								
Estus, Jerad	Х	Х	dnp	dnp								
Everage, Brandon	dnp	S-FS	S-FS	S-FS								
Ferguson, Blake	S-P	S-P	S-P	S-P								
Harris, Tommie	Х	S-DT	S-DT	S-DT								
Hickson, Donta	Х	dnp	Х	Х								
Hurst, Smokey	Х	Х	dnp	dnp								
Ingram, Clint	X	X	X	X								
Jackson, Jonathan	S-DE	S-DE	S-DE	S-DE								
Jackson, Pasha	S-LB	S-LB	X X	S-LB								
Jones, Brandon	S-WR	S-WR	S-WR	S-WR								
Jones, Kejuan Joseph, Davin	S-RG	S-RB x	S-RG	S-RG								
Klein, Kory	S-RG S-DT	X	Х Х	Х Х								
Lehman, Teddy	S-LB	S-LB	S-LB	S-LB								
McCoy, Matt	Х	X	X	X								
McGruder, Lynn	Х	Х	Х	Х								
Messner, Chris	S-LT	Х	Х	Х								
Mitchell, Lance	S-LB	S-LB	S-LB	dnp								
Moses, James	S-TE	S-TE	Х	Х								
Nicholson, Donte	S-SS	S-SS	S-SS	S-SS								
Peoples, Will	dnp	dnp	Х	Х								
Perkins, Antonio	S-CB	S-CB	S-CB	S-CB								
Pool, Brodney	S-FS	Х	S-S	Х								
Poteat, Jowahn	X	X	X	X								
Rankins, Jejuan	S-WR	S-WR	S-WR	S-WR								
Rayl, Brett	X	X	Х	dnp								
Rice, Jacob	S-LS	S-LS	X	X								
Roberts, Willie Runnels, J.D.	S-HB	dnp S-HB	X	dnp								
Shelby, Brandon	Х Х	X X	X	х х								
Sims, Wes	Х Х	S-LT	S-LT	S-LT								
Strait, Derrick	S-CB	S-CB	S-CB	dnp								
Sublet, Vershon	Х	Х	Х	dnp								
Thibodeaux, Calvin	X	X	Х	Х								
Townsend, Dan	Х	dnp	Х	Х								
Thompson, Michael	Х	Х	Х	Х								
Thompson, Paul	Х	dnp	Х	Х								
White, Jason	S-QB	S-QB	S-QB	S-QB		<u> </u>	·		·			
Wilson, Travis	Х	Х	Х	Х								
Works, Renaldo	S-RB	Х	S-RB	S-RB								

Rushing (Att	YdsTD) Hickson	Runnels	Jones	Thompson	Works	White
North Texas	3-8-0	0-0-0	15-51-0	2-17-0	9-35-0	3-(-6)-0
Alabama	dnp	0-0-0	20-63-0	dnp	6-12-0	0-0-0
Fresno State	7-10-0	0-0-0	17-59-0	4-48-1	18-88-2	1-7-0
UCLA	3-18-10	0-0-0	15-58-0	1-7-0	11-36-2	5-(-7)-0
Iowa State						
Texas						
Missouri						
Colorado						
Oklahoma State						
Texas A&M						
Baylor						
Texas Tech						
Passing (Comp						
Opponent	Thompsor	n	White			
Opponent North Texas	Thompsor 5-6-0-38-1	n	23-35-1-2			
Opponent North Texas Alabama	Thompsor 5-6-0-38-1 dnp	n	23-35-1-2 21-35-0-2	259-2		
Opponent North Texas Alabama Fresno State	Thompson 5-6-0-38-1 dnp 1-1-0-5-0	n	23-35-1-2 21-35-0-2 25-37-0-3	259-2 338-4		
Opponent North Texas Alabama Fresno State UCLA	Thompsor 5-6-0-38-1 dnp	n	23-35-1-2 21-35-0-2	259-2 338-4		
Opponent North Texas Alabama Fresno State UCLA Iowa State	Thompson 5-6-0-38-1 dnp 1-1-0-5-0	n	23-35-1-2 21-35-0-2 25-37-0-3	259-2 338-4		
Opponent North Texas Alabama Fresno State UCLA lowa State Texas	Thompson 5-6-0-38-1 dnp 1-1-0-5-0	n	23-35-1-2 21-35-0-2 25-37-0-3	259-2 338-4		
Opponent North Texas Alabama Fresno State UCLA Iowa State Texas Missouri	Thompson 5-6-0-38-1 dnp 1-1-0-5-0	n	23-35-1-2 21-35-0-2 25-37-0-3	259-2 338-4		
Opponent North Texas Alabama Fresno State UCLA Iowa State Texas Missouri Colorado	Thompsor 5-6-0-38-1 dnp 1-1-0-5-0 0-0-0-0-0	n	23-35-1-2 21-35-0-2 25-37-0-3	259-2 338-4		
Opponent North Texas Alabama Fresno State UCLA Iowa State Texas Missouri Colorado Oklahoma State	Thompsor 5-6-0-38-1 dnp 1-1-0-5-0 0-0-0-0-0	n	23-35-1-2 21-35-0-2 25-37-0-3	259-2 338-4		
Opponent North Texas Alabama Fresno State UCLA lowa State Texas Missouri Colorado Oklahoma State Texas A&M	Thompsor 5-6-0-38-1 dnp 1-1-0-5-0 0-0-0-0-0	n	23-35-1-2 21-35-0-2 25-37-0-3	259-2 338-4		
Opponent North Texas Alabama Fresno State UCLA Iowa State Texas Missouri Colorado Oklahoma State	Thompsor 5-6-0-38-1 dnp 1-1-0-5-0 0-0-0-0-0	n	23-35-1-2 21-35-0-2 25-37-0-3	259-2 338-4		

Kicking Stats						
DiCarlo	FG		Seq.		PA	\T
North Texas	3-3		g, 40 g,		4-4	
Alabama	2-3	34	g, 40 g,	31 ng	2-2	2
Fresno State	1-1	41 (g		5-6	6
UCLA	1-1	41 (q		8-8	8
Iowa State						
Texas						
Missouri						
Colorado						
Oklahoma State						
Texas A&M						
Baylor						
Texas Tech						
Punting						
Ferguson (NoA	vg./Lor	ıg)	50+	I-20	I-10	I-5
North Texas	4-41.			1	1	1
Alabama	5-48.	6/59		1	0	1
Fresno State	2-35.	0/36		0	0	0
UCLA	5-41.	6/57	1	1	0	0
Iowa State						
Texas						
Missouri						
Missouri Colorado						
Missouri						
Missouri Colorado						
Missouri Colorado Oklahoma State						

Receivers (RecYards-TD)												
	UNT	UA	FSU	UCLA	ISU	UT	MU	CU	OSU	A&M	BU	TTU
Bradley	0-0-0	4-83-0	dnp	0-0-0								
Clayton	2-14-0	3-54-1	5-110-1	5-118-0								
Donley	1-4-0	1-3-0	2-26-1	1-22-1								
B. Jones	10-121-1	7-86-1	7-75-1	2-16-0								
K. Jones	3-14-0	1-(-2)-0	1-18-0	2-11-0								
Moses	3-30-0	1-4-0	0-0-0	1-28-0								
Rankins	4-36-0	1-5-0	4-67-0	3-28-0								
Runnels	0-0-0	1-17-0	3-18-1	1-4-0								
M. Thompson	0-0-0	1-22-0	0-0-0	0-0-0								
Works	1-9-0	0-0-0	1-1-0	1-4-0								
T. Wilson	4-58-1	2-9-0	0-0-0	1-12-1								

	UNT	UA	FSU	UCLA	ISU	UT	MU	CU	OSU	A&M	BU	TTU	
Allen	2-0-2-1-0-0-0-1	0-0-0-0-0-0-0	2-2-4-0-0-0-0	0-0-0-0-0-0-0									
Bassey	1-1-2-0-0-0-0	0-0-0-0-0-0-0	1-0-1-0-0-0-0	5-0-5-0-0-1-0-0									
Birdine	1-1-2-0-0-0-0	1-0-1-1-0-0-0-1	2-0-2-1-0-1-0-1	1-1-2-2-0-0-0									
Cody	2-1-3-2-0-0-0-2	3-0-3-2-0-0-1	1-0-1-0-0-0-0	2-0-2-0-0-0-0									
Dennison	0-1-0-0-0-0-0	0-0-0-0-0-0-0	0-1-1-0-0-0-0	0-0-0-0-0-0-0									
Dvoracek	0-0-0-0-0-0-0	1-0-1-1-0-0-0-1	1-2-3-0-0-0-0	1-3-4-1-0-0-0-1									
Everage	dnp	7-3-10-1-0-0-0	3-1-4-0-0-0-0	7-2-9-0-0-0-1-0									
Harris	2-1-2-1-0-0-0	2-0-2-2-0-0-1	0-1-1-0-0-0-0	0-0-0-0-1-0-0-0									
Ingram	1-0-0-0-0-0-0	0-0-0-0-0-0-0	0-2-2-0-0-0-0	1-0-1-0-0-0-0									
P. Jackson	1-0-0-0-0-0-0	1-0-1-0-0-0-0	1-0-1-0-0-0-0	0-1-1-0-0-0-0									
J. Jackson	1-0-0-0-0-1-0	3-0-3-1-0-0-0-1	0-2-2-0-0-0-0	2-1-3-0-0-1-0									
Klein	0-1-0-0-0-0-0	1-0-1-1-0-0-0	1-0-1-0-0-0-0	0-1-1-0-0-0-0									
Lehman	0-5-5-1-0-0-0	8-1-9-1-0-0-0	2-0-2-0-0-0-2-0	4-10-14-0-0-1-0-0									
МсСоу	1-2-3-0-0-1-0-0	0-0-0-0-0-0-0	1-3-4-0-0-0-0	1-1-2-0-0-0-0									
McGruder	1-1-2-0-0-0-0	0-0-0-0-0-0-0	0-1-1-0-0-0-0	1-1-2-0-0-0-0									
Mitchell	4-1-5-2-0-0-0	10-0-10-0-0-0-0	0-0-0-0-0-0-0	dnp									
Nicholson	0-0-0-0-0-0-0	7-1-8-0-0-1-0-0	2-4-6-0-0-0-0	3-3-6-1-0-0-0-1									
Perkins	1-2-3-1-0-0-0	3-0-3-0-0-1-0-0	8-1-9-1-0-0-0	1-1-2-0-0-0-0									
Pool	3-8-11-0-0-0-0	2-0-2-0-0-0-0	2-1-3-0-0-1-0-0	0-3-3-0-0-0-1-0									
Poteat	0-1-0-0-1-0-0-0	0-0-0-0-0-0-0	1-1-2-0-0-0-0	0-1-1-0-0-0-0									
Strait	3-4-7-2-0-0-1-0	3-1-4-0-0-0-0	1-0-1-0-0-0-0	dnp									
Sublet	1-0-0-0-0-0-0	0-0-0-0-0-0-0	dnp	dnp								·	
Thompson	1-0-0-0-0-0-0	0-0-0-0-0-0-0	0-0-0-0-0-0-0	0-0-0-0-0-0-0									

No. 1/1 Oklahoma 37, North Texas O Aug. 30 @ Norman, Okla.

Jason White, in his debut after a second reconstructive knee surgery, fired three touchdown passes and Oklahoma's defense was dominant in a 37-3 win over two-time defending Sun Belt Conference champion North Texas.

The first of three Trey DiCarlo field goals gave the Sooners a lead on their initial possession. Scoring strikes from White to Jejuan Rankins (three yards) and Brandon Jones (64 yards) quickly made the lead comfortable.

North Texas had no success against the OU defense. The Sooners recovered a fumble, intercepted a pass and logged three sacks. Derrick Strait had seven tackles, a forced fumble and a pass deflection to spearhead the effort.

Oklahoma built a 30-0 lead before a late North Texas drive yielded a field goal. Reserve quarterback Paul Thompson then led a final scoring drive for OLL

Box Score (Final)

by Quarters 1 2 3 4 Score

North Texas....... 0 0 0 3 - 3 Record: (0-1) Oklahoma....... 10 13 7 7 - 37 Record: (1-0)

Scoring Summary:

1st quarter

10:23 OU - DiCarlo, Trey 37 yd field goal, 10-56 4:37, NT 0 - OU 3

 $5:\!48$ OU - Rankins, J. 3 yd pass from White, J. (DiCarlo kick), 4-24 1:35, NT 0 - OU 10 2nd quarter

13:26 OU - Jones, B. 64 yd pass from White, J. (DiCarlo kick), 2-84 0:32, NT 0 - OU 17 8:29 OU - DiCarlo, Trey 40 yd field goal, 8-14 3:20, NT 0 - OU 20

:13 OU - DiCarlo, Trey 46 yd field goal, 7-37 1:23, NT 0 - OU 23

3rd quarter

5:52 OU - Wilson, T. 13 yd pass from White, J. (DiCarlo kick), 7-39 2:49, NT 0 - OU 30 4th quarter

9:03 NT - Bazaldua, Nick 34 yd field goal, 9-66 2:18, NT 3 - OU 30

4:49 OU - Rankins 7 pass from Thompson, P. (DiCarlo kick), 10-56 4:08, NT 3 - OU 37

	NT	OU
FIRST DOWNS	11	21
RUSHES-YARDS (NET)	35-75	32-105
PASSING YDS (NET)	79	286
Passes Att-Comp-Int	25-7-1	41-28-1
TOTAL OFFENSE PLAYS-YARDS	60-154	73-391
Fumble Returns-Yards	0-0	0-0
Punt Returns-Yards	2-1	5-51
Kickoff Returns-Yards	4-91	2-34
Interception Returns-Yards	1-9	1-0
Punts (Number-Avg)	7-42.4	5-33.2
Fumbles-Lost	3-1	0-0
Penalties-Yards	5-34	6-70
Possession Time	28:54	31:06
Third-Down Conversions	2 of 14	4 of 14
Fourth-Down Conversions	0 of 3	1 of 2
Red-Zone Scores-Chances	1-1	4-4
Sacks By: Number-Yards	1-9	3-18

RUSHING: North Texas-Bishop, Roy 9-53; Cobbs, Patrick 15-38; Branch, Ja'Mel 3-5; Baldwin 1-2; Moore, Kevin 1-2; Hall, Scott 1-minus 1; Team 1-minus 11; Smith, Andrew 4-minus 13. Oklahoma-Jones, Kejuan 15-51; Works, Renaldo 9-35; Thompson, Paul 2-17; Hickson, Donta 3-8; White, Jason 3-minus 6.

PASSING: North Texas-Hall, Scott 5-16-0-71; Smith, Andrew 2-9-1-8. Oklahoma-White, Jason 23-35-1-248; Thompson, Paul 5-6-0-38.

RECEIVING: North Texas-Quinn, Johnny 2-37; Bishop, Roy 1-28; Thrash, Michael 1-9; Baldwin 1-4; Claborn, Justin 1-2; Cobbs, Patrick 1-minus 1. Oklahoma-Jones, Brandon 10-121; Wilson, Travis 4-58; Rankins, Jejuan 4-36; Moses, James 3-30; Jones, Kejuan 3-14; Clayton, Mark 2-14; Works, Renaldo 1-9; Donley, Lance 1-4.

INTERCEPTIONS: North Texas-Buckles, Jonas 1-9. Oklahoma-McCoy, Matt 1-0.

FUMBLES: North Texas-Hickmon, Michael 1-0; Branch, Ja'Mel 1-1; Team 1-0. OU-None.

No. 1/1 Oklahoma 20, Alabama 13 Sept. 6 @ Tuscaloosa, Ala.

A faked punt and Oklahoma's second long scoring play of the game spurred the Sooners to a 20-13victory over Alabama. It was the first game in Tuscaloose for Crimson Tide coach Mike Shula.

With just less than five minutes remaining, and OU facing a fourth-and-10 from its own 30, Bob Stoops showed his nerves of steel by calling for the fake. P Blake Ferguson hit Michael Thompson on a pass play that went for 22 yards. On the next snap, Jason White fired a 47-yard bomb to Brandon Jones for the Sooners' final touchdown.

The Oklahoma lead stood at 20-10 and, despite a sprited comeback attempt by the Crimson Tide, the Sooners had the lead they needed.

OU's defense logged six sacks and two interceptions to compliment the bigplay offense and strong kicking of Ferguson and Trey DiCarlo.

Score by Quarters 1 2 3 4 Score

Oklahoma............ 6 7 7 0 - 20 Record: (2-0) ALABAMA................ 0 3 7 3 - 13 Record: (1-1)

Scoring Summary:

1st quarter

12:22 OU - Trey DiCarlo 34 yd field goal, 7-16 2:32, OU 3 - ALABAMA 0 7:10 OU - Trey DiCarlo 40 yd field goal, 9-31 3:13, OU 6 - ALABAMA 0 2nd guarter

4:55 ALA. - Brian Bostick 44 yd field goal, 11-51 5:32, OU 6 - ALABAMA 3 3:54 OU - M. Clayton 46 yd pass from J. White (DiCarlo kick), 3-81 1:01, OU 13 - UA 3 3rd quarter

6:53 ALA. - T. Luke 20 yd pass from B. Croyle (Bostick kick), 6-80 1:28, OU 13 - UA 10 4:31 OU - B. Jones 47 yd pass from J. White (DiCarlo kick), 5-69 2:22, OU 20 - UA 10 4th 01:32 ALA. - Bostick 36 yd field goal, 13-44 2:45, OU 20 - ALA. 13

-		OU	ALABAMA
	FIRST DOWNS	13	19
	RUSHES-YARDS (NET)	27-74	32-108
	PASSING YDS (NET)	281	195
	Passes Att-Comp-Int	36-22-0	42-24-2
	TOTAL OFFENSE PLAYS-YARDS	63-355	74-303
-	Fumble Returns-Yards	0-0	0-0
	Punt Returns-Yards	4-3	2-5
	Kickoff Returns-Yards	3-59	2-40
	Interception Returns-Yards	2-0	0-0
	Punts (Number-Avg)	6-44.3	7-34.9
	Fumbles-Lost	0-0	3-0
	Penalties-Yards	3-20	4-20
	Possession Time	30:30	29:30
	Third-Down Conversions	4 of 16	5 of 17
	Fourth-Down Conversions	1 of 2	2 of 2
-	Red-Zone Scores-Chances	1-2	2-2
	Sacks By: Number-Yards	5-32	0-0

RUSHING: Oklahoma-Kejuan Jones 20-63; Renaldo Works 6-12; TEAM 1-minus 1. Alabama-Shaud Williams 17-91; Ray Hudson 3-13; Brodie Croyle 10-12; Kenneth Darby 1-minus 2; Team 1-minus 6.

PASSING: Oklahoma-Jason White 21-35-0-259; Blake Ferguson 1-1-0-22. Alabama-Brodie Croyle 24-42-2-195.

RECEIVING: Oklahoma-Brandon Jones 7-86; Mark Bradley 4-83; Mark Clayton 3-54; Travis Wilson 2-9; Micha Thompson 1-22; J.D. Runnels 1-17; Jejuan Rankins 1-5; James Moses 1-4; Lance Donley 1-3; Kejuan Jones 1-minus 2. Alabama-Dre Fulgham 4-59; Triandos Luke 4-48; Shaud Williams 4-8; Zach Fletcher 2-23; Brandon Greer 2-17; Clint Johnston 2-15; Tim Castille 2-7; Kenneth Darby 2-5; Ray Hudson 1-7; Lance Taylor 1-6.

INTERCEPTIONS: Oklahoma-Dont Nicholson 1-0; Antoni Perkins 1-0. Alahama-None

No. 1/1 Oklahoma 52, Fresno State 28 Sept. 13 @ Norman, Okla.

Oklahoma was nearly perfect in the first half, roaring to a 38-0 lead, then the Sooners coasted in with a 52-28 victory.

Jason White was brilliant, connecting on 25-of-37 passes for 338 yards, four tuochdowns and no inteceptions. The Sooners got a field goal on their first drive, then scored touchdowns on theirnext seven. Fresno punted the first five times it had the ball, then saw the first half clock expire on its sixth and final possession of the half.

OU rushed for 212 yards, their best total of the season to date and piled up 32 first downs. In total, OU gained 556 total yards, the second-highest total of the Bob Stoops era.

Box Score (Final)

Score by Quarters 1 2 3 4 Score

Fresno State....... 0 0 7 21 - 28 Record: (1-2) Oklahoma........ 16 22 0 14 - 52 Record: (3-0)

Scoring Summary:

1st Quarter

13:36 OU - Trey DiCarlo 41 yd field goal, 6-57 1:24, FS 0 - OU 3

8:32 OU - J.D. Runnels 2 yd pass from J. White (kick blocked), 10-65 3:46, FS 0 - OU 9 1:12 OU - Renaldo Works 6 yd run (Trey DiCarlo kick), 11-71 4:54, FS 0 - OU 16

2nd Quarter

 $8:\!37$ OU - B. Jones 13 yd pass from White (Matt McCoy rush), 12-82 4:55, FS 0 - OU 24

3:48 OU - Renaldo Works 15 yd run (DiCarlo kick), 7-87 3:15, FS 0 - OU 31

:35 OU - M. Clayton 17 yd pass from J. White (DiCarlo kick), 5-32 0:58, FS 0 - OU 38 3rd Quarter

 $9:\!06\;\text{FS}$ - Berrian 11 yd pass from Grady (Visintainer kick), 4-45 1:10, FS 7 - OU 38 4th Quarter

13:28 OU - Donley 14 yd pass from White (DiCarlo kick), 8-76 3:12, FS 7 - OU 45

11:22 FS - Sumlin 5 yd run (Visintainer kick), 5-67 1:53, FS 14 - OU 45

7:56 OU - Thompson 4 yd run (DiCarlo kick), 8-80 3:26, FS 14 - OU 52

4:35 FS - Vercher 3 yd pass from Grady (Visintainer, B kick), 8-61 3:11, FS 21 - OU 52

1:02 FS - Wright 24 yd run (Visintainer kick), 4-34 1:48, FS 28 - OU 52

	FS	OU
FIRST DOWNS	13	32
RUSHES-YARDS (NET)	22-123	48-212
PASSING YDS (NET)	142	344
Passes Att-Comp-Int	31-20-1	38-26-0
TOTAL OFFENSE PLAYS-YARDS	53-265	86-556
Fumble Returns-Yards	0-0	0-0
Punt Returns-Yards	3-38	4-26
Kickoff Returns-Yards	5-101	1-14
Interception Returns-Yards	0-0	1-0
Punts (Number-Avg)	6-39.8	4-22.5
Fumbles-Lost	0-0	1-0
Penalties-Yards	8-80	9-79
Possession Time	24:02	35:58
Third-Down Conversions	5 of 13	11 of 18
Fourth-Down Conversions	0 of 0	2 of 2
Red-Zone Scores-Chances	3-3	8-8
Sacks By: Number-Yards	1-7	1-4

RUSHING: Fresno State-Wright 8-83; Sumlin 11-35; Davis 1-4; Grady 2-1. OU-Works 18-88; Jones 17-59; Thompson 4-48; Hickson 7-10; White 1-7; B. Jones 1-0. PASSING: Fresno State-Grady 20-31-1-142. OU-White 25-37-0-338; Thompson 1-1-0-6. RECEIVING: Fresno State-Berrian 6-24; Jennings 3-27; Spach 3-14; Wright 2-8; Greco 1-32; Jamison, J 1-17; Sumlin 1-9; Jones 1-6; Vercher 1-3; Davis, Marque 1-2. OU-B. Jones 7-75; Clayton 5-110; Rankins 4-67; Peoples 3-29; Runnels 3-18; Donley 2-26; Jones 1-18; Works 1-1.

INTERCEPTIONS: Fresno State-None. Oklahoma-Brodney Pool 1-0. FUMBLES: Fresno State-None. Oklahoma-Kejuan Jones 1-0.

No. 1/1 Oklahoma 59, UCLA 24 Sept. 20 @ Norman, Okla.

Antonio Perkins set NCAA records with 277 punt return yards and three punt returns for touchdowns as Oklahoma cruised past UCLA, 59-24.

OU trailed for the first time in five games when the visiting Bruins led 10-7 after one quarter, but the Sooners put up 21 unanswered points in the second frame, including TD returns of 74 and 84 yards by Perkins, to all but decide the issue.

Jason White was on again. The OU quarterback threw for 243 yards and two touchdowns in directing an efficient Sooner offense. Oklahoma mounted 354 yards despite being deprived of three possessions by Perkins' heroics. The OU defense also scored a touchdown on Eric Bassey's 34-yard interception return.

Box Score (Final) Score by Quarters	1 2 3 4 Score	
UCLA	10 0 14 0 - 24	Record: (1-2)
Oklahoma	7 21 14 17 - 59	Record: (4-0)

Scoring Summary:

1st Quarter

8:24 OU - Works 15 yd run (DiCarlo kick), 11-57 4:30, UCLA 0 - OU 7 2:35 UCLA - Medlock 48 yd field goal, 14-50 5:49, UCLA 3 - OU 7 :55 UCLA - White 11 yd run (Medlock kick), 1-6 0:06, UCLA 10 - OU 7

2nd Quarter

12:11 OU - Wilson 12 yd pass from White (DiCarlo kick), 8-80 3:44, UCLA 10 - OU 14

10:14 OU - Perkins 74 yd punt return (DiCarlo kick), , UCLA 10 - OU 21 4:17 OU - Perkins 84 yd punt return (DiCarlo kick), , UCLA 10 - OU 28

3rd Quarter
11:10 OU - Donley from White, Jason (DiCarlo kick), 3-30 1:27, UCLA 10 - OU 35 5:39 UCLA - Drew 3 yd run (Medlock kick), 13-76 5:20, UCLA 17 - OU 35 :19 OU - Bassey 34 yd interception return (DiCarlo), UCLA 17 - OU 42

:07 UCLA - Drew 91 yd kickoff return (Medlock kick), UCLA 24 - OU 42 4th Quarter 10:09 OU - Works 1 yd run (DiCarlo kick), 11-80 4:58, UCLA 24 - OU 49

7:53 OU - DiCarlo 41 yd field goal, 4-2 1:30, UCLA 24 - OU 52 2:39 OU - Perkins 65 yd punt return (DiCarlo kick), UCLA 24 - OU 59

	UCLA	OU
FIRST DOWNS	16	17
RUSHES-YARDS (NET)	39-127	35-111
PASSING YDS (NET)	144	243
Passes Att-Comp-Int	34-18-2	25-17-2
TOTAL OFFENSE PLAYS-YARDS	.73-271	60-354
Fumble Returns-Yards	0-0	1-14
Punt Returns-Yards	2-0	7-277
Kickoff Returns-Yards	4-129	1-14
Interception Returns-Yards	2-72	2-34
Punts (Number-Avg)	9-48.9	5-41.6
Fumbles-Lost	3-1	2-0
Penalties-Yards	7-46	8-56
Possession Time	30:42	29:18
Third-Down Conversions	5 of 17	6 of 14
Fourth-Down Conversions	1 of 1	1 of 1
Red-Zone Scores-Chances	2-3	3-3
Sacks By: Number-Yards	1-3	2-21

RUSHING: UCLA-White, Manuel 19-66; Drew, Maurice 5-41; Ebell, Tyler 9-22; Olson, Drew 6-minus 2. Oklahoma-Jones, Kejuan 15-58; Works, Renaldo 11-36; Hickson, Donta 3-17; Thompson, Paul 1-7; White, Jason 5-minus 7. PASSING: UCLA-Olson, Drew 18-34-2-144. Oklahoma-White, Jason 17-25-2-243. RECEIVING: UCLA-Bragg, Craig 10-87; White, Manuel 2-19; Smith, Ryan 2-19; Taylor, Junior 2-13; Lewis, Marcedes 1-5; Norton, Pat 1-1.


Oklahoma-Clayton, Mark 5-118; Rankins, Jejuan 3-28; Jones, Brandon 2-16; Jones, Kejuan 2-11; Moses, James 1-28; Donley, Lance 1-22; Wilson, Travis 1-12; Works, Renaldo 1-4; Runnels, J.D. 1-4.

INTERCEPTIONS: UCLA-Clark, Matthew 1-0; Havner, Spencer 1-72. Oklahoma-Lehman, Teddy 1-0; Bassey, Eric 1-34.

FUMBLES: UCLA-White, Manuel 1-1; Lewis, Marcedes 1-0; Olson, Drew 1-0.

Sooner Football • Sooner Standouts

Vince Carter Rimington Award Watch List



PRESEASON HONORS

- All-America Watch List, CollegeFootballNews.com
- No. 7 offensive lineman in the nation, Lindy's

ABOUT CARTER

- The Sooners' starting center for the third consecutive season.
- The anchor of OU's offensive line which is widely considered to be one of the best in the nation.
- Was on the Rimington Award's inaugural watch list in 2002.
- Tied for the team lead in offensive line grade last season.
- Helped increase the team's yards per carry average by a full yard over the 2001 season.
- Part of a line that surrendered just 18 sacks last season (less than two per game).

Trey DiCarlo Groza Award Watch List



ABOUT DICARLO

- Has made 7-of-8 field goals and has 14 touchbacks on kickoffs already this season.
- Set OU freshman record for field goals made in a season and a game last year.
- Racked up 106 points for the season which marked the second best total in school history and tops by a freshman.
- SBC Big 12 Co-Special Teams Player of the Week after tying a school record with four field goals against Texas A&M.
- Ranks ninth on the OU career list with 16 field goals.

Brandon Everage

Thorpe/Nagurski Award Watch List



PRESEASON HONORS

- · First team All-American, Athlon Sports
- First team All-American, CNNSI.com
- · Second team All-American, Lindy's
- All-America Watch List, CollegeFoootballNews.com
- First team All-Big 12, Athlon Sports
- First team All-Big 12, Lindy's
- First team All-Big 12, Athlon Sports
- No. 2 safety in the nation, Lindy's
- No. 29 player in the Big 12, CollegeFootballNews.com
- No. 5 defensive back in the Big 12, CollegeFoootballNews.com

ABOUT EVERAGE

- A physical player who is considered one of the top patrollers of the defensive backfield in college football.
- A semifinalist for the Jim Thorpe Award in 2002.
- Twice named a recipient of the SBC Big 12 Defensive Player of the Week.
- Intercepted six passes last year which tied him for the team lead.
- Making a climb up the Oklahoma career charts: No. 4 in tackles by a defensive back and No. 7 in pass deflections.

Sooner Football • Sooner Standouts

Tommie Harris

Walter Camp/Lombardi/Nagurski/ Outland Trophy Watch List




PRESEASON HONORS

- · First team All-American, Athlon Sports
- · First team All-American, Lindy's
- First team All-American, CollegeFootballNews.com
- First team All-American, CBSSportsline.com
- First team All-American, CNNSI.com
- Big 12 Defensive Player of the Year, ESPN.com
- Big 12 Defensive Player of the Year, CollegeFootballNews.com
- First team All-Big 12, Athlon Sports
- First team All-Big 12, CollegeFootballNews.com
- First team All-Big 12, Lindy's
- No. 17 player in the nation, CollegeFootballNews.com
- No. 1 defensive tackle in the nation, Lindy's
- No. 2 defensive lineman in the nation, CollegeFootballNews.com
- No. 4 player in the Big 12, CollegeFootballNews.com
- No. 1 defensive lineman in the Big 12, CollegeFootballNews.com
- · Best Pass Rusher in the Big 12, Lindy's
- Projected Outland Trophy Winner, CBSSportsline.com
- No. 2 candidate for the Outland Trophy, Lindy's

ABOUT HARRIS

- Returned a fumble 14 yards against UCLA this season
- A finalist for the Bednarik and Lombardi Awards last year.
- Finished the 2002 season with 16 quarterback hurries

Jonathan Jackson Hendricks Award Watch List



PRESEASON HONORS

- First team All-Big 12, CollegeFootballNews.com
- First team All-Big 12, Lindy's
- Second team All-Big 12, Athlon Sports
- No. 14 defensive end in the nation, Lindy's
- No. 25 defensive lineman in the nation, CollegeFootballNews.com
- No. 23 player in the Big 12, CollegeFootballNews.com
- No. 3 defensive lineman in the Big 12, CollegeFootballNews.com

ABOUT JACKSON

- Started all 13 contests during his sophomore campaign.
- Led the 2002 squad with 18 quarterback hurries.
- Capped off last season with one of his best performances in the Rose Bowl by recording five tackles, three tackles for loss, two sacks and one forced fumble.

Teddy Lehman

Walter Camp/Butkus/Lombardi/ Nagurski Award Watch List



PRESEASON HONORS

- · First team All-American, Athlon Sports
- · First team All-American, Lindy's
- Honorable mention All-American, CollegeFootballNews.com
- · Big 12 Defensive Player of the Year, Lindy's
- First team All-Big 12, Athlon Sports
- First team All-Big 12, CollegeFootballNews.com
- First team All-Big 12, Lindy's
- No. 55 player in the nation, CollegeFootballNews.com
- No. 1 outside linebacker in the nation, Lindy's
- No. 10 player in the Big 12, CollegeFootballNews.com
- No. 2 linebacker in the Big 12, CollegeFootballNews.com
- No. 1 candidate for the Butkus Award, Lindy's
- No. 2 candidate for the Nagurski Award, Lindy's
- No. 2 candidate for the Lombardi Award, *Lindy's*

ABOUT LEHMAN

- Named the SBC Big 12 Conference Defensive Player of the Week for the week of September
- · Leads the team in tackles.
- · A 2002 Butkus Award finalist.
- Named the Chevrolet National Defensive Player of the Year last season.
- Returned two interceptions for a total of 51 yards in 2002.
- Ranks in the top 10 of four OU career defensive categories.

Sooner Football • Sooner Standouts

Antonio Perkins

AII-American Candidate



PRESEASON HONORS


• Honorable mention All-American (punt returner), *CollegeFootballNews.com*

ABOUT PERKINS

- Set a NCAA record with three punt returns for touchdowns and punt return yardage in a game with 277 against UCLA.
- Named the *Sporting News* National Player of the Week for September 20 and the SBC Big 12 Special Teams Player of the Week after his record-setting performance versus the Bruins.
- His six career punt returns for touchdowns leaves him one shy of the NCAA career record.
- Ranks sixth in the nation in punt return yardage with a 17.85 average.
- Trails only former Sooner Jarrail Jackson for the school's career punt return yardage record.
- As one of the team's starting defensive backs as well, Perkins led the team in tackles after the first three games.

Derrick Strait

Thorpe/Nagurski Award Watch List



PRESEASON HONORS

- · First team All-American, Lindy's
- Third team All-American, Athlon Sports
- First team All-Big 12, Athlon Sports
- First team All-Big 12,
- CollegeFootballNews.com
- First team All-Big 12, Lindy's
- No. 33 player in the nation, CollegeFootballNews.com
- No. 3 cornerback in the nation, Lindy's
- No 6 player in the Big 12, CollegeFootballNews.com
- No. 1 defensive back in the Big 12, CollegeFootballNews.com
- Best Cover Corner in the Big 12, Lindy's
- No. 4 candidate for the Thorpe Award, Lindy's

ABOUT STRAIT

- Named the SBC Big 12 Co-Defensive Player of the Week for the week of August 30.
- A Thorpe Award semifinalist and consensus first team All-Big 12 selection in 2002.
- Tied for the team lead with six interceptions last year.
- Helped the Sooners set a school record for return yards in a season last year by returning his six picks 175 yards.
- Intercepted two passes at Baylor and returned them for a school record 127 yards last season.
- Ranks in the top 12 on three of OU's career defensive lists.
- Owns the longest streak of consecutive starts on the team with 41.

2003 University of Oklahoma Football Oklahoma Sooners Game Results (as of Sep 23, 2003) All games

Date	Opponent		Score	Overall Record	Conference Record	Time	Attend
Aug 30, 2003	NORTH TEXAS	W	37-3	1- 0- 0	0- 0- 0	3:13	83073
Sep 6, 2003	at ALABAMA	W	20-13	2- 0- 0	0- 0- 0	3:27	83818
Sep 13, 2003	FRESNO STATE	W	52-28	3- 0- 0	0- 0- 0	3:21	83091
Sep 20, 2003	UCLA	W	59-24	4- 0- 0	0- 0- 0	3:40	83317

^{*} indicates conference game

2003 University of Oklahoma Football Oklahoma Sooners Combined Team Statistics (as of Sep 23, 2003) All games

RECORD:	OVERALL	HOME AWAY	NEUTRAL
ALL GAMES	(4-0-0)	(3-0-0) (1-0-	
CONFERENCE	(0-0-0)	(0-0-0) (0-0-	
NON-CONFERENCE	(4-0-0)	(3-0-0) (1-0-	0) (0-0-0)
DATE OPPONENT W/I		TEAM STATISTICS	OU OPP
Aug 30, 2003 NORTH TEXAS W	37-3 83073	FIRST DOWNS	83 59
Sep 6, 2003 at ALABAMA W	20-13 83818	Rushing	32 25
Sep 13, 2003 FRESNO STATE W	52-28 83091	Passing	46 32
Sep 20, 2003 UCLA W * denotes conference game	59-24 83317	Penalty RUSHING YARDAGE	5 2 502 433
- denotes conference game		Yards gained rushing	566 568
RUSHING GP Att Gain Loss Net Avg	TD Long Avg/G	Yards lost rushing	64 135
		Rushing Attempts	142 128
Jones, Kejuan 4 67 245 14 231 3.4	0 15 57.8	Average Per Rush	3.5 3.4
Works, Renaldo 4 44 182 11 171 3.9 Thompson, Paul 3 7 79 7 72 10.3	4 16 42.8 1 50 24.0	Average Per Game TDs Rushing	125.5 108.2 5 4
Thompson, Paul 3 7 79 7 72 10.3 Hickson, Donta 3 13 42 7 35 2.7	0 15 11.7	PASSING YARDAGE	1154 560
Jones, Brandon 4 1 0 0 0 0.0	0 0 0.0	Att-Comp-Int	140-93-3 132-69-6
TEAM 3 1 0 1 -1 -1.0	0 0 -0.3	Average Per Pass	8.2 4.2
White, Jason 4 9 18 24 -6 -0.7	0 7 -1.5	Average Per Catch	12.4 8.1
Total 4 142 566 64 502 3.5 Opponents 4 128 568 135 433 3.4	5 50 125.5 4 49 108.2	Average Per Game	288.5 140.0 12 3
Opponents 4 128 568 135 433 3.4	4 49 100.2	TDs Passing TOTAL OFFENSE	1656 993
PASSING GP Effic Att-Cmp-Int Pct	Yds TD Lng Avg/G	Total Plays	282 260
		Average Per Play	5.9 3.8
White, Jason 4 157.34 132-86-3 65.2		Average Per Game	414.0 248.2
Thompson, Paul 3 185.66 7-6-0 85.7 Ferguson, Blake 4 284.80 1-1-0 100.0	44 1 11 14.7 22 0 22 5.5	KICK RETURNS: #-YARDS PUNT RETURNS: #-YARDS	7-121 15-361 20-357 9-44
=	1154 12 64 288.5	INT RETURNS: #-YARDS	6-34 3-81
Opponents 4 86.32 132-69-6 52.3		FUMBLES-LOST	3-0 9-2
		PENALTIES-YARDS	26-225 24-180
RECEIVING GP No. Yds Avg TD Long A	lvg/G	PUNTS-AVG	20-36.5 29-42.1
Jones, Brandon 4 26 298 11.5 3 64	74.5	TIME OF POSSESSION/GAME 3RD-DOWN CONVERSIONS	31:43 28:17 25/62 17/61
	74.0	4TH-DOWN CONVERSIONS	5/7 3/6
	34.0		
•	19.8	INTERCEPTIONS No. Yds	Avg TD Long
, -	10.2	Deal Dealers 1 0	
•	15.5 13.8	Pool, Brodney 1 0 McCoy, Matt 1 0	0.0 0 0 0.0 0 0
Runnels, J.D. 4 5 39 7.8 1 17	9.8		34.0 1 34
	27.7	Nicholson, Dont 1 0	0.0 0 0
Peoples, Will 3 3 29 9.7 0 14	9.7	Perkins, Antoni 1 0	0.0 0 0
Works, Renaldo 4 3 14 4.7 0 9 Thompson, Micha 4 1 22 22.0 0 22	3.5 5.5	Lehman, Teddy 1 0 Total 6 34	0.0 0 0 5.7 1 34
	288.5	Opponents 3 81	27.0 0 72
	40.0	opponents.	-/
FIELD GOALS FGM-FGA Pct 01-19 20-29 30-3	39 40-49 50-99 Lg Blk	PUNTING No. Yds	Avg Long TB FC I20 Blkd
		Ferguson, Blake 16 687	42.9 59 3 1 3 0
DiCarlo, Trey 7-8 87.5 0-0 0-0 2-3	3 5-5 0-0 46 0		10.8 23 0 0 0 4
PATs	I.	Total	36.5 59 3 1 3 4 42.1 60 0 2 5 0
SCORING TD FGs Kick Rush Rcv Pass	•	Opponents 23 1220	42.1 00 0 2 5 0
		PUNT RETURNS No. Yds	Avg TD Long
DiCarlo, Trey 0 7-8 19-20 0-0 0 0-0			
Works, Renaldo 4 0-0 0-0 0-0 0-0 Perkins, Antoni 3 0-0 0-0 0-0 0-0		-	17.9 3 84
Perkins, Antoni 3 0-0 0-0 0-0 0 0-0 Jones, Brandon 3 0-0 0-0 0-0 0-0 0-0		Total 20 357 Opponents 9 44	17.9 3 84 4.9 0 20
Clayton, Mark 2 0-0 0-0 0-0 0 0-0		opponents.	200 0 20
Rankins, Jejuan 2 0-0 0-0 0-0 0-0	0 0 12	KICK RETURNS No. Yds	Avg TD Long
Wilson, Travis 2 0-0 0-0 0-0 0 0-0			
Donley, Lance 2 0-0 0-0 0-0 0-0 0-0 Bassey, Eric 1 0-0 0-0 0-0 0-0			17.4 0 28 17.0 0 22
Bassey, Eric 1 0-0 0-0 0-0 0 0-0 Runnels, J.D. 1 0-0 0-0 0-0 0-0			17.3 0 28
Thompson, Paul 1 0-0 0-0 0-0 0 0-0		Opponents 15 361	
McCoy, Matt 0 0-0 0-0 1-1 0 0-0			
Total 21 7-8 19-20 1-1 0 0-0		ALL PURPOSE G Rush R	-
Opponents 8 4-5 8-8 0-0 0 0-0	0 0 68	Perkins, Antoni 4 0	0 357 34 0 391 97.8
~	otal	Jones, Brandon 4 0 2	98 0 0 0 298 74.5
Oklahoma Sooners 39 63 28 38 -	168	= -	96 0 0 0 296 74.0 41 0 0 0 272 68.0
Opponents 10 3 28 27 -	68	Jones, Kejuan 4 231 Rankins, Jejuan 4 0 1	
		Total 4 502 11	54 357 121 34 2168 542.0
TOTAL OFFENSE G Plays Rush Pass Total Avg/		Opponents 4 433 5	60 44 361 81 1479 369.8
White, Jason 4 141 -6 1088 1082 270.			
Jones, Kejuan 4 67 231 0 231 57.	.8		
Works, Renaldo 4 44 171 0 171 42.			
Thompson, Paul 3 14 72 44 116 38. Hickson, Donta 3 13 35 0 35 11.			
Total 4 282 502 1154 1656 414.			

2003 University of Oklahoma Football Oklahoma Sooners Overall Team Statistics (as of Sep 23, 2003) All games

TEAM STATISTICS	OU	OPP
SCORING	168	68
Points Per Game	42.0	17.0
FIRST DOWNS	83	59
Rushing	32	25
Passing	46	32
Penalty	5	2
RUSHING YARDAGE	502	433
Yards gained rushing	566	568
Yards lost rushing	64	135
Rushing Attempts	142	128
Average Per Rush	3.5	3.4
Average Per Game	125.5	108.2
TDs Rushing	5	4
PASSING YARDAGE	1154	560
Att-Comp-Int	140-93-3	132-69-6
Average Per Pass	8.2	4.2
Average Per Catch	12.4	8.1
Average Per Game	288.5	140.0
TDs Passing	12 1656	3 993
	282	260
Total Plays	5.9	3.8
Average Per Game	414.0	248.2
KICK RETURNS: #-YARDS	7-121	15-361
PUNT RETURNS: #-YARDS	20-357	9-44
INT RETURNS: #-YARDS	6-34	3-81
KICK RETURN AVERAGE	17.3	24.1
PUNT RETURN AVERAGE	17.9	4.9
INT RETURN AVERAGE	5.7	27.0
FUMBLES-LOST	3-0	9-2
PENALTIES-YARDS	26-225	24-180
Average Per Game	56.2	45.0
PUNTS-YARDS	20-730	29-1220
Average Per Punt	36.5	42.1
Net punt average	34.3	29.8
TIME OF POSSESSION/GAME	31:43	28:17
3RD-DOWN CONVERSIONS	25/62	17/61
3rd-Down Pct	40%	
4TH-DOWN CONVERSIONS	5/7	
4th-Down Pct	71%	
SACKS BY-YARDS	11-75	
MISC YARDS	14	_
TOUCHDOWNS SCORED	21	8
FIELD GOALS-ATTEMPTS	7-8	
PAT-ATTEMPTS	19-20	
ATTENDANCE	249481	
Games/Avg Per Game	3/83160	1/83818
SCORE BY QUARTERS 1st 2nd	3rd 4th	
		1.50
Oklahoma Sooners 39 63		
Opponents 10 3	28 27 -	68

2003 University of Oklahoma Football Oklahoma Sooners Overall Individual Statistics (as of Sep 23, 2003) All games

RUSHING	GP	Att	Gain	Loss	Net	Avg	TD	Long	Avg	g/G			PUNT RETURNS	No.	Yds	Avg	TD	Long
Jones, Kejuan	4	67	245	14	231	3.4	. 0	15	57	7.8			Perkins, Antoni	20	357	17.9	3	84
Works, Renaldo	4	44	182	11	171	3.9	4	16	42	2.8			Total	20	357	17.9	3	84
Thompson, Paul	3	7	79	7	72	10.3	1	50	24	1.0			Opponents	9	44	4.9	0	20
Hickson, Donta	3	13	42	7	35	2.7	0	15	11	L.7								
Jones, Brandon	4	1	0	0	0	0.0	0	0	C	0.0			INTERCEPTIONS	No.	Yds	Avg	TD	Long
TEAM	3	1	0	1	-1	-1.0	0	0	-0	3.3								
White, Jason	4	9	18	24	-6	-0.7	0	7	-1	L.5			Lehman, Teddy	1	0	0.0	0	0
Total	4	142	566	64	502	3.5	5	50	125	5.5			Perkins, Antoni	1	0	0.0	0	0
Opponents	4	128	568	135	433	3.4	. 4	49	108	3.2			Bassey, Eric	1	34	34.0	1	34
													McCoy, Matt	1	0	0.0	0	0
PASSING	GP	Eff	Eic A	t-Cmp	-Int	Pct	Yds	TD	Lng	J A	vg/G		Nicholson, Dont	1	0	0.0	0	0
													Pool, Brodney	1	0	0.0	0	0
White, Jason	4	157	34 1	L32-86	-3	65.2	1088	3 11	64	1 2	72.0		Total	6	34	5.7	1	34
Thompson, Paul	3	185	.66	7-6-	0	85.7	44	1	11	L	14.7		Opponents	3	81	27.0	0	72
Ferguson, Blake	4	284	.80	1-1-	0	100.0	22	2 0	22	2	5.5							
Total	4	159	67	L40-93	-3	66.4	1154	12	64	1 2	88.5		KICK RETURNS	No.	Yds	Avg	TD	Long
Opponents	4	86.	.32	L32-69	-6	52.3	560	3	42	2 1	40.0							
													Rankins, Jejuan	5	87	17.4	0	28
RECEIVING	GP	No.	Yds	Avg	TD	Long	Avg/0	3					Perkins, Antoni	2	34	17.0	0	22
								-					Total	7	121	17.3	0	28
Jones, Brandon	4	26	298	11.5	3	64	74.	5					Opponents	15	361	24.1	1	91
Clayton, Mark	4	15	296	19.7	2	56	74.0)										
Rankins, Jejuan	4	12	136	11.3	2	35	34.0)					FUMBLE RETURNS	No.	Yds	Avg	TD	Long
Wilson, Travis	4	7	79	11.3	2	19	19.8	3										
Jones, Kejuan	4	7	41	5.9	0	15	10.2	2					Harris, Tommie	1	14	14.0	0	14
Moses, James	4	5	62	12.4	0	28	15.5	5					Total	1	14	14.0	0	14
Donley, Lance	4	5	55	11.0	2	22	13.8	3					Opponents	0	0	0.0	0	0
Runnels, J.D.	4	5	39	7.8	1	17	9.8	3										
Bradley, Mark	3	4	83	20.8	0	44	27.	7										
Peoples, Will	3	3	29	9.7	0	14	9.	7										
Works, Renaldo	4	3	14	4.7	0	9	3.5	5										
Thompson, Micha	4	1	22	22.0	0	22	5.5	5										
Total	4	93	1154	12.4	12	64	288.	5										
Opponents	4	69	560	8.1	3	42	140.0)										

2003 University of Oklahoma Football Oklahoma Sooners Overall Individual Statistics (as of Sep 23, 2003) All games

				PA	Ts -						
SCORING	TD	FGs	Kick	Rush	Rcv	Pass	DXP	Saf	Points	TOTAL OFFENSE G Plays Rush Pass Total	Avg/
DiCarlo, Trey		7-8	19-20	0-0	0	0-0	0	0	40	White, Jason 4 141 -6 1088 1082	270.
Works, Renaldo	4	0-0	0-0	0-0	0	0-0	0	0	24	Jones, Kejuan 4 67 231 0 231	57
Jones, Brandon	3	0-0	0-0	0-0	0	0-0	0	0	18	Works, Renaldo 4 44 171 0 171	42.
Perkins, Antoni	3	0-0	0-0	0-0	0	0-0	0	0	18	Thompson, Paul 3 14 72 44 116	38.
Clayton, Mark	2	0-0	0-0	0-0	0	0-0	0	0	12	Hickson, Donta 3 13 35 0 35	11.
Wilson, Travis	2	0-0	0-0	0-0	0	0-0	0	0	12	Ferguson, Blake 4 1 0 22 22	5
Donley, Lance	2	0-0	0-0	0-0	0	0-0	0	0	12	TEAM 3 1 -1 0 -1	-0.
Rankins, Jejuan	2	0-0	0-0	0-0	0	0-0	0	0	12	Total 4 282 502 1154 1656	414
Bassey, Eric	1	0-0	0-0	0-0	0	0-0	0	0	6	Opponents 4 260 433 560 993	248.
Runnels, J.D.	1	0-0	0-0	0-0	0	0-0	0	0	6		
Thompson, Paul	1	0-0	0-0	0-0	0	0-0	0	0	6		
McCoy, Matt	0	0-0	0-0	1-1	0	0-0	0	0	2		
Total	21	7-8	19-20	1-1	0	0-0	0	0	168		
Opponents	8	4-5	8-8	0-0	0	0-0	0	0	68		

FIELD GOALS	FGM-FGA	Pct	01-19	20-29	30-39	40-49	50-99	Lg	Blk		
DiCarlo, Trey	7-8	87.5	0-0	0-0	2-3	5-5	0-0	46	0		
FG SEQUENCE	0k:	Lahoma	a Soone	ers	OPPONENTS						
North Texas	(3	7),(40	0),(46)	(34)					
ALABAMA	(34	1),(40),31		(44),(36)						
Fresno State	(42	L)			39						
UCLA	(42	L)			(48)					

Numbers in (parentheses) indicate field goal was made.

PUNTING	No.	Yds	Avg 1	Long	TB	FC	I20	Blkd
Ferguson, Blake	16	687	42.9	59	3	1	3	0
TEAM	4	43	10.8	23	0	0	0	4
Total	20	730	36.5	59	3	1	3	4
Opponents	29	1220	42.1	60	0	2	5	0

2003 University of Oklahoma Football Oklahoma Sooners Overall Individual Statistics (as of Sep 23, 2003) All games

ALL PURPOSE	G	Rush	Rec	PR	KOR	IR	Tot	Avg/G
Parallel and Parallel							201	07.0
Perkins, Antoni		0	0	357	34	0	391	
Jones, Brandon	4	0	298	0	0	0	298	74.5
Clayton, Mark	4	0	296	0	0	0	296	74.0
Jones, Kejuan	4	231	41	0	0	0	272	68.0
Rankins, Jejuan	4	0	136	0	87	0	223	55.8
Works, Renaldo	4	171	14	0	0	0	185	46.2
Bradley, Mark	3	0	83	0	0	0	83	27.7
Wilson, Travis	4	0	79	0	0	0	79	19.8
Thompson, Paul	3	72	0	0	0	0	72	24.0
Moses, James	4	0	62	0	0	0	62	15.5
Donley, Lance	4	0	55	0	0	0	55	13.8
Runnels, J.D.	4	0	39	0	0	0	39	9.8
Hickson, Donta	3	35	0	0	0	0	35	11.7
Bassey, Eric	4	0	0	0	0	34	34	8.5
Peoples, Will	3	0	29	0	0	0	29	9.7
Thompson, Micha	4	0	22	0	0	0	22	5.5
TEAM	3	-1	0	0	0	0	-1	-0.3
White, Jason	4	-6	0	0	0	0	-6	-1.5
Total	4	502	1154	357	121	34	2168	542.0
Opponents	4	433	560	44	361	81	1479	369.8

2003 University of Oklahoma Football Oklahoma Sooners Overall Defensive Statistics (as of Sep 23, 2003) All games

DEFENSIVE LEADERS	GP			ackles Total	TFL/Yds	-Sacks- No-Yds				-Fumble			Saf
11 Lehman, Teddy	4	18	18	36	3-7	•	1-0	3	2	•		•	
7 Everage, Brando	3	19	7	26	1-2	•	•	1	•	•	•	•	•
28 Perkins, Antoni	4	15	6	21	2-3	•	1-0	•	•	•		•	
8 Nicholson, Dont	4	12	8	20	1-10	1-10	1-0	•	1	•	1	•	
23 Pool, Brodney	4	7	12	19	2-4	•	1-0	1	1	•		•	•
10 Mitchell, Lance	3	13	4	17	2-2	•			3	•		•	•
<pre>2 Strait, Derrick</pre>	3	9	6	15	2-11	•	•	1	•	•	1	•	•
49 Jackson, Jonath	4	6	6	12	1-5	1-5	•	2	11	•	1	•	
15 Chambers, Wayne	1	6	4	10	1-1	•	•	•	•	•		•	
34 McCoy, Matt	4	3	6	9	•	•	1-0			•		•	•
80 Cody, Dan	4	8	1	9	4-30	4-23			7	•	1	•	•
94 Dvoracek, Dusty	4	2	7	9	3-19	2-18			6	•		•	•
13 Bassey, Eric	4	5	3	8	•	•	1-34			•	1	•	•
92 Birdine, Larry	4	5	2	7	4-17	2-13			3	•		•	•
48 Allen, Gayron	4	4	3	7	1-1	1-1	•	•		•		•	
53 Jackson, Pasha	4	3	4	7	•	•	•	•		•		•	
96 McGruder, Lynn	4	2	4	6	•	•	•	•	1	•		•	
97 Harris, Tommie	4	3	3	6	4-13	1-5	•		4	1-14	•	•	
93 Klein, Kory	4	2	3	5	1-4	•	•		4	•	•	•	
44 Ingram, Clint	4	3	1	4	•	•	•		•	•			
21 Poteat, Jowahn	4	1	3	4	•	•				1-0			
6A Baker, Lewis	2	3	1	4	•	•	•	1		•		•	
4 Wilson, Travis	4	2	1	3	•	•	•	•		•		•	
36 Dennison, Russe	4	1	2	3	•	•	•	•		•		•	
5 Shelby, Brandon	4	•	2	2	•	•	•	•		•		•	
<pre>1 Bradley, Mark</pre>	3	2	•	2	•	•	•		•	•			
9 Clayton, Mark	4	1	1	2	•	•	•	•		•		•	
55 Brown, Jammal	4	1		1	•	•	•	•		•		•	
87 Ferguson, Blake	4	•	1	1	•	•	•	•		•		•	
19 Thompson, Micha	4	1		1	•	•				•			
39 Townsend, Dan	3		1	1	•	•				•			
84 Chester, Chris	3	1		1	•	•	•		•	•			
99 Sublet, Vershun	1	1		1	•	•	•		•	•			
Total	4	159	120	279	32-129	11-75	6-34	9	43	2-14	5		
Opponents	4	176	121	297	21-55	3-19	3-81	8	14	•	3	5	•