

SOONERFOOTBALL

OKLAHOMA	SCHEDULE
-----------------	----------

Aug. 30	NORTH TEXAS (FOX)	W, 37-3
Sept. 6	at Alabama (ESPN)	W, 20-13
Sept. 13	FRESNO STATE (PPV)	W, 52-28
Sept. 20	UCLA (ABC)	W, 59-24
Oct. 4	at Iowa State (TBS)	W, 53-7
Oct. 11	vs. No. 11 Texas (ABC)	W, 65-13
Oct. 18	No. 24 MISSOURI (FSN)	W, 34-13
Oct. 25	at Colorado (TBS)	W, 34-20
Nov. 1	OKLAHOMA STATE (ABC)	W, 52-9
Nov. 8	TEXAS A&M (ABC)	11 a.m.
Nov. 15	BAYLOR	tba
Nov. 22	at Texas Tech	tba
Dec.6	Big 12 Championship (at Ka	nsas City)

OKLAHOMA COACH STAFF

Bob Stoops, head coach (F)

Mike Stoops, assoc. head coach/co-def. coor. (F)

Chuck Long, offensive coordinator/QB (P)

Brent Venables, co-defensive coordinator/LB (F)

Cale Gundy, running backs (F)

Jackie Shipp, defensive line (F)

Kevin Sumlin, tight ends (P)

Kevin Wilson, running game coordinator/OL (F)

Bobby Jack Wright, defensive ends (P)

Darrell Wyatt, receivers (F)

Game day location: F -- Field, P -- Press Box

OU ATHLETICS MEDIA RELATIONS

Main football contacts ...

Kenny Mossman
405-325-8231
405-325-7623
kmossman@ou.edu
405-321-2220
Danielle Felter
dfelter@ou.edu
Chris Freet
cfreet@ou.edu



SOONERSPORTS.COM

OKLAHOMA SOONERS (9-0, 5-0)
vs. Texas A&M Aggies (4-5, 2-3)
Nov. 8, 2003 • 11 a.m., CT

Gaylord Family - Oklahoma Memorial Stadium • Norman, Okla.

SCENE SETTER

Oklahoma plays the middle of three straight home games when it hosts the Texas A&M Aggies. It marks the second time in as many seasons that first-year A&M coach Dennis Franchione has been in Norman. Last season, he led Alabama's Crimson Tide onto Owen Field. The Sooners prevailed in that one, 37-27. This week, OU guns for it's 10th victory. There have been 26 previous seasons in which the Sooners won 10 or more games, including the last three in a row. Bob Stoops, now in his fifth season at the OU helm, already has three double-digit victory seasons. Among Oklahoma coaches, only Barry Switzer managed four such seasons in his first five years. This will be the 1,070th all-time game for Oklahoma, which is 734-282-53.

THE POLLS

Oklahoma is the unanimous No. 1 in the AP and ESPN/USA Today Coaches Polls and has been in every poll this season. Texas A&M is unranked.

SERIES HISTORY

Oklahoma leads the series, 11-10, and has won three of the last four. The Sooners own an 8-2 advantage in Norman. OU had reeled off three straight wins against the Aggies until last year's 30-26 setback at College Station, Texas. That outcome marked the only time in 51 tries that an unranked opponent defeated Oklahoma when the Sooners were ranked No. 1.

THE COACHES

Oklahoma: Bob Stoops (lowa '83), now in his fifth season with the Sooners, is 52-9 overall. He is 3-1 in bowls, 3-0 in January bowls, 2-0 in BCS games, 31-7 vs. the Big 12, 17-5 vs. the Big 12 South, 14-2 vs. the Big 12 North, 2-0 in the Big 12 Championship game, 21-2 vs. nonconference foes, 28-1 at home, 15-6 on the road, 9-2 on neutral fields, 18-2 against ranked foes and 3-1 vs. Texas A&M.

Texas A&M: Dennis Franchione (Pittsburg State '73) is in his first season as the head coach at Texas A&M. He owns an overall coach mark of 115-73-2 in 21 years on the college level. Franchione (pronounced FRAN-choe-nee) is 0-1 against OU (2002 season as Alabama's head coach).

ON THE AIR

ABC has the regional telecast. Tim Brant (play-by-play), Ed Cunningham (color) and Sam Ryan (sideline) have the call. The Sooner Radio Network features Bob Barry, Sr., (play-by-play), Merv Johnson (color) and Mark Rodgers (sideline). Sports USA will do a national radio broadcast. Larry Kahn (play-by-play), Gino Torretta (color) and Troy West (sideline).

CODY IS BIG 12 DEFENSIVE PLAYER OF THE WEEK

OU junior DE Dan Cody is the SBC Big 12 Defensive Player of the Week for his play in last week's win over Oklahoma State. He had four tackles, all for losses, three sacks and one fumble forced in Oklahoma's 52-9 triumph.

RECAPPING LAST WEEK'S HONORS

Tommie Harris and Teddy Lehman were named semifinalists for the Lombardi Award. Also, the FWAA named Mark Clayton and Lynn McGruder as two of 17 nominees for the Most Courageous Award. They pulled victims from a serious autombile accident on I-35 last summer. Renaldo Works was name one of just eight I-A scholar-athletes named by the National Football Foundation and College Hall of Fame.



OU Tops Big 12 Grad Rates

University of Oklahoma has announced that its students athletes achieved a record graduation rate of 74%, leading the Big 12 Conference. The graduation rate was announced as part of a national release by the NCAA. This report, which measures the class that entered in 1996, recognizes OU as one of 15 institutions that will receive a \$20,000 achievement award sponsored by *USA Today*. The OU rate, which showed a 40% hike, experienced the greatest increase in I-A. OU also announced a record rate in football of 65%, which ranks No. 2 in the Big 12 behind Baylor's 75%. Eleven of 17 football players graduated. Four of the six who did not transferred in good academic standing.

TEAM COMPARISON

	OU	A&M			
Record	9-0	4-5			
Scoring Offense	45.1 (1)	29.7 (44)			
Scoring Defense	14.4 (7)	33.0 (96)			
First Downs	212	186			
Opp. First Downs	125	200			
Rushing Yards	160.3 (54)	208.4 (16)			
Rushing Defense	100.9 (18)	178.2 (86)			
Passing Yards	298.0 (14)	214.6 (63)			
Passing Defense	144.4 (2)	221.6 (59)			
Total Offense	458.3 (15)	423.0 (31)			
Total Defense	245.3 (1)	399.8 (81)			
Interceptions	14	6			
Punt Returns	15.2 (6)	6.2 (109)			
Kickoff Returns	21.2 (52)	25.2 (4)			
Fumbles Lost	4	13			
Penalties	56-448	60-462			
Field Goals	17-18	13-18			
Number in parentheses represents NCAA rank					

BEST IN MODERN ERA

By victories, here are the top college football programs since WWII \dots

Oklahoma	489
Penn State	468
Alabama	467
Nebraska	467
Texas	454
Michigan	451
Ohio State	450
Tennessee	447
Notre Dame	439
USC	427

Ten and 0h

This team is trying to become the 11th in Oklahoma history to win its first 10 games and the second to do so under Bob Stoops (the other was in 2000).

Rivalry Routs

Oklahoma won its two named rivalry games this year -- Red River Shootout vs. Texas and Bedlam vs. Oklahoma State -- by a combined 85 points (65-13 over Texas and 52-9 over OSU). That was the widest combined margin of victory for OU over those two opponents since the 1956 club rolled up combined victories of 98 points (45-0 over Texas and 53-0 over OSU). What makes that even more impressive is that this is only the seventh season in which both Texas and Oklahoma State were ranked in the same year at the time of the games.

OKLAHOMA'S LAST GAME

Oklahoma throttled No. 14 Oklahoma State, 52-9, last Saturday in Norman ...

- Bob Stoops moved his career coaching mark to 52-9 with a 52-9 victory.
- Every facet of the OU team was clicking, but a special tip of the cap goes to the defense which gave up only 10 first downs, 62 passing yards and 99 rushing yards. Not even the OSU points can be tagged to the Sooner defense since the lone touchdown came on an interception return and the field goal also came after an interception deep in OU territory.
- DE Dan Cody had three sacks, the highest total ever by a Sooner in the Bedlam game.
- OSU's record-setting receiver Rashaun Woods had just four catches for 25 yards.
- The crowd of 84,027 was a record for Gaylord Family Oklahoma Memorial Stadium, which means it also was the largest crowd ever for a gathering in the state of Oklahoma.
- OU averted a third straight loss to its in-state rival. Four times OSU has won two in a row over Oklahoma. The Sooners have then won that next game by an average of 41.2 points.
- RB Renaldo Works had 19 rushes for 103 yards to mark the third time in the last four games that he eclipsed the century mark. Mark Clayton's six receptions went for six first downs, 96 yards and one touchdown.
- Jason White was 11-of-27 for 194 yards. He fired a pair of touchdown passes while running for a third score. He was picked off twice.

SOONERS NO. 1

- The Sooners are 67-6-0 when carrying the No. 1 ranking.
- The Associated Press college football poll debuted in 1936. Since that time, no team has spent more time in the No. 1 position than Notre Dame with 95 weeks. Oklahoma is second on the list and closing. Including this week's poll, OU has been the No. 1 team in 90 weeks. Ohio State is next at 74, followed by Miami at 69 and Florida State at 61.
- This is the 18th week that Oklahoma has held AP's No. 1 spot since Bob Stoops arrived.
- Oklahoma has been ranked among the AP's top 10 in every week but one since Oct. 6, 2000. That one exception saw the Sooners dip to No. 11 prior to defeating Arkansas in the Cotton Bowl at the end of the 2001 season. That win vaulted them back into the top 10.
- Oklahoma was the preseason No. 1. It marked the ninth time overall and the first time since 1987 that the Sooners entered a year atop the AP rankings. In four of those seasons, OU went on to win the national championship.
- Oklahoma has the third-longest active streak in terms of consecutive weeks in the AP rankings. Michigan tops the list at 87, followed by Miami at 65 and OU at 63.

SOONERS RATE HIGH IN NCAA STATISTICS

Passing Efficiency -- Jason White, No. 2 (168.33), Scoring -- Trey DiCarlo, No. 4 (10.89), Field Goals -- Trey DiCarlo, No. 9 (1.9/game), Punt Returns -- Antonio Perkins, No. 7 (15.17), Total Offense -- Jason White, Receiving Yards/Game -- Mark Clayton No. 13 (97.89), No. 19 (272.33), Interceptions -- Brodney Pool, No. 25 (.44/game).

OU IN THE POLLS	
Oklahoma in the polls under Bob Stoops	
Date	AP Poll
• 2003	
Nov. 8	No. 1
Nov. 1	No. 1
Oct. 25	No. 1
Oct. 18	No. 1
Oct. 11	No. 1
Oct. 4	No. 1
Sept. 20	No. 1
Sept. 13	No. 1
Sept. 6	No. 1
Aug. 30	No. 1
• 2002	
Jan. 5	No. 5
Dec. 7	No. 8
Nov. 30	No. 4
Nov. 23	No. 4
Nov. 16	No. 4
Nov. 9	No. 1
Nov. 2	No. 2
Oct. 19	No. 2 No. 2
Oct. 12	No. 2
Oct. 5	No. 3
Sept. 28	No. 2
Sept. 14	No. 2
Sept. 7	No. 2
Aug. 30	No. 1
• 2001	NI. /
Jan. 4	No. 6
Jan. 1	No. 10
Dec. 1	No. 11
Nov. 24	No. 4
Nov. 3-Nov. 17	No. 3
Oct. 20-27 Aug. 25-Oct. 13	No. 2 No. 3
	NO. 3
• 2000 Nov. 4 Jap. 2	No. 1
Nov. 4-Jan. 3 Oct. 28	
Oct. 26	No. 3 No. 8
Oct. 7	No. 10
Sept. 30	No. 14
Sept. 23	No. 14
Sept. 9	No. 20
	110. 20
WHEN OKLAHOMA IS NO. 1 (A	4P)
• All	67-6 (92%)
Home	33-0
Away	25-3*
Neutral	9-3**
• vs Top 25	17-5 (77%)
Home	8-0
Away	3-2
Neutral	6-3
· vs Top 10	7-5 (58%)
Home	1-0
Away	2-2
Neutral	4-3

• Big 12 Championship Game 1-0 * The three losses were 1978 Nebraska, 1986 Miami, and 2002

vs #2

• vs NR Home

Bowls

Away Neutral

Away

Neutral

** The three losses were 1950 Kentucky, 1963 Texas, 1987 Miami

0-1

0-2

25-0

22-1

3-0

2-2

THE WHITE STUFF

QB Jason White tore his left ACL in the 2001 game at Nebraska. He then tore his right ACL in last season's game against Alabama. In neither case was he injured by contact.

- He has drilled 179-of-276 passes (.649) for 2,482 yards with 27 touchdowns and six interceptions. He threw two of his picks against UCLA and was hit on the release both times.
- Has at last one completion of 45 yards or more in each game this season. Has 13 completions of 40 or more yards this season. That's the most ever by an OU quarterback. Josh Heupel (1999) and Steve Davis (1973) both had 11.
- White is now No. 5 on OU's career passing list with 3,334 career yards. He needs 401 to move ahead of Bobby Warmack for No. 4. White has played in 17 games.
- In his 13 career starts (OU is 12-1) combined, White is 236-of-367 (.643) for 3,056 yards and 29 TDs with nine INT. He did not play past the mid-point of the second quarter in two starts.
- The 66-yard TD from White to Brandon Jones (vs. Oklahoma State) was a personal long for both. That pair also connected on a 64-yarder against North Texas.
- Due to a scoring margin, Jason White has finished only three games this season. He threw just four second-half passes vs. Texas. The games White did not close ...

Opponent	Time White was replaced	No. of Series Missed
North Texas	8:57 remaining in the fourth quarter	2
Fresno State	11:22 remaining in the fourth quarter	3
UCLA	6:53 remaining in the fourth quarter	1
Iowa State	11:25 remaining in the fourth quarter	3
Texas	11:30 remaining in the fourth quarter	2
Oklahoma State	8:05 remaining in the fourth quarter	2

BEST QB STARTS AT OKLAHOMA

Best eight-game starts by OU quarterbacks ... Jason White's efficiency rating of 168.33 has never been exceeded at this point of the season ... his 27 TDs tie for No. 1 ... his six interceptions tie for lowest among those with at least 15 TD tosses.

*Only QBs with at least 100 attempts were considered ...

JASON WH	ITE	W/L	Att.	Comp.	Yards	Comp.%	INT	TD	Eff.
2003	North Texas	W	35	23	248	65.71%	1	3	147.81
2003	Alabama	W	35	21	259	60.00%	0	2	141.02
2003	Fresno State	W	37	25	338	67.57%	0	4	179.98
2003	UCLA	W	25	17	243	68.00%	2	2	160.05
2003	Iowa State	W	34	26	384	76.47%	0	5	219.87
2003	Texas	W	21	17	290	80.95%	0	4	259.81
2003	Missouri	W	34	20	278	58.82%	1	2	141.04
2003	Colorado	W	28	19	248	67.86%	0	3	177.61
2003	Oklahoma State	W	27	11	194	40.74%	2	2	110.73
TOTALS			276	179	2482	64.49%	6	27	168.33
Cale Gundy	(1993)	W/L	Att.	Comp.	Yards	Comp.%	INT	TD	Eff.
TOTALS		7-2	205	125	1836	60.98%	4	12	151.62
Josh Heupe	el (2000)	W/L	Att.	Comp.	Yards	Comp.%	INT	TD	Eff.
TOTALS		9-0	315	213	2770	67.62%	7	16	153.80
Josh Heupe	el (1999)	W/L	Att.	Comp.	Yards	Comp.%	INT	TD	Eff.
TOTALS		6-3	418	256	2821	61.24%	13	27	133.03
Nate Hybl ((2002)	W/L	Att.	Comp.	Yards	Comp.%	INT	TD	Eff.
TOTALS		8-1	226	125	1667	55.31%	7	14	131.52
Bobby War	mack (1968)	W/L	Att.	Comp.	Yards	Comp.%	INT	TD	Eff.
TOTALS		6-3	169	94	1349	55.62%	5	8	132.38

^{***} The three losses were 1963 Texas, 1986 and 1987 Miami

OU BESTS IN THIS SERIES

Rushing Yards	267, Mike Gaddis, 1989 (29 att.)			
Scoring	30 points, Jerald Moore, 1994 (5 TD)			
Passing Yards	287, Josh Heupel, 1989 (22-32)			
Completions	25, Nate Hybl 2002 (25-38)			
TD Passes	4, Claude Arnold, 1950 (11-24)			
Receptions	10 Eddie Hipton (1968), Gordon Brown			
Receiving Yards	164 yards, Eddie Hinton			
Receiving TD	3, Jack Lockett,1950			
Tackles	17, Rick Casteel, 1969			
Tackles for Loss	4, by three players			
Sacks	5 with two each			
Interceptions	3, Darrell Royal, 1947			
Longest Field Goal	58, Uwe Von Schamann			

STREAKS

- 63 -- Number of consecutive games in which OU has scored at least one touchdown.
- 29 -- Consecutive sellouts at Gaylord Family Oklahoma Memorial Stadium.
- 22 -- Number of consecutive games in which OU has thrown a touchdown pass.
- 18 -- Number of consecutive wins by OU over non-conference opponents.
- 15 -- Number of consecutive games since OU had more turnovers than an opponent.
- 11 -- Number of consecutive home victories for the Sooners.
- 11 -- Number of consecutive wins for Oklahoma. That's the longest current streak in the nation.
- 11 -- Number of consecutive games since an OU opponent got 20 first downs.
- 5 -- Number of consecutive games in which OU has had at least 420 yards of total offense.
- 5 -- Number of consecutive games in which OU has led in time of possession.

SOONERS ON WATCH LISTS

Some of college football's most prestigious awards have listed OU players on their current watch lists ...

Biletnikoff -- Mark Clayton

Butkus -- Teddy Lehman, Lance Mitchell

Camp -- Tommie Harris, Teddy Lehman

Groza - Trey DiCarlo

Hendricks -- Jonathan Jackson

Lombardi -- Teddy Lehman, Tommie Harris

Nagurski -- Everage, Harris, Lehman, Strait

Outland -- Tommie Harris

Rimington -- Vince Carter

Thorpe -- Brandon Everage, Derrick Strait

Unitas -- Jason White

THE "MARK" OF A GREAT RECEIVER

Mark Clayton is one of the top receivers in the nation and certainly one of the hottest ...

- Has a touchdown reception in five straight games. Seven of his nine TD grabs this season have come over the last five games.
- Has four 100-yard games this season and has had 93 or more receiving yards in seven consecutive outings. Caught two passes for 14 yards in the opener, but his worst game since then was three grabs for 54 yards.
- Has six pass receptions of 40 or more yards this season. Only Tinker Owens exceeded that number with seven in 1973.

THAT'S THE YAC, JACK

One of White's greatest attributes is his ability to hit receivers in stride. And the OU receivers are dangerous in that setting. Here's a look at the yards after catch (YAC) for the Sooners ...

Opponent	Bradley	Clayton	B. Jones	Peoples	Rankins	Wilson	Team*
North Texas	0	2-18/15	4-38/20	dnp	0	4-22/9	110 YAC
Alabama	2-42/37	2-14/6	7-29/7	dnp	0	1-2	115 YAC
Fresno State	dnp	5-73/27	7-28/9	0	4-36/27	0	188 YAC
UCLA	0	5-26/19	2-3	0	3-3	0	69 YAC
Iowa State	1-3	5-15/5	2-16/9	5-65/45	2-12/6	3-15/6	174 YAC
Texas	0	7-137/38	1-2	1-6	2-16/15	1-1	176 YAC
Missouri	0	8-26/11	1-21	2-7/6	4-33/15	0	104 YAC
Colorado	0	4-72/58	2-14	0	2-14	0	135 YAC
Oklahoma State	1-2	6-23/11	3-25/24	1-4	0	0	66 YAC
TOTAL	4-47/37	40-332/58	29-176/21	9-82/45	17-114/27	9-40/9	1,137 YAC

Key: Receptions that included a run after the catch-YAC/long run after catch; * Team includes WR, TE, RB

• Here are other totals for Sooner players this season ... TE Lance Donley 3-17/10, RB Donta Hickson 2-67/55, RB Kejuan Jones 9-83/23, TE James Moses 3-33/18, FB J.D. Runnels 4-9, FB Dan Townsend 1-7, RB Renaldo Works 11-81/15.

CATCHING ON

Oklahoma entered this season minus the top four pass catchers in school history (by receptions). RB Quentin Griffin, WR Curtis Fagan, WR Antwone Savage and TE Trent Smith all finished their eligibility last season. Here's some quick information on this year's corps ...

- Mark Clayton, a junior, is fashioning some impressive career numbers. In 34 games, he has 123 receptions for 2990 yards and 17 touchdowns. He has seven career 100-yard receiving games, a school record. Clayton's 59-yard reception at Colorado was the longest of his career and his fourth of 50 or more yards. Clayton is leading the club in receptions (50), receiving yards (881), yards per catch (17.6) and touchdowns (9). Clayton ranks No. 13 nationally in receiving yards per game at 97.9.
- Through his first two seasons of eligibility, **Brandon Jones** had 10 receptions for 178 yards and three touchdowns. Through eight games this season, he has 36 catches for 538 yards and six touchdowns.
- **Jejuan Rankins** ranks third on the team with five touchdown receptions, including one in three of the last five games. His three-yard touchdown reception from Jason White in the first quarter of the opener against North Texas was the first reception and touchdown of his career. The last player to score a touchdown on his first career pass reception was Arthur Guess in 1987 against Tulsa on a 21-yard play. Rankins later caught another TD in the game.
- Mark Bradley had his first career reception at Alabama. He actually caught two passes in the game -- one for 35 yards and another for 44. Caught one TD pass and threw one to Mark Clayton vs. Oklahoma State.
- Will Peoples missed the first two games due to injury, but has rebounded with 13 catches for 171 yards and two TDs.

SBC BIG 12 PLAYERS OF THE WEEK

Aug. 30 • CB Derrick Strait (defense)

Sept. 6 • P Blake Ferguson (special teams)

Sept. 20 · LB T. Lehman (defense); PR A. Perkins (ST)

Oct. 11 • Derrick Strait (defense)

Oct. 18 • PR Antonio Perkins (special teams)

Nov. 1 • DE Dan Cody (defense)

RED ZONE

Opponent	Oklahoma	Орр
North Texas	4-4 (3 TD, 1 FG)	1-1 (1 FG)
Alabama	1-2 (1 FG)	2-2 (1 TD, 1 FG)
Fresno State	e 8-8 (7 TD, 1 FG)	3-3 (3 TD)
UCLA	3-3 (3 TD)	2-3 (2 TD)
Iowa State	6-6 (3 TD, 2 FG)	0-1
Texas	7-8 (5 TD, 2 FG)	1-2 (1 TD)
Missouri	3-3 (1 TD, 2 FG)	2-2 (2 FG)
Colorado	3-4 (2 TD, 1 FG)	2-3 (2 TD)
Okla. State	7-7 (6 TD, 1 FG)	1-2 (1 FG)
Totals	41-43 (30 TD, 11 FG)	14-17 (9 TD, 5 FG)

POINTS OFF TURNOVERS

Points scored by the offense, defense or special teams after a fumble recovery or interceptions ...

Opponent	Oklahoma	Орр.
North Texas	7 (1 TD)	0
Alabama	3 (1 FG)	0
Fresno State	7 (1 TD)	0
UCLA	14 (2 TD)	7 (TD)
Iowa State	14 (2 TD)	7 (TD)
Texas	31 (4 TD, 1 FG)	7 (TD)
Missouri	0	3 (FG)
Colorado	0	0
Okla. State	17 (2 TD, 1 FG)	9 (1 TD, 1 FG)
Totals	93	33

AREA OF GREATEST IMPROVEMENT?

It could be in the OU pass rush. Last year's team had 37 sacks through 14 games (2.6/game). The 2003 Sooners have 35 sacks in nine games (3.9/game). Last year's team had 113 QB hurries (not an official NCAA stat) or 7.9 per game. This year's team already has 100, which is 12.6 per game.

- The defensive line (two ends and two tackles) already owns 29 sacks this season. Last year, those same positions accounted for just 19 through the entire 14-game schedule.
- This team has a shot at the school record for sacks in a season. The 1997 club owns that distinction with 41. The '97 team played 12 games (3.4 sacks per game).
- The big sack games for the Sooner defense during Bob Stoops' tenure ...

Jan. 1, 2002	Arkansas (Cotton Bowl)	9 sacks	
Oct. 24, 2003	Colorado	7 sacks	
Nov. 23, 2002	Texas Tech		7
Oct. 4, 2003	Iowa State		6
Sept. 6, 2003	at Alabama		6
Jan. 1, 2003	Washington State (Rose E	3owl)	6
Sept. 30, 2000	Kansas	6 sacks	

- On the flip side, Oklahoma has gone back to pass 305 times this season, but has suffered just 12 sacks. The Sooner defense has 37 sacks in 303 drop backs by the opponents.
- Ten times under Bob Stoops OU's offense has not allowed a sack.

TREY GOOD FOR THREE

K Trey DiCarlo is enjoying a strong season ...

- He has made 17-of-18 field goals. Seven (7-of-7) of his field goal makes came from 40 yards or longer. He had just three makes from at least 40 yards all of last season.
- Of the I-A kickers who have at least 15 attempts, only one has a higher field goal percentage than DiCarlo's .941. Ole Miss's Jonathan Woods has made 22-of-23 for .957.
- Equaled his career-long field goal with a 46-yarder in the opener against North Texas.
- Has made 12 straight field goals, the longest string of his career. He has made 24 of his last 26 field goal attempts and now ranks No. 5 on the school's career list with 33.
- He has 12 multiple field goal games including six this season.
- He has 27 touchbacks on kickoffs after posting just nine all of last season.

AP ALL-AMERICAN

OU's version of AP, Antonio Perkins, is certainly bucking for that honor in the role of return specialist. He has the seventh of his career punt returns for touchdown including four this season ...

- The NCAA single season mark for punt return touchdowns is held by 11 players, including Perkins. The NCAA career record of eight is held by Wes Welker, who currently plays for Toyas Toch
- Perkins, with 1,174 yards in career punt returns, trails OU career punt return yardage leader Jarrail Jackson (1996-99) by 73 yards. Jackson tallied 1,238.

WORKS FOR US

Renaldo Works entered this season with one 100-yard game, a 109-yard effort against Arkansas State in 2000. He has now exceeded that career best twice in the last three games. He had 112 yards (15 carries) against Texas, then came back with 130 yards (20 carries) at Colorado. He also had 103 vs. Oklahoma State.

SOUTH OF THE BORDER SUCCESS

Oklahoma has won 15 of its last 16 contests against schools from the state of Texas. This year's Sooner roster includes 46 natives of the Lone Star state.

Big Plays

Plays from scrimmage of 20+ yards				
	OU	Орр.		
North Texas	2 (2 rec.)	3 (1 ru., 2 rec.)		
Alabama	5 (5 rec.)	3 (3 rec.)		
Fresno State	4 (4 rec., 1 ru.)	3 (2 rec., 1 ru.)		
UCLA	4 (4 rec.)	1 (1 rec.)		
Iowa State	6 (6 rec.)	3 (2 rec., 1 ru.)		
Texas	7 (6 rec., 1 ru.)	4 (2 rec., 2 ru.)		
Missouri	5 (3 rec., 2 ru.)	3 (2 rec., 1 ru.)		
Colorado	3 (2 rec., 1 ru.)	2 (1 rec., 1 ru.)		
Okla. State	2 (1 rec., 1 ru.)	1 (1 ru.)		

36 (30 rec., 6 ru.) 23 (15 rec., 8 ru.)

OU CAREER GAMES STARTED

Leaders	Leaders in OU career games started since 1980				
Started		Years			
48	DERRICK STRAIT	1999-03			
47	Anthony Phillips	1985-88			
47	Keith Jackson	1984-87			

MANY HAPPY RETURNS

A look at the OU special teams under Bob Stoops ...

- **Kickoff Returns** -- There have been 26 returns of 25 yards or more with five touchdowns.
- **Punt Returns** -- There have been 31 returns of 15 or more yards with 11 touchdowns.
- Interceptions -- There have been 40 returns of 10 or more yards with 11 touchdowns.
- **Fumbles** -- Two returns of 15 or more yards with two touchdowns.

RUSHING BY THE NUMBERS

- 5 -- Number of 200-yard rushing games by the Sooners in Bob Stoops' first three years at OU.
- 9 -- Number of 200-yard rushing games by the Sooners in the next three seasons (2001-03) under Stoops. No. 9 came against Oklahoma State and was the second such game this season.
- Over the last seven contests, the Sooners have rushed for an average of 180.5 yards per game and 4.4 yards per carry.
- Oklahoma has averaged at least 4.0 yards per carry in five consecutive games.
- OU has eclipsed 100 rushing yards in eight of its nine games this season.

WRECKING HAVOC WITH THE STAT SHEET

Here's a look at the Big 12 opponents' statistics before the game with OU followed by the Sooners' totals against that team ...

Opponent	Rush O	Pass O	Total O	Scoring O	Rush D	Pass D	Total D	Scoring D
Iowa State Pre-OU	171.0	227.8	398.5	25.5	156.0	154.5	310.5	23.5
lowa State vs. OU	88	146	234	7	199	414	613	53
Texas Pre-OU	197.4	208.6	406.0	45.8	189.0	110.0	299.0	18.0
Texas vs. OU	171	156	327	13	189	363	552	65
Missouri Pre-OU	212.2	176.0	388.2	34.7	148.7	197.3	346.0	20.2
Missouri vs. OU	77	189	266	13	146	278	424	34
Colorado Pre-OU	105.4	315.3	420.7	27.3	148.4	311.9	460.3	40.1
Colorado vs. OU	40	187	227	20	186	248	434	34
Oklahoma State Pre-OU	235.5	209.1	459.9	41.5	101.1	154.8	379.0	18.2
Oklahoma State vs. OU	99	62	161	9	221	225	446	52

FLYING THE SOONER SKIES

Oklahoma "worst" passing day (vs. OSU) resulted in 225 yards. Last year's Sooner team exceeded 225 yards just four times ...

- OU averages one interception every 42 passing attempts, the foes one every 20 attempts.
- OU has completed 50 percent of its passes in every game but one this season.
- It's far too early to begin discussing records, but it's worth a mention that this team's completion percentage of .660 would obliterate the current school mark of .642 set in 2000. Four of the five top season completion percentage marks at OU have been set since Bob Stoops arrived. The record for interception avoidance was set in 1992 when 2.5% of the aerials were picked. This team is at 2.2%.

A REALLY STRONG SAFETY

SS Donte Nicholson, a junior in his first season at OU, is emerging as one of the top DBs in the Big 12. Thirty-one (11 vs. Texas, 10 vs. Missouri) of his 58 tackles (ranks No. 2 on the team to Teddy Lehman) have come over the last four games. Holds his lofty team ranking despite posting zero tackles in the opener. He has one sack in five of the last six games. His second interception came last week vs. Oklahoma State.

THAT'S A COMBINED 602 POUNDS ON THE PROWL

Two of OU's bigger linemen covered some serious ground in making plays this season ...

- Jammal Brown (6-6, 313), OU's right tackle, ran down and tackled UCLA LB Spencer Havner at the end of a 72-yard interception return.
- DT Tommie Harris (6-3, 289) covered 21 yards to tackle Iowa State WR Jack Whitver from behind and force a fumble that OU recovered. When ISU QB Austin Flynn released the pass, Harris was four yards deep in the backfield at the ISU 22. The tackle occurred at the ISU 43.

SPECIAL PLAYS

Here are special teams touchdowns and other big special teams plays during the Stoops era (touchdowns in italics) ...

- Brandon Daniels 89-yard kickoff return at Notre Dame, 1999 (TD)
- K Tim Duncan 4-yard pass from Patrick Fletcher vs. Texas on a faked FG, 1999 (TD)
- Seth Littrell 41-yard run on a faked punt vs. Texas A&M, 1999 (first down, eventual field goal)
- · Jarrail Jackson 70-yard PR vs. Missouri, 1999 (TD)
- J.T. Thatcher 81-yard punt return vs. Oklahoma State, 1999 (TD)
- Brandon Daniels pass to Antwone Savage vs. Mississippi on a faked punt, 1999 (incomplete)
- J.T. Thatcher 66-yard PR vs. Arkansas St., 2000 (TD)
- J.T. Thatcher 60-yard PR vs. Baylor, 2000 (TD)
- Antwone Savage 88-yard KOR vs. North Carolina, 2001 (TD)
- Hunter Wall 33-yard pass from Antwone Savage vs.
 Kansas State on a faked punt, 2001 (TD)
- K Tim Duncan 10-yard run vs. Texas A&M on a faked field goal, 2001 (TD)
- · Antonio Perkins 91-yard PR vs. Tulsa, 2002 (TD)
- · Antonio Perkins 82-yard PR vs. UTEP, 2002 (TD)
- Chris Chester 14-yard pass from holder Matt McCoy vs. Missouri on a faked field goal, 2002 (TD)
- Terrance Simms recovered blocked punt in end zone vs. Iowa State, 2002
- Will Peoples recovered blocked punt in end zone vs. Texas Tech, 2002 (TD)
- Antonio Perkins 51-yard PR vs. Washington State, 2002 (TD)
- Blake Ferguson 22-yard pass to Michael Thompson vs. Alabama, 2003 (first down, eventual touchdown)
- Faked PAT vs. Fresno State, with Matt McCoy rushing, 2003 (2 pt.)
- Antonio Perkins three PR for touchdowns (74, 84, 65) vs. UCLA in 2003
- Mark Bradley 100-yard kickoff return for touchdown at lowa State (10/4/03)
- Antonio Perkins 69-yard PR for touchdown vs. Missouri in 2003
- Trey DiCarlo recovered his own onside kick in the second quarter at Colorado, 2003.

TURNOVERS TURNED OFF

- OU had fewer turnovers than its opponent in 16 of 23 games over the last two seasons.
- OU ranks No. 6 nationally in turnover margin at +1.3.
- OU has 24 takeaways to just 11 turnovers lost.

ABOUT THE SOONER DEFENSE

- The defense has two touchdowns this year -- both on interception returns. A 34-yarder by Eric Bassey against UCLA and a 21-yarder by Jonathan Jackson against Texas.
- From 1999-02, no college team had more interceptions than Oklahoma's 88. The Sooners also gave up just 88 touchdowns in that time, second only to Southern Miss' 78.
- Oklahoma has forced at least one turnover in 55 of the last 61 games (Stoops' tenure) and has at least one interception in 43 of the last 49 contests. Perhaps even more impressive is the fact that OU has had multiple interceptions in 13 of the last 21 games.
- Sooner opponents have completed 50% of their passes just 24 times in the last 61 games.
- OU foes have scored 14 or more points just 23 times in the last 61 games.
- Under Stoops, the Sooners have five shutouts. Opponents failed to score more than seven points in 20 of the 60 games.
- Last season, OU led the nation with 24 interceptions. It was the third straight season the team posted 20, a first at OU.
- Over its last three bowl games, all in January and two as part of the BCS, OU has given up a grand total of 19 points. Only two touchdowns have been scored against the OU defense.

ABOUT THE SOONER OFFENSE

- OU ranked among the top 30 in the nation in scoring in each of Bob Stoops' four years.
- Under Bob Stoops, OU's offense has produced the career passing leader, the top four career receivers and the No. 4 career rusher in school history.
- Over the last five seasons, the Sooners have scored 63 TDs that covered 25+ yards.
- The quick-striking offense has 165 scoring drives of two minutes or less under Bob Stoops.
- OU scored on its first offensive possession the first eight games -- four FG and four TD. The Sooners failed to do so in game nine (OSU), but made a FG on the second possession.

ABOUT THE SPECIAL TEAMS

A look at special teams notes from Bob Stoops' era as OU's head coach ...

- There have been 20 special teams touchdowns, including 13 in the last 32 regular season games. Those 13 came via five different plays -- five punt returns, two faked field goals, a blocked punt, a kickoff return and a faked punt. The special teams also own one safety.
- OU has returned five kickoffs and 11 punts for touchdowns.
- The Sooners have blocked 15 kicks.
- The current special teams rank No. 6 in the nation in punt returns (15.69).
- OU has recovered its only onside kick attempt this season (at Colorado).

SOONER STUFF

Bob Stoops' teams have held a double-digit lead in 53 of 61 games ... OU has not suffered back-to-back losses under Stoops ... Stoops is 47-3 when leading at the half, 3-3 when trailing at the half and 2-3 when tied at the half ... OU is 38-23 all-time in Big 12 play (formed for the 1996 season), 30-7 since Bob Stoops arrived in 1999 ... Bob Stoops got the 50th win of his coaching career, all at Oklahoma, when the Sooners defeated Missouri earlier this season (Stoops reached the 50-win plateau in his 59th game. Barry Switzer got his 50th OU win in 56 games, while Bud Wilkinson did it in 58. The only other Sooner coach to reach that milestone in the post WWII era was Chuck Fairbanks, who got win No. 50 in his 66th game.) ... this season, OU scored more than 50 points in four straight games, a first in school history ... the offensive line contains no seniors, but has a combined 128 starts ... Oklahoma has outscored its opponents in the second period this season by a whopping count of 146-19.

		OFFEN	ISE			
WR	9	Mark Clayton	5-11	187	Jr2L	
	4	Travis Wilson	6-3	216	So1L	
LT	60	Wes Sims	6-5	317	Jr2L	
	79	Chris Messner	6-7	270	FrRS	
LG	70	Kelvin Chaisson	6-5	303	So1L	
	52	Chris Bush	6-4	282	So1L	
С	50	Vince Carter	6-3	289	Jr2L	
<u> </u>	52	Chris Bush	6-4	282	So1L	
	<u> </u>	OTHIO DUOIT	0 1	202	00. IL	
RG	77	Davin Joseph	6-4	312	So1L	
	73	John Flynn	6-1	242	JrSq	
RT	55	Jammal Brown	6-6	313	Jr-2L	
	69	Akim Millington	6-6	300	FrHS	
TE	86	Lance Donley	6-4	226	Sr3L	
	89	James Moses	6-3	246	Jr1L	
WR	3	Jejuan Rankins	5-11	172	So1L	
	29	Will Peoples	6-1	191	Jr2L	
WR	81	Brandon Jones	6-2	203	Jr2L	
	1	Mark Bradley	6-2	190	JrSq.	
-						
QB	18	Jason White	6-3	221	Sr3L	
	12	Paul Thompson	6-4	201	So1L	
RB	47	Renaldo Works	6-1	220	Sr3L	<u>or</u>
	20	Kejuan Jones	5-9	187	So1L	
НВ	38	J.D. Runnels	6-1	246	So1L	
	39	Dan Townsend	6-0	220	FrHS	or
	44	Shawn Farria	6-1	231	SrSq	

Roster Note: *TE Chris Chester wears No. 84 as his principle number.* On occasion, he plays in the offensive line. During those times, he wears No. 65.

DEFENSE

DE	49	Jonathan Jackson	6-3	235	Jr2L	
	92	Larry Birdine	6-4	254	FrRS	
DT	97	Tommie Harris	6-3	289	Jr2L	
	93	Kory Klein	6-2	281	Sr3L	
DT	94	Dusty Dvoracek	6-3	282	Jr2L	
	96	Lynn McGruder	6-3	290	Jr1L	
DE	80	Dan Cody	6-5	270	Jr2L	
	58	Calvin Thibodeaux	6-1	248	SoSq	
WLB	11	Teddy Lehman	6-2	243	Sr3L	
	48	Gayron Allen	5-10	220	Jr2L	
MLB	48	Gayron Allen	5-10	220	Jr2L	
	15	Wayne Chambers	6-3	225	So1L	
SLB	53	Pasha Jackson	6-3	`240	Sr1L	
	36	Russell Dennison	6-3	240	So1L	
				400		
CB	28	Antonio Perkins	6-0	188	Jr2L	
	13	Eric Bassey	6-1	197	So1L	
F.C	7	Durandan Francis		202	C 01	
FS	7	Brandon Everage	6-0	202	Sr3L	
	23	Brodney Pool*	6-3	198	So-1L	
SS	8	Donte Nicholson	6-2	210	lr TD	
33	<u> </u>				JrTR	
	34	Matt McCoy	5-11	201	Sr3L	
СВ	2	Derrick Strait	5-11	195	Sr3L	
CD	21	Jowahn Poteat	6-1	193	So1L	
	۷۱	JUWAIIII MULEAL	U- I	171	30 IL	
NB/DE	3 5	Brandon Shelby	5-11	185	Jr2L	or
ואטוטו	34	Matt McCoy	5-11	196	Sr3L	<u>UI</u>
	J 1	iviali ivicoty	J-11	170	JIJL	

^{*} starts in some defensive sets

SPECIALISTS

SNP	68	Jacob Rice	6-3	225	So1L
<u>H</u>	34	Matt McCoy	5-11	201	Sr3L
K	83	Trey DiCarlo	6-0	180	So1L
P	87	Blake Ferguson	6-0	190	Jr-1L
PR	28	Antonio Perkins	6-0	188	Jr2L
	3	Jejuan Rankins	5-11	172	So1L
KR	3	Jejuan Rankins	5-11	172	So1L and
	28	Antonio Perkins	6-0	182	So1L

The Stoops Ledger

2002	Oklahoma, head coach (12-2)
2001	Oklahoma, head coach (11-2)
2000	Oklahoma, head coach (13-0)
1999	Oklahoma, head coach (7-5)
1998	Florida, defensive coordinator
1997	Florida, defensive coordinator
1996	Florida, defensive coordinator
1995	Kansas State, defensive coordinator
1994	Kansas State, defensive coordinator
1993	Kansas State, defensive coordinator
1992	Kansas State, defensive coordinator
1991	Kansas State, defensive coordinator
1990	Kansas State, defensive backs
1989	Kansas State, defensive backs
1988	Kent State, assistant coach
1987	Iowa, graduate assistant
1986	Iowa, graduate assistant
1985	lowa, graduate assistant
1984	Iowa, graduate assistant
1983	lowa, volunteer assistant

Stoops' Honors

- 2003 East-West Shrine game Head Coach
- 2002 AFCA District IV Co-Coach of the Year
- · 2001 Hula Bowl Head Coach
- 2000 Associated Press Coach of the Year
- 2000 FWAA Coach of the Year
- 2000 Chevrolet Coach of the Year
- 2000 Walter Camp Coach of the Year
- 2000 Munger Award (Maxwell Football Club)
- 2000 Woody Hayes Award (Touchdown Club)
- 2000 Football News Coach of the Year
- 2000 Big 12 Coach of the Year
- 2000 Paul Bear Bryant Coach of the Year

Oklahoma's Head Coaches

A look at the top 10 by winning percentage ...

•		•	•
Bob Stoops	52-9-0	.852	
Barry Switzer	157-29-4	.837	
Bud Wilkinson	145-29-4	.826	
Vernon Parrington	9-2-1	.792	
Tom Stidham	27-8-3	.750	
Chuck Fairbanks	49-18-1	.728	
Jim Tatum	8-3-0	.727	
Bennie Owen	122-54-16	6 .693	
Gary Gibbs	44-23-2	.652	·
Fred Roberts	3-2-0	.600	

When Bob Stoops arrived at Oklahoma prior to the 1999 season, it had been five

seasons since the storied Sooner program had finished above .500, four since it last played in a bowl game.

In Stoops' first four seasons, OU captured a national championship, 43 victories and four bowl appearances. The lightning-quick return to national prominence was so complete as to almost obliterate perhaps the most impressive achievement of all ... the turnaround itself.

Few could have envisioned OU's dip in the middle '90's. Fewer

could have predicted the extent to which the Schooner would be righted under Stoops.

The head coach stubbornly points to the program as a whole when defining the resurgence. Humility aside, it is Stoops who deserves a lion's share of the credit ...

- · He is the first OU coach to take his first four teams to bowl games.
- One of 18 head coaches hired on the D-I level in 1999, he has been the most successful of the class with a 52-9 mark.
- · More than 70 school records have been set during the his tenure.
- In 29 home games, his teams have out-scored their opponents 1,109-285.
- Every home game of his OU tenure has been a sellout.
- During his tenure, OU has 21 national television appearances, 10 vists from ESPN's GameDay and six cover photos on Sports Illustrated.
- The team set a record football graduation rate of 65%, which ranked No. 2 in the Big 12 Conference in the most recently released figures.

If not for its meteoric pace, Stoops' career would read like a textbook rise in the coaching profession.

A four-year starter as a player at lowa, he began his coaching career in a volunteer

capacity at his alma mater in 1983. He worked through the ranks until he became co-defensive coordinator at Kansas State from 1991-95. With the Wildcats, he played a key role in the impressive turnaround. During his final four seasons there, K-State was 35-12 with three bowl appearances.

Then came a threeyear stint as Florida's defensive coordinator from 1996-98. It was during that time that the national spotlight

focused on his accomplishments. The move to a head coaching role was a hiring for the ages in Norman.

	Stoops Against Ranked Teams
	1999 • No. 23 Texas 38, OU 28 (n)
	1999 • OU 51, No. 10 Texas A&M 6
	2000 • No. 11 OU 63, No. 10 Texas 14 (n)
	2000 • No. 8 OU 41, @ No. 2 Kansas St. 31
	2000 • No. 3 OU 31, No. 1 Nebraska 14
	2000 • No. 1 OU 35, @ No. 23 Texas A&M 31
	2000 • No. 1 OU 27, No. 8 Kansas St. 24 (n)
	2000 • No. 1 OU 13, No. 3 Florida State 2 (n)
	2001 • No. 3 OU 38, No. 9 Kansas State 37
	2001 • No. 3 OU 14, No. 5 Texas 3
	2001 • @ No. 3 Nebraska 20, No. 2 OU 10
	2002 • No. 2 OU 35, No. 3 Texas 24 (n)
	2002 • @ No. 2 OU 49, No. 9 Iowa St. 3
	2002 • @ No. 2 OU 27, No. 13 Colorado 11
	2002 • @No. 4 OU 60, No. 23 Texas Tech 15
	2002 • @ No. 8 OU 29, No. 12 Colorado 7 (n)
	2002 • No. 8 OU 34, No. 7 Wash. St. 14 (n)
	2003 • No. 1 OU 65, No. 11 Texas 13 (n)
	2003 • @ No. 1 OU 34, No. 24 Missouri 13
	2003 • @ No. 1 OU 52, No. 14 Oklahoma State 9
	n-neutral field
ı	

Vs. Ranked Teams Then & Now

A look at what OU has done against ranked opponents in the five years prior to Bob Stoops' arrival, and in the five years since ...

1994-98 vs. Top 25 Teams	1-18-1
1999-03 vs. Top 25 Teams	19-2
1994-98 vs. Top 10 Teams	0-9
1999-03 vs. Top 10 Teams	11-1

OU CHART CLIMBERS	
Passing Yards • Career	
1. Josh Heupel (1999-000)	7,456
4. Bobby Warmack (1966-68))	3,744
5. JASON WHITE (1999-)	3,344
Passing Yards • Season	
1. Josh Heupel (1999)	3,850
2. Josh Heupel (2000)	3,606
3. Nate Hybl (2002)	2,538
4. JASON WHITE (2003)	2,482
Total Offense • Career	
1. Josh Heupel (1999-00)	7,522
11. Quentin Griffin (1999-02)	3,938
12. J.C. Watts (1976-80) 13. JASON WHITE (1999-)	3,601 3,568
13. JASON WHITE (1999-)	3,308
Total Offense • Season	
1. Josh Heupel (2000)	3,773
2. Josh Heupel (1999)	3,749
3. Hate Hybl (2002)	2,484
4. Cale Gundy (1993)	2,483
5. JASON WHITE (2003)	2,451
5. Nate Hybl (2001)	2,451
	_
Touchdown Passes • Career	
1. Josh Heupel (1999-00)	53
2. Nate Hybl (2000-02), Cale Gundy (1990-93)	40
4. JASON WHITE (1999-)	33
Touchdown Passes • Season	
1. Josh Heupel (1999)	33
2. JASON WHITE (2003)	27
213710371 777172 (2000)	
Receptions • Career	
1. Quentin Griffin (1999-02)	169
4. Curtis Fagan (1999-02)	135
5. MARK CLAYTON (2001-)	124
Receiving Yards • Career	2.000
1. Antwone Savage (1999-02) 2. Eddie Hinton (1966-68)	2,009
3. MARK CLAYTON (2001-)	1,894
3. WARK CLATTON (2001-)	1,010
100-Yard Receiving Games • Career	
1. MARK CLAYTON (2001-)	7
Punt Returns Yards • Career	
1. Jarrail Jackson (1996-99)	1,238
2. ANTONIO PERKINS (2001-)	1,174
Field Cools - Cores	
Field Goals • Career 1. Tim Duncan (1999-01), Tim Lashar (1983-86)	48
4. Scott Blanton (1991-94)	48
5. TREY DiCARLO (2002-)	33
5 BIOTINEO (2002)	
Tackles for Loss • Career	
1. Rocky Calmus (1998-01)	59
4. Jimbo Elrod (1973-75)	44
5. Scott Evans (1987-90)	41
6. TEDDY LEHMAN (2000-)	40
Intercentions Coreer	
Interceptions • Career	10
1. Darrell Royal (1946-49) 7. DERRICK STRAIT (2000.)	18
7. DERRICK STRAIT (2000-) 18. BRANDON EVERAGE (2000-)	<u>13</u>
10. DIVINDON EVENNOL (2000-)	
Interceptions Return Yards • Career	
1. Darrol Ray (1976-79)	312
2. Rickey Dixon (1984-87)	303
2. Rickey Dixon (1984-87) 3. DERRICK STRAIT (2000-)	

LB Gayron Allen

Got his first career start vs. Oklahoma State and responded with eight tackles, one sack for -8 and one pass broken up.

DB Eric Bassey

Returned an INT 34 yards for a TD vs. UCLA ... also forced a fumble against the Bruins.

DE Larry Birdine

RS frosh got his first career start at Colorado ... has a sack in four of the last eight games ... eight total TFL.

WR Mark Bradley

Moved from CB to WR in preseason ... two receptions for 83 yards at Alabama ... first career KO return at Iowa State went 100 yards for a TD ... against OSU, he threw a 17-yard TD pass to Mark Clayton on a trick play, making he and his father, Danny, former OU QB, only the second father-son duo in school history to throw TD passes ... also caught a 14-yard TD pass vs. OSU ... only fourth Sooner to throw and catch a TD in the same game.

LT Jammal Brown

A starter in 21 consecutive games ... has graded the highest of all the OU offensive lineman thus far ... 76 knockdowns and one sack allowed ... ran down UCLA linebacker Spencer Havner to make the tackle on a 72-yard interception return

C Chris Bush

Started game one at center ... may be OU's most versatile lineman ... seeing action as a reserve at left guard.

C Vince Carter

On watch list for Rimington Award ... has 28 career starts ... has 46 knockdowns and just two sacks allowed this season

OG Kelvin Chaisson

Has started 14 straight games at left guard.

LB Wayne Chambers

Soph became the starter in the middle when Lance Mitchell went down ... had 10 tackles against UCLA in his first start ... missed Oklahoma State game with an ankle injury.

WR Mark Clayton

No. 1 at OU with 17 career TD receptions ... 18th player in school history to log 1,000 career receiving yards ... at least one reception of 40 or more yards in five games this season ... 190 receiving yards (OU record) vs. Texas, 118 vs. UCLA, 110 vs. Fresno State, Missouri ... first KOR of the season vs. MU went for 29 yards ... four special teams tackles.

DE Dan Cody

Has a team-high 14 TFL and eight sacks, including three vs. OSU ... entered season with three career sacks ... six QB hurries vs. Alabama, UCLA ... three TFL vs. Missouri, including one sack for -11 ... missed Colorado game due to injury.

K Trey DiCarlo

On watch list for Groza Award ... had made 17-of-18 field goals ... has 27 touchbacks on kickoffs ... made at least one field goal of 40 yards in six games (7-of-7 from 40 or more yards) ... made 12 consecutive field goals.

TE Lance Donley

Had no TD receptions through the first 37 games of his career and has two this season.

DT Dusty Dvoracek

Second on team with 13 TFL and seven sacks ... two sacks each vs. lowa State and Missouri ... batted a pass against Texas that Jonathan Jackson intercepted and returned 21 yards for a TD ... started every game this season.

FS Brandon Everage

On watch list for the Thorpe Award after being a semifinalist for that award last season ... sat out the first game, then logged 10 tackles, including one for loss at Alabama.

P Blake Ferguson

Has a 43.4-yard average on 32 punts ... eight have been downed inside the 20 (one at the four and another at the one) ... has 10 boots of 50 or more yards (three more than last season) ... season-best 59-yarder vs. Alabama and Missouri.

DT Tommie Harris

On Lombardi, Nagurski and Outland watch lists... returned a fumble 14 yards against UCLA ... one sack and a fumble forced at lowa State (on the FF, he ran 21 yards to hit a receiver from behind) ... four QB hurries against Missouri.

RB Donta Hickson

Had 18 rushes for 57 yards through the first five games, but has 29 for 92 in the last two ... 55-yard reception vs. Texas.

DE Jonathan Jackson

Has 18 career starts ... led team with 21 hurries last season and is leading again this year with 21 ... returned an INT 21 yards vs. Texas for his only career TD ... five sacks, including four over the last four games ... FR vs. Oklahoma State.

LB Pasha Jackson

Plays on strong side ... missed Iowa State, Texas, Missouri and Colorado games with a sprained knee.

WR Brandon Jones

Plays in the outfield for OU baseball team ... career highs with 10 grabs for 121 yards vs. North Texas (had 64-yard TD

SOONER TESTING RESULTS	
■ Strength - Bench	
OL/DL	Lbs.
Kory Klein	470
Vershon Sublet	470
Tommie Harris	470
Wes Sims	440
wes sills	440
DE/LB/TE/QB/RB	Lbs.
Renaldo Works	440
Teddy Lehman	405
Jason White	315
DB/WR	Lbs.
	325
Eric Bassey	
Travis Wilson	325
Mark Bradley	300
Jowahn Poteat	290
■ Power - Vertical Jump	
OL/DL	Inches
Lynn McGruder	35
Davin Joseph	31.5
Kory Klein	30.5
Jammal Brown	30.5
DE/LB/TE/QB/RB	Inches
Renaldo Works	37
Paddyson Chidi	36.5
Jonathan Jackson	35.5
DB/WR	Inches
Antonio Perkins	41.5
Brodney Pool	40.5
Mark Bradley	40.5
Derrick Strait	39.5
Will Peoples	38.5
■ Broad Jump	
OL/DL	Ft./In.
Lynn McGruder	9-11
Wes Sims	9-11
Kory Klein	9-0
Davin Joseph	9-0
DE/LB/TE/QB/RB	Ft./In.
Renaldo Works	10-2
Paddyson Chidi	10-2
Russell Dennison	10-2
Michael Thompson	10-0
DB/WR	Ft./In.
Antonio Perkins	
	10-11
Mark Bradley	10-7
Brodney Pool	10-6
Jejuan Rankins	10-6'
■ 40-Yard Time	
OL/DL	Time
Jonathan Jackson	4.55
Dan Cody	4.58
Tommie Harris	4.68
W/D/DR	Timo
WR/DB Mark Pradlov	Time
Mark Bradley	4.34
Eric Bassey, Brandon Jones	4.41
Antonio Perkins, Jejuan Rankins, Travis Wilson	4.42
WR/DB	Time
Teddy Lehman	4.45
	10
	4 48
Renaldo Works Kejuan Jones	4.48 4.56

grab) ... deep threat also has TD catches of 66 (Oklahoma State), 59 (at Colorado) and 47 yards (at Alabama).

RB Kejuan Jones

Got his first career start at Alabama ... season-high 86 yards against OSU (22 rushes) ... 154 yards and 4.4 yards per carry over the last two games.

OG Davin Joseph

A true sophomore, he is already talked about as one of the most talented players OU has ever had at his position ... moved into a starting role for the Big 12 Championship and Rose Bowl games last season and remained ever since.

DT Kory Klein

Has 35 starts at Oklahoma ... string of 28 consecutive starts ended at Alabama.

LB Teddy Lehman

One of three finalists for the Butkus Award last season ... team leader with 76 tackles ... one of the fastest LBs in the country ... four pass break ups ... 17 tackles and an interception against UCLA ... 11 tackles vs. OSU, 10 vs. Missouri.

S Matt McCoy

Plays in nickel and dime situations ... has seven career takeaways (five INT, two FR), including a pick in the North Texas game ... the holder for placements, he ran in a two-point conversion on a faked PAT against Fresno State.

DT Lynn McGruder

Along with Mark Clayton, pulled several injured passengers from an automobile accident on I-35 over the summer ... in the strong four-man rotation at defensive tackle ... illness kept him from Iowa State trip ... first sack this season at CU.

LB Lance Mitchell

OU's top tackler in '02 with 124, he is out for the year after tearing his left ACL vs. Fresno State. Had surgery 9/22/03.

TE James Moses

Three catches for 30 yards in his first career start (vs. North Texas) ... started first two games ... 28-yard grab vs. UCLA.

SS Donte Nicholson

Double digit tackles in two games (11 vs. Texas, 10 vs. Missouri) ... has a sack in five of last six games ... TD-saving interception and eight tackles at Alabama ... recovered a fumble and returned it 11 yards at CU ... INT vs. OSU.

WR Will Peoples

Slowed in camp by a knee ailment suffered in the first scrimmage ... missed first two games, then had three grabs for 29 yards against Fresno State ... five grabs for 80 yards and a 45-yard TD at lowa State ... 20-yard TD grab against Texas.

CB Antonio Perkins

One of the top returners in college football also draws the start at CB this season ... interceptions at Alabama, Colorado.

FS Brodney Pool

Started opener at FS and had career-best 11 tackles ... two picks at lowa State ... leads team with four INT ... blocked a PAT at Colorado.

WR Jejuan Rankins

Two TĎ receptions vs. North Texas in first career start ... scored on 15-yard receptions against Iowa State and Texas, then got a 30-yard TD catch vs. Missouri.

FB J.D. Runnels

Starter at H-back ... excellent blocker ... 17-yard reception at Alabama ... caught TD passes vs. Fresno State and Texas.

DB Brandon Shelby

Used in extra DB sets ... HM All-Big 12 last season with no starts ... one INT, four sacks and two blocks in 2002.

OT Wes Sims

Has 29 career starts, including 23 at left tackle ... came off the bench against North Texas, but has started since then.

CB Derrick Strait

On Thorpe and Nagurski Watch Lists ... career leader for games started and consecutive starts by a DB ... consecutive streak ended at 43 when he was sidelined for the UCLA game ... entered season with one FR but has three this season ... career-high 11 tackles with two FR, 1 INT and 3 PBU vs. Texas ... interceptions vs. Texas and Alabama

QB Paul Thompson

Rangy QB with a quick release and good running ability ... Hit 5-of-6 for 38 yards and one TD in opener ... had a 50-yard rush against Fresno State, the longest by a Sooner quarterback since 1998.

OB Jason White

See notes earlier in this release.

WR Travis Wilson

Most physical player in the receiving corps, he had TD catches against North Texas and Iowa State.

RB Renaldo Works

Exceeded 80 rushing yards in five games, including 130 at Colorado, 112 vs. Texas and 103 vs. Oklahoma State.

INTERVIEWS

Bob Stoops will do general interviews following Monday through Thursday practices. All other requests for interviews must be submitted to the media relations office at least 24 hours prior to the scheduled interview.

Every Monday morning, Coach Stoops will take part in the Big 12 Conference teleconference. Interested media representatives may call the Big 12 Conference office (214) 742-1212 to find out more about the teleconference. The briefings originate from conference headquarters on the 28th Floor of the Wyndham Anatole Hotel, 2201 Stemmons Freeway, Dallas, Texas 75207-2805.

Media wishing to attend the sessions at the conference office may do so. Those media wishing to dial into the conference should contact the Big 12 office for the phone number. This number is for media use ONLY, and media should identify themselves with media affiliations when accessing the call. The order of head coaches and other participants is:

10:00 - Mark Mangino, Kansas

10:10 - Bob Stoops, Oklahoma

10:20 - Les Miles, Oklahoma State

10:30 - Bill Snyder, Kansas State

10:40 - Gary Pinkel, Missouri

10:50 - Mike Leach, Texas Tech

11:00 - Guy Morriss, Baylor

11:10 – Dan McCarney, Iowa State

11:20 – Mack Brown, Texas

11:30 - Dennis Franchione, Texas A&M

11:40 - Gary Barnett, Colorado

11:50 - Frank Solich, Nebraska

Noon - Selected Student-Athletes

A replay of the briefing is available at 4 p.m. central time.

Each Tuesday during the season, OU will host a media luncheon inside the Barry Switzer Center, located on the south end of Memorial Stadium. The luncheon will begin at 11:15 a.m. with comments from the head coach of OU's opponent that week.

Lunch will be served at 11:30 a.m. and coach Stoops will address the attending media following lunch. There will also be a limited number of OU players on hand for interviews.

Assistant Coaches

Arrangements should be made through the media relations office. Most interviews will be conducted after practice Monday through Wednesday.

All interviews with players will take place at the media luncheon or after practice on Monday and Tuesday. Media should request players 24 hours in advance to allow the athletes to be notified about the interview. Players who attend the Tuesday luncheon will not be available following practice that day.

Post-game

Members of the Oklahoma Media Relations staff will escort media representatives to the appropriate locker room areas with five minutes remaining in the

game. The home Oklahoma locker room, which is located behind the south end zone, is closed to the media at all times.

Head coach Bob Stoops and several Sooner players will be brought to the OU Red Room for interviews. The Red Room, which is located down the hall from the locker room, will be set up for writers to sit in front and camera operators may set up and shoot from the

At the beginning of the fourth quarter, interview requests will be collected. The top three OU players requested will be brought into the Red Room as soon as Coach Stoops is finished with his comments. Any other requested players will be brought into the room as soon as the first three players are finished.

The opposing head coach will meet with the media inside the opponent interview room. A representative from the OU Media Relations Office will be on hand to assist the media in finding this area. Interviews with the head coach and players from the visiting team will be based on the postgame policy of that institution.

PRACTICE

Practices will be open to the media for the first 15 minutes Monday, Tuesday and Wednesday. No practices will be open to fans unless previously announced. Members of the media are required to inform the media relations office when they plan to attend the beginning of a workout. Those in attendance are required to stay at the end of the practice field at all times unless escorted by a member of the media relations office.

VIDEO

Television outlets needing OU video highlights are directed to the Big 12's weekly satellite feed. feed is each Tuesday from Aug. 26-Dec. 9, 2003, from 3:30-4:30 p.m. (Central). Contact the conference office at (214) 742-1212 for more information and coordinates.

DAILY MEDIA AVAILABILITY

- ► Monday: Bob Stoops participates on the Big 12's Weekly Teleconference at 10:10 a.m. All coaches and players* available following practice. Practice is open to photographers for the first 15 minutes.
- ► Tuesday: Media Luncheon at 11:30 a.m. at the stadium. Coach Stoops' comments, beginning at noon, available via telephone to media only (contact Athletics Media Relations for more information). A few players also available. All coaches and players* who did not participate in the luncheon are available following practice. Practice open to photographers for first 15 minutes.
- ► Wednesday: Assistant coaches available following practice. Coach Stoops and players are not available. Practice is open to photographers for the first 15 minutes.
- ► Thursday: Bob Stoops available following practice. No player availability.
- Friday: No availability.
- ► Saturday: Post-game availability only.
- Some players have evening classes that could preclude post-practice interviews.

GAYRON ALLEN	0.0111	Sacks	2, Washington State, 2000	Long interception return	50, UTEP, 2002
ackles	8, Oklahoma State, 2003	Interceptions	1, Texas, 2003	PBU	3, South Florida, 2002
ackles for loss	1, several	Passes defended	2, Texas, 2003	Punt returns	6, South Florida, 2002
acks	1, twice	Fumble recoveries	1, Oklahoma State, 2003	Punt return yards	150, South Florida, 2002
nterceptions	na			Long punt return	91, Tulsa, 2002
BU	1, twice	PASHA JACKSON	/ LITED 0000	Punt return for TD	3, UCLA, 2003
umble recoveries	1, Colorado, 2002	Tackles Tackles	6, UTEP, 2002	DDODNEY DOOL	
		Tackles for loss	2, Alabama, 2002	BRODNEY POOL	
RIC BASSEY		Sacks	2, Alabama, 2002	Tackles	11, North Texas, 2003
ackles	6, twice	Interceptions	na 1 Alabama 2002	Tackles for loss	1, severa
ackles for loss	2, twice	Fumble recoveries	1, Alabama, 2002	Sacks	na
Sacks	1, TAMU, 2002	DD441D041 1041E0		Fumble recoveries	na n
fumble recoveries	1, twice	BRANDON JONES	10 North Tours 2002	Interceptions	2, Iowa State, 2003
nterceptions	1, several	Receptions	10, North Texas, 2003	PBU	2, Missouri, 2003
Passes defended	2, Colorado, 2002	Receiving yards	121, North Texas, 2003	IE II IANI DANIZING	
MARK BRADLEY		Touchdown receptions	2, Oklahoma State, 2003	JEJUAN RANKINS	4, severa
	4 Alahama 2002	Long reception	66, Oklahoma State, 2003	Receptions	4, severa 67, FSU, 2003
Receptions	4, Alabama, 2003	Punt returns	7, Tulsa, 2001	Receiving yards	
eceiving yards ouchdown receptions	83, Alabama, 2003 1, twice	Punt return yards Long punt return	150, Tulsa, 2001 56, Tulsa, 2001	TD receptions Long reception	2, North Texas, 200 35, FSU, 200
	44, Alabama, 2003	Long punt return	30, Tuisa, 2001	Long reception	30, F30, 200
ong reception	44, Alabama, 2003	KE IIIANI IONES		ID DUNNELC	
MARK CLAYTON		Rushing attempts	25, Iowa State, 2002	J.D. RUNNELS Rushing attempts	1, Washington State, 2003
	0 covered				2. Washington State, 2003
Receptions Receiving yards	8, several	Rushing yards	89, Colorado, 2002	Rushing yards	
Receiving yards	190, Texas, 2003	Rushing touchdowns	2, several 39, Tulsa, 2002	Rushing touchdowns	00 Nashinatan Stata
D receptions	2, several	Longest TD rush		Longest TD rush	2, Washington State, 2003
ong reception	56, FSU, 2003	Longest TD rush	8, twice	Longest TD rush	3, FSU, 200
OAN CODY		Receptions Pocciving yards	3, Colorado, 2003 23, Colorado, 2003	Receptions Receiving yards	3, FSU, 200 18, FSU, 200
	A	Receiving yards Touchdown receptions		Receiving yards Touchdown Receptions	
ackles Tackles for loss	4, Several 4, Oklahoma State, 2003	Touchdown receptions	<u>na</u>	Touchdown Receptions	1, severa
ackies for foss Sacks	3, Oklahoma State, 2003	KORY KLEIN		BRANDON SHELBY	
			/ Oldahama Ctata 2000		A James Chata 200
umble recoveries	1, several	Tackles Tackles for loss	6, Oklahoma State, 2000	Tackles Sacks	4, Iowa State, 200
REY DICARLO		Tackles for loss Sacks	2, several 1, several	Sacks Fumble recoveries	1, severa
	4 TAME 2002				1 Missaud 200
ield goals made	4, TAMU, 2002	Interceptions	1, Texas Tech, 2001	Interceptions	1, Missouri, 200
ield goals attempted	4, twice 46, TAMU, 2002; North Texas, 2003	Passes defended	na 1 assaral	PBU	na
ong field goal		Fumble recoveries	1, several	DEDDION CEDAIE	
PAT made	8, twice	TEDDY I FUMANI		DERRICK STRAIT	11 Taura 200
PAT attempted	8, twice	TEDDY LEHMAN Tackles	14, twice	Tackles Tackles for loss	11, Texas, 200 2, twice
ANCE DONLEY					
ANCE DONLEY	2	Tackles for loss	3, Alabama, 2002	Sacks	1, twice
Receptions Receiving yards	2, several 26, FSU, 2003	Sacks Interceptions	2, Washington St., 2002 1, several	Fumble recoveries Interceptions	2, Texas, 200 2, Oklahoma St., 200
		PBU			
Touchdown receptions Long reception	1, twice 22, UCLA, 2003	Fumble recoveries	2, FSU, 2003 1, several	Interception Yards PBU	127, Baylor, 2002 3, twice
Long reception	22, UCLA, 2003	Fullible recoveries	i, several	PBU	S, IWICE
OUSTY DVORACEK		MATT MCCOY		MICHAEL THOMPSON	
Fackles	9, Air Force, 2001	Tackles	6, Tulsa, 2001	Tackles	9, twice
Tackles for loss	3, Missouri, 2003	Tackles for loss	1, Texas Tech, 2001	Interceptions	1, Texas A&M, 200
				Interceptions	T, TCAGS AGINI, 200
				:	
Sacks	2, twice	Sacks	na	PAUL THOMPSON	
Sacks Interceptions	2, twice na	Sacks Fumble recoveries	na 1, several	PAUL THOMPSON Completions	6 UTEP 200
Sacks Interceptions Passes defended	2, twice na 1, Texas, 2003	Sacks Fumble recoveries Interceptions	na 1, several 1, several	Completions	
Sacks Interceptions Passes defended	2, twice na	Sacks Fumble recoveries	na 1, several	Completions Attempts	10, UTEP, 200
Sacks Interceptions Passes defended Fumble recoveries	2, twice na 1, Texas, 2003	Sacks Fumble recoveries Interceptions PBU	na 1, several 1, several	Completions Attempts Passing yards	10, UTEP, 2002 56, UTEP, 2002
Sacks Interceptions Passes defended Fumble recoveries ERAD ESTUS	2, twice na 1, Texas, 2003 na	Sacks Fumble recoveries Interceptions PBU LYNN MCGRUDER	na 1, several 1, several 3, Oklahoma State. 2001	Completions Attempts Passing yards Touchdown passes	10, UTEP, 2003 56, UTEP, 2003 1, twice
acks nterceptions rasses defended fumble recoveries ERAD ESTUS Rushing attempts	2, twice na 1, Texas, 2003 na 4, twice	Sacks Fumble recoveries Interceptions PBU LYNN MCGRUDER Tackles	na 1, several 1, several 3, Oklahoma State. 2001 6, UTEP, 2002	Completions Attempts Passing yards	10, UTEP, 200; 56, UTEP, 200; 1, twice 55, Texas, 200;
acks nterceptions rasses defended iumble recoveries ERAD ESTUS Rushing attempts Rushing yards	2, twice na 1, Texas, 2003 na 4, twice 36, Tulsa, 2002	Sacks Fumble recoveries Interceptions PBU LYNN MCGRUDER	na 1, several 1, several 3, Oklahoma State. 2001	Completions Attempts Passing yards Touchdown passes Long completion Rushing attempts	10, UTEP, 200 56, UTEP, 200 1, twic 55, Texas, 200 4, twic
Sacks Interceptions Passes defended Fumble recoveries ERAD ESTUS Rushing attempts Rushing yards Rushing touchdowns	2, twice na 1, Texas, 2003 na 4, twice 36, Tulsa, 2002 1, Tulsa, 2002	Sacks Fumble recoveries Interceptions PBU LYNN MCGRUDER Tackles Tackles for loss Sacks	na 1, several 1, several 3, Oklahoma State. 2001 6, UTEP, 2002 1, twice 1, Colorado, 2003	Completions Attempts Passing yards Touchdown passes Long completion Rushing attempts Rushing yards	10, UTEP, 200: 56, UTEP, 200: 1, twice 55, Texas, 200: 4, twice 48, FSU, 200:
acks alterceptions assess defended aumble recoveries ERAD ESTUS Bushing attempts Bushing yards Bushing touchdowns Bushing touchdowns Bushing touchdowns Bushing touchdowns Bushing touchdowns	2, twice na 1, Texas, 2003 na 4, twice 36, Tulsa, 2002 1, Tulsa, 2002 11, Tulsa, 2002	Sacks Fumble recoveries Interceptions PBU LYNN MCGRUDER Tackles Tackles for loss Sacks Interceptions	na 1, several 1, several 3, Oklahoma State. 2001 6, UTEP, 2002 1, twice 1, Colorado, 2003 na	Completions Attempts Passing yards Touchdown passes Long completion Rushing attempts Rushing yards Touchdowns rushing	10, UTEP, 200 56, UTEP, 200 1, twic 55, Texas, 200 4, twic 48, FSU, 200 1, FSU, 200
acks nterceptions reases defended numble recoveries ERAD ESTUS Rushing attempts Rushing yards Rushing touchdowns ongest rush ongest TD rush	2, twice na 1, Texas, 2003 na 4, twice 36, Tulsa, 2002 1, Tulsa, 2002	Sacks Fumble recoveries Interceptions PBU LYNN MCGRUDER Tackles Tackles for loss Sacks	na 1, several 1, several 3, Oklahoma State. 2001 6, UTEP, 2002 1, twice 1, Colorado, 2003	Completions Attempts Passing yards Touchdown passes Long completion Rushing attempts Rushing yards	10, UTEP, 200 56, UTEP, 200 1, twic 55, Texas, 200 4, twic 48, FSU, 200 1, FSU, 200
acks nterceptions rasses defended fumble recoveries ERAD ESTUS Rushing attempts Rushing yards Rushing touchdowns congest rush Receptions	2, twice na 1, Texas, 2003 na 4, twice 36, Tulsa, 2002 1, Tulsa, 2002 11, Tulsa, 2002 11, Tulsa, 2002	Sacks Fumble recoveries Interceptions PBU LYNN MCGRUDER Tackles Tackles for loss Sacks Interceptions PBU	na 1, several 1, several 3, Oklahoma State. 2001 6, UTEP, 2002 1, twice 1, Colorado, 2003 na 1, Tulsa, 2002	Completions Attempts Passing yards Touchdown passes Long completion Rushing attempts Rushing yards Touchdowns rushing	10, UTEP, 200: 56, UTEP, 200: 1, twice 55, Texas, 200: 4, twice 48, FSU, 200: 1, FSU, 200:
acks nterceptions rasses defended iumble recoveries ERAD ESTUS Rushing attempts Rushing yards	2, twice na 1, Texas, 2003 na 4, twice 36, Tulsa, 2002 1, Tulsa, 2002 11, Tulsa, 2002 11, Tulsa, 2002 11, North Texas, 2001	Sacks Fumble recoveries Interceptions PBU LYNN MCGRUDER Tackles Tackles for loss Sacks Interceptions PBU	na 1, several 1, several 3, Oklahoma State. 2001 6, UTEP, 2002 1, twice 1, Colorado, 2003 na 1, Tulsa, 2002	Completions Attempts Passing yards Touchdown passes Long completion Rushing attempts Rushing yards Touchdowns rushing Long rush	10, UTEP, 200: 56, UTEP, 200: 1, twice 55, Texas, 200: 4, twice 48, FSU, 200: 1, FSU, 200: 50, FSU, 200:
Sacks Interceptions Passes defended Fumble recoveries ERAD ESTUS Rushing attempts Rushing yards Rushing touchdowns Longest rush Longest TD rush Receptions Receiving yards	2, twice na 1, Texas, 2003 na 4, twice 36, Tulsa, 2002 1, Tulsa, 2002 11, Tulsa, 2002 11, Tulsa, 2002 11, North Texas, 2001	Sacks Fumble recoveries Interceptions PBU LYNN MCGRUDER Tackles Tackles for loss Sacks Interceptions PBU Fumble recoveries	na 1, several 1, several 3, Oklahoma State. 2001 6, UTEP, 2002 1, twice 1, Colorado, 2003 na 1, Tulsa, 2002	Completions Attempts Passing yards Touchdown passes Long completion Rushing attempts Rushing yards Touchdowns rushing Long rush JASON WHITE	10, UTEP, 200: 56, UTEP, 200: 1, twice 55, Texas, 200: 4, twice 48, FSU, 200: 1, FSU, 200: 50, FSU, 200:
cacks Interceptions Passes defended Fasses def	2, twice na 1, Texas, 2003 na 4, twice 36, Tulsa, 2002 1, Tulsa, 2002 11, Tulsa, 2002 11, Tulsa, 2002 11, North Texas, 2001	Sacks Fumble recoveries Interceptions PBU LYNN MCGRUDER Tackles Tackles for loss Sacks Interceptions PBU Fumble recoveries JAMES MOSES Receptions	na 1, several 1, several 3, Oklahoma State. 2001 6, UTEP, 2002 1, twice 1, Colorado, 2003 na 1, Tulsa, 2002 na	Completions Attempts Passing yards Touchdown passes Long completion Rushing attempts Rushing yards Touchdowns rushing Long rush JASON WHITE Completions Attempts	10, UTEP, 200: 56, UTEP, 200: 1, twice 55, Texas, 200: 4, twice 48, FSU, 200: 1, FSU, 200: 50, FSU, 200: 32, Baylor, 200: 44, Baylor, 200:
acks atterceptions atterception atte	2, twice na 1, Texas, 2003 na 1, Texas, 2003 na 4, twice 36, Tulsa, 2002 1, Tulsa, 2002 11, Tulsa, 2002 11, Tulsa, 2002 11, Tulsa, 2001 1, North Texas, 2001 1, North Texas, 2001	Sacks Fumble recoveries Interceptions PBU LYNN MCGRUDER Tackles Tackles for loss Sacks Interceptions PBU Fumble recoveries JAMES MOSES Receptions Receiving yards	na 1, several 1, several 3, Oklahoma State. 2001 6, UTEP, 2002 1, twice 1, Colorado, 2003 na 1, Tulsa, 2002 na 3, North Texas, 2003 30, North Texas, 2003	Completions Attempts Passing yards Touchdown passes Long completion Rushing attempts Rushing yards Touchdowns rushing Long rush JASON WHITE Completions Attempts Passing yards	10, UTEP, 200: 56, UTEP, 200: 1, twice 55, Texas, 200: 4, twice 48, FSU, 200: 1, FSU, 200: 50, FSU, 200: 32, Baylor, 200: 44, Baylor, 200: 384, Iowa State, 200:
acks nterceptions rasses defended fumble recoveries ERAD ESTUS Rushing attempts Rushing yards Rushing touchdowns ongest TD rush Receptions Receiving yards Receiving yards Receiving yards Receiving yards Receiving yards	2, twice na 1, Texas, 2003 na 1, Texas, 2003 na 4, twice 36, Tulsa, 2002 1, Tulsa, 2002 11, Tulsa, 2002 11, Tulsa, 2002 11, North Texas, 2001 1, North Texas, 2001	Sacks Fumble recoveries Interceptions PBU LYNN MCGRUDER Tackles Tackles for loss Sacks Interceptions PBU Fumble recoveries JAMES MOSES Receptions	na 1, several 1, several 3, Oklahoma State. 2001 6, UTEP, 2002 1, twice 1, Colorado, 2003 na 1, Tulsa, 2002 na 3, North Texas, 2003	Completions Attempts Passing yards Touchdown passes Long completion Rushing attempts Rushing yards Touchdowns rushing Long rush JASON WHITE Completions Attempts Passing yards Touchdown passes Touchdown passes	10, UTEP, 200: 56, UTEP, 200: 1, twice 55, Texas, 200: 4, twice 48, FSU, 200: 1, FSU, 200: 50, FSU, 200: 32, Baylor, 200: 44, Baylor, 200: 384, Iowa State, 200: 5, Iowa State, 200:
acks herceptions asses defended asses defended aumble recoveries ERAD ESTUS Rushing attempts Rushing yards Rushing touchdowns ongest rush ongest TD rush receptions receiving yards RANDON EVERAGE ackles ackles fackles facks	2, twice na 1, Texas, 2003 na 1, Texas, 2003 na 4, twice 36, Tulsa, 2002 1, Tulsa, 2002 11, Tulsa, 2002 11, Tulsa, 2002 11, Tursa, 2001 1, North Texas, 2001 1, North Texas, 2001 17, Colorado, 2002 2, Texas Tech, 2001 1, twice	Sacks Fumble recoveries Interceptions PBU LYNN MCGRUDER Tackles Tackles Tackles for loss Sacks Interceptions PBU Fumble recoveries JAMES MOSES Receptions Receiving yards Touchdown receptions	na 1, several 1, several 3, Oklahoma State. 2001 6, UTEP, 2002 1, twice 1, Colorado, 2003 na 1, Tulsa, 2002 na 3, North Texas, 2003 30, North Texas, 2003	Completions Attempts Passing yards Touchdown passes Long completion Rushing attempts Rushing yards Touchdowns rushing Long rush JASON WHITE Completions Attempts Passing yards Touchdown passes Long completion	10, UTEP, 200: 56, UTEP, 200: 1, twice 55, Texas, 200: 4, twice 48, FSU, 200: 1, FSU, 200: 50, FSU, 200: 32, Baylor, 200: 44, Baylor, 200: 384, Iowa State, 200: 56, Oklahoma State, 200:
Sacks Interceptions Passes defended Fumble recoveries ERAD ESTUS Rushing attempts Rushing yards Rushing touchdowns Longest rush Longest TD rush Receptions Receiving yards Receiving yards RESEANDON EVERAGE Fackles Fackles for loss Fackles Fumble recoveries	2, twice na 1, Texas, 2003 na 1, Texas, 2003 na 4, twice 36, Tulsa, 2002 1, Tulsa, 2002 11, Tulsa, 2002 11, Tulsa, 2002 11, Tulsa, 2001 1, North Texas, 2001 1, twice 1, Nebraska, 2001	Sacks Fumble recoveries Interceptions PBU LYNN MCGRUDER Tackles Tackles for loss Sacks Interceptions PBU Fumble recoveries JAMES MOSES Receptions Receiving yards Touchdown receptions Long reception	na 1, several 1, several 3, Oklahoma State. 2001 6, UTEP, 2002 1, twice 1, Colorado, 2003 na 1, Tulsa, 2002 na 3, North Texas, 2003 30, North Texas, 2003	Completions Attempts Passing yards Touchdown passes Long completion Rushing attempts Rushing yards Touchdowns rushing Long rush JASON WHITE Completions Attempts Passing yards Touchdown passes Long completion Rushing attempts	10, UTEP, 200: 56, UTEP, 200: 1, twice 55, Texas, 200: 4, twice 48, FSU, 200: 1, FSU, 200: 50, FSU, 200: 32, Baylor, 200: 44, Baylor, 200: 384, Iowa State, 200: 56, Oklahoma State, 200: 20, Baylor, 200:
Sacks Interceptions Passes defended Fumble recoveries IERAD ESTUS Rushing attempts Rushing yards Rushing touchdowns Congest Tush Congest TD rush Receptions Receiving yards REANDON EVERAGE Fackles Fackles for loss Fackles Fumble recoveries Interceptions	2, twice na 1, Texas, 2003 na 1, Texas, 2003 na 4, twice 36, Tulsa, 2002 1, Tulsa, 2002 11, Tulsa, 2002 11, Tulsa, 2002 11, Tursa, 2001 1, North Texas, 2001 1, North Texas, 2001 17, Colorado, 2002 2, Texas Tech, 2001 1, twice	Sacks Fumble recoveries Interceptions PBU LYNN MCGRUDER Tackles Tackles Tackles for loss Sacks Interceptions PBU Fumble recoveries JAMES MOSES Receptions Receiving yards Touchdown receptions	na 1, several 1, several 3, Oklahoma State. 2001 6, UTEP, 2002 1, twice 1, Colorado, 2003 na 1, Tulsa, 2002 na 3, North Texas, 2003 30, North Texas, 2003	Completions Attempts Passing yards Touchdown passes Long completion Rushing attempts Rushing yards Touchdowns rushing Long rush JASON WHITE Completions Attempts Passing yards Touchdown passes Long completion	10, UTEP, 200: 56, UTEP, 200: 1, twice 55, Texas, 200: 4, twice 48, FSU, 200: 1, FSU, 200: 50, FSU, 200: 32, Baylor, 200: 44, Baylor, 200: 5, Iowa State, 200: 66, Oklahoma State, 200: 20, Baylor, 200: 120, Kansas, 200:
Sacks Interceptions Passes defended Fumble recoveries IERAD ESTUS Rushing attempts Rushing yards Rushing touchdowns Congest Tush Congest TD rush Receptions Receiving yards REANDON EVERAGE Fackles Fackles for loss Fackles Fumble recoveries Interceptions	2, twice na 1, Texas, 2003 na 1, Texas, 2003 na 4, twice 36, Tulsa, 2002 11, Tulsa, 2002 11, Tulsa, 2002 11, Tulsa, 2002 11, North Texas, 2001 1, North Texas, 2001 17, Colorado, 2002 2, Texas Tech, 2001 1, twice 1, Nebraska, 2001 2, lowa State, 2002	Sacks Fumble recoveries Interceptions PBU LYNN MCGRUDER Tackles Tackles Tackles for loss Sacks Interceptions PBU Fumble recoveries JAMES MOSES Receptions Receiving yards Touchdown receptions Long reception DONTE NICHOLSON Tackles	na 1, several 1, several 3, Oklahoma State. 2001 6, UTEP, 2002 1, twice 1, Colorado, 2003 na 1, Tulsa, 2002 na 3, North Texas, 2003 30, North Texas, 2003 na 28, UCLA, 2003	Completions Attempts Passing yards Touchdown passes Long completion Rushing attempts Rushing yards Touchdowns rushing Long rush JASON WHITE Completions Attempts Passing yards Touchdown passes Long completion Rushing attempts Rushing yards Touchdown passes Long completion Rushing yards Touchdowns rushing	6, UTEP, 200; 10, UTEP, 200; 56, UTEP, 200; 56, UTEP, 200; 1, twice 55, Texas, 200; 4, twice 48, FSU, 200; 50, FSU, 200; 32, Baylor, 200; 44, Baylor, 200; 384, Iowa State, 200; 50, Oklahoma State, 200; 66, Oklahoma State, 200; 20, Baylor, 200; 120, Kansas, 200; 1, twice 35, Kansas, 200;
cacks herceptions cases defended cumble recoveries ERAD ESTUS cushing attempts cushing yards cushing touchdowns ongest TD rush deceptions deceptions deceiving yards deckles cackles cackles for loss cacks cumble recoveries herceptions deces deckles deckl	2, twice na 1, Texas, 2003 na 1, Texas, 2003 na 4, twice 36, Tulsa, 2002 11, Tulsa, 2002 11, Tulsa, 2002 11, Tulsa, 2002 11, North Texas, 2001 1, North Texas, 2001 17, Colorado, 2002 2, Texas Tech, 2001 1, twice 1, Nebraska, 2001 2, lowa State, 2002	Sacks Fumble recoveries Interceptions PBU LYNN MCGRUDER Tackles Tackles for loss Sacks Interceptions PBU Fumble recoveries JAMES MOSES Receptions Receiving yards Touchdown receptions Long reception DONTE NICHOLSON	na 1, several 1, several 3, Oklahoma State. 2001 6, UTEP, 2002 1, twice 1, Colorado, 2003 na 1, Tulsa, 2002 na 3, North Texas, 2003 30, North Texas, 2003 na 28, UCLA, 2003	Completions Attempts Passing yards Touchdown passes Long completion Rushing attempts Rushing yards Touchdowns rushing Long rush JASON WHITE Completions Attempts Passing yards Touchdown passes Long completion Rushing attempts Rushing attempts Rushing yards	10, UTEP, 200: 56, UTEP, 200: 1, twice 55, Texas, 200: 4, twice 48, FSU, 200: 1, FSU, 200: 50, FSU, 200: 32, Baylor, 200: 44, Baylor, 200: 384, Iowa State, 200: 5, Iowa State, 200: 66, Oklahoma State, 200: 20, Baylor, 200 120, Kansas, 200:
cacks interceptions cases defended imble recoveries ERAD ESTUS cushing attempts cushing yards cushing touchdowns congest rush congest TD rush ceceptions ceceiving yards cackles for loss cackles for loss cacks cumble recoveries cackles recoveries cackles for loss cacks cumble recoveries cackles for loss cacks cackles for loss cacks cackles for loss cackles	2, twice na 1, Texas, 2003 na 1, Texas, 2003 na 4, twice 36, Tulsa, 2002 11, Tulsa, 2002 11, Tulsa, 2002 11, Tulsa, 2002 11, North Texas, 2001 1, North Texas, 2001 17, Colorado, 2002 2, Texas Tech, 2001 1, twice 1, Nebraska, 2001 2, lowa State, 2002	Sacks Fumble recoveries Interceptions PBU LYNN MCGRUDER Tackles Tackles for loss Sacks Interceptions PBU Fumble recoveries JAMES MOSES Receptions Receiving yards Touchdown receptions Long reception DONTE NICHOLSON Tackles Tackles for loss	na 1, several 1, several 1, several 3, Oklahoma State. 2001 6, UTEP, 2002 1, twice 1, Colorado, 2003 na 1, Tulsa, 2002 na 3, North Texas, 2003 30, North Texas, 2003 na 28, UCLA, 2003 11, Texas, 2003 2, twice	Completions Attempts Passing yards Touchdown passes Long completion Rushing attempts Rushing yards Touchdowns rushing Long rush JASON WHITE Completions Attempts Passing yards Touchdown passes Long completion Rushing attempts Rushing yards Touchdown passes Long completion Rushing yards Touchdowns rushing	10, UTEP, 200: 56, UTEP, 200: 1, twice 55, Texas, 200: 4, twice 48, FSU, 200: 1, FSU, 200: 50, FSU, 200: 32, Baylor, 200: 44, Baylor, 200: 384, Iowa State, 200: 5, Iowa State, 200: 66, Oklahoma State, 200: 20, Baylor, 200 120, Kansas, 200:
acks Interceptions Iterceptions	2, twice na 1, Texas, 2003 na 1, Texas, 2003 na 4, twice 36, Tulsa, 2002 1, Tulsa, 2002 11, Tulsa, 2002 11, Tulsa, 2002 11, Tulsa, 2001 1, North Texas, 2001 1, North Texas, 2001 1, North Texas, 2001 2, Texas Tech, 2001 1, twice 1, Nebraska, 2001 2, lowa State, 2002 4, lowa State, 2002 8, Alabama, 2002	Sacks Fumble recoveries Interceptions PBU LYNN MCGRUDER Tackles Tackles for loss Sacks Interceptions PBU Fumble recoveries JAMES MOSES Receptions Receiving yards Touchdown receptions Long reception DONTE NICHOLSON Tackles Tackles for loss Sacks Fumble recoveries	na 1, several 1, several 1, several 3, Oklahoma State. 2001 6, UTEP, 2002 1, twice 1, Colorado, 2003 na 1, Tulsa, 2002 na 3, North Texas, 2003 30, North Texas, 2003 na 28, UCLA, 2003 11, Texas, 2003 2, twice 1, several 1, Colorado, 2003	Completions Attempts Passing yards Touchdown passes Long completion Rushing attempts Rushing yards Touchdowns rushing Long rush JASON WHITE Completions Attempts Passing yards Touchdown passes Long completion Rushing attempts Rushing attempts Rushing yards Touchdown rushing Long rush Touchdowns rushing Long rush TRAVIS WILSON	10, UTEP, 200. 56, UTEP, 200. 1, twice 55, Texas, 200 4, twice 48, FSU, 200. 1, FSU, 200. 50, FSU, 200. 32, Baylor, 200 44, Baylor, 200 384, Iowa State, 200. 5, Iowa State, 200. 20, Baylor, 200 120, Kansas, 200 1, twice 35, Kansas, 200
cacks nterceptions classes defended numble recoveries ERAD ESTUS Rushing attempts Rushing yards Rushing touchdowns ongest TD rush receptions Receiving yards REANDON EVERAGE Cackles	2, twice na 1, Texas, 2003 na 1, Texas, 2003 na 4, twice 36, Tulsa, 2002 11, Tulsa, 2002 11, Tulsa, 2002 11, Tulsa, 2001 1, North Texas, 2001 1, North Texas, 2001 1, North Texas, 2001 2, Texas Tech, 2001 1, twice 1, Nebraska, 2001 2, lowa State, 2002 4, lowa State, 2002 8, Alabama, 2002 52.0, Colorado, 2003	Sacks Fumble recoveries Interceptions PBU LYNN MCGRUDER Tackles Tackles for loss Sacks Interceptions PBU Fumble recoveries JAMES MOSES Receptions Receiving yards Touchdown receptions Long reception DONTE NICHOLSON Tackles Tackles for loss Sacks Fumble recoveries	na 1, several 1, several 1, several 3, Oklahoma State. 2001 6, UTEP, 2002 1, twice 1, Colorado, 2003 na 1, Tulsa, 2002 na 3, North Texas, 2003 30, North Texas, 2003 na 28, UCLA, 2003 11, Texas, 2003 1, twice 1, several 1, Colorado, 2003 1, twice	Completions Attempts Passing yards Touchdown passes Long completion Rushing attempts Rushing yards Touchdowns rushing Long rush JASON WHITE Completions Attempts Passing yards Touchdown passes Long completion Rushing attempts Rushing yards Touchdown passes Long completion Rushing yards Touchdowns rushing Long rush TRAVIS WILSON Receptions	10, UTEP, 200: 56, UTEP, 200: 1, twice 55, Texas, 200: 4, twice 48, FSU, 200: 1, FSU, 200: 50, FSU, 200: 32, Baylor, 200: 344, Baylor, 200: 384, Iowa State, 200: 5, lowa State, 200: 20, Baylor, 200: 120, Kansas, 200: 1, twice 35, Kansas, 200: 3, lowa State, 200:
acks nterceptions rasses defended fumble recoveries ERAD ESTUS Rushing attempts Rushing yards Rushing touchdowns congest rush Receptions	2, twice na 1, Texas, 2003 na 1, Texas, 2003 na 4, twice 36, Tulsa, 2002 1, Tulsa, 2002 11, Tulsa, 2002 11, Tulsa, 2002 11, Tulsa, 2001 1, North Texas, 2001 1, North Texas, 2001 1, North Texas, 2001 2, Texas Tech, 2001 1, twice 1, Nebraska, 2001 2, lowa State, 2002 4, lowa State, 2002 8, Alabama, 2002	Sacks Fumble recoveries Interceptions PBU LYNN MCGRUDER Tackles Tackles for loss Sacks Interceptions PBU Fumble recoveries JAMES MOSES Receptions Receiving yards Touchdown receptions Long reception DONTE NICHOLSON Tackles Tackles for loss Sacks Fumble recoveries	na 1, several 1, several 1, several 3, Oklahoma State. 2001 6, UTEP, 2002 1, twice 1, Colorado, 2003 na 1, Tulsa, 2002 na 3, North Texas, 2003 30, North Texas, 2003 na 28, UCLA, 2003 11, Texas, 2003 2, twice 1, several 1, Colorado, 2003	Completions Attempts Passing yards Touchdown passes Long completion Rushing attempts Rushing yards Touchdowns rushing Long rush JASON WHITE Completions Attempts Passing yards Touchdown passes Long completion Rushing attempts Rushing yards Touchdown passes Long completion Rushing attempts Rushing yards Touchdowns rushing Long rush TRAVIS WILSON Receptions Receiving yards	10, UTEP, 2002 56, UTEP, 2002 1, twice 55, Texas, 2002 4, twice 48, FSU, 2003 1, FSU, 2003 50, FSU, 2003 32, Baylor, 2007 44, Baylor, 2007 384, Iowa State, 2002 5, Iowa State, 2002 66, Oklahoma State, 2002 20, Baylor, 2007 120, Kansas, 2007 1, twice 35, Kansas, 2007
acks herceptions asses defended humble recoveries ERAD ESTUS hushing attempts hushing yards hushing touchdowns hongest TD rush herceptions herception	2, twice na 1, Texas, 2003 na 1, Texas, 2003 na 4, twice 36, Tulsa, 2002 11, Tulsa, 2002 11, Tulsa, 2002 11, Tulsa, 2001 1, North Texas, 2001 1, North Texas, 2001 1, North Texas, 2001 2, Texas Tech, 2001 1, twice 1, Nebraska, 2001 2, lowa State, 2002 4, lowa State, 2002 8, Alabama, 2002 52.0, Colorado, 2003	Sacks Fumble recoveries Interceptions PBU LYNN MCGRUDER Tackles Tackles for loss Sacks Interceptions PBU Fumble recoveries JAMES MOSES Receptions Receiving yards Touchdown receptions Long receptions DONTE NICHOLSON Tackles Tackles for loss Sacks Fumble recoveries Interceptions PBU	na 1, several 1, several 1, several 3, Oklahoma State. 2001 6, UTEP, 2002 1, twice 1, Colorado, 2003 na 1, Tulsa, 2002 na 3, North Texas, 2003 30, North Texas, 2003 na 28, UCLA, 2003 11, Texas, 2003 1, twice 1, several 1, Colorado, 2003 1, twice	Completions Attempts Passing yards Touchdown passes Long completion Rushing attempts Rushing yards Touchdowns rushing Long rush JASON WHITE Completions Attempts Passing yards Touchdown passes Long completion Rushing attempts Rushing attempts Rushing yards Touchdowns rushing Long rush TRAVIS WILSON Receptions Receiving yards Touchdown receptions	10, UTEP, 200: 56, UTEP, 200: 1, twice 55, Texas, 200: 4, twice 48, FSU, 200: 50, FSU, 200: 32, Baylor, 200: 44, Baylor, 200: 384, lowa State, 200: 56, Oklahoma State, 200: 20, Baylor, 200: 120, Kansas, 200: 1, twice 35, Kansas, 200: 31, Lowa State, 200: 1, twice 35, Kansas, 200: 1, twice 31, Lowa State, 200: 1, twice 32, Lowa State, 200: 1, twice 33, Lowa State, 200: 1, twice 34, Lowa State, 200: 1, twice
Sacks Interceptions Passes defended Fumble recoveries ERAD ESTUS Rushing attempts Rushing yards Rushing touchdowns Longest rush Longest TD rush Receiving yards Receiving yar	2, twice na 1, Texas, 2003 na 1, Texas, 2003 na 4, twice 36, Tulsa, 2002 1, Tulsa, 2002 11, Tulsa, 2002 11, Tulsa, 2002 11, Tulsa, 2001 1, North Texas, 2001 1, North Texas, 2001 1, North Texas, 2001 2, Texas Tech, 2001 1, twice 1, Nebraska, 2001 2, lowa State, 2002 4, lowa State, 2002 8, Alabama, 2002 52.0, Colorado, 2003 59, twice	Sacks Fumble recoveries Interceptions PBU LYNN MCGRUDER Tackles Tackles Tackles for loss Sacks Interceptions PBU Fumble recoveries JAMES MOSES Receptions Receiving yards Touchdown receptions Long reception DONTE NICHOLSON Tackles Tackles for loss Sacks Fumble recoveries Interceptions PBU WILL PEOPLES	na 1, several 1, several 1, several 3, Oklahoma State. 2001 6, UTEP, 2002 1, twice 1, Colorado, 2003 na 1, Tulsa, 2002 na 3, North Texas, 2003 30, North Texas, 2003 na 28, UCLA, 2003 11, Texas, 2003 2, twice 1, several 1, Colorado, 2003 1, twice 1, twice 1, twice 1, twice	Completions Attempts Passing yards Touchdown passes Long completion Rushing attempts Rushing yards Touchdowns rushing Long rush JASON WHITE Completions Attempts Passing yards Touchdown passes Long completion Rushing attempts Rushing yards Touchdown passes Long completion Rushing attempts Rushing yards Touchdowns rushing Long rush TRAVIS WILSON Receptions Receiving yards	10, UTEP, 200: 56, UTEP, 200: 1, twice 55, Texas, 200: 4, twice 48, FSU, 200: 50, FSU, 200: 32, Baylor, 200: 44, Baylor, 200: 384, lowa State, 200: 56, Oklahoma State, 200: 20, Baylor, 200: 120, Kansas, 200: 1, twice 35, Kansas, 200: 31, Lowa State, 200: 1, twice 35, Kansas, 200: 1, twice 31, Lowa State, 200: 1, twice 32, Lowa State, 200: 1, twice 33, Lowa State, 200: 1, twice 34, Lowa State, 200: 1, twice
cacks nterceptions classes defended numble recoveries ERAD ESTUS Rushing attempts Rushing yards Rushing touchdowns congest rush congest TD rush receptions Receiving yards REANDON EVERAGE rackles rackles for loss rackles rackles for loss rackles rackles rackles receptions REANDON EVERAGE rackles	2, twice na 1, Texas, 2003 na 1, Texas, 2003 na 4, twice 36, Tulsa, 2002 11, Tulsa, 2002 11, Tulsa, 2002 11, Tulsa, 2002 11, Tulsa, 2001 1, North Texas, 2001 1, North Texas, 2001 1, North Texas, 2001 2, Texas Tech, 2001 1, twice 1, Nebraska, 2001 2, lowa State, 2002 4, lowa State, 2002 4, lowa State, 2002 8, Alabama, 2002 52.0, Colorado, 2003 59, twice	Sacks Fumble recoveries Interceptions PBU LYNN MCGRUDER Tackles Tackles Tackles or loss Sacks Interceptions PBU Fumble recoveries JAMES MOSES Receptions Receiving yards Touchdown receptions Long reception DONTE NICHOLSON Tackles Tackles for loss Sacks Fumble recoveries Interceptions PBU WILL PEOPLES Receptions	na 1, several 1, several 1, several 3, Oklahoma State. 2001 6, UTEP, 2002 1, twice 1, Colorado, 2003 na 1, Tulsa, 2002 na 3, North Texas, 2003 30, North Texas, 2003 na 28, UCLA, 2003 11, Texas, 2003 2, twice 1, several 1, Colorado, 2003 1, twice 1, twice 1, twice 1, twice 6, Missouri, 2002	Completions Attempts Passing yards Touchdown passes Long completion Rushing attempts Rushing yards Touchdowns rushing Long rush JASON WHITE Completions Attempts Passing yards Touchdown passes Long completion Rushing attempts Rushing attempts Rushing yards Touchdowns rushing Long rush TRAVIS WILSON Receptions Receiving yards Touchdown receptions	10, UTEP, 200 56, UTEP, 200 1, twic 55, Texas, 200 4, twic 48, FSU, 200 1, FSU, 200 50, FSU, 200 32, Baylor, 200 44, Baylor, 200 44, Baylor, 200 50, FSU, 200 66, Oklahoma State, 200 66, Oklahoma State, 200 20, Baylor, 200 120, Kansas, 200 1, twic 35, Kansas, 200 3, lowa State, 200 42, lowa State, 200 1, twic
Sacks Interceptions Passes defended Fumble recoveries IERAD ESTUS Rushing attempts Rushing yards Rushing touchdowns Receiving yards Receiving yards Receiving yards Receiving yards Receiving rush Receiving rush Receiving touchdowns Receiving yards Recei	2, twice na 1, Texas, 2003 na 1, Texas, 2003 na 4, twice 36, Tulsa, 2002 1, Tulsa, 2002 11, Tulsa, 2002 11, Tulsa, 2002 11, North Texas, 2001 1, North Texas, 2001 1, North Texas, 2001 2, Texas Tech, 2001 1, Nebraska, 2001 2, Iowa State, 2002 4, Iowa State, 2002 4, Iowa State, 2002 8, Alabama, 2002 52.0, Colorado, 2003 59, twice 6, TAMU, 2002 3, Baylor, 2001	Sacks Fumble recoveries Interceptions PBU LYNN MCGRUDER Tackles Tackles for loss Sacks Interceptions PBU Fumble recoveries JAMES MOSES Receptions Receiving yards Touchdown receptions Long reception DONTE NICHOLSON Tackles Tackles for loss Sacks Fumble recoveries Interceptions PBU WILL PEOPLES Receptions Receiving yards	na 1, several 1, several 1, several 3, Oklahoma State. 2001 6, UTEP, 2002 1, twice 1, Colorado, 2003 na 1, Tulsa, 2002 na 3, North Texas, 2003 30, North Texas, 2003 ana 28, UCLA, 2003 11, Texas, 2003 2, twice 1, several 1, Colorado, 2003 1, twice 1, twice 1, twice 6, Missouri, 2002 107, Missouri, 2002	Completions Attempts Passing yards Touchdown passes Long completion Rushing attempts Rushing yards Touchdowns rushing Long rush JASON WHITE Completions Attempts Passing yards Touchdown passes Long completion Rushing attempts Rushing attempts Rushing yards Touchdown rushing Long rush TRAVIS WILSON Receptions Receiving yards Touchdown receptions Long reception RENALDO WORKS	10, UTEP, 200. 56, UTEP, 200. 1, twice 55, Texas, 200. 4, twice 48, FSU, 200. 1, FSU, 200. 50, FSU, 200. 32, Baylor, 200. 344, Baylor, 200. 384, Iowa State, 200. 56, Oklahoma State, 200. 20, Baylor, 200 120, Kansas, 200. 1, twice 35, Kansas, 200. 3, Iowa State, 200. 42, Iowa State, 200. 42, Iowa State, 200. 3, Iowa State, 200. 42, Iowa State, 200. 1, twice 23, Iowa State, 200.
Sacks Interceptions Passes defended Fumble recoveries BERAD ESTUS Rushing attempts Rushing yards Rushing touchdowns Longest TD rush Receptions Receiving yards Receiving yards Receiving yards RECEIVING RECE	2, twice na 1, Texas, 2003 na 1, Texas, 2003 na 4, twice 36, Tulsa, 2002 1, Tulsa, 2002 11, Tulsa, 2002 11, Tulsa, 2002 11, North Texas, 2001 1, North Texas, 2001 1, North Texas, 2001 2, Texas Tech, 2001 1, twice 1, Nebraska, 2001 2, lowa State, 2002 4, lowa State, 2002 4, lowa State, 2002 8, Alabama, 2002 52.0, Colorado, 2003 59, twice 6, TAMU, 2002 3, Baylor, 2001 2, Texas, 2002	Sacks Fumble recoveries Interceptions PBU LYNN MCGRUDER Tackles Tackles for loss Sacks Interceptions PBU Fumble recoveries JAMES MOSES Receptions Receiving yards Touchdown receptions Long reception DONTE NICHOLSON Tackles Tackles for loss Sacks Fumble recoveries Interceptions PBU WILL PEOPLES Receptions Receiving yards Touchdown receptions Long receptions Tackles Tackles for loss Sacks Fumble recoveries Interceptions PBU	na 1, several 1, several 1, several 3, Oklahoma State. 2001 6, UTEP, 2002 1, twice 1, Colorado, 2003 na 1, Tulsa, 2002 na 3, North Texas, 2003 30, North Texas, 2003 28, UCLA, 2003 11, Texas, 2003 2, twice 1, several 1, Colorado, 2003 1, twice 1, twice 1, twice 6, Missouri, 2002 107, Missouri, 2002	Completions Attempts Passing yards Touchdown passes Long completion Rushing attempts Rushing yards Touchdowns rushing Long rush JASON WHITE Completions Attempts Passing yards Touchdown passes Long completion Rushing attempts Rushing attempts Rushing yards Touchdowns rushing Long rush TRAVIS WILSON Receptions Receiving yards Touchdown receptions Long reception Long reception RenalDO WORKS Rushing attempts	10, UTEP, 200. 56, UTEP, 200. 1, twice 55, Texas, 200. 4, twice 48, FSU, 200. 1, FSU, 200. 50, FSU, 200. 32, Baylor, 200. 44, Baylor, 200. 384, Iowa State, 200. 50, Oklahoma State, 200. 66, Oklahoma State, 200. 20, Baylor, 200 120, Kansas, 200 1, twice 35, Kansas, 200 42, Iowa State, 200. 23, Iowa State, 200. 24, Iowa State, 200. 25, Iowa State, 200. 26, Iowa State, 200. 27, Iowa State, 200. 28, Iowa State, 200.
Sacks Interceptions Passes defended Fumble recoveries ERAD ESTUS Rushing attempts Rushing yards Rushing touchdowns Longest rush Longest TD rush Receptions Receiving yards Receiving yards RANDON EVERAGE Fackles for loss Fackles Fackles for loss Fackles Fa	2, twice na 1, Texas, 2003 na 1, Texas, 2003 na 4, twice 36, Tulsa, 2002 1, Tulsa, 2002 11, Tulsa, 2002 11, Tulsa, 2002 11, North Texas, 2001 1, North Texas, 2001 1, North Texas, 2001 2, Texas Tech, 2001 1, twice 1, Nebraska, 2001 2, lowa State, 2002 4, lowa State, 2002 4, lowa State, 2002 8, Alabama, 2002 52.0, Colorado, 2003 59, twice 6, TAMU, 2002 3, Baylor, 2001 2, Texas, 2002	Sacks Fumble recoveries Interceptions PBU LYNN MCGRUDER Tackles Tackles for loss Sacks Interceptions PBU Fumble recoveries JAMES MOSES Receptions Receiving yards Touchdown receptions Long reception DONTE NICHOLSON Tackles Tackles for loss Sacks Fumble recoveries Interceptions PBU WILL PEOPLES Receptions Receiving yards	na 1, several 1, several 1, several 3, Oklahoma State. 2001 6, UTEP, 2002 1, twice 1, Colorado, 2003 na 1, Tulsa, 2002 na 3, North Texas, 2003 30, North Texas, 2003 ana 28, UCLA, 2003 11, Texas, 2003 2, twice 1, several 1, Colorado, 2003 1, twice 1, twice 1, twice 6, Missouri, 2002 107, Missouri, 2002	Completions Attempts Passing yards Touchdown passes Long completion Rushing attempts Rushing yards Touchdowns rushing Long rush JASON WHITE Completions Attempts Passing yards Touchdown passes Long completion Rushing attempts Rushing yards Touchdown rushing Long rush TRAVIS WILSON Receptions Receiving yards Touchdown receptions Long reception Reshald of Wilson Responsible of Research of Rushing attempts Responsible of Research of Res	10, UTEP, 200: 56, UTEP, 200: 1, twice 55, Texas, 200: 4, twice 48, FSU, 200: 1, FSU, 200: 50, FSU, 200: 32, Baylor, 200: 44, Baylor, 200: 384, Iowa State, 200: 50, Oklahoma State, 200: 20, Baylor, 200: 120, Kansas, 200: 1, twice 35, Kansas, 200: 42, Iowa State, 200: 42, Iowa State, 200: 3, Iowa State, 200: 1, twice 23, Iowa State, 200: 42, Iowa State, 200: 42, Iowa State, 200: 1, twice 23, Iowa State, 200: 1, twice 23, Iowa State, 200: 1, twice 23, Iowa State, 200:
cacks interceptions cases defended imble recoveries ERAD ESTUS Stushing attempts stushing yards stushing touchdowns congest rush congest TD rush deceptions deceiving yards stackes for loss cackes sterceptions deceiving yards stackes stackes deceiving yards deceiving ya	2, twice na 1, Texas, 2003 na 1, Texas, 2003 na 4, twice 36, Tulsa, 2002 1, Tulsa, 2002 11, Tulsa, 2002 11, Tulsa, 2002 11, Tulsa, 2001 1, North Texas, 2001 1, North Texas, 2001 1, Nebraska, 2001 2, Texas Tech, 2001 2, Iowa State, 2002 4, Iowa State, 2002 4, Iowa State, 2002 8, Alabama, 2002 52.0, Colorado, 2003 59, twice 6, TAMU, 2002 3, Baylor, 2001 2, Texas, 2002 na 1, three times	Sacks Fumble recoveries Interceptions PBU LYNN MCGRUDER Tackles Tackles Tackles for loss Sacks Interceptions PBU Fumble recoveries JAMES MOSES Receptions Receiving yards Touchdown receptions Long reception DONTE NICHOLSON Tackles Tackles Tackles for loss Sacks Fumble recoveries Interceptions PBU WILL PEOPLES Receptions Receiving yards Touchdown receptions Long receptions Long receptions PBU	na 1, several 1, several 1, several 3, Oklahoma State. 2001 6, UTEP, 2002 1, twice 1, Colorado, 2003 na 1, Tulsa, 2002 na 3, North Texas, 2003 30, North Texas, 2003 28, UCLA, 2003 11, Texas, 2003 2, twice 1, several 1, Colorado, 2003 1, twice 1, twice 1, twice 6, Missouri, 2002 107, Missouri, 2002	Completions Attempts Passing yards Touchdown passes Long completion Rushing attempts Rushing yards Touchdowns rushing Long rush JASON WHITE Completions Attempts Passing yards Touchdown passes Long completion Rushing attempts Rushing yards Touchdown rushing Long rush TRAVIS WILSON Receptions Receiving yards Touchdown receptions Long reception Resenance Receiving yards Touchdown receptions Long reception Resenance Reselving yards Touchdown receptions Long reception Renance Reselving yards Touchdown receptions Long receptions Long reception Renance Reselving yards Touchdown receptions Long reception	10, UTEP, 200. 56, UTEP, 200. 1, twice 55, Texas, 200. 4, twice 48, FSU, 200. 1, FSU, 200. 50, FSU, 200. 32, Baylor, 200. 44, Baylor, 200. 384, Iowa State, 200. 5, Iowa State, 200. 66, Oklahoma State, 200. 20, Baylor, 200 120, Kansas, 200. 1, twice 35, Kansas, 200. 3, Iowa State, 200. 42, Iowa State, 200. 42, Iowa State, 200. 23, Iowa State, 200. 1, twice 23, Iowa State, 200. 20, Colorado, 200. 130, Colorado, 200. 3, UTEP, 2000.
cacks interceptions cases defended cumble recoveries ERAD ESTUS cushing attempts cushing yards cushing touchdowns congest rush congest TD rush ceceptions cackles for loss cackles cackles fended BLAKE FERGUSON cunts cunting average cong punt COMMIE HARRIS cackles cackles cackles cackles cackles cackles cackles cong punt COMMIE HARRIS cackles cac	2, twice na 1, Texas, 2003 na 1, Texas, 2003 na 4, twice 36, Tulsa, 2002 1, Tulsa, 2002 11, Tulsa, 2002 11, Tulsa, 2002 11, North Texas, 2001 1, North Texas, 2001 1, North Texas, 2001 2, Texas Tech, 2001 1, twice 1, Nebraska, 2001 2, lowa State, 2002 4, lowa State, 2002 4, lowa State, 2002 8, Alabama, 2002 52.0, Colorado, 2003 59, twice 6, TAMU, 2002 3, Baylor, 2001 2, Texas, 2002	Sacks Fumble recoveries Interceptions PBU LYNN MCGRUDER Tackles Tackles or loss Sacks Interceptions PBU Fumble recoveries JAMES MOSES Receptions Receiving yards Touchdown receptions Long reception DONTE NICHOLSON Tackles Tackles for loss Sacks Fumble recoveries WILL PEOPLES Receptions Receiving yards Touchdown receptions Long reception	na 1, several 1, several 3, Oklahoma State. 2001 6, UTEP, 2002 1, twice 1, Colorado, 2003 na 1, Tulsa, 2002 na 3, North Texas, 2003 30, North Texas, 2003 an 28, UCLA, 2003 11, Texas, 2003 1, twice 1, several 1, Colorado, 2003 1, twice 1, twice 1, twice 1, twice 1, twice 1, twice 5, Missouri, 2002 107, Missouri, 2002 1, twice 57, Washington State, 2003	Completions Attempts Passing yards Touchdown passes Long completion Rushing attempts Rushing yards Touchdowns rushing Long rush JASON WHITE Completions Attempts Passing yards Touchdown passes Long completion Rushing attempts Rushing attempts Rushing yards Touchdown rushing Long rush TRAVIS WILSON Receptions Receiving yards Touchdown receptions Long reception Reshald Works Rushing attempts Rushing yards Touchdown receptions Long reception Renald Works Rushing yards Rushing yards Touchdown receptions Long reception Renald Works Rushing yards Rushing touchdowns Longest rush	10, UTEP, 200: 56, UTEP, 200: 1, twice 55, Texas, 200: 4, twice 48, FSU, 200: 1, FSU, 200: 50, FSU, 200: 32, Baylor, 200: 44, Baylor, 200: 384, Iowa State, 200: 5, Iowa State, 200: 20, Baylor, 200: 120, Kansas, 200: 1, twice 35, Kansas, 200: 3, Iowa State, 200: 42, Iowa State, 200: 42, Iowa State, 200: 3, Iowa State, 200: 42, Iowa State, 200: 42, Iowa State, 200: 1, twice 23, Iowa State, 200: 20, Colorado, 200: 130, Colorado, 200: 3, UTEP, 2000 75, Arkansas State, 2000
cacks interceptions drases defended dramble recoveries ERAD ESTUS drashing attempts drashing yards drashing touchdowns ongest rush ongest TD rush deceptions drackles for loss drackles for loss drackles for loss drashing touchdowns drashing touchdowns ongest TD rush draceciving yards drackles for loss	2, twice na 1, Texas, 2003 na 1, Texas, 2003 na 4, twice 36, Tulsa, 2002 1, Tulsa, 2002 11, Tulsa, 2002 11, Tulsa, 2002 11, Tulsa, 2001 1, North Texas, 2001 1, North Texas, 2001 1, Nebraska, 2001 2, Texas Tech, 2001 2, Iowa State, 2002 4, Iowa State, 2002 4, Iowa State, 2002 8, Alabama, 2002 52.0, Colorado, 2003 59, twice 6, TAMU, 2002 3, Baylor, 2001 2, Texas, 2002 na 1, three times	Sacks Fumble recoveries Interceptions PBU LYNN MCGRUDER Tackles Tackles for loss Sacks Interceptions PBU Fumble recoveries JAMES MOSES Receptions Receiving yards Touchdown receptions Long reception DONTE NICHOLSON Tackles Tackles for loss Sacks Fumble recoveries WILL PEOPLES Receptions Receving yards Touchdown receptions Long receptions Long receptions PBU WILL PEOPLES Receptions Receiving yards Touchdown receptions Long reception	na 1, several 1, several 3, Oklahoma State. 2001 6, UTEP, 2002 1, twice 1, Colorado, 2003 na 1, Tulsa, 2002 na 3, North Texas, 2003 30, North Texas, 2003 28, UCLA, 2003 11, Texas, 2003 2, twice 1, several 1, Colorado, 2003 1, twice 1, twice 1, twice 1, twice 5, Missouri, 2002 107, Missouri, 2002 1, twice 57, Washington State, 2003	Completions Attempts Passing yards Touchdown passes Long completion Rushing attempts Rushing yards Touchdowns rushing Long rush JASON WHITE Completions Attempts Passing yards Touchdown passes Long completion Rushing attempts Rushing attempts Rushing yards Touchdowns rushing Long rush TRAVIS WILSON Receptions Receiving yards Touchdown receptions Long reception Rushing attempts Rushing yards Rushing yards Touchdown receptions Receiving yards Touchdown receptions Long reception RENALDO WORKS Rushing attempts Rushing yards Rushing yards Rushing touchdowns Longest rush Longest rush Longest TD rush	10, UTEP, 200: 56, UTEP, 200: 1, twice 55, Texas, 200: 4, twice 48, FSU, 200: 1, FSU, 200: 50, FSU, 200: 32, Baylor, 200: 34, Baylor, 200: 384, Iowa State, 200: 56, Oklahoma State, 200: 20, Baylor, 200: 120, Kansas, 200: 1, twice 35, Kansas, 200: 42, Iowa State, 200: 1, twice 23, Iowa State, 200: 20, Colorado, 200: 3, UTEP, 200: 75, Arkansas State, 2000 75, Arkansas State, 2000 75, Arkansas State, 2000
acks Interceptions Interceptio	2, twice na 1, Texas, 2003 na 1, Texas, 2003 na 4, twice 36, Tulsa, 2002 1, Tulsa, 2002 11, Tulsa, 2002 11, Tulsa, 2002 11, Tulsa, 2001 1, North Texas, 2001 1, North Texas, 2001 1, Nebraska, 2001 2, Texas Tech, 2001 2, Iowa State, 2002 4, Iowa State, 2002 4, Iowa State, 2002 8, Alabama, 2002 52.0, Colorado, 2003 59, twice 6, TAMU, 2002 3, Baylor, 2001 2, Texas, 2002 na 1, three times	Sacks Fumble recoveries Interceptions PBU LYNN MCGRUDER Tackles Tackles or loss Sacks Interceptions PBU Fumble recoveries JAMES MOSES Receptions Receiving yards Touchdown receptions Long reception DONTE NICHOLSON Tackles Tackles for loss Sacks Fumble recoveries WILL PEOPLES Receptions Receiving yards Touchdown receptions Long reception	na 1, several 1, several 3, Oklahoma State. 2001 6, UTEP, 2002 1, twice 1, Colorado, 2003 na 1, Tulsa, 2002 na 3, North Texas, 2003 30, North Texas, 2003 an 28, UCLA, 2003 11, Texas, 2003 1, twice 1, several 1, Colorado, 2003 1, twice 1, twice 1, twice 1, twice 1, twice 1, twice 5, Missouri, 2002 107, Missouri, 2002 1, twice 57, Washington State, 2003	Completions Attempts Passing yards Touchdown passes Long completion Rushing attempts Rushing yards Touchdowns rushing Long rush JASON WHITE Completions Attempts Passing yards Touchdown passes Long completion Rushing attempts Rushing attempts Rushing yards Touchdown rushing Long rush TRAVIS WILSON Receptions Receiving yards Touchdown receptions Long reception Reshald Works Rushing attempts Rushing yards Touchdown receptions Long reception Renald Works Rushing yards Rushing yards Touchdown receptions Long reception Renald Works Rushing yards Rushing touchdowns Longest rush	10, UTEP, 200: 56, UTEP, 200: 1, twice 55, Texas, 200: 4, twice 48, FSU, 200: 1, FSU, 200: 50, FSU, 200: 32, Baylor, 200: 344, Baylor, 200: 384, Iowa State, 200: 5, Iowa State, 200: 66, Oklahoma State, 200: 20, Baylor, 200: 120, Kansas, 200: 1, twice 35, Kansas, 200: 3, Iowa State, 200: 42, Iowa State, 200: 42, Iowa State, 200: 23, Iowa State, 200: 1, twice 23, Iowa State, 200: 20, Colorado, 200: 130, Colorado, 200: 3, UTEP, 2006

OKLAHOMA INDIVIDUAL Rushed for 100 yards 103, Renaldo Works vs. Oklahoma State, 11/1/03 Rushed for 200 yards 207, Quentin Griffin vs. Texas Tech, 11/23/02 Passed for 200 yards 248, Jason White at Colorado, 10/26/03 Passed for 300 yards 384, Jason White at Iowa State, 10/4/03 Passed for 400 yards 429, Josh Heupel at Louisville, 9/25/99 Had 100 yards receiving 110, Mark Clayton vs. Missouri, 10/18/03 Returned a punt for a touchdown Antonio Perkins vs. Missouri, 10/18/03 (69 yards) Returned a kickoff for a touchdown Mark Bradley at Iowa State, 10/4/03 (100 yards) Returned an interception for a touchdown Jonathan Jackson vs. Texas, 10/11/03 (21 yards) Returned a fumble for a touchdown Eric Bassey vs. Alabama, 9/7/02 (45 yards) Returned a blocked field goal for a touchdown Darryl Bright vs. Texas Tech, 11/21/98 (48 yards) Returned a blocked punt for a touchdown Will Peoples vs. Texas Tech, 11/23/02 Rushed for three touchdowns 3, Quentin Griffin vs. Texas Tech, 11/23/02 Threw three touchdown passes 3, Jason White at Colorado, 10/26/03 Caught three touchdown passes 4, Trent Smith at Kansas, 10/13/01 Kicked three field goals 3, Trey DiCarlo vs. Texas, 10/11/03 Had a 70-yard run from scrimmage 72, Renaldo Works vs. North Texas, 8/8/01 Had a 70-yard pass completion 75, Nate Hybl to Antwone Savage, 9/29/01 Had 20 tackles 22, Rocky Calmus at Colorado, 10/30/99 Had 50-yard field goal 50, Jeremy Alexander vs. Texas Tech, 11/22/97 Had a 70-yard punt 71, Jeff Ferguson at Air Force, 9/1/01 OKLAHOMA TEAM 400 yards rushing 411 vs. Louisville, 9/27/97 300 yards rushing 329 vs. Texas Tech, 11/23/02 400 yards passing 414 at Iowa State, 10/4/03 300 yards passing 363 vs. Texas, 10/11/03 500 yards total offense 552 vs. Texas, 10/11/03 30 first downs 35 at Iowa State, 10/4/03 50 points 52 vs. Oklahoma State, 11/1/03 Scored a safety vs. Texas Tech, 11/23/02 Posted a shutout 68-0 vs. UTEP. 9/14/02 Held an opponent under 100 yards rushing 99 vs. Oklahoma State, 11/1/03 Held an opponent under 100 yards passing 62 vs. Oklahoma State, 11/1/03 Held an opponent under 200 total yards 161 vs. Oklahoma State, 11/1/03 Held an opponent under 100 total yards 94 at Baylor, 11/4/00 Blocked a punt vs. Texas Tech (11/23/02), recovered for TD Blocked a field goal vs. Colorado, 11/2/02 Blocked an extra point attempt

at Colorado, 10/16/03

opponent individual
Rushed for 100 yards 122, Tatum Bell, Oklahoma State, 11/1/03
Rushed for 200 yards
213, Brad Smith, Missouri, 10/5/02
Passed for 200 yards 357, Josh Fields, Oklahoma State, 11/30/02
Passed for 300 yards
357, Josh Fields, Oklahoma State, 11/30/02 Passed for 400 yards
454, Steve Walsh, BYU, 12/29/94
Had 100 yards receiving
226, Rashaun Woods, Okla. State, 11/30/02 Returned a punt for a touchdown
80, Jeremy Bloom, Colorado, 12/7/02
Returned a kickoff for a touchdown 91, Muarice Drew, UCLA, 9/20/03
Returned an interception for a touchdown
11, Darren Williams, Oklahoma State, 11/1/03
Returned a fumble for a touchdown Kyle Shipley, Texas, 10/11/97
Returned a blocked punt for a touchdown
Lance Taylor, Alabama, 9/7/02 (8 yards)
Rushed for three touchddowns 3, Ell Roberson, Kansas State, 9/29/01
Threw three touchdown passes
4, Josh Fields, Oklahoma State, 11/30/02 Caught three touchdown passes
3, Rashaun Woods, Oklahoma State, 11/30/02
Kicked three field goals
3, Chris Birkholz, Texas Tech, 11/20/99 Had a 70-yard run from scrimmage
80, Deuce McAllister, Mississippi, 12/31/99
Had a 70-yard pass completion 77, Mario Kinsey to Roger Ross, Kansas, 10/13/01
50-yard field goal
50, Tim Syndes, Oklahoma State, 1998
OPPONENT TEAM
OPPONENT TEAM 400 yards rushing
400 yards rushing 409, Nebraska, 11/1/97
400 yards rushing
400 yards rushing 409, Nebraska, 11/1/97 300 yards rushing 314, Colorado, 10/16/93 400 yards passing
400 yards rushing 409, Nebraska, 11/1/97 300 yards rushing 314, Colorado, 10/16/93 400 yards passing 485, Baylor, 12/29/94
400 yards rushing 409, Nebraska, 11/1/97 300 yards rushing 314, Colorado, 10/16/93 400 yards passing 485, Baylor, 12/29/94 300 yards passing 357, Oklahoma State, 11/30/02
400 yards rushing 409, Nebraska, 11/1/97 300 yards rushing 314, Colorado, 10/16/93 400 yards passing 485, Baylor, 12/29/94 300 yards passing 357, Oklahoma State, 11/30/02 500 yards total offense
400 yards rushing 409, Nebraska, 11/1/97 300 yards rushing 314, Colorado, 10/16/93 400 yards passing 485, Baylor, 12/29/94 300 yards passing 357, Oklahoma State, 11/30/02 500 yards total offense 506, Oklahoma State, 11/30/02
400 yards rushing 409, Nebraska, 11/1/97 300 yards rushing 314, Colorado, 10/16/93 400 yards passing 485, Baylor, 12/29/94 300 yards passing 357, Oklahoma State, 11/30/02 500 yards total offense 506, Oklahoma State, 11/30/02 30 first downs 30, lowa State, 11/13/99
400 yards rushing 409, Nebraska, 11/1/97 300 yards rushing 314, Colorado, 10/16/93 400 yards passing 485, Baylor, 12/29/94 300 yards passing 357, Oklahoma State, 11/30/02 500 yards total offense 506, Oklahoma State, 11/30/02 30 first downs 30, lowa State, 11/13/99 50 points
400 yards rushing 409, Nebraska, 11/1/97 300 yards rushing 314, Colorado, 10/16/93 400 yards passing 485, Baylor, 12/29/94 300 yards passing 357, Oklahoma State, 11/30/02 500 yards total offense 506, Oklahoma State, 11/30/02 30 first downs 30, lowa State, 11/13/99
400 yards rushing 409, Nebraska, 11/1/97 300 yards rushing 314, Colorado, 10/16/93 400 yards passing 485, Baylor, 12/29/94 300 yards passing 357, Oklahoma State, 11/30/02 500 yards total offense 506, Oklahoma State, 11/30/02 30 first downs 30, lowa State, 11/13/99 50 points 51, Texas A&M, 11/15/97 Scored a safety Kansas State, 9/29/01
409 yards rushing 409, Nebraska, 11/1/97 300 yards rushing 314, Colorado, 10/16/93 400 yards passing 485, Baylor, 12/29/94 300 yards passing 357, Oklahoma State, 11/30/02 500 yards total offense 506, Oklahoma State, 11/30/02 30 first downs 30, lowa State, 11/13/99 50 points 51, Texas A&M, 11/15/97 Scored a safety Kansas State, 9/29/01 Posted a shutout
409 yards rushing 409, Nebraska, 11/1/97 300 yards rushing 314, Colorado, 10/16/93 400 yards passing 485, Baylor, 12/29/94 300 yards passing 357, Oklahoma State, 11/30/02 500 yards total offense 506, Oklahoma State, 11/30/02 30 first downs 30, lowa State, 11/13/99 50 points 51, Texas A&M, 11/15/97 Scored a safety Kansas State, 9/29/01 Posted a shutout 29-0, Texas A&M, 11/7/98 Held OU under 100 yards rushing
400 yards rushing 409, Nebraska, 11/1/97 300 yards rushing 314, Colorado, 10/16/93 400 yards passing 485, Baylor, 12/29/94 300 yards passing 357, Oklahoma State, 11/30/02 500 yards total offense 506, Oklahoma State, 11/30/02 30 first downs 30, lowa State, 11/13/99 50 points 51, Texas A&M, 11/15/97 Scored a safety Kansas State, 9/29/01 Posted a shutout 29-0, Texas A&M, 11/7/98 Held OU under 100 yards rushing -23, Alabama, 9/7/02
409 yards rushing 409, Nebraska, 11/1/97 300 yards rushing 314, Colorado, 10/16/93 400 yards passing 485, Baylor, 12/29/94 300 yards passing 357, Oklahoma State, 11/30/02 500 yards total offense 506, Oklahoma State, 11/30/02 30 first downs 30, lowa State, 11/13/99 50 points 51, Texas A&M, 11/15/97 Scored a safety Kansas State, 9/29/01 Posted a shutout 29-0, Texas A&M, 11/7/98 Held OU under 100 yards rushing
409 yards rushing 409, Nebraska, 11/1/97 300 yards rushing 314, Colorado, 10/16/93 400 yards passing 485, Baylor, 12/29/94 300 yards passing 357, Oklahoma State, 11/30/02 500 yards total offense 506, Oklahoma State, 11/30/02 30 first downs 30, lowa State, 11/13/99 50 points 51, Texas A&M, 11/15/97 Scored a safety Kansas State, 9/29/01 Posted a shutout 29-0, Texas A&M, 11/7/98 Held OU under 100 yards rushing -23, Alabama, 9/7/02 Held OU under 100 yards passing 49 vs. Texas Tech, 11/21/98 Held OU under 200 total yards
409 yards rushing 409, Nebraska, 11/1/97 300 yards rushing 314, Colorado, 10/16/93 400 yards passing 485, Baylor, 12/29/94 300 yards passing 357, Oklahoma State, 11/30/02 500 yards total offense 506, Oklahoma State, 11/30/02 30 first downs 30, lowa State, 11/13/99 50 points 51, Texas A&M, 11/15/97 Scored a safety Kansas State, 9/29/01 Posted a shutout 29-0, Texas A&M, 11/7/98 Held OU under 100 yards rushing -23, Alabama, 9/7/02 Held OU under 100 yards passing 49 vs. Texas Tech, 11/21/98 Held OU under 200 total yards 124 vs. Texas A&M, 11/7/98
409 yards rushing 409, Nebraska, 11/1/97 300 yards rushing 314, Colorado, 10/16/93 400 yards passing 485, Baylor, 12/29/94 300 yards passing 357, Oklahoma State, 11/30/02 500 yards total offense 506, Oklahoma State, 11/30/02 30 first downs 30, lowa State, 11/13/99 50 points 51, Texas A&M, 11/15/97 Scored a safety Kansas State, 9/29/01 Posted a shutout 29-0, Texas A&M, 11/7/98 Held OU under 100 yards rushing -23, Alabama, 9/7/02 Held OU under 100 yards passing 49 vs. Texas Tech, 11/21/98 Held OU under 200 total yards 124 vs. Texas A&M, 11/7/98 Blocked a punt Fresno State, 9/13/03 (twice)
400 yards rushing 409, Nebraska, 11/1/97 300 yards rushing 314, Colorado, 10/16/93 400 yards passing 485, Baylor, 12/29/94 300 yards passing 357, Oklahoma State, 11/30/02 500 yards total offense 506, Oklahoma State, 11/30/02 30 first downs 30, lowa State, 11/13/99 50 points 51, Texas A&M, 11/15/97 Scored a safety Kansas State, 9/29/01 Posted a shutout 29-0, Texas A&M, 11/7/98 Held OU under 100 yards rushing -23, Alabama, 9/7/02 Held OU under 100 yards passing 49 vs. Texas Tech, 11/21/98 Held OU under 200 total yards 124 vs. Texas A&M, 11/7/98 Blocked a punt Fresno State, 9/13/03 (twice) Blocked a field goal attempt
409 yards rushing 409, Nebraska, 11/1/97 300 yards rushing 314, Colorado, 10/16/93 400 yards passing 485, Baylor, 12/29/94 300 yards passing 357, Oklahoma State, 11/30/02 500 yards total offense 506, Oklahoma State, 11/30/02 30 first downs 30, lowa State, 11/13/99 50 points 51, Texas A&M, 11/15/97 Scored a safety Kansas State, 9/29/01 Posted a shutout 29-0, Texas A&M, 11/7/98 Held OU under 100 yards rushing -23, Alabama, 9/7/02 Held OU under 100 yards passing 49 vs. Texas Tech, 11/21/98 Held OU under 200 total yards 124 vs. Texas A&M, 11/7/98 Blocked a punt Fresno State, 9/13/03 (twice)
400 yards rushing 409, Nebraska, 11/1/97 300 yards rushing 314, Colorado, 10/16/93 400 yards passing 485, Baylor, 12/29/94 300 yards passing 357, Oklahoma State, 11/30/02 500 yards total offense 506, Oklahoma State, 11/30/02 30 first downs 30, lowa State, 11/13/99 50 points 51, Texas A&M, 11/15/97 Scored a safety Kansas State, 9/29/01 Posted a shutout 29-0, Texas A&M, 11/7/98 Held OU under 100 yards rushing -23, Alabama, 9/7/02 Held OU under 100 yards passing 49 vs. Texas Tech, 11/21/98 Held OU under 200 total yards 124 vs. Texas A&M, 11/7/98 Blocked a punt Fresno State, 9/13/03 (twice) Blocked a field goal attempt

THE SOONERS' RECORD WHEN	
Playing at home	5-0
Playing on the road	3-0
Playing on a neutral field	1-0
Playing at night	5-0
Playing during the day	4-0
OU scores on first possession	8-0
Opponent scores on first possession	0-0
OU scores first	9-0
Opponent scores first	0-0
OU leads after 1st quarter	8-0
Opponent leads after 1st quarter	1-0
OU leads at halftime	9-0
Opponent leads at halftime	0-0
OU leads after 3rd quarter	9-0
Opponent leads after 3rd quarter	0-0
Game goes to overtime	0-0
OU has more total yards	9-0
Opponent has more total yards	0-0
OU has more rushing yards	7-0
Opponent has more rushing yards	2-0
OU has more passing yards	9-0
Opponent has more passing yards	0-0
OU has more turnovers	2-0
Opponent has more turnovers	6-0
Teams have equal turnovers	1-0
OU has more penalties	3-0
Opponent has more penalties	6-0
OU has more time of possession	7-0
Opponent has more time of possession	2-0
OU has 100-yard rusher	4-0
Opponent has 100-yard rusher	1-0
OU scores at least 20 points	9-0
Opponent scores at least 20 points	4-0
OU throws for 300 yards	3-0
Opponent throws for 300 yards	0-0
Playing on natural grass	8-0
Playing on artificial surface	1-0
OU defense scores	3-0
Opponent defense scores	2-0
OU returns KO/Punt for touchdown	4-0
Opponent returns KO/Punt for touchdown	1-0

Individual

OFFENSE

Rushing Yards

248, Quentin Griffin vs. Texas, 2002 237, Quentin Griffin vs. Tulsa, 2002 207, Quentin Griffin vs. Texas Tech, 2002 201. Quentin Griffin vs. Air Force. 2001

188, Quentin Griffin vs. Colorado, 2002*

Rushing Attempts

32, Quentin Griffin vs. Texas, 2002 31, Quentin Griffin vs. Texas Tech, 2002

30. Quentin Griffin vs. Washington State. 2002

29, Quentin Griffin vs. Colorado, 2002*

26, Quentin Griffin vs. Air Force, 2001

Rushing Touchdowns

6, Quentin Griffin vs. Texas, 2000 3. six times

Passing Yards

429, Josh Heupel vs. Louisville, 1999 420, Josh Heupel vs. Baylor, 1999 390, Josh Heupel vs. Mississippi, 1999 384, Jason White at Iowa State, 2003 374, Josh Heupel vs. Kansas State, 1999 372, Josh Heupel vs. Texas A&M, 1999

Pass Completions

39, Josh Heupel vs. Mississippi, 1999 37, Josh Heupel vs. Baylor, 1999

36, Nate Hybl vs. Tulsa, 2001

34, Nate Hybl vs. Texas Tech, 2001

31, Josh Heupel vs. Indiana State, 1999

31, Josh Heupel vs. Texas, 1999

31, Josh Heupel vs. Texas A&M, 1999

Pass Attempts

58, Josh Heupel vs. Colorado, 1999 54, Josh Heupel vs. Baylor, 1999 53, Josh Heupel vs. Mississippi, 1999 51, Nate Hybl vs. Texas Tech, 2001 50, Josh Heupel two times

Passing Touchdowns

5, Jason White at Iowa State, 2003 5, Josh Heupel vs. Indiana State, 1999 5, Josh Heupel vs. Louisville, 1999

4, Jason White at Kansas, 2001

4, Jason White vs. Fresno State, 2003

4, Jason White vs. Texas, 2003

Receptions

11, Trent Smith vs. Kansas, 2001 11, Josh Norman vs. Texas Tech, 2001

10. Brandon Jones vs. North Texas, 2003 10, Jarrail Jackson vs. Mississippi, 1999

10, Quentin Griffin vs. North Texas, 1999

9, Trent Smith vs. Tulsa, 2001

9, Quentin Griffin vs. Arkansas, 2001

9, Brandon Daniels vs. Texas Tech, 1999

Receiving Yards

190, Mark Clayton vs. Texas, 2003 148, Jarrail Jackson vs. Colorado, 1999 138, Antwone Savage vs. Kansas State, 2001 129, Mark Clayton vs. Alabama, 2002 121, Brandon Jones vs. North Texas, 2003 120, Josh Norman vs. North Texas, 2001 118, Mark Clayton vs. UCLA, 2003

Receiving Touchdowns

4, Trent Smith vs. Kansas, 2001 3, Curtis Fagan vs. Baylor, 2000

2, seven times

Total Offense

410, Josh Heupel vs. Louisville, 1999 397, Josh Heupel vs. Baylor, 1999 397, Josh Heupel vs. Mississippi, 1999 384, Jason White at Iowa State, 2003

377, Josh Heupel vs. Texas A&M, 1999 362, Nate Hybl vs. North Texas, 2001

All Purpose Yards

277, Antonio Perkins vs. UCLA, 2003

268, Brandon Daniels vs. Notre Dame, 1999

251, Quentin Griffin vs. Texas, 2002

236, Quentin Griffin vs. Tulsa, 2002 234, Quentin Griffin vs. Texas Tech, 2002

232. Antwone Savage vs. Kansas State. 2001

Points

36, Quentin Griffin vs. Texas, 2000

24, Trent Smith vs. Kansas, 2001

24, Quentin Griffin vs. Baylor, 2002

24, Quentin Griffin vs. Tulsa, 2001

Touchdowns

6, Quentin Griffin vs. Texas, 2000

4, Trent Smith vs. Kansas, 2001

4, Quentin Griffin vs. Baylor, 2002

4, Quentin Griffin vs. Tulsa, 2001

DEFENSE

Tackles

22, Rocky Calmus vs. Colorado, 1999

20, Rodney Rideau vs. Notre Dame, 1999

19, Lance Mitchell vs. Missouri, 2002

17, Brandon Everage vs. Colorado, 2002

17, Rocky Calmus vs. Texas A&M, 2000

Interceptions

3, J.T. Thatcher vs. Kansas, 2000

2. Mike Woods vs. Oklahoma State, 1999

2, Roy Williams vs. North Texas, 2001

2, Brandon Everage vs. Iowa State, 2002

2, Derrick Strait vs. Baylor, 2002 2, Brodney Pool at Iowa State, 2003

SPECIAL TEAMS

Field Goals

4, Trey DiCarlo vs. Texas A&M, 2002

3, Trey DiCarlo vs. Texas, 2003

3, Trey DiCarlo vs. North Texas, 2003

3, Tim Duncan vs. North Carolina, 2001

LONGEST PLAYS

75, Renaldo Works vs. Arkansas State, 2000#

72, Renaldo Works vs. North Texas, 2001#

63, Quentin Griffin vs. Colorado, 2002

62, Quentin Griffin vs. Texas Tech, 2002#

61, Quentin Griffin vs. Baylor, 2002

Pass Play

75, Hybl to Savage vs. Kansas State, 2001# 74, Heupel to Savage vs. Kanas State, 2000# 73, Heupel to Fagan vs. Oklahoma State, 1999

68, Hybl to Fagan vs. Texas A&M, 2002#

66, White to B. Jones vs. Oklahoma St., 2003#

Punt

73, Jeff Ferguson vs. Colorado, 1999 71, Jeff Ferguson vs. Air Force, 2001 66, Jeff Ferguson vs. Arkansas State, 2000 64, Jeff Ferguson vs. Texas, 1999

Punt Return

91, Antonio Perkins vs. Tulsa, 2002# 84, Antonio Perkins vs. UCLA, 2003# 82, Antonio Perkins vs. South Florida, 2002# 81, J.T. Thatcher vs. Oklahoma State, 1999 74, Antonio Perkins vs. UCLA, 2003# 70, Jarrail Jackson vs. Missouri, 1999#

Kickoff Return

100, Mark Bradley at Iowa State, 2003#

69, Antonio Perkins vs. Missouri, 2003#

93, J.T. Thatcher vs. Kansas State, 2000

89, Brandon Daniels vs. Notre Dame, 1999#

88, Antwone Savage vs. North Carolina, 2001#

81, Antwone Savage vs. Texas, 2002

Interception Return

85, J.T. Thatcher vs. Texas Tech, 2000#

75, Derrick Strait vs. Baylor, 2002# 64, Brandon Everage vs. Colorado, 2002

52, Derrick Strait vs. Baylor, 2002

51, Cory Heinecke vs. Mississippi, 1999

Field Goal

47, Tim Duncan vs. Air Force, 2001

46, Trey DiCarlo vs. North Texas, 2003

46, Trey DiCarlo vs. Texas A&M, 2002 46, Tim Duncan vs. Texas Tech, 2000

46, Tim Duncan vs. Kansas State, 2000

45, Trey DiCarlo vs. Washington State, 2002

Fumble Return

69, Cory Heinecke vs. Air Force, 2001# 45, Eric Bassey vs. Alabama, 2002#

18, Roy Williams vs. Kansas State, 2001#

Team

Offense

First Downs

35 at Iowa State, 2003

32 vs. Fresno State, 2003

30 vs. Baylor, 2000

30 vs. Indiana State, 1999

30 Baylor, 1999 30 vs. Texas A&M, 1999

28 vs. Baylor, 2001

28 vs. Texas, 2000

Rushing Yards

378 vs. Tulsa, 2002 329 vs. Texas Tech, 2002

301 vs. Iowa State, 1999

287 vs. Colorado, 2002*

266 vs. Texas, 2002

Rushing Attempts 66 vs. Iowa State, 2002

61 vs. Texas Tech, 2002

56 vs. Colorado, 2002 (2)

56 vs. Texas, 2000 50 vs. Oklahoma State, 2003

Passing Yards 429 vs. Baylor, 1999

429 vs. Louisville, 1999

414 at Iowa State, 2003

390 vs. Mississippi, 1999

387 vs. Texas A&M, 2000 387 vs. Baylor, 1999

Pass Completions 39 vs. Tulsa, 2001

39 vs. Mississippi, 1999

38 vs. Baylor, 1999

34 vs. Texas A&M, 1999 33 vs. Texas Tech, 2001

Pass Attempts

58 vs. Colorado, 1999

56 vs. Baylor, 1999 54 vs. Mississippi, 1999

53 vs. Tulsa, 2001 53 vs. Texas A&M, 1999

Total Offense

613 at Iowa State, 2003

557 vs. Baylor, 1999

556 vs. Fresno State, 2003 552 vs. Texas, 2003

552 vs. Texas A&M, 1999 549 vs. Texas-El Paso, 2002 544 vs. Louisville, 1999

Points

68 vs. Texas-El Paso, 2002

65 vs. Texas, 2003

63 vs. Texas, 2000

60 vs. Texas Tech, 2002

59 vs. UCLA, 2003

58 vs. Tulsa, 2001

56 vs. Baylor, 2000

Defense

Fewest First Downs Allowed

5, Iowa State, 2002

5, Texas A&M, 2001

6, Arkansas, 2001 7, Baylor, 2000

8, Kansas, 2001

Fewest Rushing Yards Allowed

-7, Texas Tech, 2001

-7, Texas, 2000

4, Washington State, 2002

12. Texas Tech. 2002

17, Iowa State, 2002

Fewest Passing Yards Allowed

13, Arkansas, 2001 25, Baylor, 2000

36. Indiana State, 1999 43 Iowa State 2002

58, Texas A&M, 2001

Fewest Pass Completions Allowed

2, Arkansas, 2001 (2-13) 2, Indiana State, 1999 (2-9)

4, Iowa State, 2002 (4-22)

6, Colorado, 2002 (6-15) 7, North Texas, 2003 (7-25)

Fewest Total Yards Allowed

50, Arkansas, 2001 (55 plays)

60, Iowa State, 2002 (45 plays) 94, Baylor, 2000 (58 plays)

132, Texas A&M, 2001 (50 plays)

138, Tulsa, 2001 (66 plays)

Fewest Points Allowed

0 vs. Texas-El Paso, 2002

0 vs. Tulsa, 2002 0 vs. Tulsa, 2001

0 vs. Indiana State, 1999 0 vs. Missouri, 1999

Most Sacks

8, Texas Tech, 2002

7, Arkansas, 2001 6, Washington State, 2002 6, at Iowa State, 2003

6, at Colorado, 2003

Most Interceptions

5, Kansas, 2000 4, Texas, 2001

3. seven times

Most Turnovers Forced 7 vs. Texas-El Paso, 2000 7 vs. Kansas, 2000

6 vs. Texas, 2003 5 vs. Texas-El Paso, 2002

5 vs. Indiana State, 1999

Most Time of Possession 42:13 vs. Iowa State, 2002

40:27 vs. Texas Tech, 2001 39:16 vs. Texas Tech, 2002 38:29 vs. Texas A&M, 1999

38:03 vs. Colorado. 2002*

*Indicates Big 12 Championship game #Long play that resulted in touchdown

Offense	WR	LT	LG	С	RG	RT	TE	RB	QB	WR	FL
North Texas	Rankins	Messner	Chaisson	Bush	Joseph	Brown	Moses	Works	White	Jones	Clayton
Alabama	Rankins	Sims	Chaisson	Carter	Bush	Brown	Moses	K. Jones	White	Jones	Clayton
Fresno State	Rankins	Sims	Chaisson	Carter	Joseph	Brown	Donley	Works	White	Jones	Clayton
UCLA	Rankins	Sims	Chaisson	Carter	Joseph	Brown	Donley	Works	White	Jones	Clayton
Iowa State	Rankins	Sims	Chaisson	Carter	Joseph	Brown	Donley	Works	White	Jones	Clayton
Texas	Rankins	Sims	Chaisson	Carter	Joseph	Brown	Donley	Works	White	Runnels*	Clayton
Missouri	Rankins	Sims	Chaisson	Carter	Joseph	Brown	Wilson&	Peoples&	White	Jones&	Clayton
Colorado	Rankins	Sims	Chaisson	Carter	Joseph	Brown	Wilson^	Works	White	Jones	Clayton
Oklahoma State	Rankins	Sims	Chaisson	Carter	Joseph	Brown	Donley	Works	White	Runnels*	Clayton
Texas A&M											
Baylor											
Texas Tech											

- * denotes lined up as a blocking back
- ^ denotes lined up in a four receiver set
- & lined up in a five receiver set

Defense	DE	DT	DT	DE	SLB	MLB	WLB	СВ	SS	FS	СВ
North Texas	Jackson	Dvoracek	Klein	Cody	Jackson	Mitchell	Lehman	Strait	Nicholson	Pool	Perkins
Alabama	Jackson	Dvoracek	Harris	Cody	Jackson	Mitchell	Lehman	Strait	Nicholson	Everage	Perkins
Fresno State	Jackson	Dvoracek	Harris	Cody	Pool#	Mitchell	Lehman	Strait	Nicholson	Everage	Perkins
UCLA	Jackson	Dvoracek	Harris	Cody	Jackson	Chambers	Lehman	Bassey	Nicholson	Everage	Perkins
Iowa State	Jackson	Dvoracek	Harris	Cody	Pool#	Chambers	Lehman	Strait	Nicholson	Everage	Perkins
Texas	Jackson	Dvoracek	Harris	Cody	Pool#	Chambers	Lehman	Strait	Nicholson	Everage	Perkins
Missouri	Jackson	Dvoracek	Harris	Cody	Pool#	Chambers	Lehman	Strait	Nicholson	Everage	Perkins
Colorado	Jackson	Dvoracek	Harris	Birdine	Pool#	Chambers	Lehman	Strait	Nicholson	Everage	Perkins
Oklahoma State	Jackson	Dvoracek	Harris	Birdine	Pool#	G. Allen	Lehman	Strait	Nicholson	Everage	Perkins
Texas A&M											
Baylor											
Texas Tech											

^{# -} featured in a two-linebacker set

	UNT	UA	CSUF	UCLA	ISU	UT	MU	CU	OSU	A&M	BU	TTU
Allen, Gayron	Х	Х	Х	Х	Х	Х	Х	Х	S-MLB			
Bassey, Eric	Х	Х	Х	Х	Х	Х	Х	Х	Х			
Birdine, Larry	Х	Х	Х	Х	Х	Х	Х	S-DE	Х			
Bradley, Mark	Х	Х	dnp	Х	Х	Х	Х	Х	Х			
Brown, Jammal	S-RT	S-RT	S-RT	S-RT	S-RT	S-RT	S-RT	S-RT	S-RT			
Bush, Chris	S-C	S-RG	Х	Х	Х	Х	Х	Х	Х			
Carter, Jason	Х	dnp	Х	Х	Х	Х	dnp	Х	dnp			
Carter, Vince	dnp	S-C	S-C	S-C	S-C	S-C	S-C	S-C	S-C			
Chaisson, Kelvin	S-LG	S-LG	S-LG	S-LG	S-LG	S-LG	S-LG	S-LG	S-LG			
Wayne Chambers	dnp	dnp	dnp	S-MLB	S-MLB	S-MLB	S-MLB	S-MLB	dnp			
Chester, Chris	X	X	X	dnp	dnp	dnp	dnp	dnp	X			
Clayton, Mark	S-WR	S-WR	S-WR	S-WR	S-WR	S-WR	S-WR	S-WR	S-WR			
Cody, Dan	S-DE	S-DE	S-DE	S-DE	S-DE	S-DE	S-DE	dnp	S-DE			
Dennison, Russell	X	X	X	X	X	X	X	X	X			
DiCarlo, Trey	S-K	S-K	S-K	S-K	S-K	S-K	S-K	S-K	S-K			
Donley, Lance	XX	X	S-TE	S-TE	S-TE	S-TE	S-TE	S-TE	S-TE			
Dvoracek, Dusty	S-DT	S-DT	S-DT	S-DT	S-DT	S-DT	S-DT	S-DT	S-DT			
Ekuri, Ntuna	Х	dnp	dnp	dnp	dnp	dnp	dnp	dnp	dnp			
Estus, Jerad	Х	Х	dnp	dnp	dnp	dnp	dnp	dnp	dnp			
Everage, Brandon	dnp	S-FS	S-FS	S-FS	S-FS	S-FS	S-FS	S-FS	S-FS			
Ferguson, Blake	S-P	S-P	S-P	S-P	S-P	S-P	S-P	S-P	S-P			
Harris, Tommie	Х	S-DT	S-DT	S-DT	S-DT	S-DT	S-DT	S-DT	S-DT			
Hickson, Donta	Х	dnp	Х	Х	Х	Х	Х	Х	Х			
Hurst, Smokey	Х	Х	dnp	dnp	dnp	Х	dnp	dnp	dnp			
Ingram, Clint	Х	Х	Х	Х	dnp	dnp	dnp	Х	Х			
Jackson, Jonathan	S-DE	S-DE	S-DE	S-DE	S-DE	S-DE	S-DE	S-DE	S-DE			
Jackson, Pasha	S-LB	S-LB	Х	S-LB	Х	dnp	dnp	dnp	Х			
Jones, Brandon	S-WR	S-WR	S-WR	S-WR	S-WR	Х	S-WR	S-WR	S-WR			
Jones, Kejuan	X	S-RB	X	X	X	X	X	X	X			
Joseph, Davin	S-RG	Х	S-RG	S-RG	S-RG	S-RG	S-RG	S-RG	S-RG			
Klein, Kory	S-DT	X	X	X	X	X	X	X	X			
Lehman, Teddy	S-LB	S-LB	S-LB	S-LB	S-LB	S-LB	S-LB	S-LB	S-LB			
McCoy, Matt	Х	Х	Х	Х	X .	Х	Х	X	Х			
McGruder, Lynn	X	Х	Х	Х	dnp	Х	Х	X .	Х			
Messner, Chris	S-LT	Х	X	X	X	X	X	dnp	X			
Mitchell, Lance	S-LB	S-LB	S-LB	dnp	dnp	dnp	dnp	dnp	dnp			
Moses, James	S-TE	S-TE	Х	X	Х	X	Х	X	X			
Nicholson, Donte	S-SS	S-SS	S-SS	S-SS	S-SS	S-SS	S-SS	S-SS	S-SS			
Peoples, Will	dnp	dnp	X	X	X	X	S-WR	X	X			
Perkins, Antonio	S-CB	S-CB	S-CB	S-CB	S-CB	S-CB	S-CB	S-CB	S-CB			
Pool, Brodney	S-FS	Х	S-S	X	S-S	S-S	S-S	S-S	S-S			
Poteat, Jowahn	X	X	X	X X	X X	X	X	X	X			
Rankins, Jejuan	S-WR	S-WR	S-WR	S-WR	S-WR	S-WR	S-WR	S-WR	S-WR			
Rayl, Brett	X	X	X	dnp	X	Х	dnp	dnp	dnp			
Rice, Jacob	S-LS	S-LS	S-LS	S-LS	S-LS	S-LS	S-LS	S-LS	S-LS			
Roberts, Willie	X	dnp	X	dnp	Х	X	dnp	dnp	X			
Runnels, J.D.	S-HB	S-HB	X	X	Х	S-FB	Х	Х	S-FB			
Shelby, Brandon	Х	X	X	X	X	X	X	X	X			
Sims, Wes	X	S-LT	S-LT	S-LT	S-LT	S-LT	S-LT	S-LT	S-LT			
Strait, Derrick	S-CB	S-CB	S-CB	dnp	S-CB	S-CB	S-CB	S-CB	S-CB			
Sublet, Vershon	Х	X	X	dnp 	dnp 	dnp 	dnp	dnp	dnp			
Thibodeaux, Calvin	Х	X	X	X	X	Х	dnp 	X	X			
Townsend, Dan	Х	dnp	X	X	Х	Х	Х	Х	X			
Thompson, Michael	Х	X	X	X	Х	Х	X	Х	X			
Thompson, Paul	X	dnp	X	X	X	Х	dnp	X	X			
White, Jason	S-QB	S-QB	S-QB	S-QB	S-QB	S-QB	S-QB	S-QB	S-QB			
Wilson, Travis	X	Х	X	X	X	X	S-WR	S-WR	X			
Works, Renaldo	S-RB	Х	S-RB	S-RB	S-RB	S-RB	Х	S-RB	S-RB			

Rushing (Att)		Dunnala	lonco	Thompson	Work	s White	[Kicking S	iats		°		DΛŦ
Opp.	Hickson	Runnels	Jones	Thompson				DiCarlo	FC	G FG S	Seq.	1/ ~	PAT
orth Texas	3-8-0	0-0-0	15-51-0	2-17-0	9-35-	0 3-(-6)	0	North Texa			ı, 40 g,		4-4
abama resno State	dnp 7-10-0	0-0-0 0-0-0	20-63-0	dnp 4-48-1	6-12- 18-88	0 0-0-0 3-2 1-7-0	-1	Alabama Fresno Sta	2-:			, 31 ng	2-2
	3-18-10	0-0-0	17-59-0				_						5-6
CLA wa State	5-22-1	0-0-0	15-58-0 11-64-0	1-7-0 4-16-0	11-36 19-95	5-(-7) 5-0 0-0-0	0	UCLA Iowa State	1-1 2-2	1 41 g	ı, 22 g		8-8 5-6
						0-U U-U-U 2 2 4 (11	<u> </u>			2 32 <u>y</u>	<u>, 22 g</u>	24 a	
exas	9-7-0	0-0-0	17-81-1	2-0-0	15-11)-0	Texas	3-3	3 42 <u>y</u>	, 24 g,	. 36 Y	8-8
issouri	14-55-0	0-0-0	2-1-0	dnp	15-87			Missouri	2-2	2 19g	, 30 g		4-4
olorado	3-3-0	0-0-0	13-68-0	0-0-0	20-13		<u>)-0</u>	Colorado	2-2	2 42 g	, 20 g		4-4
klahoma State	6-30-0	0-0-0	22-86-2	0-0-0	19-10	3-2-1		Oklahoma		1 28 g			7-7
exas A&M							_	Texas A&N	1				
aylor								Baylor					
exas Tech							-	Texas Tecl	1				
assing (Comp			\A/I-!+-				_	Punting	/NI= A	//	F0	1.00	140 1
pponent	Thompson		White	40.0			_	Ferguson	(NoAvg./		50+	I-20 I	<u>I-10 I</u>
orth Texas	5-6-0-38-1		23-35-1-24	48-3			_	North Texa	IS 4	-41.5/46		1	1
labama	dnp		21-35-0-2					Alabama		-48.6/59		1	0
resno State	1-1-0-5-0		25-37-0-3					Fresno Sta		-35.0/36		0	0
CLA	0-0-0-0		17-25-2-2				1	UCLA	5.	-41.6/57	_1_	1	0
wa State	3-5-1-30-0		26-34-0-38	84-5			1	Iowa State	4-	-44.0/51	2	1	0
exas	3-3-0-73-0		17-21-0-29	90-4			1	Texas		-41.0/42		0	0
lissouri	dnp		20-34-1-2	78-2			[Missouri		-42.8/59	2	2	0
olorado	0-0-0-0-0		19-28-0-24	48-3			_	Colorado		-52.0/53	2	1	1
klahoma State	1-1-0-14-1		11-27-2-19	94-2			_ I	Oklahoma		-41.7/55	1	1	1
exas A&M	<u></u>						—	Texas A&N		-			
aylor							—	Baylor					
exas Tech							一 	Texas Tecl	າ				-
0.000								10/103 100	•				
eceivers (Rec	:Yards-TD)												
	UNT	UA	FSU	UCLA	ISU	UT	MU	CU	OSU	A&	_t M	BU	TTL
radley	0-0-0	4-83-0	dnp	0-0-0	2-48-1	0-0-0	0-0-0	0-0-0	1-14-1				
layton	2-14-0	3-54-1	5-110-1	5-118-0	7-93-2	8-190-1	8-110-1	6-96-2	6-96-1				
onley	1-4-0	1-3-0	2-26-1	1-22-1	1-11-0	0-0-0	1-6-0	0-0-0	0-0-0				
ickson	0-0-0	0-0-0	0-0-0	0-0-0	1-12-0	1-55-0	1-9-0	0-0-0	0-0-0				
. Jones	10-121-1	7-86-1	7-75-1	2-16-0	2-15-0	1-17-0	1-45-0	3-79-1	3-84-2				
. Jones	3-14-0	1-(-2)-0	1-18-0	2-11-0	1-21-0	1-7-0	0-0-0	3-23-0	1-4-0		-		
oses	3-30-0	1-4-0	0-0-0	1-28-0	0-0-0	0-0-0	0-0-0	0-0-0	0-0-0				-
eoples	0-0-0	0-0-0	3-29-0	0-0-0	5-80-1	2-33-1	2-20-0	0-0-0	1-9-0				-
ankins	4-36-0	1-5-0	4-67-0	3-28-0	3-45-1	2-33-1	4-62-1	3-31-0	1-18-0				
unnels	0-0-0	1-17-0	3-18-1	1-4-0	1-6-0	2-9-1	0-0-0	1-(-6)-0	0-0-0				-
ownsend	0-0-0	0-0-0	0-0-0	0-0-0	1-9-0	0-0-0	0-0-0	0-0-0	0-0-0				
ownsena /orks	1-9-0	0-0-0	1-1-0	1-4-0	2-32-0	2-8-0	3-26-0	2-14-0	0-0-0				
. Wilson	4-58-1	2-9-0	0-0-0	1-12-1	3-42-0	2-8-0 1-11-0	0-0-0	1-11-0	0-0-0				
			0-0-0	1-12-1	3-42-0	1-11-0	0-0-0	1-11-0	0-0-0				
efense (UT-AT	UNT	-I- PBU-2)	FSL	J l	JCLA	ISU	ı	JT	MU	CU		OSU	
llen	2-0-2-1-0-0-0-1	0-0-0-0-0-0-0			-0-0-0-0	4-0-4-0-0-0-0			-2-0-0-0-1-0	0-0-0-0-0-0	J-0 ´	3-5-8-1-0-0-1-1	
aker	dnp	dnp	1-1-2-0-0		-0-0-0-1-0	1-0-1-0-0-0-0			-0-0-0-0-0	0-0-0-0-0-0		0-0-0-0-0-0-0	-
assey	1-1-2-0-0-0-0	0-0-0-0-0-0-0			-0-0-1-0-0	1-0-1-0-0-0-0			-0-0-0-0-0	0-0-0-0-0-0		0-0-0-0-0-0-0	
irdine	1-1-2-0-0-0-0	1-0-1-1-0-0-0-1			-2-0-0-0	3-0-3-1-0-0-0-1	1-0-1-0	-0-0-0-0 1-3	-4-1-0-0-0-0	1-0-1-1-0-0-0		1-0-1-0-0-0-0	
hambers	dnp	dnp	dnp	6-4-10)-1-0-0-0	4-0-4-1-0-0-0-1			-7-0-0-0-0	2-0-2-0-0-0-0		dnp	
ody	2-1-3-2-0-0-0-2	3-0-3-2-0-0-0-1			-0-0-0-0	2-2-4-2-0-0-0			-3-3-0-0-0-1	0-0-0-0-0-0		4-0-4-4-0-0-0-3	
ennison	0-1-0-0-0-0-0	0-0-0-0-0-0-0			-0-0-0-0	1-0-1-0-0-0-0			-1-0-0-0-0	0-0-0-0-0-0		0-1-1-0-1-0-0-0	
voracek	0-0-0-0-0-0-0	1-0-1-1-0-0-0-1			-1-0-0-0-1	2-1-3-2-0-0-0-2			-4-3-0-0-0-2	1-1-2-1-0-0-0		3-1-4-2-0-0-0	
verage	dnp	7-3-10-1-0-0-0-			0-0-0-1-0	3-0-3-0-0-0-0			-8-0-0-0-0	4-0-4-1-0-0-0		3-0-3-0-0-0-0	
arris	2-1-2-1-0-0-0-0	2-0-2-2-0-0-0-1			-0-1-0-0-0	3-0-3-1-0-0-0-1			-1-0-0-0-0	2-1-2-2-0-0-0		0-1-1-0-0-0-0	
gram	1-0-0-0-0-0-0	0-0-0-0-0-0-0			-0-0-0-0	dnp		np 	dnp	0-0-0-0-0-0		0-0-0-0-0-0-0	
Jackson	1-0-0-0-0-0-0	1-0-1-0-0-0-0			-0-0-0-0	0-0-0-0-0-0-0		np	dnp	dnp		1-1-2-0-0-0-0	
Jackson	1-0-0-0-0-1-0	3-0-3-1-0-0-0-1			0-0-0-1-0	1-3-4-1-0-0-0-0			-2-1-0-0-0-1	3-1-4-1-0-0-0		2-0-2-0-1-0-0-0	
ein Ibman	0-1-0-0-0-0-0	1-0-1-1-0-0-0-0			-0-0-0-0 4 0 0 1 0 0	1-0-1-1-0-0-0-0			-0-0-0-0-0	1-1-2-0-0-0-0		0-1-1-0-0-0-0-0	
hman	0-5-5-1-0-0-0-0	8-1-9-1-0-0-0-0			4-0-0-1-0-0	0-3-3-1-0-0-0			10-1-0-0-0-1	5-1-6-1-0-0-0		3-2-5-0-0-0-1-0	
cCoy cCrudor	1-2-3-0-0-1-0-0 1-1-2-0-0-0-0	0-0-0-0-0-0-0			0-0-0-0	0-0-0-0-0-0-0			-2-0-0-0-0 -2-0-0-0-0	0-0-0-0-0-0-0		0-1-1-0-0-0-0	
cGruder	0-0-0-0-0-0-0	7-1-8-0-0-1-0-0			-0-0-0-0 -1-0-0-0-1	dnp 5-2-7-1-0-0-0-1			-2-0-0-0-0-0 10-1-0-0-1-1	1-0-1-1-0-0-0		0-1-1-0-0-0-0 2-4-6-0-0-1-1-0	
cholson	1-2-3-1-0-0-0-0	3-0-3-0-0-1-0-0			-0-0-0-0 -0-0-0-0-0	3-0-3-0-0-0-0			-1-0-0-0-1-1 -1-0-0-0-0-0	2-2-4-2-1-0-0 5-0-5-1-0-1-1		2-4-6-0-0-1-1-0 4-1-5-0-0-0-1-0	
orkine	3-8-11-0-0-0-0	2-0-2-0-0-0-0-0			-0-0-0-0 -0-0-0-1-0	2-0-2-1-0-2-0-0			-1-0-0-0-0-0 -4-1-0-0-2-0	4-0-4-0-0-0-0		4-1-5-0-0-0-1-0 4-4-8-0-0-0-0-0	
		0-0-0-0-0-0-0-0			-0-0-0-1-0	0-0-0-0-0-0-0			-4-1-0-0-2-0 -0-0-0-0-0	1-0-1-0-0-0-0		0-0-0-0-0-0-0-0	
ool					-0-0-0-0-0	1-0-1-0-0-0-0-0			-2-0-0-0-0-0	1-0-1-0-0-0-0		0-0-0-0-0-0-0-0	
ool oteat	0-1-0-0-1-0-0-0	በ-በ-በ-በ-በ-በ			U U U-U-U	1 0 1-0-0-0-0	U-U-U-U	000-0 I-I					
ool oteat helby	0-0-0-0-0-0-0	0-0-0-0-0-0-0-0 3-1-4-0-0-0-0			dnn	3-1-4-0-1-0-0	8-3-11	1-2-1-3-0 4-2	-6-0-0-1-2-0	6-2-8-0-0-0	J-U ,	2-2-4-0-0-0-2-0	
ool oteat helby trait	0-0-0-0-0-0-0 3-4-7-2-0-0-1-0	3-1-4-0-0-0-0-0	1-0-1-0-0	-0-0-0	dnp -0-0-0-0-0	3-1-4-0-1-0-0-0 0-0-0-0-0-0-0			-6-0-0-1-2-0 dnp	6-2-8-0-0-0-0 2-0-2-1-0-0-0		2-2-4-0-0-0-2-0 0-1-1-0-0-0-0	
erkins ool oteat helby trait hibodeaux hompson	0-0-0-0-0-0-0) 1-0-1-0-0) 0-0-0-0-0	-0-0-0 -0-0-0 0-1-1	dnp -0-0-0-0-0 -0-0-0-0	3-1-4-0-1-0-0-0 0-0-0-0-0-0-0-0 0-0-0-0-0-0-0	0-1-1-0	-0-0-0	-6-0-0-1-2-0 dnp -1-0-0-0-0	6-2-8-0-0-0-0 2-0-2-1-0-0-0 0-0-0-0-0-0-0	0-1 (2-2-4-0-0-0-2-0 0-1-1-0-0-0-0 0-0-0-0-0-0-0	

No. 1/1 Oklahoma 37, North Texas 0 Aug. 30 @ Norman, Okla.

Jason White, in his debut after a second reconstructive knee surgery, fired three touchdown passes and Oklahoma's defense was dominant in a 37-3 win over two-time defending Sun Belt Conference champion North Texas.

The first of three Trey DiCarlo field goals gave the Sooners a lead on their initial possession. Scoring strikes from White to Jejuan Rankins (three yards) and Brandon Jones (64 yards) quickly made the lead comfortable.

North Texas had no success against the OU defense. The Sooners recovered a fumble, intercepted a pass and logged three sacks. Derrick Strait had seven tackles, a forced fumble and a pass deflection to spearhead the effort.

Oklahoma built a 30-0 lead before a late North Texas drive yielded a field goal. Reserve quarterback Paul Thompson then led a final scoring drive for OU.

Box Score (Final)

by Quarters 1 2 3 4 Score

North Texas...... 0 0 0 3 - 3 Record: (0-1) Oklahoma...... 10 13 7 7 - 37 Record: (1-0)

Scoring Summary:

1st quarter

10:23 OU - DiCarlo, Trey 37 yd field goal, 10-56 4:37, NT 0 - OU 3

5:48 OU - Rankins, J. 3 yd pass from White, J. (DiCarlo kick), 4-24 1:35, NT 0 - OU 10 2nd quarter

13:26 OU - Jones, B. 64 yd pass from White, J. (DiCarlo kick), 2-84 0:32, NT 0 - OU 17 8:29 OU - DiCarlo, Trey 40 yd field goal, 8-14 3:20, NT 0 - OU 20

:13 OU - DiCarlo, Trey 46 yd field goal, 7-37 1:23, NT 0 - OU 23

3rd quarter

5:52 OU - Wilson, T. 13 yd pass from White, J. (DiCarlo kick), 7-39 2:49, NT 0 - OU 30 4th quarter

9:03 NT - Bazaldua, Nick 34 yd field goal, 9-66 2:18, NT 3 - OU 30

4:49 OU - Rankins 7 pass from Thompson, P. (DiCarlo kick), 10-56 4:08, NT 3 - OU 37

FIRST DOWNS	NT 11 35-75 79 25-7-1 60-154 0-0 2-1 4-91 1-9 7-42.4 3-1 5-34 28:54 2 of 14	OU 21 32-105 286 41-28-1 73-391 0-0 5-51 2-34 1-0 5-33.2 0-0 6-70 31:06 4 of 14

RUSHING: North Texas-Bishop, Roy 9-53; Cobbs, Patrick 15-38; Branch, Ja'Mel 3-5; Baldwin 1-2; Moore, Kevin 1-2; Hall, Scott 1-minus 1; Team 1-minus 11; Smith, Andrew 4-minus 13. Oklahoma-Jones, Kejuan 15-51; Works, Renaldo 9-35; Thompson, Paul 2-17; Hickson, Donta 3-8; White, Jason 3-minus 6.

PASSING: North Texas-Hall, Scott 5-16-0-71; Smith, Andrew 2-9-1-8. Oklahoma-White, Jason 23-35-1-248; Thompson, Paul 5-6-0-38.

RECEIVING: North Texas-Quinn, Johnny 2-37; Bishop, Roy 1-28; Thrash, Michael 1-9; Baldwin 1-4; Claborn, Justin 1-2; Cobbs, Patrick 1-minus 1. Oklahoma-Jones, Brandon 10-121; Wilson, Travis 4-58; Rankins, Jejuan 4-36; Moses, James 3-30; Jones, Kejuan 3-14; Clayton, Mark 2-14; Works, Renaldo 1-9; Donley, Lance 1-4.

INTERCEPTIONS: North Texas-Buckles, Jonas 1-9. Oklahoma-McCoy, Matt 1-0.

FUMBLES: North Texas-Hickmon, Michael 1-0; Branch, Ja'Mel 1-1; Team 1-0. OU-None.

No. 1/1 Oklahoma 20, Alabama 13 Sept. 6 @ Tuscaloosa, Ala.

A faked punt and a long scoring play on the ensuing play spurred the Sooners to a 20-13 victory over Alabama. It was the first game in Tuscaloosa for Crimson Tide coach Mike Shula.

With just less than five minutes remaining, and OU facing a fourth-and-10 from its own 30, Bob Stoops showed his nerves of steel by calling for the fake. P Blake Ferguson hit Michael Thompson on a pass play that went for 22 yards. On the next snap, Jason White fired a 47-yard bomb to Brandon Jones for the Sooners' final touchdown.

The Oklahoma lead stood at 20-10 and, despite a sprited comeback attempt by the Crimson Tide, the Sooners had the game in hand.

OU's defense logged six sacks and two interceptions to compliment the bigplay offense and strong kicking of Ferguson and Trey DiCarlo.

Score by Quarters 1 2 3 4 Score

Oklahoma...... 6 7 7 0 - 20 Record: (2-0) ALABAMA...... 0 3 7 3 - 13 Record: (1-1)

Scoring Summary:

1st quarter

12:22 OU - Trey DiCarlo 34 yd field goal, 7-16 2:32, OU 3 - ALABAMA 0 7:10 OU - Trey DiCarlo 40 yd field goal, 9-31 3:13, OU 6 - ALABAMA 0

4:55 ALA. - Brian Bostick 44 yd field goal, 11-51 5:32, OU 6 - ALABAMA 3 3:54 OU - M. Clayton 46 yd pass from J. White (DiCarlo kick), 3-81 1:01, OU 13 - UA 3 3rd quarter

6:53 ALA. - T. Luke 20 yd pass from B. Croyle (Bostick kick), 6-80 1:28, OU 13 - UA 10 4:31 OU - B. Jones 47 yd pass from J. White (DiCarlo kick), 5-69 2:22, OU 20 - UA 10 4th 01:32 ALA. - Bostick 36 yd field goal, 13-44 2:45, OU 20 - ALA. 13

	OU	ALABAMA
FIRST DOWNS	13	19
RUSHES-YARDS (NET)	27-74	32-108
PASSING YDS (NET)	281	195
Passes Att-Comp-Int	36-22-0	42-24-2
TOTAL OFFENSE PLAYS-YARDS.	63-355	74-303
Fumble Returns-Yards	0-0	0-0
Punt Returns-Yards	4-3	2-5
Kickoff Returns-Yards	3-59	2-40
Interception Returns-Yards	2-0	0-0
Punts (Number-Avg)	6-44.3	7-34.9
Fumbles-Lost	0-0	3-0
Penalties-Yards	3-20	4-20
Possession Time	30:30	29:30
Third-Down Conversions	4 of 16	5 of 17
Fourth-Down Conversions	1 of 2	2 of 2
Red-Zone Scores-Chances	1-2	2-2
Sacks By: Number-Yards	5-32	0-0

RUSHING: Oklahoma-Kejuan Jones 20-63; Renaldo Works 6-12; TEAM 1-minus 1. Alabama-Shaud Williams 17-91; Ray Hudson 3-13; Brodie Croyle 10-12; Kenneth Darby 1-minus 2; Team 1-minus 6.

PASSING: Oklahoma-Jason White 21-35-0-259: Blake Ferguson 1-1-0-22. Alabama-Brodie Croyle 24-42-2-195.

RECEIVING: Oklahoma-Brandon Jones 7-86; Mark Bradley 4-83; Mark Clayton 3-54; Travis Wilson 2-9; Micha Thompson 1-22; J.D. Runnels 1-17; Jejuan Rankins 1-5; James Moses 1-4; Lance Donley 1-3; Kejuan Jones 1-minus 2. Alabama-Dre Fulgham 4-59; Triandos Luke 4-48; Shaud Williams 4-8; Zach Fletcher 2-23; Brandon Greer 2-17; Clint Johnston 2-15; Tim Castille 2-7; Kenneth Darby 2-5; Ray Hudson 1-7; Lance Taylor 1-6.

INTERCEPTIONS: Oklahoma-Dont Nicholson 1-0; Antoni Perkins 1-0. Alabama-None.

No. 1/1 Oklahoma 52, Fresno State 28 Sept. 13 @ Norman, Okla.

Oklahoma was nearly perfect in the first half, roaring to a 38-0 lead, then the Sooners coasted in with a 52-28 victory.

Jason White was brilliant, connecting on 25-of-37 passes for 338 yards, four touchdowns and no interceptions. The Sooners got a field goal on their first drive, then scored touchdowns on their next seven. Fresno punted the first five times it had the ball, then saw the first half clock expire on its sixth and final possession of the half.

OU rushed for 212 yards, its best total of the season to date, and piled up 32 first downs. OU gained 556 total yards, the second-highest total of the Bob Stoops era.

Box Score (Final)

Score by Quarters 1 2 3 4 Score

Fresno State....... 0 0 7 21 - 28 Record: (1-2) Oklahoma........ 16 22 0 14 - 52 Record: (3-0)

Scoring Summary:

1st Quarter

3rd Quarter

13:36 OU - Trey DiCarlo 41 yd field goal, 6-57 1:24, FS 0 - OU 3

8:32 OU - J.D. Runnels 2 yd pass from J. White (kick blocked), 10-65 3:46, FS 0 - OU 9 1:12 OU - Renaldo Works 6 yd run (Trey DiCarlo kick), 11-71 4:54, FS 0 - OU 16 2nd Oustor

 $8:37~{\rm OU}$ - B. Jones 13 yd pass from White (Matt McCoy rush), 12-82 4:55, FS 0 - OU 24 3:48 OU - Renaldo Works 15 yd run (DiCarlo kick), 7-87 3:15, FS 0 - OU 31 :35 OU - M. Clayton 17 yd pass from J. White (DiCarlo kick), 5-32 0:58, FS 0 - OU 38

 $9:\!06\;\text{FS}$ - Berrian 11 yd pass from Grady (Visintainer kick), 4-45 1:10, FS 7 - OU 38 4th Quarter

13:28 OU - Donley 14 yd pass from $\,$ White (DiCarlo kick), 8-76 3:12, FS 7 - OU 45 $\,$

11:22 FS - Sumlin 5 yd run (Visintainer kick), 5-67 1:53, FS 14 - OU 45

7:56 OU - Thompson 4 yd run (DiCarlo kick), 8-80 3:26, FS 14 - OU 52

4:35 FS - Vercher 3 yd pass from Grady (Visintainer, B kick), 8-61 3:11, FS 21 - OU 52

1:02 FS - Wright 24 yd run (Visintainer kick), 4-34 1:48, FS 28 - OU 52

	FS	OU
FIRST DOWNS	13	32
RUSHES-YARDS (NET)	22-123	48-212
PASSING YDS (NET)	142	344
Passes Att-Comp-Int	31-20-1	38-26-0
TOTAL OFFENSE PLAYS-YARDS	53-265	86-556
Fumble Returns-Yards	0-0	0-0
Punt Returns-Yards	3-38	4-26
Kickoff Returns-Yards	5-101	1-14
Interception Returns-Yards	0-0	1-0
Punts (Number-Avg)	6-39.8	4-22.5
Fumbles-Lost	0-0	1-0
Penalties-Yards	8-80	9-79
Possession Time	24:02	35:58
Third-Down Conversions	5 of 13	11 of 18
Fourth-Down Conversions	0 of 0	2 of 2
Red-Zone Scores-Chances	3-3	8-8
Sacks By: Number-Yards	1-7	1-4

RUSHING: Fresno State-Wright 8-83; Sumlin 11-35; Davis 1-4; Grady 2-1. OU-Works 18-88; Jones 17-59; Thompson 4-48; Hickson 7-10; White 1-7; B. Jones 1-0. PASSING: Fresno State-Grady 20-31-1-142. OU-White 25-37-0-338; Thompson 1-1-0-6. RECEIVING: Fresno State-Berrian 6-24; Jennings 3-27; Spach 3-14; Wright 2-8; Greco 1-

32; Jamison, J 1-17; Sumlin 1-9; Jones 1-6; Vercher 1-3; Davis, Marque 1-2. OU-B. Jones 7-75; Clayton 5-110; Rankins 4-67; Peoples 3-29; Runnels 3-18; Donley 2-26; Jones 1-18; Works 1-1.

Jones 1-18; Works 1-1.

INTERCEPTIONS: Fresno State-None. Oklahoma-Brodney Pool 1-0.

FUMBLES: Fresno State-None. Oklahoma-Kejuan Jones 1-0.

No. 1/1 Oklahoma 59, UCLA 24 Sept. 20 @ Norman, Okla.

Antonio Perkins set NCAA records with 277 punt return yards and three punt returns for touchdowns as Oklahoma cruised past UCLA, 59-24.

OU trailed for the first time in five games when the visiting Bruins led 10-7 after one quarter, but the Sooners put up 21 unanswered points in the second frame, including TD returns of 74 and 84 yards by Perkins, to all but decide the issue.

Jason White was on again. The OU quarterback threw for 243 yards and two touchdowns in directing an efficient Sooner offense. Oklahoma mounted 354 yards despite being deprived of three possessions by Perkins' heroics. The OU defense also scored a touchdown on Eric Bassey's 34-yard interception return.

Box Score (Final) Score by Quarters

1 2 3 4 Score

10 0 14 0 - 24 7 21 14 17 - 59

Record: (1-2) Record: (4-0)

UCLA..... Oklahoma.....

Scoring Summary: 1st Quarter

8:24 OU - Works 15 yd run (DiCarlo kick), 11-57 4:30, UCLA 0 - OU 7

2:35 UCLA - Medlock 48 yd field goal, 14-50 5:49, UCLA 3 - OU 7

:55 UCLA - White 11 yd run (Medlock kick), 1-6 0:06, UCLA 10 - OU 7 2nd Quarter

12:11 OU - Wilson 12 yd pass from White (DiCarlo kick), 8-80 3:44, UCLA 10 - OU 14

10:14 OU - Perkins 74 yd punt return (DiCarlo kick), , UCLA 10 - OU 21 4:17 OU - Perkins 84 yd punt return (DiCarlo kick), , UCLA 10 - OU 28

3rd Quarter

11:10 OU - Donley from White, Jason (DiCarlo kick), 3-30 1:27, UCLA 10 - OU 35 $\,$

5:39 UCLA - Drew 3 yd run (Medlock kick), 13-76 5:20, UCLA 17 - OU 35 :19 OU - Bassey 34 yd interception return (DiCarlo), UCLA 17 - OU 42

:07 UCLA - Drew 91 yd kickoff return (Medlock kick), UCLA 24 - OU 42

4th Quarter

 $10{:}09 \; \text{OU}$ - Works 1 yd run (DiCarlo kick), 11-80 4:58, UCLA 24 - OU 49

7:53 OU - DiCarlo 41 yd field goal, 4-2 1:30, UCLA 24 - OU 52

2:39 OU - Perkins 65 yd punt return (DiCarlo kick), UCLA 24 - OU 59

	UCLA	OU
FIRST DOWNS	16	17
RUSHES-YARDS (NET)	39-127	35-111
PASSING YDS (NET)	144	243
Passes Att-Comp-Int	34-18-2	25-17-2
TOTAL OFFENSE PLAYS-YARDS	73-271	60-354
Fumble Returns-Yards	0-0	1-14
Punt Returns-Yards	2-0	7-277
Kickoff Returns-Yards	4-129	1-14
Interception Returns-Yards	2-72	2-34
Punts (Number-Avg)	9-48.9	5-41.6
Fumbles-Lost	3-1	2-0
Penalties-Yards	7-46	8-56
Possession Time	30:42	29:18
Third-Down Conversions	5 of 17	6 of 14
Fourth-Down Conversions	1 of 1	1 of 1
Red-Zone Scores-Chances	2-3	3-3
Sacks By: Number-Yards	1-3	2-21

RUSHING: UCLA-White, Manuel 19-66; Drew, Maurice 5-41; Ebell, Tyler 9-22; Olson, Drew 6-minus 2. Oklahoma-Jones, Kejuan 15-58; Works, Renaldo 11-36; Hickson, Donta 3-17; Thompson, Paul 1-7; White, Jason 5-minus 7. PASSING: UCLA-Olson, Drew 18-34-2-144. Oklahoma-White, Jason 17-25-2-243.

RECEIVING: UCLA-Bragg, Craig 10-87; White, Manuel 2-19; Smith, Ryan

2-19; Taylor, Junior 2-13; Lewis, Marcedes 1-5; Norton, Pat 1-1.

Oklahoma-Clayton, Mark 5-118; Rankins, Jejuan 3-28; Jones, Brandon 2-16; Jones Kriven 3-11 Massa, Jones 1-20; Poplay Jones 1-22; Wilson, Travia

Jones, Kejuan 2-11; Moses, James 1-28; Donley, Lance 1-22; Wilson, Travis 1-12; Works, Renaldo 1-4; Runnels, J.D. 1-4.

INTERCEPTIONS: UCLA-Clark, Matthew 1-0; Havner, Spencer 1-72. Oklahoma-Lehman, Teddy 1-0; Bassey, Eric 1-34.

FUMBLES: UCLA-White, Manuel 1-1; Lewis, Marcedes 1-0; Olson, Drew 1-0.

No. 1/1 Oklahoma 53, Iowa State 7 Oct. 4 @ Ames, Iowa

Jason White riddled Iowa State and the Sooner defense stymied the Cyclones in an impressive OU victory.

White hit on 26-of-34 passes for 384 yards and five touchdowns with no interceptions. His TD total tied the school record and his yardage ranked as No. 4 in school history.

The OU defense logged six sacks, two interceptions and a fumble recovery. Eleven of Iowa State's 14 possessions failed to crack midfield.

Mark Bradley made the first kickoff return of his career a memorable one. He raced 100 yards for a touchdown and the longest kickoff return of the Bob Stoops era.

Box Score (Final)		
Score by Quarters	1 2 3 4 Sco	re
Oklahoma Sooners	3 19 10 21 - 53	Record: (5-0,1-0)
Iowa State	0 0 0 7 - 7	Record: (2-3,0-1)

Scoring Summary:

1st Quarter

8:27 OU - DiCarlo, Trey 32 yd field goal, 8-47 3:47, OU 3 - IS 0

9:53 OU - Rankins 15 yd pass from White (DiCarlo kick failed), 8-79 4:05, OU 9 - IS 0 04:33 OU - Bradley 39 yd pass from White (DiCarlo kick), 1-39 0:08, OU 16 - IS 0 00:28 OU - Clayton 24 yd pass from White (pass failed), 6-63 2:35, OU 22 - IS 0

10:50 OU - Peoples 45 yd pass from White (DiCarlo kick), 4-67 0:51, OU 29 - IS 0 03:18 OU - DiCarlo 22 yd field goal, 13-78 6:02, OU 32 - IS 0

4th Quarter

12:18 OU - Clayton 12 yd pass from White (DiCarlo kick), 8-71 3:50, OU 39 - IS 0 10:48 IS - Billups, Jamain 77 yd interception return (Benike kick), , OU 39 - IS 7

10:34 OU - Bradley, 100 yd kickoff return (DiCarlo kick), , OU 46 - IS 7

1:10 OU - Hickson 5 yd run (DiCarlo kick), 15-91 7:10, OU 53 - IS 7

OU	ISU
	10
41-199	31-88
414	146
39-29-1	26-10-2
80-613	57-234
0-0	0-0
31	2-9
2-113	8-117
2-2	1-77
4-44.0	8-41.5
2-0	2-1
8-56	5-53
36:54	23:06
6 of 12	1 of 13
0 of 0	0 of 2
5-6	0-0
6-40	0-0
	414 39-29-1 80-613 0-0 31 2-113 2-2 4-44.0 2-0 8-56 36:54 6 of 12 0 of 0 5-6

RUSHING: Oklahoma-Works 19-95; Jones 11-64; Hickson 5-22; Thompson 4-16; Clayton 1-3; TEAM 1-minus 1.

Iowa State-Flynn 19-49; Wagner 8-26; Hicks 3-16; Danielsen 1-minus 3.

PASSING: Oklahoma-White 26-34-0-384; Thompson 3-5-1-30. Iowa State-Flynn 6-17-2-88; Love 3-8-0-19; Wagner 1-1-0-39.

RECEIVING: Oklahoma-Clayton 7-93; Peoples 5-80; Rankins 3-45; Wilson 3-42; Bradley 2-48; Works 2-32; Jones 2-15; Jones 1-21; Hickson 1-12; Donley 1-11; Townsend 1-9; Runnels 1-6. Iowa State-Young 2-48; Danielsen 2-45; Whitver 2-29; Banks-Bursey 2-13; Miller 1-6; Montgomery 1-5.

INTERCEPTIONS: Oklahoma-Pool 2-2. Iowa State-Billups 1-77.

FUMBLES: Oklahoma-Perkins 1-0; Peoples 1-0.

Iowa State-Whitver, Jack 1-1; Flynn, Austin 1-0.

No. 1/1 Oklahoma 65, No. 11/11 Texas 13 Oct. 11 @ Dallas, Texas

The 98th meeting in this college football classic turned out to be the most lop-sided. Oklahoma posted the most points and widest victory margin ever in the Red River Shootout.

Derrick Strait starred for the defense with a career-high 11 tackles, three passes broken up, two fumble recoveries and one interception. He returned the pick 30 yards to set up OU's first touchdown. It was the first of six Texas turnovers. The Sooners converted five into points.

Jason White led the potent Oklahoma offense by hitting on 17-of-21 passes for 290 yards with four touchdowns and no interceptions. Mark Clayton had eight grabs for a school record 190 yards and one touchdown, while Renaldo Works rushed 15 times for 112 yards and two scores.

It was the fourth straight win for OU over Texas and the fourth straight game in which the Sooners eclipsed 50 points. The latter is a first in school history.

Box Score (Final) Quarters	1	2	3	4	Score	
Oklahoma Texas					- 65 - 13	Record: (6-0,2-0) Record: (4-2,1-1)
Scaring Summary						

Scoring Summary:

1st Quarter

14:26 OU - Works 6 yd run (DiCarlo kick), 1-6 0:04, OU 7 - UT 0

10:31 UT - Benson 2 yd run (Mangum kick), 6-44 2:41, OU 7 - UT 7

3:54 OU - Runnels 5 yd pass from White (DiCarlo kick), 6-35 2:58, OU 14 - UT 7 2nd Quarter

13:21 OU - DiCarlo 42 yd field goal, 10-74 3:53, OU 17 - UT 7

7:01 OU - DiCarlo 24 yd field goal, 8-62 4:30, OU 20 - UT 7

6:09 OU - Jackson 21 yd interception return (DiCarlo kick), , OU 27 - UT 7

3:12 UT - Youn 27 yd run (Mangum kick failed), 6-65 2:57, OU 27 - UT 13

1:20 OU - Peoples 20 yd pass from White (DiCarlo kick), 4-72 1:52, OU 34 - UT 13

00:00 OU - DiCarlo 36 yd field goal, 4-25 0:41, OU 37 - UT 13

3rd Quarter

8:20 OU - Rankins 15 yd pass from White (DiCarlo kick), 12-80 6:40, OU 44 - UT 13 2:10 OU - Works 54 yd run (DiCarlo kick), 1-54 0:12, OU 51 - UT 13

14:53 OU - Clayton 38 yd pass from White (DiCarlo kick), 4-52 1:22, OU 58 - UT 13 2:06 OU - Jones, Kejuan 1 yd run (DiCarlo kick), 8-23 4:20, OU 65 - UT 13

	OU UT
FIRST DOWNS	25 17
RUSHES-YARDS (NET)	47-189 34-171
PASSING YDS (NET)	363 156
Passes Att-Comp-Int	24-20-0 30-15-3
TOTAL OFFENSE PLAYS-YARDS	71-552 64-327
Fumble Returns-Yards	1-1 0-0
Punt Returns-Yards	2-16 1-4
Kickoff Returns-Yards	2-34 8-159
Interception Returns-Yards	3-51 0-0
Punts (Number-Avg)	2-41.0 4-43.0
Fumbles-Lost	2-1 4-3
Penalties-Yards	9-70 11-112
Possession Time	36:23 23:37
Third-Down Conversions	8 of 14 4 of 12
Fourth-Down Conversions	1 of 2 0 of 2
Red-Zone Scores-Chances	7-8 1-2
Sacks By: Number-Yards	2-18 3-21

RUSHING: Oklahoma-Works 15-112; Jones 17-81; Hickson 9-7; Thompson 2-0; White 4minus 11. Texas-Young 15-127; Benson 12-21; Robin 6-19; Mock 1-4.

PASSING: Oklahoma-White 17-21-0-290; Thompson 3-3-0-73. Texas-Young 11-21-2-135; Mock 4-9-1-21.

RECEIVING: Oklahoma-Clayton 8-190; Rankins 2-33; Peoples 2-33; Runnels,

J.D. 2-9; Works 2-8; Hickson 1-55; Jones 1-17; Wilson 1-11; Jones 1-7. Texas-Williams 7-89; Thomas 2-19; Scaife 2-16; Robin 2-12; Benson 1-15; Matthews 1-5.

INTERCEPTIONS: Oklahoma-Strait 1-30; Pool, Brodney 1-0; Jackson 1-21. Texas-None. FUMBLES: Oklahoma-Perkins 1-1; Bradley 1-0. Texas-Young 2-1; Mock 1-1; Benson 1-1.

No. 1/1 Oklahoma 34, No. 24/RV Missouri 13 Oct. 18 @ Norman, Okla.

Antonio Perkins' record-tying punt return highlighted a second-quarter eruption that vaulted Oklahoma past Missouri, 34-13.

Perkins' return, a 69-yarder, was the third of three touchdowns that OU scored over the final seven minutes of the first half. The Sooners used the spurt to pull away from a 10-10 tie to a 31-10 halftime cushion.

It marked the seventh punt return touchdown for the Lawton, Okla., junior, and the fourth of the season. Both tie NCAA records.

The OU defense gave up some yards initially, but then choked off the Missouri offense. The Tigers got 202 of their 266 total yards and 10 of their 14 first downs in the first half.

Box Score (Final) 1 2 3 4 Score Score by Quarters Missouri..... 3 7 0 3 - 13 Record: (5-2-0,1-2) Record: (7-0-0,3-0) 7 24 3 0 - 34 Oklahoma.....

Scoring Summary:

1st Quarter

9:08 OU - Works 1 vd run (DiCarlo kick), 11-72 4:50, MU 0 - OU 7

3:11 MU - Matheny 26 yd field goal, 14-73 5:57, MU 3 - OU 7

2nd Quarter

11:55 OU - DiCarlo 19 yd field goal, 9-90 2:27, MU 3 - OU 10

9:40 MU - Smith 26 yd run (Matheny kick), 5-76 2:10, MU 10 - OU 10

6:54 OU - Clayton 39 yd pass from White DiCarlo kick), 1-39 0:11, MU 10 - OU 17

2:40 OU - Rankins 30 yd pass from White (DiCarlo kick), 6-82 1:54, MU 10 - OU 24

1:02 OU - Perkins 69 yd punt return (DiCarlo kick), , MU 10 - OU 31

3rd Quarter

3:17 OU - DiCarlo 30 yd field goal, 11-42 4:47, MU 10 - OU 34

4th Quarter

3:19 MU - Matheny 25 yd field goal, 4-2 1:55, MU 13 - OU 34

	MU	OU
FIRST DOWNS	14	20
RUSHES-YARDS (NET)	35-77	35-146
PASSING YDS (NET)	189	278
Passes Att-Comp-Int	35-16-1	34-20-1
TOTAL OFFENSE PLAYS-YARDS	.70-266	69-424
Fumble Returns-Yards	0-0	0-0
Punt Returns-Yards	0-0	5-121
Kickoff Returns-Yards	4-80	4-82
Interception Returns-Yards	1-24	1-0
Punts (Number-Avg)	8-41.0	5-42.8
Fumbles-Lost	0-0	0-0
Penalties-Yards	8-62	5-40
Possession Time	30:07	29:53
Third-Down Conversions	5 of 19	3 of 14
Fourth-Down Conversions	1 of 2	2 of 4
Red-Zone Scores-Chances	2-2	3-3
Sacks By: Number-Yards	2-13	5-28
DUCLUMO, Missessel Castle 17 FO, M	0 1/ AL	10 11

RUSHING: Missouri-Smith 17-50; Nash 8-16; Abron 10-11. Oklahoma-Works 15-87;

Hickson 14-55; Clayton 1-7; Jones 2-1; White 3-minus 4.

PASSING: Missouri-Smith 15-31-1-180; Riccio 1-3-0-9; Harvey 0-1-0-0. Oklahoma-White 20-34-1-278.

RECEIVING: Missouri-Outlaw 4-51; Omboga 3-22; Ekwerekwu 2-66; Abron 2-14; McCoy, 2-14; James 1-13; Nash 1-5; Coffey 1-4. Oklahoma-Clayton 8-110; Rankins 4-62; Works 3-26; Peoples 2-20; Jones 1-45; Hickson 1-9; Donley 1-6.

INTERCEPTIONS: Missouri-Harrington 1-24, Oklahoma-Strait 1-0.

FUMBLES: Missouri-None. Oklahoma-None.

No. 1/1 Oklahoma 34, Colorado 20 Oct. 25 @ Boulder, Colo.

Mark Clayton turned a cruiser turned nailbiter into a more comfortable Oklahoma win with some late-game heroics. The Sooners prevailed, 34-20.

Oklahoma had led by 14-0 and 27-7 counts, but the upstart Buffaloes would not go away. CU closed to within 27-20 with5:03 left before Clayton took center stage.

On the ensuing drive, OU faced a third-an-six from its own 41. QB Jason White found Clayton with a short pass and the junior receiver ran 59 yards for a

OU was dominant for much of the game, but hindered itself with an uncharacteristic three fumbles lost. The Sooners had lost just one for the season entering the game.

Renaldo Works ran 130 yards on 20 carries and the OU defense gave just 227 total yards to CU. The Buffs had just 99 yards at halftime, including a mere 22 on the ground in 15 attempts. Colorado QB Joel Klatt absorbed seven sacks.

Box Score (Final) 1 2 3 4 Score Score by Quarters -----Oklahoma Sooners.... 14 3 10 7 - 34 Record: (8-0.4-0) COLORADO...... 7 0 0 13 - 20 Record: (3-5,1-3)

Scoring Summary:

1st Quarter

11:49 OU - Jones 54 yd pass from White(DiCarlo kick), 3-63 0:59, OU 7 - CU 0

6:03 OU - Works, Renaldo 2 yd run (DiCarlo kick), 4-70 2:29, OU 14 - CU 0

1:54 CU - Hackett 3 yd pass from Klatt (Crosby kick), 9-56 4:01, OU 14 - CU 7

2nd Quarter

4:15 OU - DiCarlo 42 yd field goal, 6-36 2:39, OU 17 - CU 7

3rd Quarter

8:17 OU - DiCarlo 20 yd field goal, 13-77 6:43, OU 20 - CU 7

1:37 OU - Clayton 15 yd pass from White (DiCarlo kick), 4-39 1:22, OU 27 - CU 7 4th Quarter

11:41 CU - Calhoun 21 yd pass from Klatt (Crosby kick), 11-76 4:51, OU 27 - CU 14

5:03 CU - McCoy 9 yd pass from Klatt (Crosby kick blocked), 9-61 3:45, OU 27 - CU 20 1:59 OU - Clayton 59 yd pass from White (DiCarlo kick), 5-75 3:00, OU 34 - CU 20

	OU	CU
FIRST DOWNS	24	15
RUSHES-YARDS (NET)	40-186	25-40
PASSING YDS (NET)	248	187
Passes Att-Comp-Int	28-19-0	33-24-1
TOTAL OFFENSE PLAYS-YARDS	68-434	58-227
Fumble Returns-Yards	1-11	0-0
Punt Returns-Yards	2-9	1-5
Kickoff Returns-Yards	2-21	4-64
Interception Returns-Yards	1-0	0-0
Punts (Number-Avg)	2-52.0	4-41.2
Fumbles-Lost	4-3	2-1
Penalties-Yards	4-31	5-51
Possession Time	32:43	27:17
Third-Down Conversions	6 of 12	5 of 13
Fourth-Down Conversions	1 of 1	2 of 3
Red-Zone Scores-Chances	3-5	2-3
Sacks By: Number-Yards	7-36	2-12

RUSHING: Oklahoma-Works 20-130; Jones 13-68; Hickson 3-3; TEAM 2-minus 3; White, Jason 2-minus 12. Colorado-Calhoun 10-24; Torp 1-20; Jolly 2-10; Vickers 3-7; Bloom 1-2: Klatt 8-minus 23

PASSING: Oklahoma-White 19-28-0-248. Colorado-Klatt 24-33-1-187.

RECEIVING: Oklahoma-Clayton 6-96; Jones 3-79; Rankins 3-31; Jones 3-23; Works 2-

14; Wilson 1-11; Runnels 1-minus 6. Colorado-Hackett 7-64; McCoy 7-43; Calhoun 4-38; Monteilh 3-19; Klopfenstein 2-26; Bloom 1-minus 3.

INTERCEPTIONS: Oklahoma-Perkins 1-0. Colorado-None.

FUMBLES: Oklahoma-Works 1-1; White 1-1; Hickson 1-1; Perkins 1-0. Colorado-Jolly 1-1; Klatt 1-0.

No. 1/1 Oklahoma 52, No. 14/15 Oklahoma State 9 Nov. 1 @ Norman. Okla.

A much anticipated matchup fizzled early as Oklahoma dominated from wire to wire in every phase of the game while cruising to a 52-9 triumph.

The tone was set early and often by a suffocating Sooner defense that was all but blameless in the scoring process. The Cowboys' got an 11-yard TD on an interception return and a field goal after a turnover by OU deep in its own territory. Oklahoma held OSU to 10 first downs (more than 12 below its average), 150 rushing yards (85.5 below its average) and 62 net passing yards (147 under its average).

The Sooner offense rushed for 221 yards, including 103 from Renaldo Works and 86 from Kejuan Jones, while throwing for 225. Jason White tossed two touchdown strikes and ran for another TD.

Box Score (Final) 1 2 3 4 Score Score by Quarters -----Oklahoma State..... 0 3 6 0 - 9 Record: (7-2-03,3-2) Scoring Summary: 1st Quarter 11:05 OU - DiCarlo 28 yd field goal, 4-0 0:53, OSU 0 - OU 3 4:22 OU - Jones, K., 2 yd run (DiCarlo kick), 11-61 5:16, OSU 0 - OU 10 11:47 OU - Jones, K., 3 yd run (DiCarlo kick), 8-50 3:49, OSU 0 - OU 17 6:49 OU - Jones, B. 6 yd pass from White (DiCarlo kick), 8-40 3:15, OSU 0 - OU 24 1:26 OSU - Phillips 31 yd field goal, 4-3 0:55, OSU 3 - OU 24 14:34 OSU - Williams 11 yd interception return (kick failed), , OSU 9 - OU 24 5:29 OU - White 1 yd run (DiCarlo kick), 8-81 2:27, OSU 9 - OU 31 2:13 OU - Clayton 17 yd pass from Bradley (DiCarlo kick), 1-17 0:07, OSU 9 - OU 38

2:13 OU - Clayton 17 yd pass from Bradley (DiCarlo kick), 1-17 0:07, OSU 9 - OU 38 4th Quarter 8:50 OU - Jones 66 yd pass from White (DiCarlo, Trey kick), 8-99 3:44, OSU 9 - OU 45

5:42 OU - Bradley 14 yd pass from Thompson (DiCarlo kick), 5-37 2:23, OSU 9 - OU 52

	OSU	OU
FIRST DOWNS	10	25
RUSHES-YARDS (NET)	37-99	50-221
PASSING YDS (NET)	62	225
Passes Att-Comp-Int	24-9-1	29-13-2
TOTAL OFFENSE PLAYS-YARDS	61-161	79-446
Fumble Returns-Yards	0-0	0-0
Punt Returns-Yards	1-2	3-29
Kickoff Returns-Yards	2-21	1-10
Interception Returns-Yards	2-25	1-0
Punts (Number-Avg)	8-42.0	3-41.7
Fumbles-Lost	3-2	1-0
Penalties-Yards	6-58	4-26
Possession Time	26:53	33:07
Third-Down Conversions	4 of 16	8 of 13
Fourth-Down Conversions	0 of 2	0 of 1
Red-Zone Scores-Chances	1-2	7-7
Sacks By: Number-Yards	1-6	4-31
BUIGUINE BUILD BUILD		

RUSHING: Oklahoma State-Bell 22-122; Shaw 3-16; Willis 3-9; Morency 2-minus 1; Team 1-minus 13; Fields 6-minus 34. Oklahoma-Works 19-103; Jones 22-86; Hickson 6-30; White 3-2.

PASSING: Oklahoma State-Fields 9-24-1-62. Oklahoma-White 11-27-2-194; Thompson 1-1-0-14; Bradley 1-1-0-17.

RECEIVING: Öklahoma State-Woods 4-25; Bajema 1-15; Nease 1-11; Bell 1-6; Willis 1-3; Johnson 1-2

Oklahoma-Clayton 6-96; Jones 3-84; Rankins 1-18; Bradley 1-14; Peoples 1-9; Jones 1-

INTERCEPTIONS: Oklahoma State-Williams 1-11; Smith 1-14. Oklahoma-Nicholson 1-0. FUMBLES: Oklahoma State-Fields 2-1; Williams 1-1. Oklahoma-Perkins 1-0.

Jammal Brown

All-America Candidate



2003 HONORS

- First team Midseason All-America, CNNSI.com
- First team Midseason All-America, CollegeFootballNews.com
- No. 80 player in the nation, *Bruce Feldman's Midseason Top 100 on ESPN.com*


PRESEASON HONORS

- First team Midseason All-America, Athlon Sports
- Second team All-America, CollegeFootballNews.com
- First team All-Big 12, Athlon Sports, CollegeFootballNews.com & Lindy's
- No. 2 rising star offensive lineman, CollegeFootballNews.com
- No. 6 offensive lineman in the nation, CollegeFootballNews.com
- No. 7 offensive tackle in the nation, *Lindy's*
- No. 82 player in the nation, CollegeFootballNews.com
- No. 14 player in the Big 12, CollegeFootballNews.com
- No. 1 offensive lineman in the Big 12, CollegeFootballNews.com

ABOUT BROWN

- Starting at right tackle for the second straight year.
- Has accumulated 78 knockdowns and allowed only one sack this season.
- Named first team All-Big 12 Conference by the AP and the *Dallas Morning News* and a second team selection by the coaches in 2002.

Vince Carter Rimington Award Watch List



PRESEASON HONORS

- All-America Watch List, CollegeFootballNews.com
- · No. 7 offensive lineman in the nation, Lindy's

ABOUT CARTER

- The Sooners' starting center for the third consecutive season.
- The anchor of OU's offensive line which is widely considered to be one of the best in the nation.
- Has accumulated 46 knockdowns and allowed only two sacks this season.
- Was on the Rimington Award's inaugural watch list in 2002.
- Tied for the team lead in offensive line grade last season.
- Helped increase the team's yards per carry average by a full yard over the 2001 season.
- Part of a line that surrendered just 18 sacks last season (less than two per game).

Mark Clayton

Biletnikoff Award Candidate



2003 HONORS


- · Biletnikoff Award semifinalist
- Honorable mention Midseason All-America, CNNSI com
- Named one of 17 nominees for the FWAA Most Courageous Award (along with teammate Lynn McGruder)

ABOUT CLAYTON

- Currently ranks 13th in the nation in yards per game.
- Leads the Sooner receiving corps in receptions, receiving yards, yards per catch and touchdowns.
- Explosive receiver on the field as indicated by 332 of his 881 total yards coming after the catch.
- Has recorded a school record seven career 100-yard receiving games, including four this season.
- Established an OU single-game record with a career-high 190 receiving yards on eight catches against Texas this season.

Trey DiCarlo

Groza Award Watch List



ABOUT DICARLO

- Ranks fourth in the nation in scoring and ninth in the nation in field goals.
- At 94.4 percent, only one other kicker in the nation (with a minimum of 17 attempts) has a higher success rate.
- Has made 17-of-18 field goals and has 28 touchbacks on kickoffs already this season.
- Connected on his last 12-straight field goal opportunities and 24 of his last 26.
- Is a perfect 7-for-7 from beyond 40 yards this season.
- Has made 47-of-49 extra points this season.
- Has recorded 12 multiple field goal games in his career, including six this season.
- Tied for fifth place on the OU career field goals list and third on the single-season list.
- Equalled his career long field goal with a 46-yarders in the 2003 opener against North Texas.
- Set OU freshman record for field goals made in a season and a game last year.
- Racked up 106 points for the 2002 season which marked the second best total in school history and tops by a freshman.
- SBC Big 12 Co-Special Teams Player of the Week last year after tying a school record with four field goals against Texas A&M.

Brandon Everage

Thorpe/Nagurski Award Watch List



2003 HONORS

• No. 34 player in the nation, *Bruce Feldman's Midseason Top 100 on ESPN.com*

PRESEASON HONORS

- · First team All-American, Athlon Sports
- First team All-American, CNNSI.com
- · Second team All-American, Lindy's
- All-America Watch List, CollegeFoootballNews.com
- First team All-Big 12, Athlon Sports
- First team All-Big 12, Lindy's
- First team All-Big 12, Athlon Sports
- · No. 2 safety in the nation, Lindy's
- No. 29 player in the Big 12, CollegeFootballNews.com
- No. 5 defensive back in the Big 12, CollegeFoootballNews.com

ABOUT EVERAGE

- A physical player who is considered one of the top patrollers of the defensive backfield in college football.
- A semifinalist for the Jim Thorpe Award in 2002.
- Twice named a recipient of the SBC Big 12 Defensive Player of the Week.
- Intercepted six passes last year which tied him for the team lead.
- Making a climb up the Oklahoma career charts: No. 4 in tackles by a defensive back and No. 7 in pass deflections.

Tommie Harris

Walter Camp/Lombardi/Nagurski/ Outland Trophy Watch List



2003 HONORS

- · Lombardi Award semifinalist
- No. 10 player in the nation, Bruce Feldman's
- Midseason All-America, CNNSI.com
- No. 10 player in the nation, *Bruce Feldman's Midseason Top 100 on ESPN.com*

PRESEASON HONORS


- First team All-American, Athlon Sports, Lindy's, CollegeFootballNews.com, CBSSportsline.com
 CNNSI.com
- Big 12 Defensive Player of the Year, ESPN.com, CollegeFootballNews.com
- First team All-Big 12, Athlon Sports, CollegeFootballNews.com & Lindy's
- No. 17 player in the nation, CollegeFootballNews.com
- No. 1 defensive tackle in the nation, Lindy's
- No. 2 defensive lineman in the nation, CollegeFootballNews.com
- No. 4 player in the Big 12, CollegeFootballNews.com
- No. 1 defensive lineman in the Big 12, CollegeFootballNews.com
- · Best Pass Rusher in the Big 12, Lindy's
- Projected Outland Trophy Winner, CBSSportsline.com
- No. 2 candidate for the Outland Trophy, Lindy's

ABOUT HARRIS

- Returned a fumble 14 yards against UCLA this season.
- A finalist for the Bednarik and Lombardi Awards last year.

Jonathan Jackson

Hendricks Award Watch List



2003 HONORS

• No. 89 player in the nation, *Bruce Feldman's Midseason Top 100 on ESPN.com*

PRESEASON HONORS

- First team All-Big 12, CollegeFootballNews.com
- · First team All-Big 12, Lindy's
- · Second team All-Big 12, Athlon Sports
- No. 14 defensive end in the nation, Lindy's
- No. 25 defensive lineman in the nation, CollegeFootballNews.com
- No. 23 player in the Big 12, CollegeFootballNews.com
- No. 3 defensive lineman in the Big 12, CollegeFootballNews.com

ABOUT JACKSON

- · Leads the team with 22 quarterback hurries.
- Enjoyed one of his best days on the field against Texas this season. Recorded six tackles, two passes broken up and two tackles for loss, including one sack. Also returned his first career interception 21 yards for his first career touchdown against the Longhorns.
- OU's most experienced defensive end with 20 career starts.
- Led the 2002 squad with 18 quarterback hurries and leads the team again this year with
- Capped off last season with one of his best performances in the Rose Bowl by recording five tackles, three tackles for loss, two sacks and one forced fumble.

Teddy Lehman

Walter Camp/Butkus/Lombardi/ Nagurski Award Watch List



2003 HONORS

- · Lombardi Award semifinalist
- No. 21 player in the nation, *Bruce Feldman's Midseason Top 100 on ESPN.com*
- SBC Big 12 Conference Defensive Player of the Week (Sept. 20)

PRESEASON HONORS

- First team All-American, Athlon Sports
- · First team All-American, Lindy's
- Honorable mention All-American,
- CollegeFootballNews.comBig 12 Defensive Player of the Year, Lindy's
- First team All-Big 12, Athlon Sports
- · First team All-Big 12,

CollegeFootballNews.com

- · First team All-Big 12, Lindy's
- No. 55 player in the nation,

CollegeFootballNews.com

- No. 1 outside linebacker in the nation, Lindy's
- No. 10 player in the Big 12, CollegeFootballNews.com
- No. 2 linebacker in the Big 12, CollegeFootballNews.com
- No. 1 candidate for the Butkus Award, Lindy's
- No. 2 candidate for the Nagurski Award, Lindy's
- No. 2 candidate for the Lombardi Award, *Lindy's*

ABOUT LEHMAN

- · Leads the team in tackles.
- · A 2002 Butkus Award finalist.
- Named the Chevrolet National Defensive Player of the Year last season.
- Ranks in the top 10 of four OU career defensive categories.

Antonio Perkins

AII-American Candidate



2003 HONORS

- · Midseason All-America, CNNSI.com
- · Midseason All-America,

 ${\it College Football News. com}$

- No. 40 player in the nation, *Bruce Feldman's Midseason Top 100 on ESPN.com*
- · National Player of the Week, Sporting News
- Two-time SBC Big 12 Special Teams Player of the Week

PRESEASON HONORS


• Honorable mention All-American (punt returner), *CollegeFootballNews.com*

ABOUT PERKINS

- Set a NCAA record with three punt returns for touchdowns and punt return yardage in a game with 277 against UCLA.
- His six career punt returns for touchdowns leaves him one shy of the NCAA career record.
- Ranks seventh in the nation in punt return average yardage.
- Trails only former Sooner Jarrail Jackson for the school's career punt return yardage record.

Derrick Strait

Thorpe/Nagurski Award Watch List



2003 HONORS

- First team Midseason All-America, CollegeFootballNews.com
- First team Midseason All-America, CNNSI.com
- No. 31 player in the country, *Bruce Feldman's Midseason Top 100 on ESPN.com*
- Best Defensive Player in the Big 12 of the Midseason, *CollegeFootballNews.com*
- No. 6 ranked player in the Big 12 (midseason), CollegeFootballNews.com
- Two-time SBC Big 12 Defensive Player of the Week

PRESEASON HONORS


- · First team All-American, Lindy's
- Third team All-American, Athlon Sports
- First team All-Big 12, Athlon Sports, CollegeFootballNews.com & Lindy's
- No. 33 player in the nation, CollegeFootballNews.com
- · No. 3 cornerback in the nation, Lindy's
- No 6 player in the Big 12, CollegeFootballNews.com
- No. 1 defensive back in the Big 12, CollegeFootballNews.com
- Best Cover Corner in the Big 12, Lindy's
- · No. 4 candidate for the Thorpe Award, Lindy's

ABOUT STRAIT

- Earned his latest conference player of the week honors for his standout performance against Texas. Made a career high 11 stops, recovered two fumbles, intercepted a pass and broke up three passes.
- A Thorpe Award semifinalist and consensus first team All-Big 12 selection in 2002.

Jason White

All-America Candidate



2003 HONORS

- First team Midseason All-America, CNNSI.com
- Player of the First Half, CNNSI.com
- No. 13 player in the country, *Bruce Feldman's Midseason Top 100 on ESPN.com*
- No. 9 ranked player in the Big 12 (midseason), CollegeFootballNews.com

ABOUT WHITE

- Leads the Sooner offense which currently ranks first in the nation in scoring, 14th in passing offense and 15th in total offense.
- Rates among the nation's passing leaders in several categories including efficiency (No. 2), touchdown passes (No. 3), completion percentage (No. 11), points responsible for (No. 5) and yards per attempt (No. 6).
- Has at least one completion of 45 yards in every game this season.
- Tossed a career-long 66-yard touchdown strike last weekend against No. 14 Oklahoma State.
- Averaging just one interception per 46.0 passing attempts.
- Ranks fifth on OU's career passing list.
- Returning to the starting unit this year after suffering back-to-back knee injuries in 2001 and 2002.

What They're Saying About The Sooners ...

On Jammal Brown:

- "A great all-around blocker and one of the Big XII's better tackles, Brown is the key player on a young, and very good line."
 - CollegeFootballNews.com

On Tommie Harris:

- "Stats never do him justice. Scouts say just watch the film of all the havoc he causes."
 - Bruce Feldman, ESPN.com
- "Tommie Harris is going to win whatever defensive trophy there is."
 - Kirk Herbstreit, ESPN

On Derrick Strait:

- "Strait has taken his game up to another level establishing himself as the best cornerback in the country."
 - CollegeFootballNews.com
- "Derrick Strait may be one of the best defensive backs in the nation that nobody knows about."
 - Kirk Herbstreit, ESPN

On Jason White:

- "Jason White has got to be on the Heisman list. All he does is throw touchdown passes and his team wins."
 - Lee Corso, ESPN
- "Oklahoma's defense receives most of the hype, but White helps make the Sooners the most complete team in the nation with his precise passes."
 - Darryl Richards, FOXSports.com
- "He was pinpoint on today ... He's turned into a pocket passer and he does what he has to do to make his team win."
- Texas DB Nathan Vasher following OU's 65-13 win over UT

							Overall	Conference		
Da	te			Opponent		Score	Record	Record	Time	Attend
Αι	g 30,	2003		NORTH TEXAS	W	37-3	1- 0- 0	0- 0- 0	3:13	83073
Se	p 6,	2003	at	ALABAMA	W	20-13	2- 0- 0	0- 0- 0	3:27	83818
Se	p 13,	2003		FRESNO STATE	W	52-28	3- 0- 0	0- 0- 0	3:21	83091
Se	p 20,	2003		UCLA	W	59-24	4- 0- 0	0- 0- 0	3:40	83317
* 00	t 04,	2003	at	Iowa State	W	53-7	5- 0- 0	1- 0- 0	3:10	49670
* 00	t 11,	2003	vs	#11 Texas	W	65-13	6- 0- 0	2- 0- 0	3:33	75587
* 00	t 18,	2003		MISSOURI	W	34-13	7- 0- 0	3- 0- 0	3:16	83327
* 00	t 25,	2003	at	COLORADO	W	34-20	8- 0- 0	4- 0- 0	3:00 hrs	54215
* No	v 01,	2003		OKLAHOMA STATE	W	52-9	9- 0- 0	5- 0- 0	3:25	84027

^{*} indicates conference game

2003 University of Oklahoma Football Oklahoma Sooners Combined Team Statistics (as of Nov 02, 2003) All games

RECORD:		OVERALL	HOME AWAY	
	MES	(9-0-0)	(5-0-0) (3-0-	, , ,
CONFERE	ENCE	(5-0-0)	(2-0-0) (2-0-	0) (1-0-0)
NON-CON	NFERENCE	(4-0-0)	(3-0-0) (1-0-	0) (0-0-0)
DATE	OPPONENT W/	L SCORE ATTEND	TEAM STATISTICS	OU OPP
Aug 30, 2003 Sep 6, 2003 at	NORTH TEXAS W ALABAMA W	37-3 83073 20-13 83818	FIRST DOWNS	212 125 82 52
-	FRESNO STATE W	52-28 83091	Passing	112 67
•	UCLA W	59-24 83317	Penalty	18 6
*Oct 04, 2003 at	Iowa State W	53-7 49670	RUSHING YARDAGE	1443 908
*Oct 11, 2003 vs		65-13 75587	Yards gained rushing	1605 1269
· · · · · · · · · · · · · · · · · · ·	MISSOURI W	34-13 83327	Yards lost rushing	162 361
*Oct 25, 2003 at		34-20 54215	Rushing Attempts	355 290
*Nov 01, 2003 * denotes confere	OKLAHOMA STATE W	52-9 84027	Average Per Rush Average Per Game	4.1 3.1 160.3 100.9
denotes contere	since game		TDs Rushing	14 7
RUSHING G	GP Att Gain Loss Net Avg	TD Long Avg/G	PASSING YARDAGE	2682 1300
			Att-Comp-Int	294-194-7 280-143-14
Works, Renaldo	9 132 722 24 698 5.3		Average Per Pass	9.1 4.6
Jones, Kejuan	9 132 550 19 531 4.0		Average Per Catch	13.8 9.1
Hickson, Donta	8 50 180 28 152 3.0 6 13 98 10 88 6.8		Average Per Game TDs Passing	298.0 144.4 30 6
Thompson, Paul Clayton, Mark	9 2 10 0 10 5.0		TOTAL OFFENSE	4125 2208
Jones, Brandon	9 1 0 0 0 0.0		Total Plays	649 570
TEAM	6 4 0 5 -5 -1.2	0 0 -0.8	Average Per Play	6.4 3.9
White, Jason	9 21 45 76 -31 -1.5	1 10 -3.4	Average Per Game	458.3 245.3
Total	9 355 1605 162 1443 4.1		KICK RETURNS: #-YARDS	18-381 41-802
Opponents	9 290 1269 361 908 3.1	. 7 59 100 . 9	PUNT RETURNS: #-YARDS	35-531 14-64
PASSING G	P Effic Att-Cmp-Int Pct	: Yds TD Lng Avg/G	INT RETURNS: #-YARDS FUMBLES-LOST	14-87 7-207 12-4 20-9
		. Ids ID big Avg/G	PENALTIES-YARDS	56-448 59-516
White, Jason	9 168.33 276-179-6 64.9	2482 27 66 275.8	PUNTS-AVG	36-39.8 61-41.9
Thompson, Paul	6 194.52 16-13-1 81.2	161 2 55 26.8	TIME OF POSSESSION/GAME	32:52 27:08
	9 284.80 1-1-0 100.0		3RD-DOWN CONVERSIONS	56/127 36/134
Bradley, Mark	7 572.80 1-1-0 100.0		4TH-DOWN CONVERSIONS	9/15 6/17
Total Opponents		2682 30 66 298.0 1300 6 42 144.4	INTERCEPTIONS No. Yds	Avg TD Long
RECEIVING G	P No. Yds Avg TD Long	Avg/G	Pool, Brodney 4 2 Perkins, Antoni 2 0	0.5 0 2 0.0 0 0
Clayton, Mark	9 50 881 17.6 9 59	97.9	Strait, Derrick 2 30	15.0 0 30
Jones, Brandon	9 36 538 14.9 6 66	59.8	Nicholson, Dont 2 0	0.0 0 0
Rankins, Jejuan		36.1	Bassey, Eric 1 34	34.0 1 34
Peoples, Will		24.4	Jackson, Jonath 1 21	21.0 1 21
Jones, Kejuan		10.7	Lehman, Teddy 1 0	0.0 0 0 0.0 0 0
Wilson, Travis Works, Renaldo	8 12 143 11.9 2 23 9 12 94 7.8 0 17	17.9 10.4	McCoy, Matt 1 0 Total 14 87	0.0 0 0 6.2 2 34
Runnels, J.D.	9 9 48 5.3 2 17	5.3	Opponents 7 207	29.6 2 77
Bradley, Mark	7 7 145 20.7 2 44	20.7		
Donley, Lance	8 7 72 10.3 2 22	9.0	PUNTING No. Yds	Avg Long TB FC I20 Blkd
Moses, James	8 5 62 12.4 0 28	7.8		
Hickson, Donta	8 3 76 25.3 0 55 8 1 22 22.0 0 22		Ferguson, Blake 32 1388 TEAM 4 43	43.4 59 7 3 8 0
Thompson, Micha Townsend, Dan	8 1 22 22.0 0 22 7 1 9 9.0 0 9	2.8 1.3	TEAM 4 43 Total 36 1431	10.8 23 0 0 0 4 39.8 59 7 3 8 4
•		298.0	Opponents 61 2553	
Opponents		144.4		
			PUNT RETURNS No. Yds	Avg TD Long
	FGM-FGA Pct 01-19 20-29 30-	_		
				15.2 4 84 15.2 4 84
Dicario, frey	17-10 94.4 1-1 4-4 5-	0-0 40 0	Opponents 14 64	4.6 0 20
SCORING	PATs TD FGs Kick Rush Rcv Pas	•	KICK RETURNS No. Yds	Avg TD Long
DiCarlo, Trey	0 17-18 47-49 0-0 0 0-	0 0 0 98	Rankins, Jejuan 7 110	15.7 0 28
Clayton, Mark	9 0-0 0-0 0-0 0 0-		Perkins, Antoni 7 108	15.4 0 30
Works, Renaldo	8 0-0 0-0 0-0 0 0-		- -	44.7 1 100
Jones, Brandon Rankins, Jejuan	6 0-0 0-0 0-0 0 0- 5 0-0 0-0 0-0 0 0-		Clayton, Mark 1 29 Total 18 381	29.0 0 29 21.2 1 100
Perkins, Antoni	4 0-0 0-0 0-0 0 0-			19.6 1 91
Bradley, Mark	3 0-0 0-0 0-0 0 0-		: ::::::::::::::::::::::::::::::::::	-
Jones, Kejuan	3 0-0 0-0 0-0 0 0-		ALL PURPOSE G Rush R	ec PR KOR IR Tot Avg/G
Runnels, J.D.	2 0-0 0-0 0-0 0 0-			
Donley, Lance	2 0-0 0-0 0-0 0 0-		Clayton, Mark 9 10 8	
Peoples, Will	2 0-0 0-0 0-0 0 0-		•	94 0 0 0 792 88.0
Wilson, Travis Jackson, Jonath	2 0-0 0-0 0-0 0 0- 1 0-0 0-0 0-0 0 0-		Perkins, Antoni 9 0 Jones, Kejuan 9 531	0 531 108 0 639 71.0 96 0 0 0 627 69.7
Bassey, Eric	1 0-0 0-0 0-0 0 0-			38 0 0 0 627 69.7 38 0 0 0 538 59.8
Hickson, Donta	1 0-0 0-0 0-0 0 0-		Total 9 1443 26	
Thompson, Paul	1 0-0 0-0 0-0 0 0-		Opponents 9 908 13	
White, Jason	1 0-0 0-0 0-0 0 0-			_
McCoy, Matt	0 0-0 0-0 1-1 0 0-		_	ush Pass Total Avg/G
Total	51 17-18 47-49 1-1 0 0-	1 0 0 406		

2003 University of Oklahoma Football Oklahoma Sooners Overall Team Statistics (as of Nov 02, 2003) All games

TEAM STATISTICS	OU	OPP
SCORING	406	130
Points Per Game	45.1	14.4
FIRST DOWNS	212	125
Rushing	82	52
Passing	112	67
Penalty	18	6
RUSHING YARDAGE	1443	908
Yards gained rushing	1605	1269
Yards lost rushing	162	361
Rushing Attempts	355	290
Average Per Rush	4.1	3.1
Average Per Game	160.3	100.9
TDs Rushing	14	7
PASSING YARDAGE	2682	1300
Att-Comp-Int	294-194-7	280-143-14
Average Per Pass	9.1	4.6
Average Per Catch	13.8	9.1
Average Per Game	298.0	144.4
TDs Passing	30	6
TOTAL OFFENSE	4125	2208
Total Plays	649	570
Average Per Play	6.4	3.9
Average Per Game	458.3	245.3
KICK RETURNS: #-YARDS	18-381	41-802
PUNT RETURNS: #-YARDS	35-531	14-64
INT RETURNS: #-YARDS	14-87	7-207
KICK RETURN AVERAGE	21.2 15.2	19.6 4.6
PUNT RETURN AVERAGEINT RETURN AVERAGE	6.2	29.6
FUMBLES-LOST	12-4	20-9
PENALTIES-YARDS	56-448	59 - 516
Average Per Game	49.8	57.3
PUNTS-YARDS	36-1431	61-2553
Average Per Punt	39.8	41.9
Net punt average	38.0	33.1
TIME OF POSSESSION/GAME	32:52	
3RD-DOWN CONVERSIONS	56/127	
3rd-Down Pct	44%	
4TH-DOWN CONVERSIONS	9/15	
4th-Down Pct	60%	35%
SACKS BY-YARDS	35-228	11-71
MISC YARDS	26	0
TOUCHDOWNS SCORED	51	16
FIELD GOALS-ATTEMPTS	17-18	7-8
PAT-ATTEMPTS	47-49	13-16
ATTENDANCE	416835	187703
Games/Avg Per Game	5/83367	3/62568
SCORE BY QUARTERS 1st 2nd	3rd 4th	Total
Oklahoma Sooners 87 146		406
Opponents 27 19	34 50 -	130

2003 University of Oklahoma Football Oklahoma Sooners Overall Individual Statistics (as of Nov 02, 2003) All games

RUSHING				Loss		_		Long		1/G	;	PUNT RETURN			Yds			Long
Works, Renaldo		132			 698			54		1.6		Perkins, An		35		15.2		84
Jones, Kejuan	9							18		0.0		Total		35	531			84
Hickson, Donta	8	50			152			22				Opponents		14	64	4.6		20
Thompson, Paul	6	13			88			50									-	
Clayton, Mark	9	2			10			7		.1		INTERCEPTION	NS N	٥.	Yds	Ava	TD	Long
Jones, Brandon	9	1			0			0		.0						_		
TEAM	6	4	0	5	-5			0				Pool, Brodn	∍у	4	2	0.5	0	2
White, Jason	9	21	45	76	-31	-1.5	1	10	-3	3.4	Ŀ	Nicholson,	Oont	2	0	0.0	0	0
Total	9	355	1605	162	1443	4.1	. 14	54	160	.3	3	Strait, Der	rick	2	30	15.0	0	30
Opponents	9	290	1269	361	908	3.1	. 7	59	100	.9)	Perkins, An	coni	2	0	0.0	0	0
												Lehman, Ted	ly	1	0	0.0	0	0
PASSING	GP	Ef	fic A	tt-Cmr	-Int	Pct	Yds	TD	Lng	J A	vg/G	Jackson, Jos	nath	1	21	21.0	1	21
												Bassey, Eric	2	1	34	34.0	1	34
White, Jason	9	168	.33	276-17	79-6	64.9	2482	2 27	66	5 2	75.8	McCoy, Matt		1	0	0.0	0	0
Thompson, Paul	6	194	.52	16-13	3-1	81.2	163	L 2	55	5	26.8	Total		14	87	6.2	2	34
Ferguson, Blake	9	284	.80	1-1-	-0	100.0	22	2 0	22	2	2.4	Opponents		7	207	29.6	2	77
Bradley, Mark	7	572	.80	1-1-	-0	100.0	13	7 1	17	,	2.4							
Total	9	171	.53	294-19	94-7	66.0	2682	2 30	66	2	98.0	KICK RETURN	s n	o.	Yds	Avg	TD	Long
Opponents	9	87	.14 2	80-143	3-14	51.1	1300) 6	42	2 1	44.4							
												Perkins, An	toni	7	108	15.4	0	30
RECEIVING	GΡ	No.	Yds	Avg	TD	Long	Avg/0	3				Rankins, Je	juan	7	110	15.7	0	28
								-				Bradley, Ma	ck	3	134	44.7	1	100
Clayton, Mark	9	50	881	17.6	5 9	59	97.9	9				Clayton, Ma	ck	1	29	29.0	0	29
Jones, Brandon	9	36	538	14.9	9 6	66	59.8	3				Total		18	381	21.2	1	100
Rankins, Jejuan	. 9	25	325	13.0) 5	35	36.3	L				Opponents	• • • •	41	802	19.6	1	91
Peoples, Will	7	13	171	13.2	2 2	45	24.4	1										
Jones, Kejuan	9	13	96	7.4	ŧ 0	21	10.	7				FUMBLE RETU	RNS N	o.	Yds	Avg	TD	Long
Wilson, Travis	8	12	143	11.9	2	23	17.9	•										
Works, Renaldo	9	12	94	7.8	3 0	17	10.4	ł				Nicholson,	Oont	1	11	11.0	0	11
Runnels, J.D.	9	9	48	5.3	3 2	17	5.3	3				Harris, Tom	nie	1	14	14.0	0	14
Bradley, Mark	7	7	145	20.7	7 2	44	20.	7				Strait, Der	rick	1	1	1.0	0	1
Donley, Lance	8	7	72	10.3	3 2	22	9.0)				Total	• • • •	3	26	8.7	0	14
Moses, James	8	5	62	12.4	1 0	28	7.8	3				Opponents	• • • •	0	0	0.0	0	0
Hickson, Donta	8	3	76	25.3	3 0	55	9.	5										
Thompson, Micha	. 8	1	22	22.0	0	22	2.8	3										
Townsend, Dan	7	1	9	9.0	0	9	1.3	3										
Total	9	194	2682	13.8	3 30	66	298.0)										
Opponents																		

2003 University of Oklahoma Football Oklahoma Sooners Overall Individual Statistics (as of Nov 02, 2003) All games

	PATs										
SCORING	TD		Kick						Points		
DiCarlo, Trey	0	17-18	47-49	0-0	0	0-0	0	0	98		
Clayton, Mark	9	0-0	0-0	0-0	0	0-0	0	0	54		
Works, Renaldo	8	0-0	0-0	0-0	0	0-0	0	0	48		
Jones, Brandon	6	0-0	0-0	0-0	0	0-0	0	0	36		
Rankins, Jejuan	5	0-0	0-0	0-0	0	0-0	0	0	30		
Perkins, Antoni	4	0-0	0-0	0-0	0	0-0	0	0	24		
Bradley, Mark	3	0-0	0-0	0-0	0	0-0	0	0	18		
Jones, Kejuan	3	0-0	0-0	0-0	0	0-0	0	0	18		
Donley, Lance	2	0-0	0-0	0-0	0	0-0	0	0	12		
Runnels, J.D.	2	0-0	0-0	0-0	0	0-0	0	0	12		
Peoples, Will	2	0-0	0-0	0-0	0	0-0	0	0	12		
Wilson, Travis	2	0-0	0-0	0-0	0	0-0	0	0	12		
Thompson, Paul	1	0-0	0-0	0-0	0	0-0	0	0	6		
White, Jason	1	0-0	0-0	0-0	0	0-1	0	0	6		
Hickson, Donta	1	0-0	0-0	0-0	0	0-0	0	0	6		
Jackson, Jonath	1	0-0	0-0	0-0	0	0-0	0	0	6		
Bassey, Eric	1	0-0	0-0	0-0	0	0-0	0	0	6		
McCoy, Matt	0	0-0	0-0	1-1	0	0-0	0	0	2		
Total	51	17-18	47-49	1-1	0	0-1	0	0	406		
Opponents	16	7-8	13-16	0-0	0	0-0	0	0	130		

TOTAL OFFENSE		Plays	Rush	Pass	Total	Avg/G
White, Jason	9	297	-31	2482	2451	272.3
Works, Renaldo	9	132	698	0	698	77.6
Jones, Kejuan	9	132	531	0	531	59.0
Thompson, Paul	6	29	88	161	249	41.5
Hickson, Donta	8	50	152	0	152	19.0
Ferguson, Blake	9	1	0	22	22	2.4
Bradley, Mark	7	1	0	17	17	2.4
Clayton, Mark	9	2	10	0	10	1.1
TEAM	6	4	-5	0	-5	-0.8
Total	9	649	1443	2682	4125	458.3
Opponents	9	570	908	1300	2208	245.3

FIELD GOALS	FGM-FGA	Pct	01-19	20-29	30-39	40-49	50-99	Lg	Blk
DiCarlo, Trey	17-18	94.4	1-1	4-4	5-6	7-7	0-0	46	0
FG SEQUENCE	Oklahoma Sooners			ers	OPPONENTS				

DiCarlo, Trey	17-18 94.4 1-1 4-4	5-6 7-7 0-0 46
FG SEQUENCE	Oklahoma Sooners	OPPONENTS
North Texas	(37),(40),(46)	(34)
ALABAMA	(34),(40),31	(44),(36)
Fresno State	(41)	39
UCLA	(41)	(48)
Iowa State	(32),(22)	-
Texas	(42),(24),(36)	-
Missouri	(19),(30)	(26),(25)
COLORADO	(42),(20)	-
Oklahoma State	(28)	(31)

Numbers in (parentheses) indicate field goal was made.

PUNTING	No.	Yds	Avg	Long	TB	FC	I20	Blkd
Ferguson, Blake	32	1388	43.4	 59	 7	3	8	0
TEAM			10.8					4
Total	36	1431	39.8	59	7	3	8	4
Opponents	61	2553	41.9	60	0	7	14	0

2003 University of Oklahoma Football Oklahoma Sooners Overall Individual Statistics (as of Nov 02, 2003) All games

ALL PURPOSE		Rush	Rec	PR	KOR	IR	Tot	Avg/G
Clayton, Mark		10	 881	0	29	0		102.2
- 1				-				
Works, Renaldo				0	0	0	792	88.0
Perkins, Antoni			-	531	108	0	639	
Jones, Kejuan	9	531	96	0	0	0	627	69.7
Jones, Brandon	9	0	538	0	0	0	538	59.8
Rankins, Jejuan	9	0	325	0	110	0	435	48.3
Bradley, Mark	7	0	145	0	134	0	279	39.9
Hickson, Donta	8	152	76	0	0	0	228	28.5
Peoples, Will	7	0	171	0	0	0	171	24.4
Wilson, Travis	8	0	143	0	0	0	143	17.9
Thompson, Paul	6	88	0	0	0	0	88	14.7
Donley, Lance	8	0	72	0	0	0	72	9.0
Moses, James	8	0	62	0	0	0	62	7.8
Runnels, J.D.	9	0	48	0	0	0	48	5.3
Bassey, Eric	9	0	0	0	0	34	34	3.8
Strait, Derrick	8	0	0	0	0	30	30	3.8
Thompson, Micha	8	0	22	0	0	0	22	2.8
Jackson, Jonath	9	0	0	0	0	21	21	2.3
Townsend, Dan	7	0	9	0	0	0	9	1.3
Pool, Brodney	9	0	0	0	0	2	2	0.2
TEAM	6	-5	0	0	0	0	-5	-0.8
White, Jason	9	-31	0	0	0	0	-31	-3.4
Total	9	1443	2682	531	381	87	5124	569.3
Opponents	9	908	1300	64	802	207	3281	364.6

2003 University of Oklahoma Football Oklahoma Sooners Overall Defensive Statistics (as of Nov 03, 2003) All games

			1	ackles-		-Sacks-	Pass	s Def-		-Fumble	s-	Blkd	
DEFENSIVE LEADERS	GP			Total	TFL/Yds		Int-Yds						Saf
11 Lehman, Teddy	9	42	37	79	11-31	1-4	1-0	4	4	•	1	•	•
8 Nicholson, Dont	9	34	24	58	7-38	5-36	2-0	2	1	1-11	2	•	•
2 Strait, Derrick	8	32	16	48	3-12	• .	2-30	8	1	3-1	1	•	•
7 Everage, Brando	8	34	12	46	3-4	1-1	•	1	1	•	•	•	•
23 Pool, Brodney	9	21	20	41	4-9	•	4-2	4	1	•	1	1	•
28 Perkins, Antoni	9	28	8	36	3-6	•	2-0	3	•	•	•	•	•
49 Jackson, Jonath	9	16	19	35	7-28	5-25	1-21	4	22	1-0	3	•	•
15 Chambers, Wayne	5	19	16	35	7-19	1-8	•	•	1	•	1	•	•
94 Dvoracek, Dusty	9	15	16	31	13-51	7-41	•	1	13	•	•	•	•
48 Allen, Gayron	8	15	11	26	5-23	2-9	•	2	•	•	•	•	•
80 Cody, Dan	8	17	9	26	14-84	8-57	•	•	16	•	2	•	•
97 Harris, Tommie	9	9	15	24	7-27	3-13	•	•	16	1-14	1	•	•
92 Birdine, Larry	9	13	8	21	8-27	4-22	•	•	10	•	•	•	•
10 Mitchell, Lance	3	13	4	17	2-2	•	•	•	3	•	•	•	•
96 McGruder, Lynn	8	6	8	14	2-8	1-7	•	•	2	•	1	•	•
34 McCoy, Matt	8	4	9	13	•	•	1-0	•	•	•	•	•	•
93 Klein, Kory	8	6	5	11	3-7	1-0	•	•	5	1-0	•	•	•
13 Bassey, Eric	9	7	3	10	•	•	1-34	•	•	•	1	•	•
36 Dennison, Russe	8	6	4	10	2-2	•	•	•	•	1-0	•	•	•
53 Jackson, Pasha	6	4	5	9	•	•	•	•	•	•	•		
6A Baker, Lewis	6	5	2	7	•	•	•	1	•	•	•		
5 Shelby, Brandon	9	3	3	6	•	•	•	•	2	•	•		
44 Ingram, Clint	6	4	1	5	•	•	•	•	•	•	•		
58 Thibodeaux, Cal	8	2	3	5	1-6	1-6	•	•	4	•	•		
21 Poteat, Jowahn	9	2	3	5	•	•	•	•		1-0	•	•	
9 Clayton, Mark	9	4	1	5	•	•							
6 Carter, Jason	5	5		5	•	•							
1 Bradley, Mark	7	4	1	5	•	•							
4 Wilson, Travis	8	2	1	3	•	•							
19 Thompson, Micha	8	3	•	3	•	•	•	•					
87 Ferguson, Blake	9		1	1	•	•							
38 Runnels, J.D.	9	1	•	1	•	•	•	•					
84 Chester, Chris	4	1	•	1	•	•	•	•					
60 Sims, Wes	7	1	•	1	•	•	•	•					
55 Brown, Jammal	8	1		1	•	•	•						
18 White, Jason	9	1		1	•	•							
99 Sublet, Vershun	1	1		1	•	•							
39 Townsend, Dan	7		1	1		•							
29 Peoples, Will	7	1		1		•							
70 Chaisson, Kelvi	7			•		•			1				
Total	9	382	266	648	102-384	35-228	14-87	30	103	9-26	14	1	
Opponents	9	398	278	676	57-164	11-71	7-207	26	22	4-0	9	5	
			-			<u>-</u>	* *	-	_	-	-	-	

INDIVIDUAL GAME HIGHS

Rushes	22	Jones, Kejuan vs Oklahoma State (Nov 01, 2003)
Yards Rushing	130	Works, Renaldo at COLORADO (Oct 25, 2003)
TD Rushes	2	Works, Renaldo vs Fresno State (Sep 13, 2003)
		Works, Renaldo vs UCLA (Sep 20, 2003)
		Works, Renaldo at Texas (Oct 11, 2003)
		Jones, Kejuan vs Oklahoma State (Nov 01, 2003)
Long Rush	54	Works, Renaldo at Texas (Oct 11, 2003)
Pass attempts	37	White, Jason vs Fresno State (Sep 13, 2003)
Pass completions	26	White, Jason at Iowa State (Oct 04, 2003)
Yards Passing	384	White, Jason at Iowa State (Oct 04, 2003)
TD Passes	5	White, Jason at Iowa State (Oct 04, 2003)
Long Pass	66	White, Jason vs Oklahoma State (Nov 01, 2003)
Receptions	10	Jones, Brandon vs North Texas (Aug 30, 2003)
Yards Receiving	190	Clayton, Mark at Texas (Oct 11, 2003)
TD Receptions	2	Rankins, Jejuan vs North Texas (Aug 30, 2003)
		Clayton, Mark at Iowa State (Oct 04, 2003)
		Clayton, Mark at COLORADO (Oct 25, 2003)
		Jones, Brandon vs Oklahoma State (Nov 01, 2003)
Long Reception	66	Jones, Brandon vs Oklahoma State (Nov 01, 2003)
Field Goals	3	DiCarlo, Trey vs North Texas (Aug 30, 2003)
		DiCarlo, Trey at Texas (Oct 11, 2003)
Long Field Goal	46	DiCarlo, Trey vs North Texas (Aug 30, 2003)
Punts	5	Ferguson, Blake at ALABAMA (Sep 6, 2003)
		Ferguson, Blake vs UCLA (Sep 20, 2003)
		Ferguson, Blake vs Missouri (Oct 18, 2003)
Punting Avg	52.0	Ferguson, Blake at COLORADO (Oct 25, 2003)
Long Punt	59	Ferguson, Blake at ALABAMA (Sep 6, 2003)
		Ferguson, Blake vs Missouri (Oct 18, 2003)
Long Punt Return	84	Perkins, Antoni vs UCLA (Sep 20, 2003)
Long Kickoff Return.	100	Bradley, Mark at Iowa State (Oct 04, 2003)
Tackles	17	Lehman, Teddy vs UCLA (Sep 20, 2003)
Sacks	3.0	Cody, Dan vs Oklahoma State (Nov 01, 2003)
Tackles For Loss	4.0	Cody, Dan vs Oklahoma State (Nov 01, 2003)
Interceptions	2	Pool, Brodney at Iowa State (Oct 04, 2003)

TEAM GAME HIGHS

Rushes	50	vs	Oklahoma State (Nov 01, 2003)
Yards Rushing	221	vs	Oklahoma State (Nov 01, 2003)
Yards Per Rush	4.9	at	Iowa State (Oct 04, 2003)
TD Rushes	3	vs	Fresno State (Sep 13, 2003)
		at	Texas (Oct 11, 2003)
		vs	Oklahoma State (Nov 01, 2003)
Pass attempts	41	vs	North Texas (Aug 30, 2003)
Pass completions	29	at	Iowa State (Oct 04, 2003)
Yards Passing	414	at	Iowa State (Oct 04, 2003)
Yards Per Pass	15.1	at	Texas (Oct 11, 2003)
TD Passes	5	at	Iowa State (Oct 04, 2003)
Total Plays	86	vs	Fresno State (Sep 13, 2003)
Total Offense	613	at	Iowa State (Oct 04, 2003)
Yards Per Play	7.8	at	Texas (Oct 11, 2003)
Points	65	at	Texas (Oct 11, 2003)
Sacks By	7	at	COLORADO (Oct 25, 2003)
First Downs	35	at	Iowa State (Oct 04, 2003)
Penalties	9	vs	Fresno State (Sep 13, 2003)
		at	Texas (Oct 11, 2003)
Penalty Yards	79	vs	Fresno State (Sep 13, 2003)
Turnovers	3	at	COLORADO (Oct 25, 2003)
Interceptions By	3	at	Texas (Oct 11, 2003)

OPPONENT INDIVIDUAL GAME HIGHS

Rushes	22	Bell, Tatum, vs Oklahoma State (Nov 01, 2003)
Yards Rushing	127	Young, Vince, at Texas (Oct 11, 2003)
TD Rushes	1	Wright, Dwayne, vs Fresno State (Sep 13, 2003)
		Sumlin, Bryson, vs Fresno State (Sep 13, 2003)
		Drew, Maurice, vs UCLA (Sep 20, 2003)
		White, Manuel, vs UCLA (Sep 20, 2003)
		Young, Vince, at Texas (Oct 11, 2003)
		Benson, Cedric, at Texas (Oct 11, 2003)
		Smith, Brad, vs Missouri (Oct 18, 2003)
Long Rush	59	Young, Vince, at Texas (Oct 11, 2003)
Pass attempts	42	Brodie Croyle, at ALABAMA (Sep 6, 2003)
Pass completions	24	Brodie Croyle, at ALABAMA (Sep 6, 2003)
		Klatt, Joel, at COLORADO (Oct 25, 2003)
Yards Passing	195	Brodie Croyle, at ALABAMA (Sep 6, 2003)
TD Passes	3	Klatt, Joel, at COLORADO (Oct 25, 2003)
Long Pass	42	Brodie Croyle, at ALABAMA (Sep 6, 2003)
Receptions	10	Bragg, Craig, vs UCLA (Sep 20, 2003)
Yards Receiving	89	Williams, Roy, at Texas (Oct 11, 2003)
TD Receptions	1	Triandos Luke, at ALABAMA (Sep 6, 2003)
		Berrian, B, vs Fresno State (Sep 13, 2003)
		Vercher, Roshon, vs Fresno State (Sep 13, 2003)
		Calhoun, Brian, at COLORADO (Oct 25, 2003)
		McCoy, Derek, at COLORADO (Oct 25, 2003)
		Hackett, D.J., at COLORADO (Oct 25, 2003)
Long Reception	42	Dre Fulgham, at ALABAMA (Sep 6, 2003)
Field Goals	2	Brian Bostick, at ALABAMA (Sep 6, 2003)
		Matheny, Mike, vs Missouri (Oct 18, 2003)
Long Field Goal	48	Medlock, Justin, vs UCLA (Sep 20, 2003)
Punts	9	Kluwe, Chris, vs UCLA (Sep 20, 2003)
Punting Avg	48.9	Kluwe, Chris, vs UCLA (Sep 20, 2003)
Long Punt	60	Kluwe, Chris, vs UCLA (Sep 20, 2003)
Long Punt Return	20	Berrian, B, vs Fresno State (Sep 13, 2003)
Long Kickoff Return.	91	Drew, Maurice, vs UCLA (Sep 20, 2003)
Tackles	14	Derrick Pope, at ALABAMA (Sep 6, 2003)
		Chillar, Brando, vs UCLA (Sep 20, 2003)
Sacks	2.0	Ball, Dave, vs UCLA (Sep 20, 2003)
Tackles For Loss	3.0	Booker, Donyell, vs Fresno State (Sep 13, 2003)
Interceptions	1	Buckles, Jonas, vs North Texas (Aug 30, 2003)
		Clark, Matthew, vs UCLA (Sep 20, 2003)
		Havner, Spencer, vs UCLA (Sep 20, 2003)
		Billups, Jamain, at Iowa State (Oct 04, 2003)
		Harrington, Ded, vs Missouri (Oct 18, 2003)
		Williams, Darre, vs Oklahoma State (Nov 01, 2003)
		Smith, Khreem, vs Oklahoma State (Nov 01, 2003)

OPPONENT TEAM GAME HIGHS

Rushes	39	vs UCLA (Sep 20, 2003)
Yards Rushing	171	at Texas (Oct 11, 2003)
Yards Per Rush	5.6	vs Fresno State (Sep 13, 2003)
TD Rushes	2	vs Fresno State (Sep 13, 2003)
		vs UCLA (Sep 20, 2003)
		at Texas (Oct 11, 2003)
Pass attempts	42	at ALABAMA (Sep 6, 2003)
Pass completions	24	at ALABAMA (Sep 6, 2003)
		at COLORADO (Oct 25, 2003)
Yards Passing	195	at ALABAMA (Sep 6, 2003)
Yards Per Pass	5.7	at COLORADO (Oct 25, 2003)
TD Passes	3	at COLORADO (Oct 25, 2003)
Total Plays	74	at ALABAMA (Sep 6, 2003)
Total Offense	327	at Texas (Oct 11, 2003)
Yards Per Play	5.1	at Texas (Oct 11, 2003)
Points	28	vs Fresno State (Sep 13, 2003)
Sacks By	3	at Texas (Oct 11, 2003)
First Downs	19	at ALABAMA (Sep 6, 2003)
Penalties	11	at Texas (Oct 11, 2003)
Penalty Yards	112	at Texas (Oct 11, 2003)
Turnovers	6	at Texas (Oct 11, 2003)
Interceptions By	2	vs UCLA (Sep 20, 2003)
		vs Oklahoma State (Nov 01, 2003)

2003 University of Oklahoma Football Oklahoma Sooners Team Game-by-Game Comparison (as of Nov 02, 2003) All games

		First	RUSHING	PASSING		TOTAL	OFFENSE	Return	Penalty	Turn-
Opponent	Score	Downs	Number-Yards	Attempts-Comp-Int	Yards	Plays	Yards	Yards	Yards	Overs
		/	/	/	/	/	/	/	/	/
NORTH TEXAS	37-3	21/11	32-105 / 35-75	41-28- 1 / 25- 7- 1	286/79	73/60	391/154	85/101	70/34	1/2
ALABAMA	20-13	13/19	27-74 / 32-108	36-22- 0 / 42-24- 2	281/195	63/74	355/303	62/45	20/20	0/2
FRESNO STATE	52-28	32/13	48-212 / 22-123	38-26- 0 / 31-20- 1	344/142	86/53	556/265	40/139	79/80	0/1
UCLA	59-24	17/16	35-111 / 39-127	25-17- 2 / 34-18- 2	243/144	60/73	354/271	339/201	56/46	2/3
Iowa State	53-7	35/10	41-199 / 31-88	39-29- 1 / 26-10- 2	414/146	80/57	613/234	114/203	56/53	1/3
Texas	65-13	25/17	47-189 / 34-171	24-20- 0 / 30-15- 3	363/156	71/64	552/327	102/163	70/112	1/6
MISSOURI	34-13	20/14	35-146 / 35-77	34-20- 1 / 35-16- 1	278/189	69/70	424/266	203/104	40/62	1/1
COLORADO	34-20	24/15	40-186 / 25-40	28-19- 0 / 33-24- 1	248/187	68/58	434/227	41/69	31/51	3/2
OKLAHOMA STATE	52-9	25/10	50-221 / 37-99	29-13- 2 / 24- 9- 1	225/62	79/61	446/161	39/48	26/58	2/3

Note: Game totals are displayed in the format TEAM/OPPONENT for each category

	3rd Down	4th Down	Time of	TOP	Avg	Avg	Avg	Punting
Opponent	Conversions	Conversions	Possession	Margin	Yds/Rush	Yds/Pass	Yds/Play	Number-Avg
	/	/	/		/	/	/	/
NORTH TEXAS	4-14 / 2-14	1-2 / 0-3	31:06/ 28:54	2:12	3.3/2.1	7.0/3.2	5.4/2.6	5-33.2 / 7-42.4
ALABAMA	4-16 / 5-17	1-2 / 2-2	30:30/ 29:30	1:00	2.7/3.4	7.8/4.6	5.6/4.1	6-44.3 / 7-34.9
FRESNO STATE	11-18 / 5-13	2-2 / 0-0	35:58/ 24:02	11:56	4.4/5.6	9.1/4.6	6.5/5.0	4-22.5 / 6-39.8
UCLA	6-14 / 5-17	1-1 / 1-1	29:18/ 30:42	-1:24	3.2/3.3	9.7/4.2	5.9/3.7	5-41.6 / 9-48.9
Iowa State	6-12 / 1-13	0-0 / 0-2	36:54/ 23:06	13:48	4.9/2.8	10.6/5.6	7.7/4.1	4-44.0 / 8-41.5
Texas	8-14 / 4-12	1-2 / 0-2	36:23/ 23:37	12:46	4.0/5.0	15.1/5.2	7.8/5.1	2-41.0 / 4-43.0
MISSOURI	3-14 / 5-19	2-4 / 1-2	29:53/ 30:07	0:14	4.2/2.2	8.2/5.4	6.1/3.8	5-42.8 / 8-41.0
COLORADO	6-12 / 5-13	1-1 / 2-3	32:43/ 27:17	5:26	4.7/1.6	8.9/5.7	6.4/3.9	2-52.0 / 4-41.2
OKLAHOMA STATE	8-13 / 4-16	0-1 / 0-2	33:07/ 26:53	6:14	4.4/2.7	7.8/2.6	5.6/2.6	3-41.7 / 8-42.0

Totals...... 56-127/ 36-134 9-15 / 6-17 295:52/244:08 51:44 4.1/3.1 9.1/4.6 6.4/3.9 36-39.8 / 61-41.9

Note: Game totals are displayed in the format TEAM/OPPONENT for each category