

SOONERFOOTBALL

OKLAHOMA:	SCHEDULE
-----------	-----------------

JIVII TO OTTED OLL	
NORTH TEXAS (FOX)	W, 37-3
at Alabama (ESPN)	W, 20-13
FRESNO STATE (PPV)	W, 52-28
UCLA (ABC)	W, 59-24
at Iowa State (TBS)	W, 53-7
vs. No. 11 Texas (ABC)	W, 65-13
No. 24 MISSOURI (FOX)	W, 34-13
at Colorado (TBS)	W, 34-20
No. 14 OKLA. STATE (ABC)	W, 52-9
TEXAS A&M (ABC)	W, 77-0
BAYLOR	W, 41-3
at Texas Tech (ABC)	2:30 p.m.
Big 12 Championship (at Ka	nsas City)
	NORTH TEXAS (FOX) at Alabama (ESPN) FRESNO STATE (PPV) UCLA (ABC) at lowa State (TBS) vs. No. 11 Texas (ABC) No. 24 MISSOURI (FOX) at Colorado (TBS) No. 14 OKLA. STATE (ABC) TEXAS A&M (ABC) BAYLOR

OKLAHOMA COACH STAFF

Bob Stoops, head coach (F)

Mike Stoops, assoc. head coach/co-def. coor. (F)

Chuck Long, offensive coordinator/QB (P)

Brent Venables, co-defensive coordinator/LB (F)

Cale Gundy, running backs (F)

Jackie Shipp, defensive line (F)

Kevin Sumlin, tight ends (P)

Kevin Wilson, running game coordinator/OL (F)

Bobby Jack Wright, defensive ends (P)

Darrell Wyatt, receivers (F)

Game day location: F -- Field, P -- Press Box

OU ATHLETICS MEDIA RELATIONS

Main football contacts ...

Director of Media Relations	Kenny Mossman
Office phone	405-325-8231
Fax	405-325-7623
E-mail	kmossman@ou.edu
Home phone	405-321-2220
Assistant Director	Danielle Felter
E-mail	dfelter@ou.edu
Assistant Director	Chris Freet
E-mail	cfreet@ou.edu



SOONERSPORTS.COM

12

OKLAHOMA SOONERS (11-0, 7-0) vs. Texas Tech Red Raiders (7-4, 4-3) Nov. 22, 2003 • 2:30 p.m., CT SBC Jones Stadium • Lubbock, Texas

SCENE SETTER

Oklahoma, already assured of a spot in the Dr Pepper Big 12 Championship Game, guns for outright title in the South Division when it travels to Texas Tech. The Sooners secured their spot in the title bout last Saturday with a 41-3 home win over Baylor. Texas is the only team that could still tie OU for the South title, but the Longhorns lose the tiebreaker to Oklahoma by virtue of the teams' head to head meeting (OU won, 65-13). This is the regular season finale for both Oklahoma and Texas Tech, although both teams have games remaining. The Sooners are headed for the previously mentioned Big 12 title showdown, plus both teams are bowl eligible.

CHAMPIONSHIP GAME CREDENTIALS

Media credentials for the Dr Pepper Big 12 Championship Game will be handled by the Big 12 Conference office. Request forms also are available from OU. Only media who have staffed each home contest and at least half of the road games are eligible to apply.

THE POLLS

Oklahoma is the unanimous No. 1 in the AP and ESPN/USA Today Coaches Polls and has been in every poll this season. Texas Tech is unranked.

SERIES HISTORY

Oklahoma leads the series, 8-2, including a 3-1 advantage in Lubbock. The Sooners have won their last three meetings with the Red Raiders, including a 60-15 decision in Norman last season. That conquest gave OU the Big 12 South berth in the Dr Pepper Big 12 Championship Game. Oklahoma also won on its most recent trip to Lubbock, a 30-13 triumph in 2001.

THE COACHES

Oklahoma: Bob Stoops (lowa '83), now in his fifth season with the Sooners, is 54-9 overall. He is 3-1 in bowls, 3-0 in January bowls, 2-0 in BCS games, 33-7 vs. the Big 12, 19-5 vs. the Big 12 South, 14-2 vs. the Big 12 North, 2-0 in the Big 12 Championship game, 21-2 vs. nonconference foes, 30-1 at home, 15-6 on the road, 9-2 on neutral fields, 18-2 against ranked foes and 3-1 vs. Texas Tech.

Texas Tech: Mike Leach (BYU '83) is in his fourth season at Texas Tech with a record of 30-20. He is 0-3 against Oklahoma. Leach was OU's offensive coordinator in 1999, Bob Stoops' first year at the Sooner helm.

ON THE AIR

ABC has the telecast. The announcers are Brent Musburger (play-by-play), Gary Danielson (color) and Jack Arute (sideline). The Sooner Radio Network features Bob Barry, Sr., (play-by-play), Merv Johnson (color) and Mark Rodgers (sideline).

SOONERS RATE HIGH IN NCAA STATISTICS

Passing Efficiency -- Jason White, No. 1 (176.59), Scoring -- Trey DiCarlo, No. 2 (10.90), Field Goals -- Trey DiCarlo, No. 10 (1.7/game), Punt Returns -- Antonio Perkins, No. 13 (13.55), Total Offense -- Jason White, 17 (271.70) Receiving Yards/Game

OU Tops Big 12 Grad Rates

University of Oklahoma has announced that its students athletes achieved a record graduation rate of 74%, leading the Big 12 Conference. The graduation rate was announced as part of a national release by the NCAA. This report, which measures the class that entered in 1996, recognizes OU as one of 15 institutions that will receive a \$20,000 achievement award sponsored by *USA Today*. The OU rate, which showed a 40% hike, experienced the greatest increase in I-A. OU also announced a record rate in football of 65%, which ranks No. 2 in the Big 12 behind Baylor's 75%. Eleven of 17 football players graduated. Four of the six who did not transferred in good academic standing.

TFAM COMPARISON

TEAM COM AN	(IJUIV	
	OU	TTU
Record	11-0	7-4
Scoring Offense	47.6 (1)	44.45 (2)
Scoring Defense	12.1 (3)	33.82 (100)
First Downs	264	365
Opp. First Downs	138	261
Rushing Yards	167.4 (45)	109.45 (101)
Rushing Defense	91.4 (11)	199.55 (103)
Passing Yards	298.8 (12)	495.64 (1)
Passing Defense	130.9 (1)	263.45 (100)
Pass Eff. Defense	84.49 (1)	129.89 (75)
Total Offense	466.2 (10)	605.09 (1)
Total Defense	222.3 (1)	463.00 (110)
Interceptions	15	16
Punt Returns	14.0 (10)	11.72 (24)
Kickoff Returns	23.8 (16)	20.82 (50)
Fumbles Lost	4	12
Turnover Margin	+1.36 (5)	45 (88)
Net Punting	37.45 (32)	35.64 (62)
Penalties	67-533	87-815
Field Goals	19-20	6-10
Number in parentheses represents NCAA rank		

BEST IN MODERN ERA

By victories, here are the top college football programs since WWII ...

granio omoc mini	
Oklahoma	491
Penn State	469
Nebraska	468
Alabama	468
Texas	456
Michigan	453
Ohio State	452
Tennessee	449
Notre Dame	441
USC	428

SOONERS SEEK REGULAR SEASON PERFECTION

Oklahoma is trying to complete the regular season with an unblemished mark (unbeaten and untied) for the 10th time since 1938. The nine previous perfect regular seasons came in 2000, 1987, 1974, 1956, 1955, 1954, 1950, 1949 and 1938. Only one of those, the 2000 team, had a 12-game regular season.

WE WILL PROTECT OUR HOUSE

Oklahoma finished 7-0 at home, a best in school history. The 2003 team became the 29th Sooner club since 1938 to go unbeaten and untied at home, but was the first to do so with a seven-game home slate. OU won its home games this season by an average score of 50-11. The closest home game was a 34-13 win over then-No. 24 Missouri.

PUT ME IN COACH

Jason White ranks as one of the nation's top passers, but has had to do so in limited time. He has finished just three games this season and has sat out a total of one hour, 18 minutes and 50 seconds of game time. That's a full game, a full quarter and nearly four minutes of yet another quarter. He threw just four second-half passes vs. Texas and did not step on the playing surface for the second half vs. Texas A&M. The games White did not close ...

Opponent	Time White was replaced	No. of Series Missed
North Texas	8:57 remaining in the fourth quarter	2
Fresno State	11:22 remaining in the fourth quarter	3
UCLA	6:53 remaining in the fourth quarter	1
Iowa State	11:25 remaining in the fourth quarter	3
Texas	11:30 remaining in the fourth quarter	2
Oklahoma State	8:05 remaining in the fourth quarter	2
Texas A&M	Did not play in the second half	6
Baylor	5:38 remaining in the fourth quarter	1

Here's a look at the nation's top 10 passers by total yards and the amount of plays they've logged this season ...

Player, School	Passing Yards	Plays
B.J. Symons, Texas Tech	5,106	682
Philip Rivers, NC State	3,740	474
Charlie Frye, Akron	3,549	532
Dan Orlovsky, Connecticut	3,485	505
Timmy Chang, Hawaii	3,220	507
Rod Rutherford, Pittsburgh	3,080	431
Ryan Dinwiddie, Boise State	3,054	386
JASON WHITE, OKLAHOMA	<u>3,052</u>	<u>360</u>
Ben Roethlisberger, Miami (O.)	3,049	422
Charlie Whitehurst, Clemson	3,013	479

OKLAHOMA'S MOST RECENT GAME

Oklahoma rolled to a 41-3 victory over Baylor last Saturday in Norman and gave Bob Stoops his 30th home victory in 31 tries ...

- The Sooners jumped to a 24-0 first-quarter lead on the strength of three Jason White touchdown passes and a Trey DiCarlo field goal.
- It was a school record setting day -- White set the mark for most TD passes in a season, Clayton established a new mark for career receiving yards and Antonio Perkins eclipsed the previous best for career punt return yards (facts and figures are in the notes that follow).
- Senior S Matt McCoy, playing his final OU home game, had an interception return for 18 yards and a fumble return for six. The Sooner offense converted both takeaways into points (one field goal and one touchdown).
- Oklahoma surrendered five sacks in the game.
- Renaldo Works, OU's leading rusher, sat out a second straight game with a bruised back.

OU IN THE POLLS

Oklahama in the polls under Deb Steens	
Oklahoma in the polls under Bob Stoops	4 D D II
Date	AP Poll
• 2003	N. 4
Nov. 22	No. 1
Nov. 15	No. 1
Nov. 8	No. 1
Nov. 1	No. 1
Oct. 25	No. 1
Oct. 18	No. 1
Oct. 11	No. 1
Oct. 4	No. 1
Sept. 20	No. 1
Sept. 13	No. 1
Sept. 6	No. 1
Aug. 30	No. 1
Preseason	No. 1
• 2002	
Jan. 5	No. 5
Dec. 7	No. 8
Nov. 30	No. 4
Nov. 23	No. 4
Nov. 16	No. 4
Nov. 9	No. 1
Nov. 2	No. 2
Oct. 19	No. 2
Oct. 12	No. 2
Oct. 5	No. 3
Sept. 28	No. 2
Sept. 14	No. 2
Sept. 7	No. 2
Aug. 30	No. 1
• 2001	110. 1
Jan. 4	No. 6
Jan. 1	No. 10
	No. 10
Dec. 1	
Nov. 24	No. 4
Nov. 3-Nov. 17	No. 3
Oct. 20-27	No. 2
Aug. 25-Oct. 13	No. 3
• 2000	N - 1
Nov. 4-Jan. 3	No. 1
Oct. 28	No. 3
Oct. 14	No. 8
Oct. 7	No. 10
Sept. 30	No. 14
Sept. 23	No. 17
Sept. 9	No. 20

WHEN OKLAHOMA IS NO. 1 (AP)

VVIILIV OILLI (I TOIVII V TO TVO. 1	(/ 11 /	
• All	69-6	(92%)
Home		35-0
Away		25-3*
Neutral		9-3**
• vs Top 25	17-5	(77%)
Home		8-0
Away		3-2
Neutral		6-3
• vs Top 10	7-5	(58%)
Home		1-0
Away		2-2
Neutral		4-3
• vs #2		0-3***
Away		0-1
Neutral		0-2
• vs NR	52-1	(98%)
Home		27-0
Away		22-1
Neutral		3-0
• Bowls		2-2
Big 12 Championship Game		1-0
	1 .00 T	

^{*} The three losses:'78 Nebraska, '86 Miami, and '02 Texas A&M

SOONERS NO. 1

- Oklahoma is No. 1 for the 13th consecutive week, the third-longest streak to begin a season. The only teams to be No. 1 in more consecutive polls to start the season than Oklahoma are Florida State, which went wire-to-wire in 1999, and Nebraska, which had a run of 15 straight No. 1 rankings in 1983 until losing the Orange Bowl to Miami. Army and Notre Dame went wire-to-wire in 1945 and 1943 respectively, when the polls didn't begin until October.
- The Associated Press college football poll debuted in 1936. Since that time, no team has spent more time in the No. 1 position than Notre Dame with 95 weeks. Oklahoma is second on the list and closing. Including this week's poll, OU has been the No. 1 team in 92 weeks. Ohio State is next at 74, followed by Miami at 69 and Florida State at 61.
- This is the 20th week that Oklahoma has held AP's No. 1 spot since Bob Stoops arrived.
- Oklahoma has been ranked among the AP's top 10 in every week but one since Oct. 6, 2000. That one exception saw the Sooners dip to No. 11 prior to defeating Arkansas in the Cotton Bowl at the end of the 2001 season. That win vaulted them back into the top 10.
- Oklahoma was the preseason No. 1. It marked the ninth time overall and the first time since 1987 that the Sooners entered a year atop the AP rankings. In four of those seasons, OU went on to win the national championship.
- Oklahoma has the third-longest active streak in terms of consecutive weeks in the AP rankings. Michigan tops the list at 89, followed by Miami at 67 and OU at 65.

THE STREAK

Oklahoma's current winning streak is the seventh-longest in school history ...

Streak Length		Years
47 (NCAA record)		
31		1948-50
28	Switzer	
20	Switzer	
20	Stoops	2000-01
14	Stidham	
13		2002-current

• During the current streak, there have been 780 game minutes. OU has led 776 minutes and 16 seconds. The other 3:44 were in this year's UCLA game, which the Sooners eventually won, 59-24. They trailed briefly, 10-7.

THE WHITE STUFF

- The nation's leader in pass efficiency (174.45) also tops the I-A quarterbacks in touchdown percentage with one scoring strike every 10.84 passes. No other QB in the nation has more than 9.5.
- Has at least one completion of 45 yards in all but one game this season. Has 16 completions of 40 or more yards this season. That's the most ever by an OU quarterback. Josh Heupel (1999) and Steve Davis (1973) both had 11.
- White is now No. 3 on OU's career passing list with 3,914 career yards. He has played in 19 games.
- He ranks No. 3 in passing yards in an OU season with 3,052, 554 behind No. 2 Josh Heupel (2000). His completion percentage of .651 is on course to break a school record that he already shares with Josh Heupel. With 36 touchdown passes, he now owns that OU record.
- In his 15 career starts (OU is 14-1) combined, White is 273-of-423 (.645) for 3,626 yards and 38 TDs with nine INT. He did not play past the mid-point of the second quarter in two starts.
- The 66-yard TD from White to Brandon Jones (vs. Oklahoma State) was a personal long for both. That pair also connected on a 64-yarder against North Texas.

^{**} The three losses were 1950 Kentucky, 1963 Texas, 1987 Miami

^{***} The three losses were 1963 Texas, 1986 and 1987 Miami

OU BESTS IN THIS SERIES

Rushing Yards	207, Quentin Griffin, 2002 (31 rushes)
Scoring	3, Quentin Griffin, 2002 (18 points)
Passing Yards	352, Josh Heupel, 1999 (32-50)
Completions	34, Nate Hybl, 2001 (51 att.)
TD Passes	3, N. Hybl (2001), C. Gundy (1993)
Receptions	11, Josh Norman, 2001 (43 yards)
Rec. Yards	121, Stephen Alexander, 1997 (7 rec.)
Receiving TD	2, Ricky Brady, 1993 (Sun Bowl)
Tackles	11, Tyrell Peters, 1993
Tackles for loss	3, D. Bright (1997), B. Shelby (2002)
Sacks	2, Torrance Marshall, 1999
Interceptions	1, by several players
Longest FG	51 yards, Jeremy Alexander, 1997

SOONERS ON WATCH LISTS

Some of college football's most prestigious awards have listed OU players on their current watch lists ...

watch lists
Bednarik Watch List Tommie Harris, Teddy Lehman
Biletnikoff Semifinalist Mark Clayton
Butkus Finalist Teddy Lehman
Camp 15 To Watch Tommie Harris, Jason White
Groza Finalist Trey DiCarlo
Hendricks Finalist Dan Cody
Lombardi Finalist Tommie Harris
Maxwell Watch List Jason White
Munger Watch List Bob Stoops
Nagurski Watch List Everage, Harris, Lehman, Strait
O'Brien Semifinalist Jason White
Outland Watch List Tommie Harris
Rimington Watch List Vince Carter
Thorpe Semifinalist Derrick Strait
Unitas Golden Arm Finalist Jason White

WHITE GAME BY GAME

		W/L	Att.	Comp.	Yards	Comp.%	INT	TD	Eff.
2003	North Texas	W	35	23	248	65.71%	1	3	147.81
2003	Alabama	W	35	21	259	60.00%	0	2	141.02
2003	Fresno State	W	37	25	338	67.57%	0	4	179.98
2003	UCLA	W	25	17	243	68.00%	2	2	160.05
2003	Iowa State	W	34	26	384	76.47%	0	5	219.87
2003	Texas	W	21	17	290	80.95%	0	4	259.81
2003	Missouri	W	34	20	278	58.82%	1	2	141.04
2003	Colorado	W	28	19	248	67.86%	0	3	177.61
2003	Oklahoma State	W	27	11	194	40.74%	2	2	110.73
2003	Texas A&M	W	18	16	263	88.89%	0	5	303.29
2003	Baylor	W	38	21	307	55.26%	0	4	157.86
TOTALS			332	216	3,052	65.10%	6	36	174.45

THINK OF IT LIKE GOLF - WHITE BALL, LOW NUMBER

Jason White's 36 touchdown passes have gotten plenty of attention and a school record. Perhaps even more impressive is the lesser of White's statistics, his interceptions. To date, he has thrown just six ...

- Only three I-A quarterbacks have at least 30 touchdown passes this season, and of those three, White has the fewest interceptions ... White (OU) 36 TD, 6 INT; Rod Rutherford (Pitt) 31 TD, 8 INT; B.J. Symons (Texas Tech) 47 TD, 16 INT.
- Dating back to the light-passing option days, only three Sooner quarterbacks threw fewer interceptions and none of those started more than five games. Here is a look at interception ratio by OU's quarterbacks dating back to the option days, which ended in the late 1980's ...

	Year	Att.	Int.	Pct.#	Ratio*
Jason White	2003	332	6	1.81%	55.33
Nate Hybl	2002	363	8	2.20%	45.38
Cale Gundy	1993	269	7	2.60%	38.43
Cale Gundy	1990	109	3	2.75%	36.33
Josh Heupel	1999	553	16	2.89%	34.56
Nate Hybl	2001	412	13	3.16%	31.69
Josh Heupel	2000	472	15	3.18%	31.47
Cale Gundy	1991	203	7	3.45%	29.00
Eric Moore	1995	200	9	4.50%	22.22
Garrick McGee	1994	284	13	4.58%	21.85
Jamelle Holieway	1988	65	3	4.62%	21.67
Justin Fuente	1996	196	10	5.10%	19.60
Steve Collins	1989	49	3	6.12%	16.33
Justin Fuente	1997	129	8	6.20%	16.13
Cale Gundy	1992	227	15	6.61%	15.13
Jake Sills	1998	83	6	7.23%	13.83

[#] Indicates percentage of attempted passes intercepted

ALL-BIG 12? HECK, ALL-AMERICAN

Nobody in the Big 12 exceeds Clayton in receiving yards per game (105.4) or touchdown receptions (14). Here's a look at his OU record book re-write ...

- Career receiving yards record of 2,099
- Single season receiving yards record of 1,159.
- Receiving yards in a game (190 against Texas).
- · Most career 100-yard games (9).
- Most touchdown receptions in a career (22) and season (14).
- With 63 receptions and no worse than three games remaining he is taking aim at Trent Smith's record for catches in a season, which is 66 in 2001. Clayton ranks No. 5 nationally in receiving yards/game at 105.4, a statistic not buoyed by a pass happy offense -- he ranks No. 35 in receptions per game.
- He ranks No. 5 in Oklahoma career receptions with 134.

^{*} Indicates number of attempted passes for every one interception thrown.

SBC BIG 12 PLAYERS OF THE WEEK

Aug. 30 · CB Derrick Strait (defense)

Sept. 6 • P Blake Ferguson (special teams)

Sept. 20 · LB T. Lehman (defense); PR A. Perkins (ST)

Oct. 11 • Derrick Strait (defense)

Oct. 18 • PR Antonio Perkins (special teams)

Nov. 1 • DE Dan Cody (defense)

Nov. 8 • QB Jason White (offense)

RED ZONE

<u>Opponent</u>	Oklahoma	Орр
North Texas	4-4 (3 TD, 1 FG)	1-1 (1 FG)
Alabama	1-2 (1 FG)	2-2 (1 TD, 1 FG)
Fresno State	e 8-8 (7 TD, 1 FG)	3-3 (3 TD)
UCLA	3-3 (3 TD)	2-3 (2 TD)
Iowa State	6-6 (3 TD, 2 FG)	0-1
Texas	7-8 (5 TD, 2 FG)	1-2 (1 TD)
Missouri	3-3 (1 TD, 2 FG)	2-2 (2 FG)
Colorado	3-4 (2 TD, 1 FG)	2-3 (2 TD)
Okla. State	7-7 (6 TD, 1 FG)	1-2 (1 FG)
Texas A&M	7-8 (7 TD)	0-0
Baylor	5-6 (3 TD, 2 FG)	1-1 (FG)
Totals	53-57 (40 TD, 13 FG)	15-18 (9 TD. 6 FG)

POINTS OFF TURNOVERS

Points scored by the offense, defense or special teams after a fumble recovery or interceptions ...

Opponent	Oklahoma	Орр.
North Texas	7 (1 TD)	0
Alabama	3 (1 FG)	0
Fresno State	7 (1 TD)	0
UCLA	14 (2 TD)	7 (TD)
Iowa State	14 (2 TD)	7 (TD)
Texas	31 (4 TD, 1 FG)	7 (TD)
Missouri	0	3 (FG)
Colorado	0	0
Okla. State	17 (2 TD, 1 FG)	9 (1 TD, 1 FG)
Texas A&M	7 (1 TD)	0
Baylor	10 (1 TD, 1 fg)	0
Totals	110	33

MORE ON THE "MARK"

Mark Clayton is one of the top receivers in the nation and certainly one of the hottest ...

- Has a touchdown reception in seven straight games. Twelve of his 14 TD grabs this season have come over the last seven games.
- Has six 100-yard games this season and has had 93 or more receiving yards in nine consecutive outings. Caught two passes for 14 yards in the opener, but his worst game since then was three grabs for 54 yards.
- Has nine pass receptions of 40 or more yards this season, the most by any player in school history (Tinker Owens had seven in 1973).
- His 59-yard reception at Colorado was the longest of his career and his fourth of 50+ yards.
- Clayton is a member of the kickoff coverage team and has been credited with five tackles. Against Texas A&M, he had 12 knockdown blocks including two on one play.

THAT'S THE YAC, JACK

One of White's greatest attributes is his ability to hit receivers in stride. And the OU receivers are dangerous in that setting. Here's a look at the yards after catch (YAC) for the Sooners ...

Opponent	Bradley	Clayton	B. Jones	Peoples	Rankins	Wilson	Team*
North Texas	0	2-18/15	4-38/20	dnp	0	4-22/9	110 YAC
Alabama	2-42/37	2-14/6	7-29/7	dnp	0	1-2	115 YAC
Fresno State	dnp	5-73/27	7-28/9	0	4-36/27	0	188 YAC
UCLA	0	5-26/19	2-3	0	3-3	0	69 YAC
Iowa State	1-3	5-15/5	2-16/9	5-65/45	2-12/6	3-15/6	174 YAC
Texas	0	7-137/38	1-2	1-6	2-16/15	1-1	176 YAC
Missouri	0	8-26/11	1-21	2-7/6	4-33/15	0	104 YAC
Colorado	0	4-72/58	2-14	0	2-14	0	135 YAC
Oklahoma State	1-2	6-23/11	3-25/24	1-4	0	0	66 YAC
Texas A&M	1-1	7-76/33	0	0	3-12/10	2-9/8	121 YAC
Baylor	2-3	4-24/15	4-41/15	1-15	2-3	4-24/12	61 YAC
TOTAL	7-51/37	49-432/58	33-217/21	10-97/45	22-129/27	16-73/12	1,323 YAC

Key: Receptions that included a run after the catch-YAC/long run after catch; * Team includes WR, TE, RB

• Here are other totals for Sooner players this season ... TE Lance Donley 3-17/10, RB Donta Hickson 3-73/55, RB Kejuan Jones 9-83/23, TE James Moses 3-33/18, FB J.D. Runnels 7-30, FB Dan Townsend 1-7, RB Renaldo Works 11-81/15.

GETTING THE POINT(S)

Oklahoma has six games this season with at least 50 points. That's a school record.

- With 524 points, this is the third-highest scoring team in school history. The record for points in a season is 541 by the 2002 team. The record for average points in a season is 46.6 by the '56 national champions. This year's team is averaging 47.6.
- The 77 points against Texas A&M tied for the second-highest total in the modern OU era.
- This team has 39 touchdown passes, a school record that betters the 34 in 1999.

NOT GETTING THE POINT(S)

Oklahoma opponents have not scored a touchdown against the Sooner defense in 12 quarters (three games). Oklahoma State scored a TD against OU two games ago, but that came on an interception return.

SOUTH OF THE BORDER SUCCESS

Oklahoma has won 17 of its last 18 contests against schools from the state of Texas. This year's Sooner roster includes 46 natives of the Lone Star state.

Big Plays

Plays from scrimmage of 20+ yards							
	OU	Орр.					
North Texas	2 (2 rec.)	3 (1 ru., 2 rec.)					
Alabama	5 (5 rec.)	3 (3 rec.)					
Fresno State	4 (4 rec., 1 ru.)	3 (2 rec., 1 ru.)					
UCLA	4 (4 rec.)	1 (1 rec.)					
Iowa State	6 (6 rec.)	3 (2 rec., 1 ru.)					
Texas	7 (6 rec., 1 ru.)	4 (2 rec., 2 ru.)					
Missouri	5 (3 rec., 2 ru.)	3 (2 rec., 1 ru.)					
Colorado	3 (2 rec., 1 ru.)	2 (1 rec., 1 ru.)					
Okla. State	2 (1 rec., 1 ru.)	1 (1 ru.)					
Texas A&M	8 (5 rec., 3 ru.)	0					
Baylor	4 (4 rec.)	1 (rec.)					

48 (39 rec., 9 ru.) 24 (16 rec., 8 ru.)

OU CAREER GAMES STARTED

Leaders in OU career games started since 1980

Started		Years
50	DERRICK STRAIT	1999-03
47	Anthony Phillips	1985-88
47	Keith Jackson	1984-87

MANY HAPPY RETURNS

A look at the OU special teams under Bob Stoops ...

- **Kickoff Returns** -- There have been 26 returns of 25 yards or more with five touchdowns.
- **Punt Returns** -- There have been 32 returns of 15 or more yards with 11 touchdowns.
- Interceptions -- There have been 41 returns of 10 or more yards with 11 touchdowns.
- **Fumbles** -- Three returns of 15 or more yards with three touchdowns.

SACK RECORD SACKED

With 45 sacks, this team has set a school record, eclipsing the previous best of 41 in 1997. It's interesting that the '03 club took just 10 games to take down a record that was set in 12.

- Last year's team had 37 sacks through 14 games (2.6/game). The 2003 Sooners have nearly doubled that number with 4.1 sacks per game.
- The defensive line (two ends and two tackles) already owns 33 sacks this season. Last year, those same positions accounted for just 19 through the entire 14-game schedule.
- The big sack games for the Sooner defense during Bob Stoops' tenure ...

Jan. 1, 2002	Arkansas (Cotton Bowl)	9 sacks
Oct. 24, 2003	Colorado	7 sacks
Nov. 23, 2002	Texas Tech	7 sacks
Oct. 4, 2003	Iowa State	6 sacks
Sept. 6, 2003	at Alabama	6 sacks
Jan. 1, 2003	Washington State (Rose Bowl)	6 sacks
Sept. 30, 2000	Kansas	6 sacks

- On the flip side, Oklahoma has gone back to pass 373 times this season, but has suffered just 18 sacks. The Sooner defense has 45 sacks in 369 drop backs by the opponents.
- Ten times under Bob Stoops OU's offense has not allowed a sack.

TREY GOOD FOR THREE

K Trey DiCarlo is enjoying a strong season ...

- He has made 19-of-20 field goals. Seven (7-of-7) of his field goal makes came from 40 yards or longer. He had just three makes from at least 40 yards all of last season.
- Of the I-A kickers, only one has a higher FG% than DiCarlo's .950. Ole Miss's Jonathan Woods, who handles placements but not kickoffs, is 23-of-24 for .958.
- Equaled his career-long field goal with a 46-yarder in the opener against North Texas.
- Has made 14 straight field goals, the longest string of his career. He has made 26 of his last 28 field goal attempts and now ranks No. 5 on the school's career list with 35.
- He has 13 multiple field goal games including six this season.
- He has 38 touchbacks on kickoffs after posting just nine all of last season.
- Tied the school record for PATs in a game with 11.

WRECKING HAVOC WITH THE STAT SHEET

Here's a look at the Big 12 opponents' statistics before the game with OU followed by the Sooners' totals against that team ...

<u>Opponent</u>	Rush O	Pass 0	Total O	Scoring O	Rush D	Pass D	Total D	Scoring D
Iowa State Pre-OU	171.0	227.8	398.5	25.5	156.0	154.5	310.5	23.5
Iowa State vs. OU	88	146	234	7	199	414	613	53
Texas Pre-OU	197.4	208.6	406.0	45.8	189.0	110.0	299.0	18.0
Texas vs. OU	171	156	327	13	189	363	552	65
Missouri Pre-OU	212.2	176.0	388.2	34.7	148.7	197.3	346.0	20.2
Missouri vs. OU	77	189	266	13	146	278	424	34
Colorado Pre-OU	105.4	315.3	420.7	27.3	148.4	311.9	460.3	40.1
Colorado vs. OU	40	187	227	20	186	248	434	34
Oklahoma State Pre-OU	235.5	209.1	459.9	41.5	101.1	154.8	379.0	18.2
Oklahoma State vs. OU	99	62	161	9	221	225	446	52
Texas A&M Pre-OU	208.4	214.6	423.0	29.7	178.2	221.6	399.8	33.0
Texas A&M vs. OU	22	32	54	0	342	297	639	77
Baylor Pre-OU	107.5	173.0	280.5	16.7	198.3	173.0	457.3	37.6
Baylor vs. OU	75	108	183	3	56	308	364	41

SPECIAL PLAYS

Here are special teams touchdowns and other big special teams plays during the Stoops era (touchdowns in italics) ...

- Brandon Daniels 89-yard kickoff return at Notre Dame, 1999 (TD)
- K Tim Duncan 4-yard pass from Patrick Fletcher vs. Texas on a faked FG, 1999 (TD)
- Seth Littrell 41-yard run on a faked punt vs. Texas A&M, 1999 (first down, eventual field goal)
- · Jarrail Jackson 70-yard PR vs. Missouri, 1999 (TD)
- J.T. Thatcher 81-yard punt return vs. Oklahoma State, 1999 (TD)
- Brandon Daniels pass to Antwone Savage vs. Mississippi on a faked punt, 1999 (incomplete)
- J.T. Thatcher 66-yard PR vs. Arkansas St., 2000 (TD)
- J.T. Thatcher 60-yard PR vs. Baylor, 2000 (TD)
- Antwone Savage 88-yard KOR vs. North Carolina, 2001 (TD)
- Hunter Wall 33-yard pass from Antwone Savage vs.
 Kansas State on a faked punt, 2001 (TD)
- K Tim Duncan 10-yard run vs. Texas A&M on a faked field goal, 2001 (TD)
- · Antonio Perkins 91-yard PR vs. Tulsa, 2002 (TD)
- · Antonio Perkins 82-yard PR vs. UTEP, 2002 (TD)
- Chris Chester 14-yard pass from holder Matt McCoy vs. Missouri on a faked field goal, 2002 (TD)
- Terrance Simms recovered blocked punt in end zone vs. Iowa State, 2002
- Will Peoples recovered blocked punt in end zone vs. Texas Tech, 2002 (TD)
- Antonio Perkins 51-yard PR vs. Washington State, 2002 (TD)
- Blake Ferguson 22-yard pass to Michael Thompson vs. Alabama, 2003 (first down, eventual touchdown)
- Faked PAT vs. Fresno State, with Matt McCoy rushing, 2003 (2 pt.)
- Antonio Perkins three PR for touchdowns (74, 84, 65) vs. UCLA in 2003
- Mark Bradley 100-yard kickoff return for touchdown at lowa State (10/4/03)
- Antonio Perkins 69-yard PR for touchdown vs. Missouri in 2003
- Trey DiCarlo recovered his own onside kick in the second quarter at Colorado, 2003.

ABOUT THE SOONER OFFENSE

- If the season ended now, the 466.2 total yards per game would rank No. 8 at OU.
- 5 -- Number of 200-yard rushing games by the Sooners in Bob Stoops' first three years at OU.
- 10 -- Number of 200-yard rushing games by the Sooners in the next three seasons (2001-03) under Stoops. Three have come this season.
- OU has eclipsed 100 rushing yards in eight of its 11 games this season.
- OU averages one interception every 51 passing attempts, the foes one every 22 attempts.
- OU has completed 50 percent of its passes in every game but one this season.
- This team's completion percentage of .657 would break the OU mark of .642 (2000). Four of the five top season completion percentage marks at OU have been set under Bob Stoops.
- Under Bob Stoops, OU's offense has produced the career passing leader, the top four career receivers and the No. 4 career rusher in school history.
- Over the last five seasons, the Sooners have scored 67 TDs that covered 25+ yards.
- The quick-striking offense has 174 scoring drives of two minutes or less under Bob Stoops.
- OU scored on its first offensive possession in 10 of 11 games -- four FG and six TD. The Sooners failed to do so in game nine (OSU), but made a FG on the second possession.

ABOUT THE SOONER DEFENSE

- In the last three games, foes had 2.4 yards/play and completed 29-of-68 passes (.426).
- Only two opponents reached their season passing yardage average vs. Oklahoma.
- Only one Big 12 foe reached its passing yardage average for the season, and that was Missouri, which lost to the Sooners by 24 points.
- The opponents' leading receiver failed to reach his yards per game average in eight.
- The opponents' leading receivers have combined to average 4.4 receptions for 42.4 yards and COMBINED to score one touchdown. None has reached 100 yards.
- OU has faced two Biletnikoff semifinalists ... Texas' Roy Williams and Oklahoma State's Rashaun Woods. Williams had seven catches for 89 yards, although four of those receptions and 37 of the yards came after halftime when OU had built a substantial lead. Woods had four catches for 25 yards. Neither caught a touchdown pass against OU.
- The defense has three touchdowns this year. A 34-yard INT by Eric Bassey against UCLA, a 21-yard INT return by Jonathan Jackson against Texas and a 17-yard fumble return by Derrick Strait vs. Texas A&M.
- OU ranks No. 1 in the Big 12 in fourth down 'D' -- opponents are just 6-of-18 for 33.3%.
- Oklahoma has forced at least one turnover in 57 of the last 63 games (Stoops' tenure) and has at least one interception in 44 of the last 51 contests. Perhaps even more impressive is the fact that OU has had multiple interceptions in 13 of the last 23 games.
- Sooner opponents have completed 50% of their passes just 25 times in the last 63 games.
- OU foes have scored 14 or more points just 23 times in the last 63 games.
- Under Stoops, the Sooners have six shutouts. Opponents failed to score more than seven points in 20 of the 63 games.
- Last season, OU led the nation with 24 interceptions. It was the third straight season the team posted 20, a first at OU.
- Over its last three bowl games, all in January and two as part of the BCS, OU has given up a grand total of 19 points. Only two touchdowns have been scored against the OU defense.

ABOUT THE SPECIAL TEAMS

A look at special teams notes from Bob Stoops' era as OU's head coach ...

- There have been 20 special teams TDs, including 13 in the last 33 regular season games. Those 13 came via five different kinds of plays -- eight punt returns, two faked field goals, a blocked punt, a kickoff return and a faked punt. The special teams also own one safety.
- OU has returned five kickoffs and 11 punts for touchdowns.
- The Sooners have blocked 16 kicks.
- OU has recovered its only onside kick attempt this season (at Colorado).

STREAKS

- 65 -- Number of consecutive games in which OU has scored at least one touchdown.
- 31 -- Consecutive sellouts at Gaylord Family Oklahoma Memorial Stadium.
- 24 -- Number of consecutive games in which OU has thrown a touchdown pass.
- 18 -- Number of consecutive wins by OU over non-conference opponents.
- 16 -- Number of consecutive games since OU had more turnovers than an opponent.
- 13 -- Number of consecutive home victories for the Sooners.
- 13 -- Number of consecutive wins for Oklahoma.That's the longest current streak in the nation.
- 13 -- Number of consecutive games since an OU opponent got 20 first downs.
- 5 -- Number of games since an OU foes last gained100 yards rushing.

DRIVE FOR SHOW

Various points on offensive drives by Oklahoma and its opponents ...

- OU opponents have gone three-and-out 73 times in 151 possessions (that does not include drives that ended due to clock expiration at the end of a half). The Sooners have gone three-and-out 31 times in 149 possessions.
- Oklahoma has mounted 20 possessions that included at least 10 plays. The longest was a 16-play effort against lowa State. OU opponents have had 12 drives of 10 or more plays. The most plays were posted by Baylor, which ran 18 on its way to a field goal.
- OU's longest offensive possession in terms of time last nine minutes and 16 seconds against Oklahoma State. The above-mentioned Baylor drive was the longest by time for a foe this season at 8:28.
- The Sooners have had 19 drives that consumed at least four minutes. The opponents have 12.
- Twenty-nine of Oklahoma's scoring drives have taken less than two minutes. The opponents have seven.
- Oklahoma has had 16 drives that covered at least 80 yards and three that covered at least 90. The longest was a 99-yarder against Oklahoma State. The opponents have one 80-yard drive and that one was 80 right on the nose by Alabama.
- OU has had six one-play scoring drives. The opponents have none.

TURNOVERS TURNED OFF

- OU had fewer turnovers than its opponent in 18 of 25 games over the last two seasons.
- OU ranks No. 5 nationally in turnover margin at +1.3.
- OU has 26 takeaways to just 11 turnovers lost.

AP ALL-AMERICAN

OU's version of AP, Antonio Perkins, is certainly bucking for that honor in the role of return specialist. He has the seven career punt returns for touchdown including four this season ...

- The NCAA career record of eight career punt returns for touchdowns is held by Wes Welker, who currently plays for Texas Tech.
- Perkins, with 1,274 yards in career punt returns is the all-time OU leader in that category and became such as a junior in just his 25th game as the Sooners' punt returner.

THAT'S A COMBINED 602 POUNDS ON THE PROWL

Two of OU's bigger linemen covered some serious ground in making plays this season ...

- Jammal Brown (6-6, 313), OU's right tackle, ran down and tackled UCLA LB Spencer Havner at the end of a 72-yard interception return.
- DT Tommie Harris (6-3, 289) covered 21 yards to tackle Iowa State WR Jack Whitver from behind and force a fumble that OU recovered. When QB Austin Flynn released the pass, Harris was four yards deep in the backfield at the ISU 22. The tackle occurred at the ISU 43.

SOONER STUFF

Bob Stoops' teams have held a double-digit lead in 55 of 63 games ... OU has not suffered back-to-back losses under Stoops ... Stoops is 49-3 when leading at the half, 3-3 when trailing at the half and 2-3 when tied at the half ... OU is 40-23 all-time in Big 12 play (formed for the 1996 season), 32-7 since Bob Stoops arrived in 1999 ... this season, OU scored more than 50 points in four straight games, a first in school history ... the offensive line contains no seniors, but has a combined 138 starts ... OU has forced its opponents into 22 punts over the last two games and the OU foes are just one punt shy of having twice as many as the Sooners ... Oklahoma has outscored its opponents in the second period this season by a whopping count of 191-22.

	OFFENSE						
WR	9	Mark Clayton	5-11	187	Jr2L		
	4	Travis Wilson	6-3	216	So1L		
LT	60	Wes Sims	6-5	317	Jr2L		
	79	Chris Messner	6-7	270	FrRS		
<u>LG</u>	70	Kelvin Chaisson	6-5	303	So1L		
	52	Chris Bush	6-4	282	So1L		
С	50	Vince Carter	6-3	289	Jr2L		
	52	Chris Bush	6-4	282	So1L		
RG	77	Davin Joseph	6-4	312	So1L		
	73	John Flynn	6-1	242	JrSq		
RT	55	Jammal Brown	6-6	313	Jr-2L		
	69	Akim Millington	6-6	300	FrHS		
TE	86	Lance Donley	6-4	226	Sr3L		
	89	James Moses	6-3	246	Jr1L		
WR	3	Jejuan Rankins	5-11	172	So1L		
	29	Will Peoples	6-1	191	Jr2L		
	0.4			000			
WR	81	Brandon Jones	6-2	203	Jr2L		
	11	Mark Bradley	6-2	190	JrSq.		
QB	18	Jason White	6-3	221	Sr3L		
	12	Paul Thompson	6-4	201	So1L		
		•					
RB	20	Kejuan Jones	5-9	187	So1L		
	35	Donta Hickson	5-10	194	So1L		
HB	38	J.D. Runnels	6-1	246	So1L		
	39	Dan Townsend	6-0	220	FrHS	<u>or</u>	
	44	Shawn Farria	6-1	231	SrSq		

Roster Note: *TE Chris Chester wears No. 84 as his principle number. On occasion, he plays in the offensive line. During those times, he wears No. 65.*

DEFENSE

DE	49	Jonathan Jackson	6-3	235	Jr2L	
	92	Larry Birdine	6-4	254	FrRS	
DT	97	Tommie Harris	6-3	289	Jr2L	
	93	Kory Klein	6-2	281	Sr3L	
DT	94	Dusty Dvoracek	6-3	282	Jr2L	
	96	Lynn McGruder	6-3	290	Jr1L	
	00	5 0 1	, -	070		
DE	80	Dan Cody	6-5	270	Jr2L	
	58	Calvin Thibodeaux	6-1	248	SoSq	
WLB	11	Teddy Lehman	6-2	243	Sr3L	
	48	Gayron Allen	5-10	220	Jr2L	
		·				
MLB	48	Gayron Allen	5-10	220	Jr2L	
	15	Wayne Chambers	6-3	225	So1L	
SLB	53	Pasha Jackson	6-3	`240	Sr1L	
	36	Russell Dennison	6-3	240	So1L	
CD	20	Antonio Donkino		100	l= 01	
CB	28	Antonio Perkins	6-0	188	Jr2L	
	13	Eric Bassey	6-1	197	So1L	
FS	7	Brandon Everage	6-0	202	Sr3L	
	23	Brodney Pool*	6-3	198	So-1L	
SS	8	Donte Nicholson	6-2	210	JrTR	
	34	Matt McCoy	5-11	201	Sr3L	
CB	2	Derrick Strait	5-11	195	Sr3L	
	21	Jowahn Poteat	6-1	191	So1L	
NB/DE	3 5	Brandon Shelby	5-11	185	Jr2L	or
ואטוטנ	34	-	5-11 5-11	196	Sr3L	<u>UI</u>
-	J4	Matt McCoy	D-11	170	SISL	

^{*} starts in some defensive sets

SPECIALISTS

SNP	68	Jacob Rice	6-3	225	So1L
Н	34	Matt McCoy	5-11	201	Sr3L
K	83	Trey DiCarlo	6-0	180	So1L
Р	87	Blake Ferguson	6-0	190	Jr-1L
PR	28	Antonio Perkins	6-0	188	Jr2L
	3	Jejuan Rankins	5-11	172	So1L
KR	3	Jejuan Rankins	5-11	172	So1L and
	28	Antonio Perkins	6-0	182	So1L

The Stoops Ledger

2002	Oklahoma, head coach (12-2)
2001	Oklahoma, head coach (11-2)
2000	Oklahoma, head coach (13-0)
1999	Oklahoma, head coach (7-5)
1998	Florida, defensive coordinator
1997	Florida, defensive coordinator
1996	Florida, defensive coordinator
1995	Kansas State, defensive coordinator
1994	Kansas State, defensive coordinator
1993	Kansas State, defensive coordinator
1992	Kansas State, defensive coordinator
1991	Kansas State, defensive coordinator
1990	Kansas State, defensive backs
1989	Kansas State, defensive backs
1988	Kent State, assistant coach
1987	Iowa, graduate assistant
1986	lowa, graduate assistant
1985	Iowa, graduate assistant
1984	Iowa, graduate assistant
1983	lowa, volunteer assistant

Stoops' Honors

- 2003 East-West Shrine game Head Coach
- 2002 AFCA District IV Co-Coach of the Year
- · 2001 Hula Bowl Head Coach
- 2000 Associated Press Coach of the Year
- 2000 FWAA Coach of the Year
- 2000 Chevrolet Coach of the Year
- 2000 Walter Camp Coach of the Year
- 2000 Munger Award (Maxwell Football Club)
- 2000 Woody Hayes Award (Touchdown Club)
- 2000 Football News Coach of the Year
- 2000 Big 12 Coach of the Year
- 2000 Paul Bear Bryant Coach of the Year

Oklahoma's Head Coaches

A look at the top 10 by winning percentage ...

Bob Stoops	54-9-0	.857
Barry Switzer	157-29-4	.837
Bud Wilkinson	145-29-4	.826
Vernon Parrington	9-2-1	.792
Tom Stidham	27-8-3	.750
Chuck Fairbanks	49-18-1	.728
Jim Tatum	8-3-0	.727
Bennie Owen	122-54-16	.693
Gary Gibbs	44-23-2	.652
Fred Roberts	3-2-0	.600

When Bob Stoops arrived at Oklahoma prior to the 1999 season, it had been five

seasons since the storied Sooner program had finished above .500, four since it last played in a bowl game.

In Stoops' first four seasons, OU captured a national championship, 43 victories and four bowl appearances. The lightning-quick return to national prominence was so complete as to almost obliterate perhaps the most impressive achievement of all ... the turnaround itself.

Few could have envisioned OU's dip in the middle '90's. Fewer

could have predicted the extent to which the Schooner would be righted under Stoops.

The head coach stubbornly points to the program as a whole when defining the resurgence. Humility aside, it is Stoops who deserves a lion's share of the credit ...

- · He is the first OU coach to take his first four teams to bowl games.
- · One of 18 head coaches hired on the D-I level in 1999, he has been the most successful of the class with a 54-9 mark.
- · More than 75 school records have been set during the his tenure.
- In 31 home games, his teams have out-scored their opponents 1,227-288.
- Every home game of his OU tenure has been a sellout.
- · During his tenure, OU has 21 national television appearances, 10 vists from ESPN's GameDay and six cover photos on Sports Illustrated.
- The team set a record football graduation rate of 65%, which ranked No. 2 in the Big 12 Conference in the most recently released figures.

If not for its meteoric pace, Stoops' career would read like a textbook rise in the coaching profession.

A four-year starter as a player at lowa, he began his coaching career in a volunteer

capacity at his alma mater in 1983. He worked through the ranks until he became co-defensive coordinator at Kansas State from 1991-95. With the Wildcats, he played a key role in the impressive turnaround. During his final four seasons there, K-State was 35-12 with three bowl appearances.

Then came a threeyear stint as Florida's defensive coordinator from 1996-98. It was during that time that the national spotlight

focused on his accomplishments. The move to a head coaching role was a hiring for the ages in Norman.

Stoops Against Ranked Teams
1999 • No. 23 Texas 38, OU 28 (n)
1999 • OU 51, No. 10 Texas A&M 6
2000 • No. 11 OU 63, No. 10 Texas 14 (n)
2000 • No. 8 OU 41, @ No. 2 Kansas St. 31
2000 • No. 3 OU 31, No. 1 Nebraska 14
2000 • No. 1 OU 35, @ No. 23 Texas A&M 31
2000 • No. 1 OU 27, No. 8 Kansas St. 24 (n)
2000 • No. 1 OU 13, No. 3 Florida State 2 (n)
2001 • No. 3 OU 38, No. 9 Kansas State 37
2001 • No. 3 OU 14, No. 5 Texas 3
2001 • @ No. 3 Nebraska 20, No. 2 OU 10
2002 • No. 2 OU 35, No. 3 Texas 24 (n)
2002 • @ No. 2 OU 49, No. 9 Iowa St. 3
2002 • @ No. 2 OU 27, No. 13 Colorado 11
2002 • @No. 4 OU 60, No. 23 Texas Tech 15
2002 • @ No. 8 OU 29, No. 12 Colorado 7 (n)
2002 • No. 8 OU 34, No. 7 Wash. St. 14 (n)
2003 • No. 1 OU 65, No. 11 Texas 13 (n)
2003 • @ No. 1 OU 34, No. 24 Missouri 13
2003 • @ No. 1 OU 52, No. 14 Oklahoma State 9
n-neutral field

Vs. Ranked Teams Then & Now

A look at what OU has done against ranked opponents in the five years prior to Bob Stoops' arrival, and in the five years since ...

1994-98 vs. Top 25 Teams	1-18-1
1999-03 vs. Top 25 Teams	19-2
1994-98 vs. Top 10 Teams	0-9
1999-03 vs. Top 10 Teams	11-1

OU CHART CLIMBERS	
Passing Yards • Career	
1. Josh Heupel (1999-000)	7,456
2. Cale Gundy (1990-93)	6,686
3. Nate Hybl (2000-02)	5,091
4. JASON WHITE (1999-)	3,914
B	
Passing Yards • Season	2.050
1. Josh Heupel (1999)	3,850
2. Josh Heupel (2000)	3,606
3. JASON WHITE (2003)	3,052
Total Offense • Career	
1. Josh Heupel (1999-00)	7,522
10. Steve Owens (1967-69)	4,109
12. JASON WHITE (1999-)	4,097
12. 3/10014 WHITE (1777)	1,071
Total Offense • Season	
1. Josh Heupel (2000)	3,773
2. Josh Heupel (1999)	3,749
3. JASON WHITE (2003)	2,980
,	
Touchdown Passes • Career	
1. Josh Heupel (1999-00)	53
2.JASON WHITE (1999-)	43
Touchdown Passes • Season	
1. JASON WHITE (2003)	36
Receptions • Career	
1. Quentin Griffin (1999-02)	169
4. Curtis Fagan (1999-02)	135
5. MARK CLAYTON (2001-)	134
Receiving Yards • Career	
1. MARK CLAYTON (2001-)	2,099
400 V I B	
100-Yard Receiving Games • Career	0
1. MARK CLAYTON (2001-)	9
1. MARK CLAYTON (2001-)	9
1. MARK CLAYTON (2001-) Touchdown Receptions • Career	9
1. MARK CLAYTON (2001-)	,
1. MARK CLAYTON (2001-) Touchdown Receptions • Career 1. MARK CLAYTON	,
1. MARK CLAYTON (2001-) Touchdown Receptions • Career	,
1. MARK CLAYTON (2001-) Touchdown Receptions • Career 1. MARK CLAYTON Touchdown Receptions • Season	22
1. MARK CLAYTON (2001-) Touchdown Receptions • Career 1. MARK CLAYTON Touchdown Receptions • Season	22
1. MARK CLAYTON (2001-) Touchdown Receptions • Career 1. MARK CLAYTON Touchdown Receptions • Season 1. MARK CLAYTON	22
1. MARK CLAYTON (2001-) Touchdown Receptions • Career 1. MARK CLAYTON Touchdown Receptions • Season 1. MARK CLAYTON Punt Returns Yards • Career	22
1. MARK CLAYTON (2001-) Touchdown Receptions • Career 1. MARK CLAYTON Touchdown Receptions • Season 1. MARK CLAYTON Punt Returns Yards • Career 1. ANTONIO PERKINS (2001-) Field Goals • Career	22
1. MARK CLAYTON (2001-) Touchdown Receptions • Career 1. MARK CLAYTON Touchdown Receptions • Season 1. MARK CLAYTON Punt Returns Yards • Career 1. ANTONIO PERKINS (2001-) Field Goals • Career 1. Tim Duncan (1999-01), Tim Lashar (1983-86)	22
1. MARK CLAYTON (2001-) Touchdown Receptions • Career 1. MARK CLAYTON Touchdown Receptions • Season 1. MARK CLAYTON Punt Returns Yards • Career 1. ANTONIO PERKINS (2001-) Field Goals • Career	14
1. MARK CLAYTON (2001-) Touchdown Receptions • Career 1. MARK CLAYTON Touchdown Receptions • Season 1. MARK CLAYTON Punt Returns Yards • Career 1. ANTONIO PERKINS (2001-) Field Goals • Career 1. Tim Duncan (1999-01), Tim Lashar (1983-86)	22 14 1,274 48
1. MARK CLAYTON (2001-) Touchdown Receptions • Career 1. MARK CLAYTON Touchdown Receptions • Season 1. MARK CLAYTON Punt Returns Yards • Career 1. ANTONIO PERKINS (2001-) Field Goals • Career 1. Tim Duncan (1999-01), Tim Lashar (1983-86) 4. Scott Blanton (1991-94) 5. TREY DiCARLO (2002-)	22 14 1,274 48 41
1. MARK CLAYTON (2001-) Touchdown Receptions • Career 1. MARK CLAYTON Touchdown Receptions • Season 1. MARK CLAYTON Punt Returns Yards • Career 1. ANTONIO PERKINS (2001-) Field Goals • Career 1. Tim Duncan (1999-01), Tim Lashar (1983-86) 4. Scott Blanton (1991-94) 5. TREY DICARLO (2002-) Tackles for Loss • Career	1,274 48 41 35
1. MARK CLAYTON (2001-) Touchdown Receptions • Career 1. MARK CLAYTON Touchdown Receptions • Season 1. MARK CLAYTON Punt Returns Yards • Career 1. ANTONIO PERKINS (2001-) Field Goals • Career 1. Tim Duncan (1999-01), Tim Lashar (1983-86) 4. Scott Blanton (1991-94) 5. TREY DiCARLO (2002-) Tackles for Loss • Career 1. Rocky Calmus (1998-01)	22 14 1,274 48 41 35
1. MARK CLAYTON (2001-) Touchdown Receptions • Career 1. MARK CLAYTON Touchdown Receptions • Season 1. MARK CLAYTON Punt Returns Yards • Career 1. ANTONIO PERKINS (2001-) Field Goals • Career 1. Tim Duncan (1999-01), Tim Lashar (1983-86) 4. Scott Blanton (1991-94) 5. TREY DiCARLO (2002-) Tackles for Loss • Career 1. Rocky Calmus (1998-01) 4. Jimbo Elrod (1973-75)	22 14 1,274 48 41 35 59 44
1. MARK CLAYTON (2001-) Touchdown Receptions • Career 1. MARK CLAYTON Touchdown Receptions • Season 1. MARK CLAYTON Punt Returns Yards • Career 1. ANTONIO PERKINS (2001-) Field Goals • Career 1. Tim Duncan (1999-01), Tim Lashar (1983-86) 4. Scott Blanton (1991-94) 5. TREY DiCARLO (2002-) Tackles for Loss • Career 1. Rocky Calmus (1998-01)	22 14 1,274 48 41 35
1. MARK CLAYTON (2001-) Touchdown Receptions • Career 1. MARK CLAYTON Touchdown Receptions • Season 1. MARK CLAYTON Punt Returns Yards • Career 1. ANTONIO PERKINS (2001-) Field Goals • Career 1. Tim Duncan (1999-01), Tim Lashar (1983-86) 4. Scott Blanton (1991-94) 5. TREY DiCARLO (2002-) Tackles for Loss • Career 1. Rocky Calmus (1998-01) 4. Jimbo Elrod (1973-75) 5. TEDDY LEHMAN (2000-)	22 14 1,274 48 41 35 59 44
1. MARK CLAYTON (2001-) Touchdown Receptions • Career 1. MARK CLAYTON Touchdown Receptions • Season 1. MARK CLAYTON Punt Returns Yards • Career 1. ANTONIO PERKINS (2001-) Field Goals • Career 1. Tim Duncan (1999-01), Tim Lashar (1983-86) 4. Scott Blanton (1991-94) 5. TREY DiCARLO (2002-) Tackles for Loss • Career 1. Rocky Calmus (1998-01) 4. Jimbo Elrod (1973-75) 5. TEDDY LEHMAN (2000-) Interceptions • Career	22 14 1,274 48 41 35 59 44 41
1. MARK CLAYTON (2001-) Touchdown Receptions • Career 1. MARK CLAYTON Touchdown Receptions • Season 1. MARK CLAYTON Punt Returns Yards • Career 1. ANTONIO PERKINS (2001-) Field Goals • Career 1. Tim Duncan (1999-01), Tim Lashar (1983-86) 4. Scott Blanton (1991-94) 5. TREY DICARLO (2002-) Tackles for Loss • Career 1. Rocky Calmus (1998-01) 4. Jimbo Elrod (1973-75) 5. TEDDY LEHMAN (2000-) Interceptions • Career 1. Darrell Royal (1946-49)	22 14 1,274 48 41 35 59 44 41
1. MARK CLAYTON (2001-) Touchdown Receptions • Career 1. MARK CLAYTON Touchdown Receptions • Season 1. MARK CLAYTON Punt Returns Yards • Career 1. ANTONIO PERKINS (2001-) Field Goals • Career 1. Tim Duncan (1999-01), Tim Lashar (1983-86) 4. Scott Blanton (1991-94) 5. TREY DICARLO (2002-) Tackles for Loss • Career 1. Rocky Calmus (1998-01) 4. Jimbo Elrod (1973-75) 5. TEDDY LEHMAN (2000-) Interceptions • Career 1. Darrell Royal (1946-49) 7. DERRICK STRAIT (2000-)	22 14 1,274 48 41 35 59 44 41 18 13
1. MARK CLAYTON (2001-) Touchdown Receptions • Career 1. MARK CLAYTON Touchdown Receptions • Season 1. MARK CLAYTON Punt Returns Yards • Career 1. ANTONIO PERKINS (2001-) Field Goals • Career 1. Tim Duncan (1999-01), Tim Lashar (1983-86) 4. Scott Blanton (1991-94) 5. TREY DiCARLO (2002-) Tackles for Loss • Career 1. Rocky Calmus (1998-01) 4. Jimbo Elrod (1973-75) 5. TEDDY LEHMAN (2000-) Interceptions • Career 1. Darrell Royal (1946-49)	22 14 1,274 48 41 35 59 44 41
1. MARK CLAYTON (2001-) Touchdown Receptions • Career 1. MARK CLAYTON Touchdown Receptions • Season 1. MARK CLAYTON Punt Returns Yards • Career 1. ANTONIO PERKINS (2001-) Field Goals • Career 1. Tim Duncan (1999-01), Tim Lashar (1983-86) 4. Scott Blanton (1991-94) 5. TREY DiCARLO (2002-) Tackles for Loss • Career 1. Rocky Calmus (1998-01) 4. Jimbo Elrod (1973-75) 5. TEDDY LEHMAN (2000-) Interceptions • Career 1. Darrell Royal (1946-49) 7. DERRICK STRAIT (2000-) 18. BRANDON EVERAGE (2000-)	22 14 1,274 48 41 35 59 44 41 18 13
1. MARK CLAYTON (2001-) Touchdown Receptions • Career 1. MARK CLAYTON Touchdown Receptions • Season 1. MARK CLAYTON Punt Returns Yards • Career 1. ANTONIO PERKINS (2001-) Field Goals • Career 1. Tim Duncan (1999-01), Tim Lashar (1983-86) 4. Scott Blanton (1991-94) 5. TREY DICARLO (2002-) Tackles for Loss • Career 1. Rocky Calmus (1998-01) 4. Jimbo Elrod (1973-75) 5. TEDDY LEHMAN (2000-) Interceptions • Career 1. Darrell Royal (1946-49) 7. DERRICK STRAIT (2000-) 18. BRANDON EVERAGE (2000-) Interceptions Return Yards • Career	22 14 1,274 48 41 35 59 44 41 18 13 9
1. MARK CLAYTON (2001-) Touchdown Receptions • Career 1. MARK CLAYTON Touchdown Receptions • Season 1. MARK CLAYTON Punt Returns Yards • Career 1. ANTONIO PERKINS (2001-) Field Goals • Career 1. Tim Duncan (1999-01), Tim Lashar (1983-86) 4. Scott Blanton (1991-94) 5. TREY DiCARLO (2002-) Tackles for Loss • Career 1. Rocky Calmus (1998-01) 4. Jimbo Elrod (1973-75) 5. TEDDY LEHMAN (2000-) Interceptions • Career 1. Darrell Royal (1946-49) 7. DERRICK STRAIT (2000-) 18. BRANDON EVERAGE (2000-) Interceptions Return Yards • Career 1. Darrol Ray (1976-79)	22 14 1,274 48 41 35 59 44 41 18 13 9
1. MARK CLAYTON (2001-) Touchdown Receptions • Career 1. MARK CLAYTON Touchdown Receptions • Season 1. MARK CLAYTON Punt Returns Yards • Career 1. ANTONIO PERKINS (2001-) Field Goals • Career 1. Tim Duncan (1999-01), Tim Lashar (1983-86) 4. Scott Blanton (1991-94) 5. TREY DiCARLO (2002-) Tackles for Loss • Career 1. Rocky Calmus (1998-01) 4. Jimbo Elrod (1973-75) 5. TEDDY LEHMAN (2000-) Interceptions • Career 1. Darrell Royal (1946-49) 7. DERRICK STRAIT (2000-) 18. BRANDON EVERAGE (2000-) Interceptions Return Yards • Career 1. Darrol Ray (1976-79) 2. Rickey Dixon (1984-87)	1,274 48 41 35 59 44 41 18 13 9 312 303
1. MARK CLAYTON (2001-) Touchdown Receptions • Career 1. MARK CLAYTON Touchdown Receptions • Season 1. MARK CLAYTON Punt Returns Yards • Career 1. ANTONIO PERKINS (2001-) Field Goals • Career 1. Tim Duncan (1999-01), Tim Lashar (1983-86) 4. Scott Blanton (1991-94) 5. TREY DiCARLO (2002-) Tackles for Loss • Career 1. Rocky Calmus (1998-01) 4. Jimbo Elrod (1973-75) 5. TEDDY LEHMAN (2000-) Interceptions • Career 1. Darrell Royal (1946-49) 7. DERRICK STRAIT (2000-) 18. BRANDON EVERAGE (2000-) Interceptions Return Yards • Career 1. Darrol Ray (1976-79)	22 14 1,274 48 41 35 59 44 41 18 13 9
1. MARK CLAYTON (2001-) Touchdown Receptions • Career 1. MARK CLAYTON Touchdown Receptions • Season 1. MARK CLAYTON Punt Returns Yards • Career 1. ANTONIO PERKINS (2001-) Field Goals • Career 1. Tim Duncan (1999-01), Tim Lashar (1983-86) 4. Scott Blanton (1991-94) 5. TREY DiCARLO (2002-) Tackles for Loss • Career 1. Rocky Calmus (1998-01) 4. Jimbo Elrod (1973-75) 5. TEDDY LEHMAN (2000-) Interceptions • Career 1. Darrell Royal (1946-49) 7. DERRICK STRAIT (2000-) 18. BRANDON EVERAGE (2000-) Interceptions Return Yards • Career 1. Darrol Ray (1976-79) 2. Rickey Dixon (1984-87) 3. DERRICK STRAIT (2000-)	1,274 48 41 35 59 44 41 18 13 9 312 303
1. MARK CLAYTON (2001-) Touchdown Receptions • Career 1. MARK CLAYTON Touchdown Receptions • Season 1. MARK CLAYTON Punt Returns Yards • Career 1. ANTONIO PERKINS (2001-) Field Goals • Career 1. Tim Duncan (1999-01), Tim Lashar (1983-86) 4. Scott Blanton (1991-94) 5. TREY DiCARLO (2002-) Tackles for Loss • Career 1. Rocky Calmus (1998-01) 4. Jimbo Elrod (1973-75) 5. TEDDY LEHMAN (2000-) Interceptions • Career 1. Darrell Royal (1946-49) 7. DERRICK STRAIT (2000-) 18. BRANDON EVERAGE (2000-) Interceptions Return Yards • Career 1. Darrol Ray (1976-79) 2. Rickey Dixon (1984-87) 3. DERRICK STRAIT (2000-) Pass Deflections • Career	22 14 1,274 48 41 35 59 44 41 18 13 9 312 303 300
1. MARK CLAYTON (2001-) Touchdown Receptions • Career 1. MARK CLAYTON Touchdown Receptions • Season 1. MARK CLAYTON Punt Returns Yards • Career 1. ANTONIO PERKINS (2001-) Field Goals • Career 1. Tim Duncan (1999-01), Tim Lashar (1983-86) 4. Scott Blanton (1991-94) 5. TREY DICARLO (2002-) Tackles for Loss • Career 1. Rocky Calmus (1998-01) 4. Jimbo Elrod (1973-75) 5. TEDDY LEHMAN (2000-) Interceptions • Career 1. Darrell Royal (1946-49) 7. DERRICK STRAIT (2000-) 18. BRANDON EVERAGE (2000-) Interceptions Return Yards • Career 1. Darrol Ray (1976-79) 2. Rickey Dixon (1984-87) 3. DERRICK STRAIT (2000-) Pass Deflections • Career 1. DERRICK STRAIT (2000-)	22 14 1,274 48 41 35 59 44 41 18 13 9 312 303 300 50
1. MARK CLAYTON (2001-) Touchdown Receptions • Career 1. MARK CLAYTON Touchdown Receptions • Season 1. MARK CLAYTON Punt Returns Yards • Career 1. ANTONIO PERKINS (2001-) Field Goals • Career 1. Tim Duncan (1999-01), Tim Lashar (1983-86) 4. Scott Blanton (1991-94) 5. TREY DiCARLO (2002-) Tackles for Loss • Career 1. Rocky Calmus (1998-01) 4. Jimbo Elrod (1973-75) 5. TEDDY LEHMAN (2000-) Interceptions • Career 1. Darrell Royal (1946-49) 7. DERRICK STRAIT (2000-) 18. BRANDON EVERAGE (2000-) Interceptions Return Yards • Career 1. Darrol Ray (1976-79) 2. Rickey Dixon (1984-87) 3. DERRICK STRAIT (2000-) Pass Deflections • Career	22 14 1,274 48 41 35 59 44 41 18 13 9 312 303 300

LB Gayron Allen

Got his first career start vs. Oklahoma State and responded with eight tackles, one sack for -8 and one pass broken up ... had seven tackles and another sack vs. A&M ... eight TFL since becoming the starter.

DB Eric Bassey

Returned an INT 34 yards for a TD vs. UCLA ... also forced a fumble against the Bruins.

DE Larry Birdine

RS frosh got his first career start at Colorado ... has a sack in four of the last nine games ... eight total TFL.

WR Mark Bradley

Moved from CB to WR in preseason ... two receptions for 83 yards at Alabama ... first career KO return at Iowa State went 100 yards for a TD ... against OSU, he threw a 17-yard TD pass to Mark Clayton on a trick play, making he and his father, Danny, former OU QB, only the second father-son duo in school history to throw TD passes ... also caught a 14-yard TD pass vs. OSU ... only fourth Sooner to throw and catch a TD in the same game.

LT Jammal Brown

A starter in 23 consecutive games ... has graded the highest of all the OU offensive linemen thus far ... 98 knockdowns and one sack allowed ... ran down UCLA linebacker Spencer Havner to make the tackle on a 72-yard interception return

C Chris Bush

Started game one at center ... may be OU's most versatile lineman ... seeing action as a reserve at left guard.

C Vince Carte

On watch list for Rimington Award ... 30 career starts ... has 60 knockdowns and just two sacks allowed this season.

OG Kelvin Chaisson

Has started 16 straight games at left guard.

LB Wayne Chambers

Soph became the starter in the middle when Lance Mitchell went down ... had 10 tackles against UCLA in his first start ... missed Oklahoma State and A&M games with an ankle injury.

WR Mark Clayton

See previous pages ... nominated for FWAA's Courage Award for his role in helping victims in a serious auto accident.

DE Dan Cody

Has 14 TFL and eight sacks, including three vs. OSU ... entered season with three career sacks ... six QB hurries vs. Alabama, UCLA ... three TFL vs. Missouri, including one sack for -11 ... missed Colorado game due to injury.

K Trey DiCarlo

A finalist for the Groza Award ... had made 19-of-20 field goals ... has 38 touchbacks on kickoffs ... made at least one field goal of 40 yards in six games (7-of-7 from 40 or more yards) ... made 14 consecutive field goals.

TE Lance Donley

Had no TD receptions through the first 37 games of his career and has two this season.

DT Dusty Dvoracek

Second on team with seven sacks ... two sacks each vs. lowa State and Missouri ... batted a pass against Texas that Jonathan Jackson intercepted and returned 21 yards for a TD ... leads team with 15 TFL and trying to become the first OU interior lineman to lead the team in that stat since Kelly Gregg in 1998.

FS Brandon Everage

Fourth on the team with 51 tackles ... sat out the first game, then logged 10 tackles, including one for loss at Alabama.

P Blake Ferguson

Has a 42.1-yard average on 38 punts ... eleven have been downed inside the 20 (one at the four and another at the one) ... has 10 boots of 50 or more yards (three more than '01) ... season-best 59-yarder vs. Alabama and Missouri.

DT Tommie Harris

Only interior DL among the four Lombardi Award finalists ... on the Nagurski and Outland lists... returned a fumble 14 yards against UCLA ... one sack and a fumble forced at Iowa State ... four QB hurries against Missouri.

RB Donta Hicksor

Had 18 rushes for 57 yards through the first five games, but has 53 for 223 in the last three ... career-best 131 yards on 24 carries against A&M ... 55-yard reception vs. Texas.

DE Jonathan Jackson

Has 22 career starts ... led team with 21 hurries last season and is leading again this year with 24 ... returned an INT 21 yards vs. Texas for his only career TD ... five sacks, including four over the last five games ... FR vs. Oklahoma State.

LB Pasha Jackson

Plays on strong side ... missed Iowa State, Texas, Missouri and Colorado games with a sprained knee.

WR Brandon Jones

Plays in the outfield for OU baseball team ... career highs with 10 grabs for 121 yards vs. North Texas (had 64-yard TD grab) ... deep threat also has TD catches of 66 (Oklahoma State), 59 (at Colorado) and 47 yards (at Alabama).

SOONER TESTING RESULTS	
■ Strength - Bench	
OL/DL	Lbs.
Kory Klein	470
Vershon Sublet	470
Tommie Harris	470
Wes Sims	440
DE/LB/TE/QB/RB	Lbs.
Renaldo Works	440
Teddy Lehman	405
Jason White	315
DB/WR	Lbs.
Eric Bassey	325
Travis Wilson	325
Mark Bradley	300
Jowahn Poteat	290
■ Power - Vertical Jump	
OL/DL	Inches
Lynn McGruder	35
Davin Joseph	31.5
Kory Klein	30.5
Jammal Brown	30.5
DE/LB/TE/QB/RB	Inches
Renaldo Works	37
Paddyson Chidi Jonathan Jackson	36.5 35.5
Sondinan Suckson	00.0
DB/WR	Inches
Antonio Perkins	41.5
Brodney Pool	40.5
Mark Bradley	40
Derrick Strait	39.5
Will Peoples	38.5
■ Broad Jump	
OL/DL	Ft./In.
Lynn McGruder	9-11
Wes Sims	9-11
Kory Klein	9-0
Davin Joseph	9-0
DE/LB/TE/QB/RB	Ft./In.
Renaldo Works	10-2
Paddyson Chidi	10-2
Russell Dennison	10-2
Michael Thompson	10-0
DB/WR	Ft./In.
Antonio Perkins	10-11
Mark Bradley	10-7
Brodney Pool	10-6
Jejuan Rankins	10-6'
■ 40-Yard Time	T .
OL/DL	Time
Jonathan Jackson Den Cody	4.55
Dan Cody	4.58
Tommie Harris	4.68
WR/DB	Time
Mark Bradley	4.34
Eric Bassey, Brandon Jones	4.41
Antonio Perkins, Jejuan Rankins, Travis Wilson	4.42
WR/DB	Time
Teddy Lehman	4.45
Renaldo Works	4.48
Kejuan Jones	4.56

RB Kejuan Jones

Got his first career start at Alabama ... 274 yards on 59 carries (4.6) over the last three games ... career-high 120 yards on 24 carries vs. A&M ... two touchdowns in two of the last three games.

OG Davin Joseph

A true sophomore, he is already talked about as one of the most talented players OU has ever had at his position ... moved into a starting role for the Big 12 Championship and Rose Bowl games last season and remained ever since.

DT Kory Klein

Has 35 starts at Oklahoma ... string of 28 consecutive starts ended at Alabama.

LB Teddy Lehman

Finalist for the Butkus Award ... team leader with 97 tackles ... one of the fastest LBs in the country ... four pass break ups ... 17 tackles and an interception against UCLA ... 11 tackles vs. OSU, 12 vs. Baylor, 10 vs. Missouri.

S Matt McCov

Plays in nickel and dime situations ... has nine career takeaways (six INT, three FR) ... returned INT 18 yards and fumble six yards vs. Baylor ... holder for placements, he ran in a two-point conversion on a faked PAT against Fresno State.

DT Lvnn McGruder

Has a sack in two of the last four games ... nominated for the FWAA's Courage Award for his role in helping victims in a serious auto accident.

LB Lance Mitchell

OU's top tackler in '02 with 124, he is out for the year after tearing his left ACL vs. Fresno State. Had surgery 9/22/03.

TE James Moses

Three catches for 30 yards in his first career start (vs. North Texas) ... started first two games ... 28-yard grab vs. UCLA.

SS Donte Nicholson

Double digit tackles in two games (11 vs. Texas, 10 vs. Missouri) ... has a sack in five of last seven games ... TD-saving interception and eight tackles at Alabama ... recovered a fumble and returned it 11 yards at CU ... INT vs. OSU.

WR Will Peoples

Missed first two games (inj.), then had three grabs for 29 yards vs. Fresno State ... five grabs for 80 yards and a 45-yard TD at lowa State ... 20-yard TD grab vs. Texas ... two grabs for 40 yards and TD vs. Baylor ... doubtful for Tech (inj).

CR Antonio Perkins

One of the top returners in college football also draws the start at CB this season ... interceptions at Alabama, Colorado.

FS Brodney Pool

Started opener and had career-best 11 tackles ... two picks at ISU ... leads team with four INT ... blocked a PAT at CU.

WR Jeiuan Rankins

Two TD receptions vs. North Texas in first career start ... scored on 15-yard receptions against lowa State and Texas, then got a 30-yard TD catch vs. Missouri and a seven-yarder against A&M.

FB J.D. Runnels

Starter at H-back ... excellent blocker ... 17-yard reception at Alabama ... caught TD passes vs. Fresno State and Texas.

DB Brandon Shelby

Used in extra DB sets ... HM All-Big 12 last season with no starts ... one INT, four sacks and two blocks in 2002 ... blocked a punt against Baylor.

OT Wes Sims

Has 30 career starts, including 31 at left tackle ... came off the bench against North Texas, but has started since then.

CB Derrick Strait

Thorpe finalist and a member of the Nagurski Watch List ... career leader for games started and consecutive starts by a DB ... consecutive streak ended at 43 when he was sidelined for the UCLA game ... entered season with one FR but has four this season ... career-high 11 tackles with two FR, 1 INT and 3 PBU vs. Texas ... INTs vs. Texas and Alabama ... returned a fumble 17 yards for TD against Texas A&M.

QB Paul Thompson

Hit 5-of-6 for 38 yards and one TD in opener ... 50-yard rush vs. Fresno State, the longest by a Sooner QB since 1998 ... against A&M, he completed 2-of-3 passes for 34 yards and rushed six times for 79 yards and two TD.

OB Jason White

See notes earlier in this release.

WR Travis Wilson

Physical receiver ... TD catches against North Texas and Iowa State ... 12-yard TD grab vs. A&M.

RB Renaldo Works

Exceeded 80 rushing yards in five games, including 130 at Colorado, 112 vs. Texas and 103 vs. Oklahoma State ... missed A&M and Baylor games with bruised back.

GAYRON ALLEN		Sacks	2, Washington State, 2000	Long interception return	50, UTEP, 2002
Tackles	9, Baylor, 2003	Interceptions	1, Texas, 2003	PBÜ	3, South Florida, 2002
Tackles for loss	3, Baylor, 2003	Passes defended	2, Texas, 2003	Punt returns	6, South Florida, 2002
Sacks	1, several	Fumble recoveries	1, Oklahoma State, 2003	Punt return yards	150, South Florida, 2002
Interceptions	na	DAGUA LAGUGGAL		Long punt return	91, Tulsa, 2002
PBU	1, twice	PASHA JACKSON	/ LITED 2002	Punt return for TD	3, UCLA, 2003
Fumble recoveries	1, Colorado, 2002	Tackles Tackles for less	6, UTEP, 2002 2, Alabama, 2002	DDODNEY DOOL	
EDIC DACCEV		Tackles for loss Sacks	2, Alabama, 2002 2, Alabama, 2002	BRODNEY POOL Tackles	11, North Texas, 2003
ERIC BASSEY Tackles	6, twice	Interceptions	Z, Alabama, 2002 na	Tackles for loss	2, Baylor, 2003
Tackles for loss	2, twice	Fumble recoveries	1, Alabama, 2002	Sacks	1, Texas A&M, 2003
Sacks	1, TAMU, 2002	Tumble recoveries	1,711abama, 2002	Fumble recoveries	na na
Fumble recoveries	1, TAWO, 2002 1, twice	BRANDON JONES		Interceptions	2. Iowa State. 2003
Interceptions	1, several	Receptions	10, North Texas, 2003	PBU	2, Missouri, 2003
Passes defended	2, Colorado, 2002	Receiving yards	121, North Texas, 2003	-	· · · · · · · · · · · · · · · · · · ·
	· · · · · · · · · · · · · · · · · · ·	Touchdown receptions	2, Oklahoma State, 2003	JEJUAN RANKINS	
Mark Bradley		Long reception	66, Oklahoma State, 2003	Receptions	4, several
Receptions	4, Alabama, 2003	Punt returns	7, Tulsa, 2001	Receiving yards	67, FSU, 2003
Receiving yards	83, Alabama, 2003	Punt return yards	150, Tulsa, 2001	TD receptions	2, North Texas, 2003
Touchdown receptions	1, twice	Long punt return	56, Tulsa, 2001	Long reception	35, FSU, 2003
Long reception	44, Alabama, 2003	WE 101/50		15 5 5 5 5 5 5	
MADIC CLAVTON		KEJUAN JONES	DE Jourg State 2002	J.D. RUNNELS	1 Washington State 2002
MARK CLAYTON	0	Rushing attempts	25, Iowa State, 2002	Rushing attempts	1, Washington State, 2003
Receptions Receptions	8, several	Rushing yards	120, Texas A&M, 2003	Rushing yards	2, Washington State, 2003
Receiving yards TD receptions	190, Texas, 2003 3, Texas A&M, 2003	Rushing touchdowns Longest rush	2, several 39, Tulsa, 2002	Rushing touchdowns Longest rush	2, Washington State, 2003
Long reception	56, FSU, 2003	Longest TD rush	8, twice	Longest TD rush	z, wasnington state, 2003 na
Long reception	50, 1 50, 2005	Receptions	3, Colorado, 2003	Receptions	3, FSU, 2003
DAN CODY		Receiving yards	23, Colorado, 2003	Receiving yards	20, Texas A&M, 20033
Tackles	4, several	Touchdown receptions	na	Touchdown Receptions	1, several
Tackles for loss	4, Oklahoma State, 2003		.10		1, 0010101
Sacks	3, Oklahoma State, 2003	KORY KLEIN		BRANDON SHELBY	
Fumble recoveries	1, several	Tackles	6, Oklahoma State, 2000	Tackles	4, Iowa State, 2002
		Tackles for loss	2, several	Sacks	1, several
TREY DICARLO		Sacks	1, several	Fumble recoveries	na
Field goals made	4, TAMU, 2002	Interceptions	1, Texas Tech, 2001	Interceptions	1, Missouri, 2002
Field goals attempted	4, twice	Passes defended	na	PBU	na
	TAMU, 2002; North Texas, 2003	Fumble recoveries	1, several	DEDDION OTDAIT	
PAT made	11, Texas A&M, 2003	TEDDY I FURAN		DERRICK STRAIT	11 T 2002
PAT attempted	11, Texas A&M, 2003	TEDDY LEHMAN Tackles	14 tuico	Tackles Tackles for loss	11, Texas, 2003
LANCE DONLEY		Tackles for loss	14, twice 3, Alabama, 2002	Sacks	3, Baylor, 2003 1, twice
Receptions	2, several	Sacks	2, Washington St., 2002	Fumble recoveries	2, Texas, 2003
Receiving yards	26, FSU, 2003	Interceptions	1, several	Interceptions	2, Oklahoma St., 2001
Touchdown receptions	1, twice	PBU	2. FSU, 2003	Interception Yards	127, Baylor, 2002
Long reception	22, UCLA, 2003	Fumble recoveries	1, several	PBU	3, twice
Long reception	22/002/1/2000	- ambie recevenes	170000141	1	o, imeo
DUSTY DVORACEK		MATT MCCOY		MICHAEL THOMPSON	
Tackles	9, Air Force, 2001	Tackles	7, Baylor, 2003	Tackles	9, twice
Tackles for loss	3, Missouri, 2003	Tackles for loss	1, Texas Tech, 2001	Interceptions	1, Texas A&M, 2001
Sacks	2, twice	Sacks	na_		
Interceptions	na na	Fumble recoveries	1, several	PAUL THOMPSON	(11755, 0000
Passes defended	1, Texas, 2003	Interceptions	1, several	Completions	6, UTEP, 2002
Fumble recoveries	na na	PBU	3, Oklahoma State. 2001	Attempts	10, UTEP, 2002
JERAD ESTUS		LYNN MCGRUDER		Passing yards Touchdown passes	56, UTEP, 2002 1, twice
Rushing attempts	4 twice	Tackles	6, UTEP, 2002		
Rushing altempts Rushing yards	4, twice 36, Tulsa, 2002	Tackles for loss	6, 01EP, 2002 1, several	Long completion Rushing attempts	55, Texas, 2003 6, Texas A&M, 2003
Rushing touchdowns	1, Tulsa, 2002	Sacks	1, Colorado, 2003	Rushing yards	79, Texas A&M, 2003
Longest rush	11, Tulsa, 2002	Interceptions	na	Touchdowns rushing	2, Texas A&M, 2003
Longest TD rush	11, Tulsa, 2002	PBU	1, Tulsa, 2002	Long rush	50, FSU, 2003
Receptions	1, North Texas, 2001	Fumble recoveries	na		25, . 35, 2000
Receiving yards	1, North Texas, 2001			JASON WHITE	
		JAMES MOSES		Completions	32, Baylor, 2001
Brandon Everage		Receptions	3, North Texas, 2003	Attempts	44, Baylor, 2001
Tackles	17, Colorado, 2002	Receiving yards	30, North Texas, 2003	Passing yards	384, Iowa State, 2003
Tackles for loss	2, Texas Tech, 2001	Touchdown receptions	na	Touchdown passes	5, twice
Sacks	1, twice	Long reception	28, UCLA, 2003	Long completion	66, Oklahoma State, 2003
Fumble recoveries	1, Nebraska, 2001	DONTE MIGUEL COM		Rushing attempts	20, Baylor, 2001
nterceptions	2, Iowa State, 2002	DONTE NICHOLSON	11 Taura 2002	Rushing yards	120, Kansas, 2001
Passes defended	4, Iowa State, 2002	Tackles Tackles	11, Texas, 2003	Touchdowns rushing	1, twice
DI AVE EEDCUSON		Tackles for loss	2, twice	Long rush	35, Kansas, 2001
BLAKE FERGUSON Punts	8, Alabama, 2002	Sacks Fumble recoveries	1, several 1, Colorado, 2003	TRAVIS WILSON	
	52.0, Colorado, 2003	Interceptions	1, colorado, 2003 1, twice	Receptions	2 coveral
Punting average Long punt	52.0, Colorado, 2003 59, twice	PBU	1, twice 1, twice	Receiving yards	3, several 44, Texas A&M, 2003
Long punt	57, twice	1 00	i, seveidi	Touchdown receptions	1, several
TOMMIE HARRIS		WILL PEOPLES		Long reception	23, Iowa State, 2003
Tackles	6, TAMU, 2002	Receptions	6, Missouri, 2002	Long reception	25, 10wa State, 2003
Tackles for loss	3, Baylor, 2001	Receiving yards	107, Missouri, 2002	RENALDO WORKS	
Sacks	2, Texas, 2002	Touchdown receptions	1, several	Rushing attempts	20, Colorado, 2003
nterceptions	na	Long reception	57, Washington State, 2003	Rushing vards	130, Colorado, 2003
Passes defended	1, three times	3	, , , , , , , , , , , , , , , , , , , ,	Rushing touchdowns	3, UTEP, 2000
Fumble recoveries	1, twice	ANTONIO PERKINS		Longest rush	75, Arkansas State, 2000
	.,	Tackles	9, FSU, 2003	Longest TD rush	75, Arkansas State, 2000
JONATHAN JACKSON		Tackles for loss	1, several	Receptions	4, North Carolina, 2001
		! Introductions	1, several	Receiving yards	32, Iowa State, 2003
Tackles	7, Alabama, 2002	Interceptions	1, Several	Receiving yarus	<u> </u>

OKLAHOMA INDIVIDUAL Rushed for 100 yards 131, Donta Hickson & 120, Kejuan Jones vs. Texas A&M (11/8/03) Rushed for 200 yards 207, Quentin Griffin vs. Texas Tech, 11/23/02 Passed for 200 yards 263, Jason White vs. Texas A&M (11/8/03) Passed for 300 yards 307, Jason White vs. Baylor, 11/15/03 Passed for 400 yards 429, Josh Heupel at Louisville, 9/25/99 Had 100 yards receiving 112, Mark Clayton vs. Baylor, 11/15/03 Returned a punt for a touchdown Antonio Perkins vs. Missouri, 10/18/03 (69 yards) Returned a kickoff for a touchdown Mark Bradley at Iowa State, 10/4/03 (100 yards) Returned an interception for a touchdown Jonathan Jackson vs. Texas, 10/11/03 (21 yards) Returned a fumble for a touchdown Derrick Strait vs. Texas A&M, 11/8/03 (17 yards) Returned a blocked field goal for a touchdown Darryl Bright vs. Texas Tech, 11/21/98 (48 yards) Returned a blocked punt for a touchdown Will Peoples vs. Texas Tech, 11/23/02 Rushed for three touchdowns 3, Quentin Griffin vs. Texas Tech, 11/23/02 Threw three touchdown passes 4, Jason White vs. Baylor, 11/15/03 Caught three touchdown passes 3, Mark Clayton vs. Texas A&M (11/8/03) Kicked three field goals 3, Trey DiCarlo vs. Texas, 10/11/03 Had a 70-yard run from scrimmage 72, Renaldo Works vs. North Texas, 8/8/01 Had a 70-yard pass completion 75, Nate Hybl to Antwone Savage, 9/29/01 Had 20 tackles 22, Rocky Calmus at Colorado, 10/30/99 Had 50-yard field goal 50, Jeremy Alexander vs. Texas Tech, 11/22/97 Had a 70-yard punt 71, Jeff Ferguson at Air Force, 9/1/01 **OKLAHOMA TEAM** 400 yards rushing 411 vs. Louisville, 9/27/97 300 yards rushing 342 vs. Texas A&M, 11/8/03 400 yards passing 414 at Iowa State, 10/4/03 300 yards passing 308 vs. Baylor, 11/15/03 500 yards total offense 639 vs. Texas A&M, 11/8/03 30 first downs 33 vs. Texas A&M, 11/8/03 50 points 77 vs. Texas A&M, 11/8/03 Scored a safety vs. Texas Tech, 11/23/02 Posted a shutout 77-0 vs. Texas A&M, 11/8/03 Held an opponent under 100 yards rushing

75 vs. Baylor, 11/15/03

Held an opponent under 100 yards passing 32 vs. Texas A&M, 11/8/03

Held an opponent under 200 total yards 183 vs. Baylor, 11/15/03

Held an opponent under 100 total yards 54 vs. Texas A&M, 11/8/03

vs. Baylor, 11/15/03

Blocked a field goal
vs. Colorado, 11/2/02

Blocked an extra point attempt
at Colorado, 10/16/03

Blocked a punt

OPPONENT INDIVIDUAL
Rushed for 100 yards
122, Tatum Bell, Oklahoma State, 11/1/03
Rushed for 200 yards 213, Brad Smith, Missouri, 10/5/02
Passed for 200 yards
357, Josh Fields, Oklahoma State, 11/30/02
Passed for 300 yards
357, Josh Fields, Oklahoma State, 11/30/02 Passed for 400 yards
454, Steve Walsh, BYU, 12/29/94
Had 100 yards receiving
226, Rashaun Woods, Okla. State, 11/30/02
Returned a punt for a touchdown 80, Jeremy Bloom, Colorado, 12/7/02
Returned a kickoff for a touchdown
91, Muarice Drew, UCLA, 9/20/03
Returned an interception for a touchdown
11, Darren Williams, Oklahoma State, 11/1/03 Returned a fumble for a touchdown
Kyle Shipley, Texas, 10/11/97
Returned a blocked punt for a touchdown
Lance Taylor, Alabama, 9/7/02 (8 yards)
Rushed for three touchddowns 3, Ell Roberson, Kansas State, 9/29/01
Threw three touchdown passes
4, Josh Fields, Oklahoma State, 11/30/02
Caught three touchdown passes
3, Rashaun Woods, Oklahoma State, 11/30/02
Kicked three field goals 3, Chris Birkholz, Texas Tech, 11/20/99
Had a 70-yard run from scrimmage
80, Deuce McAllister, Mississippi, 12/31/99
Had a 70-yard pass completion
77 Maria Viana La Dana Dana Varana 10/12/01
77, Mario Kinsey to Roger Ross, Kansas, 10/13/01 50-yard field goal
77, Mario Kinsey to Roger Ross, Kansas, 10/13/01 50-yard field goal 50, Tim Syndes, Oklahoma State, 1998
50-yard field goal 50, Tim Syndes, Oklahoma State, 1998
50-yard field goal 50, Tim Syndes, Oklahoma State, 1998 OPPONENT TEAM
50-yard field goal 50, Tim Syndes, Oklahoma State, 1998 OPPONENT TEAM 400 yards rushing
50-yard field goal 50, Tim Syndes, Oklahoma State, 1998 OPPONENT TEAM
50-yard field goal 50, Tim Syndes, Oklahoma State, 1998 OPPONENT TEAM 400 yards rushing 409, Nebraska, 11/1/97 300 yards rushing 314, Colorado, 10/16/93
50-yard field goal 50, Tim Syndes, Oklahoma State, 1998 OPPONENT TEAM 400 yards rushing 409, Nebraska, 11/1/97 300 yards rushing 314, Colorado, 10/16/93 400 yards passing
50-yard field goal 50, Tim Syndes, Oklahoma State, 1998 OPPONENT TEAM 400 yards rushing 409, Nebraska, 11/1/97 300 yards rushing 314, Colorado, 10/16/93 400 yards passing 485, Baylor, 12/29/94
50-yard field goal 50, Tim Syndes, Oklahoma State, 1998 OPPONENT TEAM 400 yards rushing 409, Nebraska, 11/1/97 300 yards rushing 314, Colorado, 10/16/93 400 yards passing 485, Baylor, 12/29/94 300 yards passing
50-yard field goal 50, Tim Syndes, Oklahoma State, 1998 OPPONENT TEAM 400 yards rushing 409, Nebraska, 11/1/97 300 yards rushing 314, Colorado, 10/16/93 400 yards passing 485, Baylor, 12/29/94 300 yards passing 357, Oklahoma State, 11/30/02 500 yards total offense
50-yard field goal 50, Tim Syndes, Oklahoma State, 1998 OPPONENT TEAM 400 yards rushing 409, Nebraska, 11/1/97 300 yards rushing 314, Colorado, 10/16/93 400 yards passing 485, Baylor, 12/29/94 300 yards passing 357, Oklahoma State, 11/30/02 500 yards total offense 506, Oklahoma State, 11/30/02
50-yard field goal 50, Tim Syndes, Oklahoma State, 1998 OPPONENT TEAM 400 yards rushing 409, Nebraska, 11/1/97 300 yards rushing 314, Colorado, 10/16/93 400 yards passing 485, Baylor, 12/29/94 300 yards passing 357, Oklahoma State, 11/30/02 500 yards total offense 506, Oklahoma State, 11/30/02 30 first downs
50-yard field goal 50, Tim Syndes, Oklahoma State, 1998 OPPONENT TEAM 400 yards rushing 409, Nebraska, 11/1/97 300 yards rushing 314, Colorado, 10/16/93 400 yards passing 485, Baylor, 12/29/94 300 yards passing 357, Oklahoma State, 11/30/02 500 yards total offense 506, Oklahoma State, 11/30/02 30 first downs 30, lowa State, 11/13/99
50-yard field goal 50, Tim Syndes, Oklahoma State, 1998 OPPONENT TEAM 400 yards rushing 409, Nebraska, 11/1/97 300 yards rushing 314, Colorado, 10/16/93 400 yards passing 485, Baylor, 12/29/94 300 yards passing 357, Oklahoma State, 11/30/02 500 yards total offense 506, Oklahoma State, 11/30/02 30 first downs
50-yard field goal 50, Tim Syndes, Oklahoma State, 1998 OPPONENT TEAM 400 yards rushing 409, Nebraska, 11/1/97 300 yards rushing 314, Colorado, 10/16/93 400 yards passing 485, Baylor, 12/29/94 300 yards passing 357, Oklahoma State, 11/30/02 500 yards total offense 506, Oklahoma State, 11/30/02 30 first downs 30, lowa State, 11/13/99 50 points 51, Texas A&M, 11/15/97 Scored a safety
50-yard field goal 50, Tim Syndes, Oklahoma State, 1998 OPPONENT TEAM 400 yards rushing 409, Nebraska, 11/1/97 300 yards rushing 314, Colorado, 10/16/93 400 yards passing 485, Baylor, 12/29/94 300 yards passing 357, Oklahoma State, 11/30/02 500 yards total offense 506, Oklahoma State, 11/30/02 30 first downs 30, lowa State, 11/13/99 50 points 51, Texas A&M, 11/15/97 Scored a safety Kansas State, 9/29/01
50-yard field goal 50, Tim Syndes, Oklahoma State, 1998 OPPONENT TEAM 400 yards rushing 409, Nebraska, 11/1/97 300 yards rushing 314, Colorado, 10/16/93 400 yards passing 485, Baylor, 12/29/94 300 yards passing 357, Oklahoma State, 11/30/02 500 yards total offense 506, Oklahoma State, 11/30/02 30 first downs 30, lowa State, 11/13/99 50 points 51, Texas A&M, 11/15/97 Scored a safety Kansas State, 9/29/01 Posted a shutout
50-yard field goal 50, Tim Syndes, Oklahoma State, 1998 OPPONENT TEAM 400 yards rushing 409, Nebraska, 11/1/97 300 yards rushing 314, Colorado, 10/16/93 400 yards passing 485, Baylor, 12/29/94 300 yards passing 357, Oklahoma State, 11/30/02 500 yards total offense 506, Oklahoma State, 11/30/02 30 first downs 30, lowa State, 11/13/99 50 points 51, Texas A&M, 11/15/97 Scored a safety Kansas State, 9/29/01 Posted a shutout 29-0, Texas A&M, 11/7/98
50-yard field goal 50, Tim Syndes, Oklahoma State, 1998 OPPONENT TEAM 400 yards rushing 409, Nebraska, 11/1/97 300 yards rushing 314, Colorado, 10/16/93 400 yards passing 485, Baylor, 12/29/94 300 yards passing 357, Oklahoma State, 11/30/02 500 yards total offense 506, Oklahoma State, 11/30/02 30 first downs 30, lowa State, 11/13/99 50 points 51, Texas A&M, 11/15/97 Scored a safety Kansas State, 9/29/01 Posted a shutout 29-0, Texas A&M, 11/7/98 Held OU under 100 yards rushing 56, Baylor, 11/15/03
50-yard field goal 50, Tim Syndes, Oklahoma State, 1998 OPPONENT TEAM 400 yards rushing 409, Nebraska, 11/1/97 300 yards rushing 314, Colorado, 10/16/93 400 yards passing 485, Baylor, 12/29/94 300 yards passing 357, Oklahoma State, 11/30/02 500 yards total offense 506, Oklahoma State, 11/30/02 30 first downs 30, lowa State, 11/13/99 50 points 51, Texas A&M, 11/15/97 Scored a safety Kansas State, 9/29/01 Posted a shutout 29-0, Texas A&M, 11/7/98 Held OU under 100 yards rushing 56, Baylor, 11/15/03 Held OU under 100 yards passing
50-yard field goal 50, Tim Syndes, Oklahoma State, 1998 OPPONENT TEAM 400 yards rushing 409, Nebraska, 11/1/97 300 yards rushing 314, Colorado, 10/16/93 400 yards passing 485, Baylor, 12/29/94 300 yards passing 357, Oklahoma State, 11/30/02 500 yards total offense 506, Oklahoma State, 11/30/02 30 first downs 30, lowa State, 11/13/99 50 points 51, Texas A&M, 11/15/97 Scored a safety Kansas State, 9/29/01 Posted a shutout 29-0, Texas A&M, 11/7/98 Held OU under 100 yards rushing 56, Baylor, 11/15/03 Held OU under 100 yards passing 49 vs. Texas Tech, 11/21/98
50-yard field goal 50, Tim Syndes, Oklahoma State, 1998 OPPONENT TEAM 400 yards rushing 409, Nebraska, 11/1/97 300 yards rushing 314, Colorado, 10/16/93 400 yards passing 485, Baylor, 12/29/94 300 yards passing 357, Oklahoma State, 11/30/02 500 yards total offense 506, Oklahoma State, 11/30/02 30 first downs 30, lowa State, 11/13/99 50 points 51, Texas A&M, 11/15/97 Scored a safety Kansas State, 9/29/01 Posted a shutout 29-0, Texas A&M, 11/7/98 Held OU under 100 yards rushing 56, Baylor, 11/15/03 Held OU under 100 yards passing
50-yard field goal 50, Tim Syndes, Oklahoma State, 1998 OPPONENT TEAM 400 yards rushing 409, Nebraska, 11/1/97 300 yards rushing 314, Colorado, 10/16/93 400 yards passing 485, Baylor, 12/29/94 300 yards passing 357, Oklahoma State, 11/30/02 500 yards total offense 506, Oklahoma State, 11/30/02 30 first downs 30, lowa State, 11/13/99 50 points 51, Texas A&M, 11/15/97 Scored a safety Kansas State, 9/29/01 Posted a shutout 29-0, Texas A&M, 11/7/98 Held OU under 100 yards rushing 56, Baylor, 11/15/03 Held OU under 200 total yards 124 vs. Texas A&M, 11/7/98 Blocked a punt
50-yard field goal 50, Tim Syndes, Oklahoma State, 1998 OPPONENT TEAM 400 yards rushing 409, Nebraska, 11/1/97 300 yards rushing 314, Colorado, 10/16/93 400 yards passing 485, Baylor, 12/29/94 300 yards passing 357, Oklahoma State, 11/30/02 500 yards total offense 506, Oklahoma State, 11/30/02 30 first downs 30, lowa State, 11/13/99 50 points 51, Texas A&M, 11/15/97 Scored a safety Kansas State, 9/29/01 Posted a shutout 29-0, Texas A&M, 11/7/98 Held OU under 100 yards rushing 56, Baylor, 11/15/03 Held OU under 100 yards passing 49 vs. Texas Tech, 11/21/98 Held OU under 200 total yards 124 vs. Texas A&M, 11/7/98 Blocked a punt Fresno State, 9/13/03 (twice)
50-yard field goal 50, Tim Syndes, Oklahoma State, 1998 OPPONENT TEAM 400 yards rushing 409, Nebraska, 11/1/97 300 yards rushing 314, Colorado, 10/16/93 400 yards passing 485, Baylor, 12/29/94 300 yards passing 357, Oklahoma State, 11/30/02 500 yards total offense 506, Oklahoma State, 11/30/02 30 first downs 30, lowa State, 11/13/99 50 points 51, Texas A&M, 11/15/97 Scored a safety Kansas State, 9/29/01 Posted a shutout 29-0, Texas A&M, 11/7/98 Held OU under 100 yards rushing 56, Baylor, 11/15/03 Held OU under 200 total yards 124 vs. Texas A&M, 11/7/98 Blocked a punt

THE SOONERS' RECORD WHEN	
Playing at home	7-0
Playing on the road	3-0
Playing on a neutral field	1-0
Playing at night	5-0
Playing during the day	6-0
OU scores on first possession	10-0
Opponent scores on first possession	0-0
OU scores first	11-0
Opponent scores first	0-0
OU leads after 1st quarter	10-0
Opponent leads after 1st quarter	1-0
OU leads at halftime	11-0
Opponent leads at halftime	0-0
OU leads after 3rd quarter	11-0
Opponent leads after 3rd quarter	0-0
Game goes to overtime	0-0
OU has more total yards	11-0
Opponent has more total yards	0-0
OU has more rushing yards	8-0
Opponent has more rushing yards	3-0
OU has more passing yards	11-0
Opponent has more passing yards	0-0
OU has more turnovers	2-0
Opponent has more turnovers	8-0
Teams have equal turnovers	1-0
OU has more penalties	4-0
Opponent has more penalties	7-0
OU has more time of possession	8-0
Opponent has more time of possession	3-0
OU has 100-yard rusher	5-0
Opponent has 100-yard rusher	1-0
OU scores at least 20 points	11-0
Opponent scores at least 20 points	4-0
OU throws for 300 yards	4-0
Opponent throws for 300 yards	0-0
Playing on natural grass	10-0
Playing on artificial surface	1-0
OU defense scores	4-0
Opponent defense scores	2-0
OU returns KO/Punt for touchdown	4-0
Opponent returns KO/Punt for touchdown	1-0

Individual

OFFENSE

Rushing Yards

248, Quentin Griffin vs. Texas, 2002 237, Quentin Griffin vs. Tulsa, 2002 207, Quentin Griffin vs. Texas Tech, 2002 201, Quentin Griffin vs. Air Force, 2001 188, Quentin Griffin vs. Colorado, 2002*

Rushing Attempts

32, Quentin Griffin vs. Texas, 2002 31, Quentin Griffin vs. Texas Tech, 2002 30, Quentin Griffin vs. Washington State, 2002 29, Quentin Griffin vs. Colorado, 2002*

26, Quentin Griffin vs. Air Force, 2001

Rushing Touchdowns

6, Quentin Griffin vs. Texas, 2000 3. six times

Passing Yards

429, Josh Heupel vs. Louisville, 1999 420, Josh Heupel vs. Baylor, 1999

390, Josh Heupel vs. Mississippi, 1999 384, Jason White at Iowa State, 2003

374, Josh Heupel vs. Kansas State, 1999 372, Josh Heupel vs. Texas A&M, 1999

Pass Completions

39, Josh Heupel vs. Mississippi, 1999 37, Josh Heupel vs. Baylor, 1999

36, Nate Hybl vs. Tulsa, 2001

34, Nate Hybl vs. Texas Tech, 2001

31, Josh Heupel vs. Indiana State, 1999

31, Josh Heupel vs. Texas, 1999

31, Josh Heupel vs. Texas A&M, 1999

Pass Attempts

58, Josh Heupel vs. Colorado, 1999 54, Josh Heupel vs. Baylor, 1999 53, Josh Heupel vs. Mississippi, 1999 51, Nate Hybl vs. Texas Tech, 2001 50, Josh Heupel two times

Passing Touchdowns

5, Jason White at Iowa State, 2003 5, Jason White vs. Texas A&M, 2003

5, Josh Heupel vs. Indiana State, 1999 5, Josh Heupel vs. Louisville, 1999

4, Jason White at Kansas, 2001

4. Jason White vs. Fresno State, 2003

4, Jason White vs. Texas, 2003

4, Jason White vs. Baylor, 2003

11, Trent Smith vs. Kansas, 2001

11, Josh Norman vs. Texas Tech, 2001

10, Brandon Jones vs. North Texas, 2003

10, Jarrail Jackson vs. Mississippi, 1999

10, Quentin Griffin vs. North Texas, 1999

9. Trent Smith vs. Tulsa, 2001

9, Quentin Griffin vs. Arkansas, 2001 9, Brandon Daniels vs. Texas Tech, 1999

Receiving Yards

190, Mark Clayton vs. Texas, 2003 166, Mark Clayton vs. Texas A&M, 2003 148, Jarrail Jackson vs. Colorado, 1999

138, Antwone Savage vs. Kansas State, 2001

129, Mark Clayton vs. Alabama, 2002 121, Brandon Jones vs. North Texas, 2003

Receiving Touchdowns

4, Trent Smith vs. Kansas, 2001 3, Curtis Fagan vs. Baylor, 2000

3, Mark Clayton vs. Texas A&M, 2003

2, seven times

Total Offense

410, Josh Heupel vs. Louisville, 1999

397, Josh Heupel vs. Baylor, 1999

397, Josh Heupel vs. Mississippi, 1999

384, Jason White at Iowa State, 2003

377, Josh Heupel vs. Texas A&M, 1999 362, Nate Hybl vs. North Texas, 2001

All Purpose Yards

277, Antonio Perkins vs. UCLA, 2003

268, Brandon Daniels vs. Notre Dame, 1999

251, Quentin Griffin vs. Texas, 2002

236, Quentin Griffin vs. Tulsa, 2002 234, Quentin Griffin vs. Texas Tech, 2002

232, Antwone Savage vs. Kansas State, 2001

Points

36, Quentin Griffin vs. Texas, 2000

24, Trent Smith vs. Kansas, 2001

24, Quentin Griffin vs. Baylor, 2002 24, Quentin Griffin vs. Tulsa, 2001

6, Quentin Griffin vs. Texas, 2000 4, Trent Smith vs. Kansas, 2001

4, Quentin Griffin vs. Baylor, 2002

4. Quentin Griffin vs. Tulsa. 2001

DEFENSE

Tackles

22, Rocky Calmus vs. Colorado, 1999 20, Rodney Rideau vs. Notre Dame, 1999 19, Lance Mitchell vs. Missouri, 2002

17, Brandon Everage vs. Colorado, 2002 17, Rocky Calmus vs. Texas A&M, 2000

Interceptions

3, J.T. Thatcher vs. Kansas, 2000

2, Mike Woods vs. Oklahoma State, 1999

2, Roy Williams vs. North Texas, 2001

2, Brandon Everage vs. Iowa State, 2002

2, Derrick Strait vs. Baylor, 2002

2, Brodney Pool at Iowa State, 2003

SPECIAL TEAMS

Field Goals 4, Trey DiCarlo vs. Texas A&M, 2002

3, Trey DiCarlo vs. Texas, 2003

3, Trey DiCarlo vs. North Texas, 2003

3, Tim Duncan vs. North Carolina, 2001

LONGEST PLAYS

75, Renaldo Works vs. Arkansas State, 2000#

72, Renaldo Works vs. North Texas, 2001#

63, Quentin Griffin vs. Colorado, 2002

62, Quentin Griffin vs. Texas Tech, 2002# 61, Quentin Griffin vs. Baylor, 2002

Pass Play

75, Hybl to Savage vs. Kansas State, 2001#

74, Heupel to Savage vs. Kanas State, 2000#

73, Heupel to Fagan vs. Oklahoma State, 1999

68, Hybl to Fagan vs. Texas A&M, 2002#

66, White to B. Jones vs. Oklahoma St., 2003#

73, Jeff Ferguson vs. Colorado, 1999

71, Jeff Ferguson vs. Air Force, 2001

66, Jeff Ferguson vs. Arkansas State, 2000

64, Jeff Ferguson vs. Texas, 1999

Punt Return

91, Antonio Perkins vs. Tulsa, 2002#

84, Antonio Perkins vs. UCLA, 2003#

82, Antonio Perkins vs. South Florida, 2002#

81, J.T. Thatcher vs. Oklahoma State, 1999

74, Antonio Perkins vs. UCLA, 2003#

70, Jarrail Jackson vs. Missouri, 1999# 69, Antonio Perkins vs. Missouri, 2003#

Kickoff Return

100, Mark Bradley at Iowa State, 2003#

93, J.T. Thatcher vs. Kansas State, 2000

89, Brandon Daniels vs. Notre Dame, 1999# 88, Antwone Savage vs. North Carolina, 2001#

81, Antwone Savage vs. Texas, 2002

Interception Return

85, J.T. Thatcher vs. Texas Tech, 2000#

75, Derrick Strait vs. Baylor, 2002# 64, Brandon Everage vs. Colorado, 2002

52, Derrick Strait vs. Baylor, 2002

Field Goal

47, Tim Duncan vs. Air Force, 2001

46, Trey DiCarlo vs. North Texas, 2003

46, Trey DiCarlo vs. Texas A&M, 2002

46, Tim Duncan vs. Texas Tech, 2000

46, Tim Duncan vs. Kansas State, 2000

45, Trey DiCarlo vs. Washington State, 2002

Fumble Return 69, Cory Heinecke vs. Air Force, 2001#

45, Eric Bassey vs. Alabama, 2002#

18, Roy Williams vs. Kansas State, 2001#

Team

Offense

First Downs

35 at Iowa State, 2003

33 vs. Texas A&M, 2003

32 vs. Fresno State, 2003 30 vs. Baylor, 2000 30 vs. Indiana State, 1999

30 Baylor, 1999 30 vs. Texas A&M, 1999

Rushing Yards 378 vs. Tulsa, 2002

342 vs. Texas A&M, 2003

329 vs. Texas Tech, 2002

301 vs. Iowa State, 1999 287 vs. Colorado, 2002*

Rushing Attempts 66 vs. lowa State, 2002 61 vs. Texas A&M, 2003

61 vs. Texas Tech, 2002

56 vs. Colorado, 2002 (2)

56 vs. Texas, 2000

Passing Yards

429 vs. Baylor, 1999

429 vs. Louisville, 1999

414 at Iowa State, 2003 390 vs. Mississippi, 1999 387 vs. Texas A&M, 2000

387 vs. Baylor, 1999

Pass Completions

39 vs. Tulsa, 2001

39 vs. Mississippi, 1999

38 vs. Baylor, 1999 34 vs. Texas A&M, 1999

33 vs. Texas Tech, 2001

Pass Attempts 58 vs. Colorado, 1999

56 vs. Baylor, 1999

54 vs. Mississippi, 1999

53 vs. Tulsa, 2001 53 vs. Texas A&M, 1999

Total Offense 639 vs. Texas A&M, 2003

613 at Iowa State, 2003

557 vs. Baylor, 1999 556 vs. Fresno State, 2003

552 vs. Texas, 2003 552 vs. Texas A&M, 1999

Points

77 vs. Texas A&M, 2003 68 vs. Texas-El Paso, 2002

65 vs. Texas, 2003

63 vs. Texas, 2000

60 vs. Texas Tech, 2002 59 vs. UCLA, 2003

58 vs. Tulsa, 2001

Defense

Fewest First Downs Allowed

3, Texas A&M, 2003

5, Iowa State, 2002

5, Texas A&M, 2001

6, Arkansas, 2001 7, Baylor, 2000

Fewest Rushing Yards Allowed

-7. Texas Tech. 2001

-7, Texas, 2000

4, Washington State, 2002

12, Texas Tech, 2002 17, Iowa State, 2002

Fewest Passing Yards Allowed

13, Arkansas, 2001

25, Baylor, 2000

32, Texas A&M, 2003 36, Indiana State, 1999 43, Iowa State, 2002

Fewest Pass Completions Allowed 2, Arkansas, 2001 (2-13)

2, Indiana State, 1999 (2-9)

4, Texas A&M, 2003 (4-32) 4, Iowa State, 2002 (4-22)

6, Colorado, 2002 (6-15)

Fewest Total Yards Allowed

50, Arkansas, 2001 (55 plays) 54, Texas A&M, 2003 (42 plays) 60, Iowa State, 2002 (45 plays)

94, Baylor, 2000 (58 plays) 132, Texas A&M, 2001 (50 plays)

Fewest Points Allowed

0 vs. Texas-El Paso, 2002 0 vs. Tulsa, 2002 0 vs. Tulsa, 2001

0 vs. Indiana State, 1999 0 vs. Missouri, 1999

Most Sacks

8, Texas Tech, 2002 7, Arkansas, 2001 6, Washington State, 2002

6, at Iowa State, 2003 6, at Colorado, 2003

Most Interceptions

5, Kansas, 2000 4, Texas, 2001

3, seven times

Most Turnovers Forced 7 vs. Texas-El Paso, 2000

7 vs. Kansas, 2000 6 vs. Texas, 2003

5 vs. Texas-El Paso, 2002 5 vs. Indiana State, 1999

Most Time of Possession

42:13 vs. Iowa State, 2002 40:27 vs. Texas Tech, 2001

39:16 vs. Texas Tech, 2002 38:29 vs. Texas A&M. 1999 38:03 vs. Colorado, 2002*

*Indicates Big 12 Championship game #Long play that resulted in touchdown

Offense	WR	LT	LG	С	RG	RT	TE	RB	QB	WR	FL
North Texas	Rankins	Messner	Chaisson	Bush	Joseph	Brown	Moses	Works	White	Jones	Clayton
Alabama	Rankins	Sims	Chaisson	Carter	Bush	Brown	Moses	K. Jones	White	Jones	Clayton
Fresno State	Rankins	Sims	Chaisson	Carter	Joseph	Brown	Donley	Works	White	Jones	Clayton
UCLA	Rankins	Sims	Chaisson	Carter	Joseph	Brown	Donley	Works	White	Jones	Clayton
Iowa State	Rankins	Sims	Chaisson	Carter	Joseph	Brown	Donley	Works	White	Jones	Clayton
Texas	Rankins	Sims	Chaisson	Carter	Joseph	Brown	Donley	Works	White	Runnels*	Clayton
Missouri	Rankins	Sims	Chaisson	Carter	Joseph	Brown	Wilson&	Peoples&	White	Jones&	Clayton
Colorado	Rankins	Sims	Chaisson	Carter	Joseph	Brown	Wilson^	Works	White	Jones	Clayton
Oklahoma State	Rankins	Sims	Chaisson	Carter	Joseph	Brown	Donley	Works	White	Runnels*	Clayton
Texas A&M	Rankins	Sims	Chaisson	Carter	Joseph	Brown	Wilson^	Jones	White	Runnels*	Clayton
Baylor	Rankins	Sims	Chaisson	Carter	Joseph	Brown	Donley	Jones	White	Jones	Clayton

Texas Tech

[&]amp; -denotes lined up in a five receiver set

Defense	DE	DT	DT	DE	SLB	MLB	WLB	СВ	SS	FS	СВ
North Texas	Jackson	Dvoracek	Klein	Cody	Jackson	Mitchell	Lehman	Strait	Nicholson	Pool	Perkins
Alabama	Jackson	Dvoracek	Harris	Cody	Jackson	Mitchell	Lehman	Strait	Nicholson	Everage	Perkins
Fresno State	Jackson	Dvoracek	Harris	Cody	Pool#	Mitchell	Lehman	Strait	Nicholson	Everage	Perkins
UCLA	Jackson	Dvoracek	Harris	Cody	Jackson	Chambers	Lehman	Bassey	Nicholson	Everage	Perkins
Iowa State	Jackson	Dvoracek	Harris	Cody	Pool#	Chambers	Lehman	Strait	Nicholson	Everage	Perkins
Texas	Jackson	Dvoracek	Harris	Cody	Pool#	Chambers	Lehman	Strait	Nicholson	Everage	Perkins
Missouri	Jackson	Dvoracek	Harris	Cody	Pool#	Chambers	Lehman	Strait	Nicholson	Everage	Perkins
Colorado	Jackson	Dvoracek	Harris	Birdine	Pool#	Chambers	Lehman	Strait	Nicholson	Everage	Perkins
Oklahoma State	Jackson	Dvoracek	Harris	Cody	Pool#	G. Allen	Lehman	Strait	Nicholson	Everage	Perkins
Texas A&M	Jackson	Dvoracek	Harris	Cody	Pool#	G. Allen	Lehman	Strait	Nicholson	Everage	Perkins
Baylor	Jackson	Dvoracek	Harris	Cody	Pool#	G. Allen	Lehman	Strait	Nicholson	Everage	Perkins
Texas Tech											

^{# -} opened with five defensive backs

^{* -} denotes started with a fullback

^{^ -} denotes lined up in a four receiver set

	UNT	UA	CSUF	UCLA	ISU	UT	MU	CU	osu	A&M	BU	TTU
Allen, Gayron	Х	Х	Х	Х	Х	Х	Х	Х	S-MLB	S-MLB	S-MLB	
Bassey, Eric	Х	Х	Х	Х	Х	Х	Х	Х	Х	Х	Х	
Birdine, Larry	Х	Х	Х	Х	Х	Х	Х	S-DE	Х	Х	Х	
Bradley, Mark	Х	Х	dnp	Х	Х	Х	Х	Х	Х	Х	Х	
Brown, Jammal	S-RT	S-RT	S-RT	S-RT								
Bush, Chris	S-C	S-RG	Х	Х	Х	Х	Х	Х	Х	Х	Х	
Carter, Jason	Х	dnp	Х	Х	Х	Х	dnp	Х	dnp	Х	Х	
Carter, Vince	dnp	S-C	S-C	S-C	S-C							
Chaisson, Kelvin	S-LG	S-LG	S-LG	S-LG								
Wayne Chambers	dnp	dnp	dnp	S-MLB	S-MLB	S-MLB	S-MLB	S-MLB	dnp 	dnp	X	
Chester, Chris	S-WR	C WD	X	dnp	dnp	dnp	dnp	dnp	X X	X	X X	
Clayton, Mark	S-WR S-DE	S-WR	S-WR	S-WR S-DE	S-WR S-DE							
Cody, Dan Dennison, Russell			3-DE		<u>3-DE</u>			dnp	S-DE			
DiCarlo, Trey	S-K	S-K	S-K	S-K								
Donley, Lance	X X	X X	S-TE	S-TE	S-TE	S-TE	S-TE	S-TE	S-TE	X X	S-TE	
Dvoracek, Dusty	S-DT	S-DT	S-TC	S-TE	S-DT	S-TE	S-TE	S-DT	S-DT	S-DT	S-DT	
Ekuri, Ntuna	Х	dnp	dnp	dnp	dnp							
Estus, Jerad	х х	Х	dnp	dnp	dnp	dnp	dnp	dnp	dnp	dnp	dnp	
Everage, Brandon	dnp	S-FS	S-FS	S-FS	S-FS							
Ferguson, Blake	S-P	S-P	S-P	S-P								
Harris, Tommie	Х	S-DT	S-DT	S-DT	S-DT							
Hickson, Donta	Х	dnp	Х	Х	Х	Х	Х	Х	Х	Х	Х	
Hurst, Smokey	Х	X	dnp	dnp	dnp	Х	dnp	dnp	dnp	Х	Х	
Ingram, Clint	Х	Х	Х	Х	dnp	dnp	dnp	Х	Х	Х	Х	
Jackson, Jonathan	S-DE	S-DE	S-DE	S-DE								
Jackson, Pasha	S-LB	S-LB	Х	S-LB	Х	dnp	dnp	dnp	Х	Х	Х	
Jones, Brandon	S-WR	S-WR	S-WR	S-WR	S-WR	Х	S-WR	S-WR	S-WR	Х	S-WR	
Jones, Kejuan	Х	S-RB	Х	Х	Х	Х	Х	Х	Х	S-RB	S-RB	
Joseph, Davin	S-RG	Х	S-RG	S-RG	S-RG	S-RG	S-RG	S-RG	S-RG	S-RG	S-RG	
Klein, Kory	S-DT	Х	Х	Х	Х	Х	Х	Х	Х	Х	Х	
Lehman, Teddy	S-LB	S-LB	S-LB	S-LB								
McCoy, Matt	Х	Х	Х	Х	Х	Х	Х	Х	Х	Х	Х	
McGruder, Lynn	Х	Х	Х	Х	dnp	Х	Х	Х	Х	Х	Х	
Messner, Chris	S-LT	Х	Х	Х	Х	Х	Х	dnp	Х	Х	Х	
Mitchell, Lance	S-LB	S-LB	S-LB	dnp	dnp	dnp	dnp	dnp	dnp	dnp	dnp	
Moses, James	S-TE	S-TE	Х	Х	Х	Х	Х	Х	Х	Х	Х	
Nicholson, Donte	S-SS	S-SS	S-SS	S-SS								
Peoples, Will	dnp	dnp	Х	Х	Х	Х	S-WR	Х	Х	Х	Х	
Perkins, Antonio	S-CB	S-CB	S-CB	S-CB								
Pool, Brodney	S-FS	Х	S-S	Х	S-S	S-S	S-S	S-S	S-S	S-S	S-S	
Poteat, Jowahn	Х	Х	X	Х	Х	Х	Х	Х	Х	Х	X	
Rankins, Jejuan	S-WR	S-WR	S-WR	S-WR								
Rayl, Brett	X	X	X	dnp	X	Х	dnp	dnp	dnp	dnp	dnp	
Rice, Jacob	S-LS	S-LS	S-LS	S-LS								
Roberts, Willie	Х	dnp	Х	dnp 	Х	X	dnp	dnp	X	X	X	
Runnels, J.D. Shelby, Brandon	S-HB	S-HB	X	X	X	S-FB	X	X	S-FB	S-FB	X	
	X	X	X	X	X S-LT	X	X	X	S-LT	X	X	
Sims, Wes Strait, Derrick	S-CB	S-LT S-CB	S-LT S-CB	S-LT dnp	S-CB	S-LT S-CB	S-LT S-CB	S-LT S-CB	S-CB	S-LT S-CB	S-LT S-CB	
Sublet, Vershon	X 2-CB	X 2-CB	X X	dnp	dnp	dnp	dnp	dnp	dnp	dnp	dnp	
Thibodeaux, Calvin	х х	x	х х	Х	х	х	dnp	х	х	Х	Х	
Townsend, Dan	х х	dnp	Х Х	X	Х Х	Х Х	Х	х х	х х	X	X	
Thompson, Michael	х	Х	X	X	Х Х	X	X	X	X	X	X	
Thompson, Paul	X	dnp	X	X	X	X	dnp	X	Х Х	X	X	
White, Jason	S-QB	S-QB	S-QB	S-QB								
Wilson, Travis	Х Х	У.	Х	Х Х	У.	Х	S-WR	S-WR	Х	S-WR	<u> 3-QВ</u> Х	
Works, Renaldo	S-RB	X	S-RB	S-RB	S-RB	S-RB	X	S-RB	S-RB	dnp	dnp	
rronaldo	0 110	^	5 115	5 115	5 115	O ND	^	5 110	O ND	up	anh	

Rushing (AttYdsTD)						
Орр.	Hickson	Runnels	Jones	Thompson	Works	White
North Texas	3-8-0	0-0-0	15-51-0	2-17-0	9-35-0	3-(-6)-0
Alabama	dnp	0-0-0	20-63-0	dnp	6-12-0	0-0-0
Fresno State	7-10-0	0-0-0	17-59-0	4-48-1	18-88-2	1-7-0
UCLA	3-18-10	0-0-0	15-58-0	1-7-0	11-36-2	5-(-7)-0
Iowa State	5-22-1	0-0-0	11-64-0	4-16-0	19-95-0	0-0-0
Texas	9-7-0	0-0-0	17-81-1	2-0-0	15-112-2	4-(-11)-0
Missouri	14-55-0	0-0-0	2-1-0	dnp	15-87-1	3-(-4)-0
Colorado	3-3-0	0-0-0	13-68-0	0-0-0	20-130-1	2-(-12)-0
Oklahoma State	6-30-0	0-0-0	22-86-2	0-0-0	19-103-0	3-2-1
Texas A&M	24-131-1	0-0-0	24-120-2	6-79-2	dnp	2-3-0
Baylor	3-13-0	0-0-0	14-53-1	4-17-0	dnp	5-(-44)-0
Texas Tech						

Passing (CompAttIntYdsTD)					
Opponent	Thompson	White			
North Texas	5-6-0-38-1	23-35-1-248-3			
Alabama	dnp	21-35-0-259-2			
Fresno State	1-1-0-5-0	25-37-0-338-4			
UCLA	0-0-0-0	17-25-2-243-2			
Iowa State	3-5-1-30-0	26-34-0-384-5			
Texas	3-3-0-73-0	17-21-0-290-4			
Missouri	dnp	20-34-1-278-2			
Colorado	0-0-0-0	19-28-0-248-3			
Oklahoma State	1-1-0-14-1	11-27-2-194-2			
Texas A&M	2-3-0-34-0	16-18-0-263-5			
Baylor	1-3-0-1-0	21-38-0-307-4			
Texas Tech					

Kicking Stats	F.0	F0.0	DAT
DiCarlo	FG	FG Seq.	PAT
North Texas	3-3	37 g, 40 g, 46 g	4-4
Alabama	2-3	34 g, 40 g, 31 ng	2-2
Fresno State	1-1	41 g	5-6
UCLA	1-1	41 g	8-8
Iowa State	2-2	32 g, 22 g	5-6
Texas	3-3	42 g, 24 g, 36 g	8-8
Missouri	2-2	19 g, 30 g	4-4
Colorado	2-2	42 g, 20 g	4-4
Oklahoma State	1-1	28 g	7-7
Texas A&M	0-0	N/A	11-11
Baylor	2-2	36 g, 20 g	5-5
Texas Tech	-		

Punting					
Ferguson (NoA	vg./Long)	50+	I-20	I-10	I-5
North Texas	4-41.5/46		1	1	1
Alabama	5-48.6/59		1	0	1
Fresno State	2-35.0/36		0	0	0
UCLA	5-41.6/57	1	1	0	0
Iowa State	4-44.0/51	2	1	0	0
Texas	2-41.0/42		0	0	0
Missouri	5-42.8/59	2	2	0	0
Colorado	2-52.0/53	2	1	1	0
Oklahoma State	3-41.7/55	1	1	1	0
Texas A&M	1-37.0/37		1		
Baylor	5-34.8/40		2		
Texas Tech					

Receivers (Rec	cYards-TD)											
	UNT	UA	FSU	UCLA	ISU	UT	MU	CU	OSU	A&M	BU	TTU
<u>Bradley</u>	0-0-0	4-83-0	dnp	0-0-0	2-48-1	0-0-0	0-0-0	0-0-0	1-14-1	1-15-0	2-25-0	
Clayton	2-14-0	3-54-1	5-110-1	5-118-0	7-93-2	8-190-1	8-110-1	6-96-2	6-96-1	7-166-3	6-112-2	
Donley	1-4-0	1-3-0	2-26-1	1-22-1	1-11-0	0-0-0	1-6-0	0-0-0	0-0-0	0-0-0	0-0-0	
Hickson	0-0-0	0-0-0	0-0-0	0-0-0	1-12-0	1-55-0	1-9-0	0-0-0	0-0-0	1-1-0	2-6-0	
B. Jones	10-121-1	7-86-1	7-75-1	2-16-0	2-15-0	1-17-0	1-45-0	3-79-1	3-84-2	0-0-0	4-79-1	
K. Jones	3-14-0	1-(-2)-0	1-18-0	2-11-0	1-21-0	1-7-0	0-0-0	3-23-0	1-4-0	0-0-0	0-0-0	
Moses	3-30-0	1-4-0	0-0-0	1-28-0	0-0-0	0-0-0	0-0-0	0-0-0	0-0-0	0-0-0	0-0-0	
Peoples	0-0-0	0-0-0	3-29-0	0-0-0	5-80-1	2-33-1	2-20-0	0-0-0	1-9-0	0-0-0	2-40-1	
Rankins	4-36-0	1-5-0	4-67-0	3-28-0	3-45-1	2-33-1	4-62-1	3-31-0	1-18-0	4-51-1	2-20-0	
Runnels	0-0-0	1-17-0	3-18-1	1-4-0	1-6-0	2-9-1	0-0-0	1-(-6)-0	0-0-0	2-20-0	1-8-0	
Townsend	0-0-0	0-0-0	0-0-0	0-0-0	1-9-0	0-0-0	0-0-0	0-0-0	0-0-0	0-0-0	0-0-0	
Works	1-9-0	0-0-0	1-1-0	1-4-0	2-32-0	2-8-0	3-26-0	2-14-0	0-0-0	dnp	dnp	
T. Wilson	4-58-1	2-9-0	0-0-0	1-12-1	3-42-0	1-11-0	0-0-0	1-11-0	0-0-0	3-44-1	3-18-0	

Defense (UT-AT-TT-TI	FL-FR-I-PBU	I-S)								
	UNT	UA	FSU	UCLA	ISU	UT	MU	CU	OSU	TAMU	TTU
Allen	2-0-2-1-0-0-0-1	0-0-0-0-0-0-0	2-2-4-0-0-0-0	0-0-0-0-0-0-0	4-0-4-0-0-0-0	0-0-0-0-0-0-0	0-2-2-0-0-0-1-0	0-0-0-0-0-0-0	3-5-8-1-0-0-1-1	3-3-6-1-0-0-0-1	1-8-9-3-0-0-0
Baker	dnp	dnp	1-1-2-0-0-0-0	2-0-2-0-0-0-1-0	1-0-1-0-0-0-0	2-0-2-0-0-0-0	0-0-0-0-0-0-0	0-0-0-0-0-0-0	0-0-0-0-0-0-0	0-2-2-0-0-0-0	0-1-1-1-0-0-0
Bassey	1-1-2-0-0-0-0	0-0-0-0-0-0-0	1-0-1-0-0-0-0	5-0-5-0-0-1-0-0	1-0-1-0-0-0-0	0-0-0-0-0-0-0	0-0-0-0-0-0-0	0-0-0-0-0-0-0	0-0-0-0-0-0-0	0-0-0-0-0-0-0	0-2-2-0-0-0-0
Birdine	1-1-2-0-0-0-0	1-0-1-1-0-0-0-1	2-0-2-1-0-1-0-1	1-1-2-2-0-0-0	3-0-3-1-0-0-0-1	1-0-1-0-0-0-0	1-3-4-1-0-0-0-0	1-0-1-1-0-0-0-0	1-0-1-0-0-0-0	0-0-0-0-0-0-0	0-1-1-0-0-0-0
Chambers	dnp	dnp	dnp	6-4-10-1-0-0-0-0	4-0-4-1-0-0-0-1	3-2-5-2-0-0-0	4-3-7-0-0-0-0	2-0-2-0-0-0-0	dnp	dnp	0-0-0-0-0-0-0
Cody	2-1-3-2-0-0-0-2	3-0-3-2-0-0-0-1	1-0-1-0-0-0-0	2-0-2-0-0-0-0	2-2-4-2-0-0-0	0-1-1-1-0-0-0-0	3-0-3-3-0-0-0-1	0-0-0-0-0-0-0	4-0-4-4-0-0-3	2-1-3-0-0-0-0	0-2-2-0-0-0-0
Dennison	0-1-0-0-0-0-0	0-0-0-0-0-0-0	0-1-1-0-0-0-0	0-0-0-0-0-0-0	1-0-1-0-0-0-0	3-1-4-2-0-0-0-0	1-0-1-0-0-0-0	0-0-0-0-0-0-0	0-1-1-0-1-0-0-0	1-0-1-0-0-0-0	0-0-0-0-0-0-0
Dvoracek	0-0-0-0-0-0-0	1-0-1-1-0-0-0-1	1-2-3-0-0-0-0	1-3-4-1-0-0-0-1	2-1-3-2-0-0-0-2	0-0-0-0-0-1-0	2-2-4-3-0-0-0-2	1-1-2-1-0-0-0-1	3-1-4-2-0-0-0-0	2-1-3-0-0-0-0	1-2-3-2-0-0-0
Everage	dnp	7-3-10-1-0-0-0	3-1-4-0-0-0-0	7-2-9-0-0-0-1-0	3-0-3-0-0-0-0	1-1-2-1-0-0-0-0	4-4-8-0-0-0-0-0	4-0-4-1-0-0-0-1	3-0-3-0-0-0-0	0-1-1-0-0-0-1-0	3-1-4-0-0-0-1-0
Harris	2-1-2-1-0-0-0	2-0-2-2-0-0-0-1	0-1-1-0-0-0-0	0-0-0-0-1-0-0-0	3-0-3-1-0-0-0-1	1-0-1-0-0-0-0	0-1-1-0-0-0-0	2-1-2-2-0-0-0	0-1-1-0-0-0-0	1-0-1-1-0-0-0-1	0-2-2-1-0-0-0
Ingram	1-0-0-0-0-0-0	0-0-0-0-0-0-0	0-2-2-0-0-0-0	1-0-1-0-0-0-0	dnp	dnp	dnp	0-0-0-0-0-0-0	0-0-0-0-0-0-0	0-0-0-0-0-0-0	0-0-0-0-0-0-0
P. Jackson	1-0-0-0-0-0-0	1-0-1-0-0-0-0	1-0-1-0-0-0-0	0-1-1-0-0-0-0	0-0-0-0-0-0-0	dnp	dnp	dnp	1-1-2-0-0-0-0	0-1-1-0-0-0-0	0-1-1-0-0-0-0
J. Jackson	1-0-0-0-0-0-1-0	3-0-3-1-0-0-0-1	0-2-2-0-0-0-0	2-1-3-0-0-0-1-0	1-3-4-1-0-0-0-0	5-1-6-2-0-1-2-1	1-1-2-1-0-0-0-1	3-1-4-1-0-0-0-1	2-0-2-0-1-0-0-0	2-1-3-0-0-0-0	0-2-2-0-0-0-0
Klein	0-1-0-0-0-0-0	1-0-1-1-0-0-0		0-1-1-0-0-0-0	1-0-1-1-0-0-0	0-1-1-0-1-0-0-0	0-0-0-0-0-0-0	1-1-2-0-0-0-0	0-1-1-0-0-0-0	0-0-0-0-0-0-0	0-0-0-0-0-0-0
Lehman	0-5-5-1-0-0-0	8-1-9-1-0-0-0	2-0-2-0-0-0-2-0	4-10-14-0-0-1-0-0	0-3-3-1-0-0-0-0	4-1-5-0-0-0-0	4-6-10-1-0-0-0-1	5-1-6-1-0-0-0-0	3-2-5-0-0-0-1-0	1-3-4-0-0-0-0	5-7-12-1-0-0-0
McCoy	1-2-3-0-0-1-0-0	0-0-0-0-0-0-0		1-1-2-0-0-0-0	0-0-0-0-0-0-0	1-0-1-0-0-0-0	0-2-2-0-0-0-0	0-0-0-0-0-0-0	0-1-1-0-0-0-0	0-0-0-0-0-0-0	3-4-7-0-1-1-0-0
McGruder	1-1-2-0-0-0-0	0-0-0-0-0-0-0	0-1-1-0-0-0-0	1-1-2-0-0-0-0	dnp	2-0-2-0-0-0-0	1-1-2-0-0-0-0	1-0-1-1-0-0-0-1	0-1-1-0-0-0-0	1-1-2-0-0-0-0	0-2-2-1-0-0-0
Nicholson	0-0-0-0-0-0-0	7-1-8-0-0-1-0-0	2-4-6-0-0-0-0	3-3-6-1-0-0-0-1	5-2-7-1-0-0-0-1	7-4-11-2-0-0-0-1	5-5-10-1-0-0-1-1	2-2-4-2-1-0-0-0	2-4-6-0-0-1-1-0	2-3-5-0-0-0-1-0	5-2-7-1-0-0-1-0
Perkins	1-2-3-1-0-0-0-0	3-0-3-0-0-1-0-0		1-1-2-0-0-0-0	3-0-3-0-0-0-0	0-1-1-0-0-0-1-0	1-0-1-0-0-0-0	5-0-5-1-0-1-1-0	4-1-5-0-0-0-1-0	0-1-1-0-0-0-0	2-0-2-0-0-0-0
Pool	3-8-11-0-0-0-0	2-0-2-0-0-0-0	2-1-3-0-0-1-0-0	0-3-3-0-0-0-1-0	2-0-2-1-0-2-0-0	2-2-4-0-0-1-1-0	3-1-4-1-0-0-2-0	4-0-4-0-0-0-0	4-4-8-0-0-0-0-0	1-1-2-1-0-0-0-1	4-3-7-2-0-0-1-0
Poteat	0-1-0-0-1-0-0-0	0-0-0-0-0-0-0	1-1-2-0-0-0-0	0-1-1-0-0-0-0	0-0-0-0-0-0-0	0-0-0-0-0-0-0	0-0-0-0-0-0-0	1-0-1-0-0-0-0	0-0-0-0-0-0-0	0-0-0-0-0-1-0	0-0-0-0-0-0-0
Shelby	0-0-0-0-0-0-0	0-0-0-0-0-0-0		0-1-1-0-0-0-0	1-0-1-0-0-0-0	0-0-0-0-0-0-0	1-1-2-0-0-0-0	1-0-1-0-0-0-0	0-0-0-0-0-0-0	0-0-0-0-0-0-0	0-0-0-0-0-0-0
Strait	3-4-7-2-0-0-1-0	3-1-4-0-0-0-0	1-0-1-0-0-0-0	dnp	3-1-4-0-1-0-0-0	8-3-11-1-2-1-3-0	4-2-6-0-0-1-2-0	6-2-8-0-0-0-0	2-2-4-0-0-0-2-0	1-1-2-0-1-0-1-0	4-1-5-3-0-0-1-0
Thibodeaux		0-0-0-0-0-0-0		0-1-1-0-0-0-0	0-0-0-0-0-0-0	0-1-1-0-0-0-0	dnp	2-0-2-1-0-0-0-1	0-1-1-0-0-0-0	2-1-3-2-0-0-0-1	0-0-0-0-0-0-0
Thompson	1-0-0-0-0-0-0	0-0-0-0-0-0-0	0-0-0-0-0-0-0	0-0-0-0-0-0-0	0-0-0-0-0-0-0	1-0-1-0-0-0-0	1-0-1-0-0-0-0	0-0-0-0-0-0-0	0-0-0-0-0-0-0	0-0-0-0-0-0-0	0-0-0-0-0-0-0

No. 1/1 Oklahoma 37, North Texas 3 Aug. 30 @ Norman, Okla.

Jason White, in his debut after a second reconstructive knee surgery, fired three touchdown passes and Oklahoma's defense was dominant in a 37-3 win over two-time defending Sun Belt Conference champion North Texas.

The first of three Trey DiCarlo field goals gave the Sooners a lead on their initial possession. Scoring strikes from White to Jejuan Rankins (three yards) and Brandon Jones (64 yards) quickly made the lead comfortable.

North Texas had no success against the OU defense. The Sooners recovered a fumble, intercepted a pass and logged three sacks. Derrick Strait had seven tackles, a forced fumble and a pass deflection to spearhead the effort.

Oklahoma built a 30-0 lead before a late North Texas drive yielded a field goal. Reserve quarterback Paul Thompson then led a final scoring drive for OLL

Box Score (Final)

by Quarters 1 2 3 4 Score

North Texas....... 0 0 0 3 - 3 Record: (0-1) Oklahoma....... 10 13 7 7 - 37 Record: (1-0)

Scoring Summary:

1st quarter

10:23 OU - DiCarlo, Trey 37 yd field goal, 10-56 4:37, NT 0 - OU 3

5:48 OU - Rankins, J. 3 yd pass from White, J. (DiCarlo kick), 4-24 1:35, NT 0 - OU 10 2nd quarter

13:26 OU - Jones, B. 64 yd pass from White, J. (DiCarlo kick), 2-84 0:32, NT 0 - OU 17 8:29 OU - DiCarlo, Trey 40 yd field goal, 8-14 3:20, NT 0 - OU 20

:13 OU - DiCarlo, Trey 46 yd field goal, 7-37 1:23, NT 0 - OU 23

3rd quarter

5:52 OU - Wilson, T. 13 yd pass from White, J. (DiCarlo kick), 7-39 2:49, NT 0 - OU 30 4th quarter

9:03 NT - Bazaldua, Nick 34 yd field goal, 9-66 2:18, NT 3 - OU 30

4:49 OU - Rankins 7 pass from Thompson, P. (DiCarlo kick), 10-56 4:08, NT 3 - OU 37

	NT	OU
FIRST DOWNS	11	21
RUSHES-YARDS (NET)	35-75	32-105
PASSING YDS (NET)	79	286
Passes Att-Comp-Int	25-7-1	41-28-1
TOTAL OFFENSE PLAYS-YARDS	60-154	73-391
Fumble Returns-Yards	0-0	0-0
Punt Returns-Yards	2-1	5-51
Kickoff Returns-Yards	4-91	2-34
Interception Returns-Yards	1-9	1-0
Punts (Number-Avg)	7-42.4	5-33.2
Fumbles-Lost	3-1	0-0
Penalties-Yards	5-34	6-70
Possession Time	28:54	31:06
Third-Down Conversions	2 of 14	4 of 14
Fourth-Down Conversions	0 of 3	1 of 2
Red-Zone Scores-Chances	1-1	4-4
Sacks By: Number-Yards	1-9	3-18

RUSHING: North Texas-Bishop, Roy 9-53; Cobbs, Patrick 15-38; Branch, Ja'Mel 3-5; Baldwin 1-2; Moore, Kevin 1-2; Hall, Scott 1-minus 1; Team 1-minus 11; Smith, Andrew 4-minus 13. Oklahoma-Jones, Kejuan 15-51; Works, Renaldo 9-35; Thompson, Paul 2-17; Hickson, Donta 3-8; White, Jason 3-minus 6.

PASSING: North Texas-Hall, Scott 5-16-0-71; Smith, Andrew 2-9-1-8. Oklahoma-White, Jason 23-35-1-248; Thompson, Paul 5-6-0-38.

RECEIVING: North Texas-Quinn, Johnny 2-37; Bishop, Roy 1-28; Thrash, Michael 1-9; Baldwin 1-4; Claborn, Justin 1-2; Cobbs, Patrick 1-minus 1. Oklahoma-Jones, Brandon 10-121; Wilson, Travis 4-58; Rankins, Jejuan 4-36; Moses, James 3-30; Jones, Kejuan 3-14; Clayton, Mark 2-14; Works, Renaldo 1-9; Donley, Lance 1-4.

INTERCEPTIONS: North Texas-Buckles, Jonas 1-9. Oklahoma-McCoy, Matt 1-0.

FUMBLES: North Texas-Hickmon, Michael 1-0; Branch, Ja'Mel 1-1; Team 1-0. OU-None.

No. 1/1 Oklahoma 20, Alabama 13 Sept. 6 @ Tuscaloosa, Ala.

A faked punt and a long scoring play on the ensuing play spurred the Sooners to a 20-13 victory over Alabama. It was the first game in Tuscaloosa for Crimson Tide coach Mike Shula.

With just less than five minutes remaining, and OU facing a fourth-and-10 from its own 30, Bob Stoops showed his nerves of steel by calling for the fake. P Blake Ferguson hit Michael Thompson on a pass play that went for 22 yards. On the next snap, Jason White fired a 47-yard bomb to Brandon Jones for the Sooners' final touchdown.

The Oklahoma lead stood at 20-10 and, despite a sprited comeback attempt by the Crimson Tide, the Sooners had the game in hand.

OU's defense logged six sacks and two interceptions to compliment the bigplay offense and strong kicking of Ferguson and Trey DiCarlo.

Score by Quarters 1 2 3 4 Score

Oklahoma............ 6 7 7 0 - 20 Record: (2-0) ALABAMA.............. 0 3 7 3 - 13 Record: (1-1)

Scoring Summary:

1st quarter

12:22 OU - Trey DiCarlo 34 yd field goal, 7-16 2:32, OU 3 - ALABAMA 0 7:10 OU - Trey DiCarlo 40 yd field goal, 9-31 3:13, OU 6 - ALABAMA 0 2nd guarter

4:55 ALA. - Brian Bostick 44 yd field goal, 11-51 5:32, OU 6 - ALABAMA 3 3:54 OU - M. Clayton 46 yd pass from J. White (DiCarlo kick), 3-81 1:01, OU 13 - UA 3 3rd quarter

6:53 ALA. - T. Luke 20 yd pass from B. Croyle (Bostick kick), 6-80 1:28, OU 13 - UA 10 4:31 OU - B. Jones 47 yd pass from J. White (DiCarlo kick), 5-69 2:22, OU 20 - UA 10 4th 01:32 ALA. - Bostick 36 yd field goal, 13-44 2:45, OU 20 - ALA. 13

-		OU	ALABAMA
	FIRST DOWNS	13	19
	RUSHES-YARDS (NET)	27-74	32-108
	PASSING YDS (NET)	281	195
	Passes Att-Comp-Int	36-22-0	42-24-2
	TOTAL OFFENSE PLAYS-YARDS	63-355	74-303
-	Fumble Returns-Yards	0-0	0-0
	Punt Returns-Yards	4-3	2-5
	Kickoff Returns-Yards	3-59	2-40
	Interception Returns-Yards	2-0	0-0
	Punts (Number-Avg)	6-44.3	7-34.9
	Fumbles-Lost	0-0	3-0
	Penalties-Yards	3-20	4-20
	Possession Time	30:30	29:30
	Third-Down Conversions	4 of 16	5 of 17
	Fourth-Down Conversions	1 of 2	2 of 2
	Red-Zone Scores-Chances	1-2	2-2
	Sacks By: Number-Yards	5-32	0-0

RUSHING: Oklahoma-Kejuan Jones 20-63; Renaldo Works 6-12; TEAM 1-minus 1. Alabama-Shaud Williams 17-91; Ray Hudson 3-13; Brodie Croyle 10-12; Kenneth Darby 1-minus 2; Team 1-minus 6.

PASSING: Oklahoma-Jason White 21-35-0-259; Blake Ferguson 1-1-0-22. Alabama-Brodie Croyle 24-42-2-195.

RECEIVING: Oklahoma-Brandon Jones 7-86; Mark Bradley 4-83; Mark Clayton 3-54; Travis Wilson 2-9; Micha Thompson 1-22; J.D. Runnels 1-17; Jejuan Rankins 1-5; James Moses 1-4; Lance Donley 1-3; Kejuan Jones 1-minus 2. Alabama-Dre Fulgham 4-59; Triandos Luke 4-48; Shaud Williams 4-8; Zach Fletcher 2-23; Brandon Greer 2-17; Clint Johnston 2-15; Tim Castille 2-7; Kenneth Darby 2-5; Ray Hudson 1-7; Lance Taylor 1-6.

INTERCEPTIONS: Oklahoma-Dont Nicholson 1-0; Antoni Perkins 1-0. Alahama-None

No. 1/1 Oklahoma 52, Fresno State 28 Sept. 13 @ Norman, Okla.

Oklahoma was nearly perfect in the first half, roaring to a 38-0 lead, then the Sooners coasted in with a 52-28 victory.

Jason White was brilliant, connecting on 25-of-37 passes for 338 yards, four touchdowns and no interceptions. The Sooners got a field goal on their first drive, then scored touchdowns on their next seven. Fresno punted the first five times it had the ball, then saw the first half clock expire on its sixth and final possession of the half.

OU rushed for 212 yards, its best total of the season to date, and piled up 32 first downs. OU gained 556 total yards, the second-highest total of the Bob Stoops era.

Box Score (Final)

Score by Quarters 1 2 3 4 Score

Fresno State....... 0 0 7 21 - 28 Record: (1-2) Oklahoma........ 16 22 0 14 - 52 Record: (3-0)

Scoring Summary:

1st Quarter

13:36 OU - Trey DiCarlo 41 yd field goal, 6-57 1:24, FS 0 - OU 3

8:32 OU - J.D. Runnels 2 yd pass from J. White (kick blocked), 10-65 3:46, FS 0 - OU 9 1:12 OU - Renaldo Works 6 yd run (Trey DiCarlo kick), 11-71 4:54, FS 0 - OU 16

2nd Quarter

 $8:\!37$ OU - B. Jones 13 yd pass from White (Matt McCoy rush), 12-82 4:55, FS 0 - OU 24

3:48 OU - Renaldo Works 15 yd run (DiCarlo kick), 7-87 3:15, FS 0 - OU 31

:35 OU - M. Clayton 17 yd pass from J. White (DiCarlo kick), 5-32 0:58, FS 0 - OU 38 3rd Quarter

 $9:\!06\;\text{FS}$ - Berrian 11 yd pass from Grady (Visintainer $\;$ kick), 4-45 1:10, FS 7 - OU 38 4th Quarter

13:28 OU - Donley 14 yd pass from White (DiCarlo kick), 8-76 3:12, FS 7 - OU 45

11:22 FS - Sumlin 5 yd run (Visintainer kick), 5-67 1:53, FS 14 - OU 45

7:56 OU - Thompson 4 yd run (DiCarlo kick), 8-80 3:26, FS 14 - OU 52

4:35 FS - Vercher 3 yd pass from Grady (Visintainer, B kick), 8-61 3:11, FS 21 - OU 52

1:02 FS - Wright 24 yd run (Visintainer kick), 4-34 1:48, FS 28 - OU 52

	FS	OU
FIRST DOWNS	13	32
RUSHES-YARDS (NET)	22-123	48-212
PASSING YDS (NET)	142	344
Passes Att-Comp-Int	31-20-1	38-26-0
TOTAL OFFENSE PLAYS-YARDS	53-265	86-556
Fumble Returns-Yards	0-0	0-0
Punt Returns-Yards	3-38	4-26
Kickoff Returns-Yards	5-101	1-14
Interception Returns-Yards	0-0	1-0
Punts (Number-Avg)	6-39.8	4-22.5
Fumbles-Lost	0-0	1-0
Penalties-Yards	8-80	9-79
Possession Time	24:02	35:58
Third-Down Conversions	5 of 13	11 of 18
Fourth-Down Conversions	0 of 0	2 of 2
Red-Zone Scores-Chances	3-3	8-8
Sacks By: Number-Yards	1-7	1-4

RUSHING: Fresno State-Wright 8-83; Sumlin 11-35; Davis 1-4; Grady 2-1. OU-Works 18-88; Jones 17-59; Thompson 4-48; Hickson 7-10; White 1-7; B. Jones 1-0. PASSING: Fresno State-Grady 20-31-1-142. OU-White 25-37-0-338; Thompson 1-1-0-6. RECEIVING: Fresno State-Berrian 6-24; Jennings 3-27; Spach 3-14; Wright 2-8; Greco 1-32; Jamison, J 1-17; Sumlin 1-9; Jones 1-6; Vercher 1-3; Davis, Marque 1-2. OU-B. Jones 7-75; Clayton 5-110; Rankins 4-67; Peoples 3-29; Runnels 3-18; Donley 2-26; Jones 1-18; Works 1-1

INTERCEPTIONS: Fresno State-None. Oklahoma-Brodney Pool 1-0. FUMBLES: Fresno State-None. Oklahoma-Kejuan Jones 1-0.

No. 1/1 Oklahoma 59, UCLA 24 Sept. 20 @ Norman, Okla.

Antonio Perkins set NCAA records with 277 punt return yards and three punt returns for touchdowns as Oklahoma cruised past UCLA, 59-24.

OU trailed for the first time in five games when the visiting Bruins led 10-7 after one quarter, but the Sooners put up 21 unanswered points in the second frame, including TD returns of 74 and 84 yards by Perkins, to all but decide the issue

Jason White was on again. The OU quarterback threw for 243 yards and two touchdowns in directing an efficient Sooner offense. Oklahoma mounted 354 yards despite being deprived of three possessions by Perkins' heroics. The OU defense also scored a touchdown on Eric Bassey's 34-yard interception return.

Box Score (Final) Score by Quarters	1 2 3 4 Score	
UCLA	10 0 14 0 - 24	Record: (1-2)
Oklahoma	7 21 14 17 - 59	Record: (4-0)

Scoring Summary:

1st Quarter

8:24 OU - Works 15 yd run (DiCarlo kick), 11-57 4:30, UCLA 0 - OU 7 2:35 UCLA - Medlock 48 yd field goal, 14-50 5:49, UCLA 3 - OU 7 :55 UCLA - White 11 yd run (Medlock kick), 1-6 0:06, UCLA 10 - OU 7 2nd Ouarter

12:11 OU - Wilson 12 yd pass from White (DiCarlo kick), 8-80 3:44, UCLA 10 - OU 14

10:14 OU - Perkins 74 yd punt return (DiCarlo kick), , UCLA 10 - OU 21

4:17 OU - Perkins 84 yd punt return (DiCarlo kick), , UCLA 10 - OU 28

3rd Quarte

11:10 OU - Donley from White, Jason (DiCarlo kick), 3-30 1:27, UCLA 10 - OU 35 5:39 UCLA - Drew 3 yd run (Medlock kick), 13-76 5:20, UCLA 17 - OU 35 :19 OU - Bassey 34 yd interception return (DiCarlo), UCLA 17 - OU 42 :07 UCLA - Drew 91 yd kickoff return (Medlock kick), UCLA 24 - OU 42 4th Quarter

10:09 OU - Works 1 yd run (DiCarlo kick), 11-80 4:58, UCLA 24 - OU 49 7:53 OU - DiCarlo 41 yd field goal, 4-2 1:30, UCLA 24 - OU 52

.....

2:39 OU - Perkins 65 yd punt return (DiCarlo kick), UCLA 24 - OU 59

UCLA OU	
NS 16 17	
ARDS (NET) 39-127 35-111	
DS (NET) 144 243	
Comp-Int 34-18-2 25-17-	2
ENSE PLAYS-YARDS73-271 60-354	ļ
ırns-Yards 0-0 1-14	
s-Yards 2-0 7-277	
ns-Yards 4-129 1-14	
Returns-Yards 2-72 2-34	
per-Avg) 9-48.9 5-41.6	
st 3-1 2-0	
rds 7-46 8-56	
Time 30:42 29:18	
Conversions 5 of 17 6 of 14	ļ
Conversions 1 of 1 1 of 1	
cores-Chances 2-3 3-3	
umber-Yards 1-3 2-21	
rds	14

RUSHING: UCLA-White,Manuel 19-66; Drew, Maurice 5-41; Ebell,Tyler 9-22; Olson,Drew 6-minus 2. Oklahoma-Jones, Kejuan 15-58; Works, Renaldo 11-36; Hickson, Donta 3-17; Thompson, Paul 1-7; White, Jason 5-minus 7. PASSING: UCLA-Olson,Drew 18-34-2-144. Oklahoma-White, Jason 17-25-2-243. RECEIVING: UCLA-Bragg,Craig 10-87; White,Manuel 2-19; Smith,Ryan 2-19; Taylor,Junior 2-13; Lewis,Marcedes 1-5; Norton,Pat 1-1. Oklahoma-Clayton, Mark 5-118; Rankins, Jejuan 3-28; Jones, Brandon 2-16;

Jones, Kejuan 2-11; Moses, James 1-28; Donley, Lance 1-22; Wilson, Travis 1-12; Works, Renaldo 1-4; Runnels, J.D. 1-4.

INTERCEPTIONS: UCLA-Clark, Matthew 1-0; Havner, Spencer 1-72. Oklahoma-Lehman, Teddy 1-0; Bassey, Eric 1-34.

FUMBLES: UCLA-White, Manuel 1-1; Lewis, Marcedes 1-0; Olson, Drew 1-0.

No. 1/1 Oklahoma 53, Iowa State 7 Oct. 4 @ Ames, Iowa

Jason White riddled Iowa State and the Sooner defense stymied the Cyclones in an impressive OU victory.

White hit on 26-of-34 passes for 384 yards and five touchdowns with no interceptions. His TD total tied the school record and his yardage ranked as No. 4 in school history.

The OU defense logged six sacks, two interceptions and a fumble recovery. Eleven of Iowa State's 14 possessions failed to crack midfield.

Mark Bradley made the first kickoff return of his career a memorable one. He raced 100 yards for a touchdown and the longest kickoff return of the Bob Stoops era.

Box Score (Final) Score by Quarters	1 2 3 4 Score
Oklahoma Sooners	3 19 10 21 - 53 Record: (5-0,1-0)
Iowa State	0 0 0 7 - 7 Record: (2-3,0-1)

Scoring Summary:

1st Quarter

 $8{:}27~\text{OU}$ - DiCarlo, Trey 32 yd field goal, $8{\text -}47~3{:}47,~\text{OU}~3$ - IS 0

2nd Quarter

 $9:\!53$ OU - Rankins 15 yd pass from White (DiCarlo kick failed), 8-79 4:05, OU 9 - IS 0 04:33 OU - Bradley 39 yd pass from White (DiCarlo kick), 1-39 0:08, OU 16 - IS 0 00:28 OU - Clayton 24 yd pass from White (pass failed), 6-63 2:35, OU 22 - IS 0 3rd Quarter

10:50 OU - Peoples 45 yd pass from White (DiCarlo kick), 4-67 0:51, OU 29 - IS 0 03:18 OU - DiCarlo 22 yd field goal, 13-78 6:02, OU 32 - IS 0

4th Quartei

12:18 OU - Clayton 12 yd pass from White (DiCarlo kick), 8-71 3:50, OU 39 - IS 0 10:48 IS - Billups,Jamain 77 yd interception return (Benike kick), , OU 39 - IS 7

10:34 OU - Bradley, 100 yd kickoff return (DiCarlo kick), , OU 46 - IS 7

1:10 OU - Hickson 5 yd run (DiCarlo kick), 15-91 7:10, OU 53 - IS 7

	OU	ISU
FIRST DOWNS	35	10
RUSHES-YARDS (NET)	41-199	31-88
PASSING YDS (NET)	414	146
Passes Att-Comp-Int	39-29-1	26-10-2
TOTAL OFFENSE PLAYS-YARDS	80-613	57-234
Fumble Returns-Yards	0-0	0-0
Punt Returns-Yards	31	2-9
Kickoff Returns-Yards	2-113	8-117
Interception Returns-Yards	2-2	1-77
Punts (Number-Avg)	4-44.0	8-41.5
Fumbles-Lost	2-0	2-1
Penalties-Yards	8-56	5-53
Possession Time	36:54	23:06
Third-Down Conversions	6 of 12	1 of 13
Fourth-Down Conversions	0 of 0	0 of 2
Red-Zone Scores-Chances	5-6	0-0
Sacks By: Number-Yards	6-40	0-0

RUSHING: Oklahoma-Works 19-95; Jones 11-64; Hickson 5-22; Thompson 4-16; Clayton 1-3; TEAM 1-minus 1.

Iowa State-Flynn 19-49; Wagner 8-26; Hicks 3-16; Danielsen 1-minus 3.

PASSING: Oklahoma-White $\frac{2}{6}$ -34-0-384; Thompson 3-5-1-30. lowa State-Flynn 6-17-2-88; Love 3-8-0-19; Wagner 1-1-0-39.

RECEIVING: Oklahoma-Clayton 7-93; Peoples 5-80; Rankins 3-45; Wilson 3-42; Bradley 2-48; Works 2-32; Jones 2-15; Jones 1-21; Hickson 1-12; Donley 1-11; Townsend 1-9; Runnels 1-6. Iowa State-Young 2-48; Danielsen 2-45; Whitver 2-29; Banks-Bursey 2-13; Miller 1-6; Montgomery 1-5.

INTERCEPTIONS: Oklahoma-Pool 2-2. Iowa State-Billups 1-77.

FUMBLES: Oklahoma-Perkins 1-0; Peoples 1-0.

Iowa State-Whitver, Jack 1-1; Flynn, Austin 1-0.

No. 1/1 Oklahoma 65, No. 11/11 Texas 13 Oct. 11 @ Dallas, Texas

The 98th meeting in this college football classic turned out to be the most lop-sided. Oklahoma posted the most points and widest victory margin ever in the Red River Shootout.

Derrick Strait starred for the defense with a career-high 11 tackles, three passes broken up, two fumble recoveries and one interception. He returned the pick 30 yards to set up OU's first touchdown. It was the first of six Texas turnovers. The Sooners converted five into points.

Jason White led the potent Oklahoma offense by hitting on 17-of-21 passes for 290 yards with four touchdowns and no interceptions. Mark Clayton had eight grabs for a school record 190 yards and one touchdown, while Renaldo Works rushed 15 times for 112 yards and two scores.

It was the fourth straight win for OU over Texas and the fourth straight game in which the Sooners eclipsed 50 points. The latter is a first in school history.

Box Score (Final)			_			
Quarters	1	2	3	4	Score	
Oklahoma	14	23	14	14	- 65	Record: (6-0,2-0)
Texas	7	6	0	0	- 13	Record: (4-2,1-1)

Scoring Summary:

1st Quarter

14:26 OU - Works 6 yd run (DiCarlo kick), 1-6 0:04, OU 7 - UT 0

10:31 UT - Benson 2 yd run (Mangum kick), 6-44 2:41, OU 7 - UT 7

3:54 OU - Runnels 5 yd pass from White (DiCarlo kick), 6-35 2:58, OU 14 - UT 7 2nd Quarter

13:21 OU - DiCarlo 42 yd field goal, 10-74 3:53, OU 17 - UT 7

7:01 OU - DiCarlo 24 yd field goal, 8-62 4:30, OU 20 - UT 7

6:09 OU - Jackson 21 yd interception return (DiCarlo kick), , OU 27 - UT 7

3:12 UT - Youn 27 yd run (Mangum kick failed), 6-65 2:57, OU 27 - UT 13

 $1:\!20~\text{OU}$ - Peoples 20 yd pass from White (DiCarlo kick), 4-72 1:52, OU 34 - UT 13

00:00 OU - DiCarlo 36 yd field goal, 4-25 0:41, OU 37 - ÚT 13

3rd Quarte

8:20 OU - Rankins 15 yd pass from White (DiCarlo kick), 12-80 6:40, OU 44 - UT 13 2:10 OU - Works 54 yd run (DiCarlo kick), 1-54 0:12, OU 51 - UT 13 4th Quarter

 $14:\!53$ OU - Clayton 38 yd pass from White (DiCarlo kick), 4-52 1:22, OU 58 - UT 13 2:06 OU - Jones, Kejuan 1 yd run (DiCarlo kick), 8-23 4:20, OU 65 - UT 13

OH HT

	UU	UI
FIRST DOWNS	25	17
RUSHES-YARDS (NET)	47-189	34-171
PASSING YDS (NET)	363	156
Passes Att-Comp-Int	24-20-0	30-15-3
TOTAL OFFENSE PLAYS-YARDS	.71-552	64-327
Fumble Returns-Yards	1-1	0-0
Punt Returns-Yards	2-16	1-4
Kickoff Returns-Yards	2-34	8-159
Interception Returns-Yards	3-51	0-0
Punts (Number-Avg)	2-41.0	4-43.0
Fumbles-Lost	2-1	4-3
Penalties-Yards	9-70	11-112
Possession Time	36:23	23:37
Third-Down Conversions	8 of 14	4 of 12
Fourth-Down Conversions	1 of 2	0 of 2
Red-Zone Scores-Chances	7-8	1-2
Sacks By: Number-Yards	2-18	3-21

RUSHING: Oklahoma-Works 15-112; Jones 17-81; Hickson 9-7; Thompson 2-0; White 4-minus 11. Texas-Young 15-127; Benson 12-21; Robin 6-19; Mock 1-4.

PASSING: Oklahoma-White 17-21-0-290; Thompson 3-3-0-73. Texas-Young 11-21-2-135; Mock 4-9-1-21.

RECEIVING: Oklahoma-Clayton 8-190; Rankins 2-33; Peoples 2-33; Runnels,

J.D. 2-9; Works 2-8; Hickson 1-55; Jones 1-17; Wilson 1-11; Jones 1-7. Texas-Williams 7-89; Thomas 2-19; Scaife 2-16; Robin 2-12; Benson 1-15; Matthews 1-5.

INTERCEPTIONS: Oklahoma-Strait 1-30; Pool, Brodney 1-0; Jackson 1-21. Texas-None. FUMBLES: Oklahoma-Perkins 1-1; Bradley 1-0. Texas-Young 2-1; Mock 1-1; Benson 1-1.

No. 1/1 Oklahoma 34, No. 24/RV Missouri 13 Oct. 18 @ Norman, Okla.

Antonio Perkins' record-tying punt return highlighted a second-quarter eruption that vaulted Oklahoma past Missouri, 34-13.

Perkins' return, a 69-yarder, was the third of three touchdowns that OU scored over the final seven minutes of the first half. The Sooners used the spurt to pull away from a 10-10 tie to a 31-10 halftime cushion.

It marked the seventh punt return touchdown for the Lawton, Okla., junior, and the fourth of the season. Both tie NCAA records.

The OU defense gave up some yards initially, but then choked off the Missouri offense. The Tigers got 202 of their 266 total yards and 10 of their 14 first downs in the first half.

Box Score (Final)

Score by Quarters 1 2 3 4 Score

Missouri..... 3 7 0 3 - 13 Record: (5-2-0,1-2) 7 24 3 0 - 34 Record: (7-0-0,3-0) Oklahoma.....

Scoring Summary:

1st Quarter

9:08 OU - Works 1 yd run (DiCarlo kick), 11-72 4:50, MU 0 - OU 7 3:11 MU - Matheny 26 yd field goal, 14-73 5:57, MU 3 - OU 7 2nd Quarter

11:55 OU - DiCarlo 19 yd field goal, 9-90 2:27, MU 3 - OU 10

9:40 MU - Smith 26 yd run (Matheny kick), 5-76 2:10, MU 10 - OU 10

6:54 OU - Clayton 39 yd pass from White DiCarlo kick), 1-39 0:11, MU 10 - OU 17

2:40 OU - Rankins 30 yd pass from White (DiCarlo kick), 6-82 1:54, MU 10 - OU 24

1:02 OU - Perkins 69 yd punt return (DiCarlo kick), , MU 10 - OU 31

3rd Quarter

3:17 OU - DiCarlo 30 yd field goal, 11-42 4:47, MU 10 - OU 34

4th Quarter

3:19 MU - Matheny 25 yd field goal, 4-2 1:55, MU 13 - OU 34

	MU	OU
FIRST DOWNS	14	20
RUSHES-YARDS (NET)	35-77	35-146
PASSING YDS (NET)	189	278
Passes Att-Comp-Int	35-16-1	34-20-1
TOTAL OFFENSE PLAYS-YARDS	70-266	69-424
Fumble Returns-Yards	0-0	0-0
Punt Returns-Yards	0-0	5-121
Kickoff Returns-Yards	4-80	4-82
Interception Returns-Yards	1-24	1-0
Punts (Number-Avg)	8-41.0	5-42.8
Fumbles-Lost	0-0	0-0
Penalties-Yards	8-62	5-40
Possession Time	30:07	29:53
Third-Down Conversions	5 of 19	3 of 14
Fourth-Down Conversions	1 of 2	2 of 4
Red-Zone Scores-Chances	2-2	3-3
Sacks By: Number-Yards	2-13	5-28

RUSHING: Missouri-Smith 17-50; Nash 8-16; Abron 10-11. Oklahoma-Works 15-87; Hickson 14-55; Clayton 1-7; Jones 2-1; White 3-minus 4.

PASSING: Missouri-Smith 15-31-1-180; Riccio 1-3-0-9; Harvey 0-1-0-0. Oklahoma-White 20-34-1-278.

RECEIVING: Missouri-Outlaw 4-51; Omboga 3-22; Ekwerekwu 2-66; Abron 2-14; McCoy, 2-14; James 1-13; Nash 1-5; Coffey 1-4. Oklahoma-Clayton 8-110; Rankins 4-62; Works 3-26; Peoples 2-20; Jones 1-45; Hickson 1-9; Donley 1-6.

INTERCEPTIONS: Missouri-Harrington 1-24. Oklahoma-Strait 1-0.

FUMBLES: Missouri-None. Oklahoma-None.

No. 1/1 Oklahoma 34, Colorado 20 Oct. 25 @ Boulder, Colo.

Mark Clayton turned a cruiser turned nailbiter into a more comfortable Oklahoma win with some late-game heroics. The Sooners prevailed, 34-20.

Oklahoma had led by 14-0 and 27-7 counts, but the upstart Buffaloes would not go away. CU closed to within 27-20 with5:03 left before Clayton took center stage.

On the ensuing drive, OU faced a third-an-six from its own 41. QB Jason White found Clayton with a short pass and the junior receiver ran 59 yards for a

OU was dominant for much of the game, but hindered itself with an uncharacteristic three fumbles lost. The Sooners had lost just one for the season entering the game.

Renaldo Works ran 130 yards on 20 carries and the OU defense gave just 227 total yards to CU. The Buffs had just 99 yards at halftime, including a mere 22 on the ground in 15 attempts. Colorado QB Joel Klatt absorbed seven

Box Score (Final)

Score by Quarters 1 2 3 4 Score

Oklahoma Sooners.... 14 3 10 7 - 34 Record: (8-0.4-0) COLORADO..... 7 0 0 13 - 20 Record: (3-5,1-3)

Scoring Summary:

1st Quarter

11:49 OU - Jones 54 yd pass from White(DiCarlo kick), 3-63 0:59, OU 7 - CU 0

6:03 OU - Works, Renaldo 2 yd run (DiCarlo kick), 4-70 2:29, OU 14 - CU 0

1:54 CU - Hackett 3 yd pass from Klatt (Crosby kick), 9-56 4:01, OU 14 - CU 7

4:15 OU - DiCarlo 42 vd field goal, 6-36 2:39, OU 17 - CU 7

3rd Quarter

8:17 OU - DiCarlo 20 yd field goal, 13-77 6:43, OU 20 - CU 7

1:37 OU - Clayton 15 yd pass from White (DiCarlo kick), 4-39 1:22, OU 27 - CU 7 4th Quarter

11:41 CU - Calhoun 21 yd pass from Klatt (Crosby kick), 11-76 4:51, OU 27 - CU 14 5:03 CU - McCoy 9 yd pass from Klatt (Crosby kick blocked), 9-61 3:45, OU 27 - CU 20 1:59 OU - Clayton 59 yd pass from White (DiCarlo kick), 5-75 3:00, OU 34 - CU 20

		OU	CU
	FIRST DOWNS	24	15
	RUSHES-YARDS (NET)	40-186	25-40
	PASSING YDS (NET)	248	187
	Passes Att-Comp-Int	28-19-0	33-24-1
į	TOTAL OFFENSE PLAYS-YARDS	68-434	58-227
	Fumble Returns-Yards	1-11	0-0
i	Punt Returns-Yards	2-9	1-5
	Kickoff Returns-Yards	2-21	4-64
	Interception Returns-Yards	1-0	0-0
	Punts (Number-Avg)	2-52.0	4-41.2
	Fumbles-Lost	4-3	2-1
	Penalties-Yards	4-31	5-51
	Possession Time	32:43	27:17
	Third-Down Conversions	6 of 12	5 of 13
	Fourth-Down Conversions	1 of 1	2 of 3
	Red-Zone Scores-Chances	3-5	2-3
	Sacks By: Number-Yards	7-36	2-12

RUSHING: Oklahoma-Works 20-130; Jones 13-68; Hickson 3-3; TEAM 2-minus 3; White, Jason 2-minus 12. Colorado-Calhoun 10-24; Torp 1-20; Jolly 2-10; Vickers 3-7; Bloom 1-2; Klatt 8-minus 23.

PASSING: Oklahoma-White 19-28-0-248. Colorado-Klatt 24-33-1-187.

RECEIVING: Oklahoma-Clayton 6-96; Jones 3-79; Rankins 3-31; Jones 3-23; Works 2-14; Wilson 1-11; Runnels 1-minus 6. Colorado-Hackett 7-64; McCoy 7-43; Calhoun 4-38; Monteilh 3-19; Klopfenstein 2-26; Bloom 1-minus 3.

INTERCEPTIONS: Oklahoma-Perkins 1-0. Colorado-None.

FUMBLES: Oklahoma-Works 1-1; White 1-1; Hickson 1-1; Perkins 1-0. Colorado-Jolly 1-1: Klatt 1-0.

No. 1/1 Oklahoma 52, No. 14/15 Oklahoma State 9 Nov. 1 @ Norman, Okla.

A much anticipated matchup fizzled early as Oklahoma dominated from wire to wire in every phase of the game while cruising to a 52-9 triumph.

The tone was set early and often by a suffocating Sooner defense that was all but blameless in the scoring process. The Cowboys' got an 11-yard TD on an interception return and a field goal after a turnover by OU deep in its own territory. Oklahoma held OSU to 10 first downs (more than 12 below its average), 150 rushing yards (85.5 below its average) and 62 net passing yards (147 under its average).

The Sooner offense rushed for 221 yards, including 103 from Renaldo Works and 86 from Kejuan Jones, while throwing for 225. Jason White tossed two touchdown strikes and ran for another TD.

Box Score (Final)

Score by Quarters 1 2 3 4 Score

Oklahoma State..... 0 3 6 0 - 9 Record: (7-2-03,3-2) Oklahoma...... 10 14 14 14 - 52 Record: (9-0-0,5-0)

Scoring Summary:

1st Quarter

11:05 OU - DiCarlo 28 yd field goal, 4-0 0:53, OSU 0 - OU 3

4:22 OU - Jones, K., 2 yd run (DiCarlo kick), 11-61 5:16, OSU 0 - OU 10 2nd Ouarter

11:47 OU - Jones, K., 3 yd run (DiCarlo kick), 8-50 3:49, OSU 0 - OU 17

6:49 OU - Jones, B. 6 yd pass from White (DiCarlo kick), 8-40 3:15, OSU 0 - OU 24

 $1:\!26$ OSU - Phillips 31 yd field goal, 4-3 0:55, OSU 3 - OU 24

3rd Quarter

14:34 OSU - Williams 11 yd interception return (kick failed), , OSU 9 - OU 24

OSII

5:29 OU - White 1 yd run (DiCarlo kick), 8-81 2:27, OSU 9 - OU 31

2:13 OU - Clayton 17 yd pass from Bradley (DiCarlo kick), 1-17 0:07, OSU 9 - OU 38 4th Quarter

8:50~OU - Jones 66 yd pass from White (DiCarlo, Trey kick), 8-99~3:44, OSU 9 - OU 45 5:42~OU - Bradley 14 yd pass from Thompson (DiCarlo kick), 5-37~2:23, OSU 9 - OU 52

OH

	030	00
FIRST DOWNS	10	25
RUSHES-YARDS (NET)	37-99	50-221
PASSING YDS (NET)	62	225
Passes Att-Comp-Int	24-9-1	29-13-2
TOTAL OFFENSE PLAYS-YARDS	61-161	79-446
Fumble Returns-Yards	0-0	0-0
Punt Returns-Yards	1-2	3-29
Kickoff Returns-Yards	2-21	1-10
Interception Returns-Yards	2-25	1-0
Punts (Number-Avg)	8-42.0	3-41.7
Fumbles-Lost	3-2	1-0
Penalties-Yards	6-58	4-26
Possession Time	26:53	33:07
Third-Down Conversions	4 of 16	8 of 13
Fourth-Down Conversions	0 of 2	0 of 1
Red-Zone Scores-Chances	1-2	7-7
Sacks By: Number-Yards	1-6	4-31

RUSHING: Oklahoma State-Bell 22-122; Shaw 3-16; Willis 3-9; Morency 2-minus 1; Team 1-minus 13; Fields 6-minus 34. Oklahoma-Works 19-103; Jones 22-86; Hickson 6-30; White 3-2.

PASSING: Oklahoma State-Fields 9-24-1-62. Oklahoma-White 11-27-2-194; Thompson 1-1-0-14; Bradley 1-1-0-17.

RECEIVING: Oklahoma State-Woods 4-25; Bajema 1-15; Nease 1-11; Bell 1-6; Willis 1-3; Johnson 1-2.

Oklahoma-Clayton 6-96; Jones 3-84; Rankins 1-18; Bradley 1-14; Peoples 1-9; Jones 1-

INTERCEPTIONS: Oklahoma State-Williams 1-11; Smith 1-14. Oklahoma-Nicholson 1-0. FUMBLES: Oklahoma State-Fields 2-1; Williams 1-1. Oklahoma-Perkins 1-0.

No. 1/1 Oklahoma 77, Texas A&M O Nov. 8 @ Norman, Okla.

It wasn't perfect, but it was close. Oklahoma put together the complete football game in steamrolling Texas A&M, 77-0. And the most lop-sided game in Big 12 and Texas A&M history might have been worse.

QB Jason White, who completed his first 14 passes and finished 16-of-18 for 263 yards and five touchdowns, did not play in the second half. OU's final score came from the defense ... in the third quarter. The Sooners took a knee at the A&M six with more than six minutes remaining.

The need to pull back resulted from a first half of truly amazing proportions. The Sooners scored touchdowns on seven of eight first half possesssions.

Mark Clayton had three touchdown catches and six grabs for 166 yards. Both Donta Hickson and Kejuan Jones broke the 100-yard barrier. OU piled up 33 first downs while the Sooner defense permitted A&M only three, one on an Oklahoma penalty..

The Aggies never crossed the 50 yardine.

Box Score (Final)

Score by Quarters 1 2 3 4 Score

Texas A&M........ 0 0 0 0 0 - 0 Record: (4-6-0,2-4) Oklahoma........ 14 35 28 0 - 77 Record: (10-0-0,6-0)

Scoring Summary:

1st Quarter

11:40 OU - Clayton 40 yd pass from White (DiCarlo kick), 5-59 2:19, TAMU 0 - OU 7 4:16 OU - Jones 6 yd run (DiCarlo kick), 12-66 4:17, TAMU 0 - OU 14 2nd Quarter

12:42 OU - Clayton 42 yd pass from White (DiCarlo kick), 3-65 1:11, TAMU 0 - OU 21 6:59 OU - Rankins 7 yd pass from White (DiCarlo kick), 8-82 3:02, TAMU 0 - OU 28 5:05 OU - Jones 7 yd run (DiCarlo kick), 2-22 0:30, TAMU 0 - OU 35 2:46 OU - Clayton 28 yd pass from White (DiCarlo kick), 4-41 1:19, TAMU 0 - OU 42

:31 OU - Wilson 12 yd pass from White (DiCarlo kick), 5-50 0:42, TAMU 0 - OU 49 3rd Quarter 13:39 OU - Thompson 29 yd run (DiCarlo kick), 4-41 1:13, TAMU 0 - OU 56

13:39 OU - Thompson 29 yd run (DiCarlo kick), 4-41 1:13, 1AMU 0 - OU 63 2:13 OU - Hickson 2 yd run (DiCarlo kick), 10-68 4:45, TAMU 0 - OU 70 1:58 OU - Strait 17 yd fumble recovery (DiCarlo kick), TAMU 0 - OU 77

TAMU	OU
3	33
28-22	61-342
32	297
14-4-0	21-18-0
42-54	82-639
0-0	1-17
0-0	5-11
4-66	1-49
0-0	0-0
12-35.1	1-37.0
1-1	0-0
6-63	7-60
23:09	36:51
0 of 12	9 of 13
0 of 0	2 of 3
0-0	6-7
1-5	4-24
	3 28-22 32 14-4-0 42-54 0-0 0-0 4-66 0-0 12-35.1 1-1 6-63 23:09 0 of 12 0 of 0 0-0

RUSHING: Texas A&M-Farmer 7-21; Lewis 8-16; Joseph 1-4; Long 1-minus 1; McNeal 11-minus 18. Oklahoma-Hickson 24-131; Jones 24-120; Thompson 6-79; Townsend 4-10; White 2-3; TEAM 1-minus 1.

PASSING: Texas A&M-McNeal 4-13-0-32; Long 0-1-0-0. Oklahoma-White 16-18-0-263; Thompson 2-3-0-34.

RECEIVING: Texas A&M-Van Zan 2-20; Taylor 1-6; Murphy 1-6.

Oklahoma-Clayton 7-166; Rankins 4-51; Wilson 3-44; Runnels 2-20; Bradley 1-15; Hickson 1-1.

INTERCEPTIONS: Texas A&M-None. Oklahoma-None.

FUMBLES: Texas A&M-Lewis 1-1. Oklahoma-None.

No. 1/1 Oklahoma 41, Baylor 3 Nov. 15 @ Norman, Okla.

Oklahoma rang up 24 unanswered point in the first quarter then just rode out a 41-3 victory. Jason White fired three touchdown passes, two to Mark Clayton, in the first quarter to end the proceedings early.

White later fired another TD strike to finish with four on the day.

It was a school record setting day -- White set the mark for most TD passes in a season, Clayton established a new mark for career receiving yards and Antonio Perkins eclipsed the previous best for career punt return yards.

Senior S Matt McCoy, playing his final OU home game, had an interception return for 18 yards and a fumble return for six. The Sooner offense converted both takeaways into points (one field goal and one touchdown).

The one downside for the Sooners was the fact that they surrendered five sacks in the game.

Renaldo Works, OU's leading rusher, sat out a second straight game with a bruised back.

Box Score (Final)

Baylor vs Oklahoma Sooners (Nov 15, 2003 at Norman, Okla.)

Score by Quarters 1 2 3 4 Score

Baylor...... 0 3 0 0 - 3 Record: (3-8-0,1-6)

Oklahoma Sooners.... 24 10 0 7 - 41 Record: (11-0-0,7-0)

Scoring Summary:

1st Quarter

11:10 OU - Jones 25 yd pass from White (DiCarlo kick), 5-82 2:04, BU 0 - OU 7

7:02 OU - Clayton 47 yd pass from White (DiCarlo kick), 6-80 2:08, BU 0 - OU 14

1:26 OU - DiCarlo 36 yd field goal, 10-51 3:11, BU 0 - OU 17

:04 OU - Clayton 9 yd pass from White (DiCarlo kick), 1-9 0:07, BU 0 - OU 24 2nd Quarter

6:35 BU - Webb 28 yd field goal, 18-66 8:28, BU 3 - OU 24

2:00 OU - Peoples 19 yd pass from White (DiCarlo kick), 5-30 1:50, BU 3 - OU 31

00:00 OU - DiCarlo 20 yd field goal, 4-8 1:30, BU 3 - OU 34

4th Quarter

7:46 OU - Jones 1 yd run (DiCarlo kick), 6-48 1:56, BU 3 - OU 41

	BU	UU
FIRST DOWNS	10	19
RUSHES-YARDS (NET)	36-75	28-45
PASSING YDS (NET)	108	319
Passes Att-Comp-Int	30-16-1	42-23-0
TOTAL OFFENSE PLAYS-YARDS	66-183	70-364
Fumble Returns-Yards	0-0	1-6
Punt Returns-Yards	2-5	5-89
Kickoff Returns-Yards	4-72	1-46
Interception Returns-Yards	0-0	1-18
Punts (Number-Avg)	10-32.9	5-34.8
Fumbles-Lost	2-1	1-0
Penalties-Yards	11-82	4-25
Possession Time	32:39	27:21
Third-Down Conversions	6 of 17	4 of 14
Fourth-Down Conversions	0 of 1	1 of 3
Red-Zone Scores-Chances	1-1	5-6
Sacks By: Number-Yards	5-44	0-0

RUSHING: Baylor-Armstrong 22-35; Evans 5-16; Bell 1-8; Shelton; Brand 4-4; Kreig 1-3; Crawford 2-1. Oklahoma-Jones, K., 14-53; Thompson 4-17; Hickson 3-13; Clayton 2-6; White 5-minus 44.

PASSING: Baylor-Bell 16-30-1-108. Oklahoma-White 21-38-0-307; Thompson, 2-4-0-12. RECEIVING: Baylor-Shelton 4-16; Armstrong 4-11; Quiroga 2-30; Roberts 2-21; Fields 1-12; Zeigler 1-12; Thompson 1-8; Williams 1-minus. Oklahoma-Clayton 6-112; Jones, Jones, B. 4-79; Wilson 4-29; Peoples 2-41; Bradley 2-25; Rankins 2-20; Hickson 2-6; Runnels 1-8

INTERCEPTIONS: Baylor-None. Oklahoma-McCoy 1-18.

FUMBLES: Baylor-Johnson 1-0; Armstrong 1-1. Oklahoma Sooners-Jones, K.

SoonerFootball • Sooner Standouts

Jammal Brown

AII-America Candidate



2003 HONORS

- · First team Midseason All-America, CNNSI.com
- First team Midseason All-America, CollegeFootballNews.com
- No. 80 player in the nation, *Bruce Feldman's Midseason Top 100 on ESPN.com*

PRESEASON HONORS


- First team Midseason All-America, *Athlon Sports*
- Second team All-America, CollegeFootballNews.com
- First team All-Big 12, Athlon Sports, CollegeFootballNews.com & Lindy's
- No. 2 rising star offensive lineman, CollegeFootballNews.com
- No. 6 offensive lineman in the nation, CollegeFootballNews.com
- No. 7 offensive tackle in the nation, Lindy's
- No. 82 player in the nation, CollegeFootballNews.com
- No. 14 player in the Big 12, CollegeFootballNews.com
- No. 1 offensive lineman in the Big 12, CollegeFootballNews.com

ABOUT BROWN

- Starting at right tackle for the second straight year.
- Helps provide support for the nation's topranked scoring offense and 10th-ranked total offense.
- Has accumulated 98 knockdowns and allowed only one sack this season.
- Named first team All-Big 12 Conference by the AP and the *Dallas Morning News* and a second team selection by the coaches in 2002.

Vince Carter

Rimington Award Watch List



PRESEASON HONORS

- All-America Watch List, CollegeFootballNews.com
- No. 7 offensive lineman in the nation, Lindy's

ABOUT CARTER

- The Sooners' starting center for the third consecutive season.
- The anchor of OU's offensive line which is widely considered to be one of the best in the nation.
- Helps provide support for the nation's topranked scoring offense and 10th-ranked total offense.
- Has accumulated 60 knockdowns and allowed only two sacks this season.
- Was on the Rimington Award's inaugural watch list in 2002.
- Tied for the team lead in offensive line grade last season.
- Helped increase the team's yards per carry average by a full yard over the 2001 season.
- Part of a line that surrendered just 18 sacks last season (less than two per game).

Mark Clayton

Biletnikoff Award Semifinalist



2003 HONORS

- · Biletnikoff Award semifinalist
- Honorable mention Midseason All-America, *CNNSI.com*
- Named one of 17 nominees for the FWAA Most Courageous Award (along with teammate Lynn McGruder)

ABOUT CLAYTON

- Currently ranks 5th in the nation in receiving yards per game.
- Leads the Sooner receiving corps in receptions, receiving yards, yards per catch and touchdowns.
- Explosive receiver on the field as indicated by 432 of his 1,159 total yards coming after the
- Has recorded a school record nine career 100-yard receiving games, including six this
- Established an OU single-game record with a career-high 190 receiving yards on eight catches against Texas this season.
- Owns two of the top three single-game marks for receiving yards after racking up 166 yards (third best) against Texas A&M.

Sooner Football • Sooner Standouts

Dan Cody Hendricks Award Finalist




2003 HONORS

- Named a finalist for the Hendricks Award given to the top defensive end in the nation
- Chosen as the Big 12 Conference Defensive Player of the Week for the week of Nov. 1

ABOUT CODY

- Member of the OU starting defensive unit that ranks No. 1 in the country in total defense and has not allowed an offensive touchdown over the last three games.
- Posted several career highs against then-No.
 14 Oklahoma State en route to his first conference player of the week honors.
 Recorded four tackles (all for loss) and three sacks. One of his sacks caused a fumble which eventually led to an OU field goal.
- Leads the team with eight sacks.
- Totalled six quarterback hurries against Alabama and UCLA each.

Trey DiCarlo Groza Award Finalist



2003 HONORS

A Groza Award finalist

ABOUT DICARLO

- Ranks third in the nation in scoring and ninth in the nation in field goals.
- At 95.0 percent, only one other kicker in the nation (with a minimum of 18 attempts) has a higher success rate.
- Has made 19-of-20 field goals and has 38 touchbacks on kickoffs already this season.
- Connected on his last 14-straight field goal opportunities and 26 of his last 28.
- Is a perfect 7-for-7 from beyond 40 yards this
- Has made 63-of-65 extra points this season.
- Has recorded 13 multiple field goal games in his career, including seven this season.
- Tied a school single-game record with 11 PATs against Texas A&M.
- Ranked fifth on the OU career field goals list and tied for second on the single-season list.
- Equalled his career long field goal with a 46yarders in the 2003 opener against North Texas.
- Set OU freshman record for field goals made in a season and a game last year.
- Racked up 106 points for the 2002 season which marked the second best total in school history and tops by a freshman.
- SBC Big 12 Co-Special Teams Player of the Week last year after tying a school record with four field goals against Texas A&M.

Brandon Everage

Thorpe Award/ Nagurski Award Watch List



2003 HONORS

• No. 34 player in the nation, *Bruce Feldman's Midseason Top 100 on ESPN.com*

PRESEASON HONORS

- First team All-American, Athlon Sports
- First team All-American, CNNSI.com
- · Second team All-American, Lindy's
- All-America Watch List, CollegeFoootballNews.com
- · First team All-Big 12, Athlon Sports
- First team All-Big 12, Lindy's
- First team All-Big 12, Athlon Sports
- No. 2 safety in the nation, Lindy's
- No. 29 player in the Big 12, CollegeFootballNews.com
- No. 5 defensive back in the Big 12, CollegeFoootballNews.com

ABOUT EVERAGE

- Member of the OU starting defensive unit that ranks No. 1 in the country in total defense and has not allowed an offensive touchdown over the last three games.
- A physical player who is considered one of the top patrollers of the defensive backfield in college football.
- A semifinalist for the Jim Thorpe Award in 2002.
- Twice named a recipient of the SBC Big 12
 Defensive Player of the Week in his career.
- Intercepted six passes last year which tied him for the team lead.
- Making a climb up the Oklahoma career charts: No. 4 in tackles by a defensive back and No. 7 in pass deflections.

SoonerFootball • Sooner Standouts

Tommie Harris

Lombardi Finalist/Walter Camp/ Nagurski/Outland Trophy Watch List



2003 HONORS

- · Lombardi Award finalist for the second straight
- No. 10 player in the nation, Bruce Feldman's
- · Midseason All-America, CNNSI.com
- · No. 10 player in the nation, Bruce Feldman's Midseason Top 100 on ESPN.com

PRESEASON HONORS


- · First team All-American, Athlon Sports, Lindy's, CollegeFootballNews.com, CBSSportsline.com & CNNSI.com
- · Big 12 Defensive Player of the Year, ESPN.com, CollegeFootballNews.com
- · First team All-Big 12, Athlon Sports, CollegeFootballNews.com & Lindy's
- · No. 17 player in the nation, CollegeFootballNews.com
- No. 1 defensive tackle in the nation, Lindy's
- · No. 2 defensive lineman in the nation, CollegeFootballNews.com
- · No. 4 player in the Big 12, CollegeFootballNews.com
- · No. 1 defensive lineman in the Big 12, CollegeFootballNews.com
- · Best Pass Rusher in the Big 12, Lindy's
- · Projected Outland Trophy Winner, CBSSportsline.com
- · No. 2 candidate for the Outland Trophy, Lindy's

ABOUT HARRIS

- · Member of the OU starting defensive unit that ranks No. 1 in the country in total defense and has not allowed an offensive touchdown over the last three games.
- · Returned a fumble 14 yards against UCLA this season
- · A finalist for the Bednarik and Lombardi Awards last year.

Jonathan Jackson

Hendricks Award Watch List



2003 HONORS

· No. 89 player in the nation, Bruce Feldman's Midseason Top 100 on ESPN.com

PRESEASON HONORS

- First team All-Big 12, CollegeFootballNews.com
- · First team All-Big 12, Lindy's
- · Second team All-Big 12, Athlon Sports
- No. 14 defensive end in the nation, Lindy's
- No. 25 defensive lineman in the nation, CollegeFootballNews.com
- · No. 23 player in the Big 12, CollegeFootballNews.com
- · No. 3 defensive lineman in the Big 12, CollegeFootballNews.com

ABOUT JACKSON

- · Member of the OU starting defensive unit that ranks No. 1 in the country in total defense and has not allowed an offensive touchdown over the last three games.
- · Leads the team with 24 quarterback hurries.
- Enjoyed one of his best days on the field against Texas this season. Recorded six tackles, two passes broken up and two tackles for loss, including one sack. Also returned his first career interception 21 yards for his first career touchdown against the Longhorns.
- · OU's most experienced defensive end with 22
- · Led the 2002 squad with 18 quarterback hurries and leads the team again this year with
- Capped off last season with one of his best performances in the Rose Bowl by recording five tackles, three tackles for loss, two sacks and one forced fumble.

Teddy Lehman

Butkus Finalist/Lombardi Semifinalist/ Walter Camp/Nagurski Award Watch List



2003 HONORS

- · Butkus Award finalist for the second straight
- · Lombardi Award semifinalist
- No. 21 player in the nation, Bruce Feldman's Midseason Top 100 on ESPN.com
- · SBC Big 12 Conference Defensive Player of the Week (Sept. 20)

PRESEASON HONORS

- · First team All-American, Athlon Sports
- · First team All-American, Lindy's
- · Honorable mention All-American, CollegeFootballNews.com
- Big 12 Defensive Player of the Year, Lindy's
- · First team All-Big 12, Athlon Sports
- · First team All-Big 12, CollegeFootballNews.com
- First team All-Big 12, Lindy's
- No. 55 player in the nation, CollegeFootballNews.com
- No. 1 outside linebacker in the nation, Lindy's
- · No. 10 player in the Big 12, CollegeFootballNews.com
- · No. 2 linebacker in the Big 12,
- CollegeFootballNews.com
- · No. 1 candidate for the Butkus Award, Lindy's
- · No. 2 candidate for the Nagurski Award,
- · No. 2 candidate for the Lombardi Award, Lindy's

ABOUT LEHMAN

- · Leads the team in tackles.
- · A 2002 Butkus Award finalist.
- · Named the Chevrolet National Defensive Player of the Year last season.

SoonerFootball • Sooner Standouts

Antonio Perkins

AII-American Candidate



2003 HONORS

- · Midseason All-America, CNNSI.com
- Midseason All-America, CollegeFootballNews.com
- No. 40 player in the nation, *Bruce Feldman's Midseason Top 100 on ESPN.com*
- National Player of the Week, Sporting News
- Two-time SBC Big 12 Special Teams Player of the Week

PRESEASON HONORS


• Honorable mention All-American (punt returner), *CollegeFootballNews.com*

ABOUT PERKINS

- Member of the OU starting defensive unit that ranks No. 1 in the country in total defense and has not allowed an offensive touchdown over the last three games.
- Set a NCAA record with three punt returns for touchdowns and punt return yardage in a game with 277 against UCLA.
- His six career punt returns for touchdowns leaves him two shy of the NCAA career record.
- Ranks 12th in the nation in punt return average yardage.
- Became the school's career punt return yardage leader last weekend against Baylor.

Derrick Strait

Thorpe Award Semifinalist/ Nagurski Award Watch List



2003 HONORS

- First team Midseason All-America, CollegeFootballNews.com
- · First team Midseason All-America, CNNSI.com
- No. 31 player in the country, *Bruce Feldman's Midseason Top 100 on ESPN.com*
- Best Defensive Player in the Big 12 of the Midseason, *CollegeFootballNews.com*
- No. 6 ranked player in the Big 12 (midseason), CollegeFootballNews.com
- Two-time SBC Big 12 Defensive Player of the Week

PRESEASON HONORS

- · First team All-American, Lindy's
- Third team All-American, Athlon Sports
- First team All-Big 12, Athlon Sports, CollegeFootballNews.com & Lindy's
- No. 33 player in the nation, CollegeFootballNews.com
- · No. 3 cornerback in the nation, Lindy's
- No 6 player in the Big 12, CollegeFootballNews.com
- No. 1 defensive back in the Big 12, CollegeFootballNews.com
- Best Cover Corner in the Big 12, Lindy's
- · No. 4 candidate for the Thorpe Award, Lindy's

ABOUT STRAIT

- Earned his latest conference player of the week honors for his standout performance against Texas. Made a career high 11 stops, recovered two fumbles, intercepted a pass and broke up three passes.
- Became OU's career leader in pass deflections this season.
- A Thorpe Award semifinalist and consensus first team All-Big 12 selection in 2002.

Jason White

O'Brien Semifinalist/ Unitas Award Candidate



2003 HONORS

- · Davey O'Brien Award semifinalist
- · First team Midseason All-America, CNNSI.com
- · Player of the First Half, CNNSI.com
- No. 13 player in the country, *Bruce Feldman's Midseason Top 100 on ESPN.com*
- No. 9 ranked player in the Big 12 (midseason), CollegeFootballNews.com
- Big 12 Offensive Player of the Week (Nov. 8)

ABOUT WHITE

- Leads the Sooner offense which currently ranks first in the nation in scoring, 12th in passing offense and 10th in total offense.
- Rates among the nation's passing leaders in several categories including efficiency (No. 1), touchdown passes (No. 2), completion percentage (No. 12), points responsible for (No. 2) and yards per attempt (T-No. 5).
- Averaging just one interception per 55.3 passing attempts.
- Has at least one completion of 45 yards in all but one game this season.
- Tied OU's single-game touchdown mark for the second time this season with five scores against Texas A&M. He also accomplished the feat earlier this season at lowa State.
- Also completed his first 14 passes of the game against the Aggies which also set a new school record.
- Tossed a career-long 66-yard touchdown strike against No. 14 Oklahoma State.
- · Ranks fourth on OU's career passing list.
- Returning to the starting unit this year after suffering back-to-back knee injuries in 2001 and 2002.

				Overall	Conference		
Date	Opponent		Score	Record	Record	Time	Attend
Aug 30, 2003	NORTH TEXAS	W	37-3	1- 0- 0	0- 0- 0	3:13	83073
Sep 6, 2003	at ALABAMA	W	20-13	2- 0- 0	0- 0- 0	3:27	83818
Sep 13, 2003	FRESNO STATE	W	52-28	3- 0- 0	0- 0- 0	3:21	83091
Sep 20, 2003	UCLA	W	59-24	4- 0- 0	0- 0- 0	3:40	83317
* Oct 04, 2003	at Iowa State	W	53-7	5- 0- 0	1- 0- 0	3:10	49670
* Oct 11, 2003	vs #11 Texas	W	65-13	6- 0- 0	2- 0- 0	3:33	75587
* Oct 18, 2003	MISSOURI	W	34-13	7- 0- 0	3- 0- 0	3:16	83327
* Oct 25, 2003	at COLORADO	W	34-20	8- 0- 0	4- 0- 0	3:00 hrs	54215
* Nov 01, 2003	OKLAHOMA STATE	W	52-9	9- 0- 0	5- 0- 0	3:25	84027
* Nov 08, 2003	TEXAS A&M	W	77-0	10- 0- 0	6- 0- 0	3:12	83461
* Nov 15, 2003	BAYLOR	W	41-3	11- 0- 0	7- 0- 0	3:05	82117

^{*} indicates conference game

2003 University of Oklahoma Football Oklahoma Sooners Combined Team Statistics (as of Nov 16, 2003) All games

RECORD ALL GA	MES					(1	ERA:	-0)		HOME (7-0-0)	AWAY	-0)	(:	EUTRA)
CONFER						•	-0-	- *		(4-0-0)	(2-0-	=	-	1-0-0	-
NON-CC	NF.E.	RENC	E	• • •	•	(4	-0-	0)		(3-0-0)	(1-0-	-0)	()	0-0-0)
DATE	OPPON	NENT			W/:		SCORE			TEAM STATISTIC			OŪ		OPP
Aug 30, 2003		I TEXAS	3		W		37-3	830		FIRST DOWNS			264		138
Sep 6, 2003 at Sep 13, 2003		AMA NO STAT	יסי		W W		20-13 52-28			Rushing Passing			104 138		55 76
Sep 20, 2003	UCLA	W SIAI	. Б		W		59-24			Penalty			22		70
*Oct 04, 2003 at	t Iowa	State			W		53-7	496	70	RUSHING YARDA			1841	1	.005
*Oct 11, 2003 vs					W		65-13			Yards gained	_		2078		416
*Oct 18, 2003 *Oct 25, 2003 at	MISS(W W		34-13 34-20			Yards lost : Rushing Atte	_		237 445		411 354
*Nov 01, 2003		IOMA SI	ATE		W		52-9	840		Average Per	_		4.1		2.8
*Nov 08, 2003	TEXAS	A&M			W		77-0	834	61	Average Per			57.4	9	1.4
*Nov 15, 2003	BAYLO				W		41-3	821	.17	TDs Rushing			20	_	7
* denotes confer	rence o	Jame								PASSING YARDA Att-Comp-In			3287 84-7	1 324-163	.440
RUSHING	GP At	t Gair	Loss	Net	Avg	TD	Long	Avg/G		Average Per			9.2	321 103	4.4
										Average Per			14.0		8.8
Jones, Kejuan Works, Renaldo	11 17 9 13			704 698		6 8	32 54	64.0 77.6		Average Per TDs Passing		29	98.8 39	13	60.9
Hickson, Donta		77 335		296		2	27	29.6		TOTAL OFFENSE			5128	2	445
Thompson, Paul	8 2	23 196	12	184	8.0	3	50	23.0		Total Plays			801		678
Clayton, Mark	11	4 16		16		0	7	1.5		Average Per	-	_	6.4		3.6
Wilson, Travis Townsend, Dan	10 9	1 11		11 10		0	11 4	1.1		Average Per KICK RETURNS:			6.2 -476		940
	11	1 0		0		0	0	0.0		PUNT RETURNS:			-631		-69
TEAM	7	5 0	6	-6	-1.2	0	0	-0.9		INT RETURNS:	-YARDS	15-	-105	7-	207
White, Jason		28 53		-72		1		-6.5		FUMBLES-LOST.			13-4		-11
Total		15 2078 54 1416		1841 1005		20 7		167.4 91.4		PENALTIES-YARI PUNTS-AVG			-533 39.1	76- 83-3	661 9 8
opponence		71 1110	, 111	1005	2.0	,	33	71.1		TIME OF POSSE			2:44		:16
PASSING		Effic A	_			Yds		Lng Av	g/G	3RD-DOWN CONV			154		163
White, Jason			332-21		65.1	3052		66 27	7.5	4TH-DOWN CONV	ERSIONS	12	2/21	6	7/18
Thompson, Paul		58.47	22-16		72.7				4.5	INTERCEPTIONS	No. Yds	Avg TD	Long		
Ferguson, Blake		34.80	1-1-		100.0	22			2.0						
Bradley, Mark		72.80	1-1-		100.0	17		17 66 29	1.9	Pool, Brodney	4 2 2k 2 30		2 30		
Total		75.51 34.49 3	356-23 324-163			3287 1440		42 13		Strait, Derric			0		
										McCoy, Matt	2 18		18		
RECEIVING	GP No	. Yds	a Avg	J TD	Long .	Avg/G	;			Perkins, Anto Lehman, Teddy	ni 2 0 1 0		0		
Clayton, Mark	11 6	3 1159	18.4	 l 14	59	 105.4				Bassey, Eric	1 34		34		
-		10 617			66	56.1				Jackson, Jona			21		
Rankins, Jejuan		31 396				36.0				Total			34		
Wilson, Travis Peoples, Will		L8 205 L5 211	5 11.4 . 14.1			20.5				Opponents	7 207	29.6 2	77		
Jones, Kejuan		L3 211				8.7				PUNTING	No. Yds	Avg Lor	ng TB	FC I20	Blkd
Works, Renaldo	9 1	L2 94	7.8	3 0	17	10.4	ŀ								
Runnels, J.D.		L2 76				6.9				Ferguson, Bla			59 7		
			18.5 10.3			20.6 7.2				TEAM Total	4 43 42 1642		23 0 59 7		
Hickson, Donta			13.8			8.3				Opponents				10 17	
Moses, James	10		12.4			6.2							_		
Thompson, Micha Townsend, Dan	10 9	1 22	22.0			2.2 1.0				PUNT RETURNS	No. Yds				
Total						298.8				Perkins, Anto		14.0 4	84		
Opponents	11 16	3 1440	8.8	3 6	42	130.9)			Total		14.0 4	84		
FIELD GOALS	FGM-FC	A Pct	: 01-19	20-	29 30-	39 40	-49 5	0-99 L	a Blk	Opponents	16 69	4.3 0	20		
										KICK RETURNS	No. Yds		Long		
DiCarlo, Trey	19-20	95.0	1-1	5-	5 6-	7 7	-7	0-0 4	6 0	Rankins, Jejua		19.9 0	49		
		1-		PATs		-1				Perkins, Anto			30		
SCORING	TD I							Point	s	Bradley, Mark					
Didayla mass									-	Clayton, Mark			29		
DiCarlo, Trey Clayton, Mark	14 (9-20 63 0-0 0)-0)-0	0 0-			120 84		Total Opponents		23.8 1 19.2 1	91		
Works, Renaldo	8 (0-0	0 0-			48							
Jones, Brandon	7 (0-0	0 0-		0	42		ALL PURPOSE		Rec PR		IR Tot	_
Jones, Kejuan Rankins, Jejuan	6 (6 ()-0)-0	0 0-			36 36		Clayton, Mark			 29		109.5
Perkins, Antoni)-0	0 0-		-	24		Jones, Kejuan		96 0	0		72.7
Thompson, Paul	3 (0-0)-O	0-0	0 0-	0 0		18		Works, Renald	9 698	94 0	0	0 792	88.0
Bradley, Mark	3 (0-0	0 0-			18		Perkins, Anton			108		67.2
Peoples, Will Wilson, Travis	3 ()-0)-0	0 0-			18 18		Jones, Brandon Total		617 0 287 631	0 476	0 617 105 6340	
Donley, Lance)-0	0 0-		-	12		Opponents				207 3661	
Hickson, Donta	2 (0-0	0-0	0-0	0 0-	0 0		12							
Runnels, J.D.				0-0	0 0-			12		TOTAL OFFENSE	_	Rush Pass			
Jackson, Jonath	1 ()-U	0-0	0-0	0 0-	0 0	0	6							

2003 University of Oklahoma Football Oklahoma Sooners Overall Team Statistics (as of Nov 16, 2003) All games

TEAM STATISTICS	OU	OPP
SCORING	524	133
Points Per Game	47.6	12.1
FIRST DOWNS	264	138
Rushing	104	55
Passing	138	76
Penalty	22	7
RUSHING YARDAGE	1841	1005
Yards gained rushing	2078	1416
Yards lost rushing	237	411
Rushing Attempts	445	354
Average Per Rush	4.1	2.8
Average Per Game	167.4	91.4
TDs Rushing	20	7
PASSING YARDAGE	3287	1440
Att-Comp-Int	356-234-7	324-163-15
Average Per Pass	9.2	4.4
Average Per Catch	14.0	8.8
Average Per Game	298.8	130.9
TDs Passing	39	6
TOTAL OFFENSE	5128	2445
Total Plays	801	678
Average Per Play	6.4	3.6
Average Per Game	466.2	222.3
KICK RETURNS: #-YARDS	20-476	49-940
PUNT RETURNS: #-YARDS	45-631	16-69
INT RETURNS: #-YARDS	15-105	7-207
KICK RETURN AVERAGE	23.8	19.2
PUNT RETURN AVERAGE	14.0	4.3
INT RETURN AVERAGE	7.0	29.6
FUMBLES-LOST	13-4	
PENALTIES-YARDS	67-533	76-661
Average Per Game PUNTS-YARDS	48.5 42-1642	60.1 83-3303
	39.1	39.8
Average Per Punt	37.5	32.2
Net punt average TIME OF POSSESSION/GAME	32:44	
3RD-DOWN CONVERSIONS	69/154	
3rd-Down Pct	45%	
4TH-DOWN CONVERSIONS	12/21	
4th-Down Pct	57%	
SACKS BY-YARDS	39-252	
MISC YARDS	49	_
TOUCHDOWNS SCORED	67	
FIELD GOALS-ATTEMPTS	19-20	
PAT-ATTEMPTS	63-65	
ATTENDANCE		187703
Games/Avg Per Game		3/62568
	2 1 4:1	
SCORE BY QUARTERS 1st 2nd		
Ohlahama Gaanama 125 101		 F24
Oklahoma Sooners 125 191 Opponents 27 22		
Opponents 21 22	3 4 30 -	133

2003 University of Oklahoma Football Oklahoma Sooners Overall Individual Statistics (as of Nov 16, 2003) All games

RUSHING	GP			Loss		Avg		Long				PUNT RETURNS	No.		_	TD	Long
Jones, Kejuan			735						64			Perkins, Antoni	45		14.0	4	84
Works, Renaldo	9		722		698	5.3			77			Total	45	631	14.0	4	84
Hickson, Donta	10		335		296	3.8						Opponents	16	69	4.3	U	20
Thompson, Paul	8		196												_		_
Clayton, Mark	11	4	16		16	4.0				.5		INTERCEPTIONS	No.		_	TD	Long
Wilson, Travis	10	1	11		11			11		.1							
Townsend, Dan	9	4	10		10	2.5		4		.1		Pool, Brodney	4	2	0.5		2
Jones, Brandon		1	0		0	0.0		0		.0		McCoy, Matt	2	18	9.0		18
TEAM	7	5	0		-6	-1.2						Strait, Derrick	2	30			30
White, Jason	11	28	53		-72		1	10	-6	.5		Nicholson, Dont	2	0	0.0	0	0
Total	11	445 2	078	237	1841	4.1	20	54	167	. 4		Perkins, Antoni	2	0	0.0	0	0
Opponents	11	354 1	416	411	1005	2.8	7	59	91	. 4		Jackson, Jonath	1	21	21.0	1	21
												Lehman, Teddy	1	0	0.0	0	0
PASSING	GΡ	Effi	.c A	tt-Cmp	-Int	Pct	Yds	s TD	Lng	Av	J/G	Bassey, Eric	1	34	34.0	1	34
												Total	15	105	7.0	2	34
White, Jason	11	174.4	5	332-21	6-6	65.1	3052	2 36	66	27	7.5	Opponents	7	207	29.6	2	77
Thompson, Paul	8	168.4	7	22-16	-1	72.7	196	5 2	55	2	1.5						
Bradley, Mark	9	572.8	0	1-1-	0	100.0	1	7 1	17		L . 9	KICK RETURNS	No.	Yds	Avg	TD	Long
Ferguson, Blake	11	284.8	0	1-1-	0	100.0	22	2 0	22		2.0						
Total	11	175.5	1	356-23	4-7	65.7	328	7 39	66	29	3.8	Rankins, Jejuan	8	159	19.9	0	49
Opponents	11	84.4	9 3	24-163	-15	50.3	1440	0 6	42	13).9	Perkins, Antoni	7	108	15.4	0	30
												Bradley, Mark	4	180	45.0	1	100
RECEIVING	GP	No.	Yds	Avg	TD	Long	Avg/0	3				Clayton, Mark	1	29	29.0	0	29
								-				Total	20	476	23.8	1	100
Clayton, Mark	11	63 1	159	18.4	14	59	105.4	4				Opponents	49	940	19.2	1	91
Jones, Brandon	11	40	617	15.4	. 7	66	56.3	1									
Rankins, Jejuan	11	31	396	12.8	6	35	36.0	0				FUMBLE RETURNS	No.	Yds	Avg	TD	Long
Wilson, Travis	10	18	205	11.4	. 3	23	20.5	5									
Peoples, Will	9	15	211	14.1	. 3	45	23.4	4				Strait, Derrick	2	18	9.0	1	17
Jones, Kejuan	11	13	96	7.4	. 0	21	8.	7				McCoy, Matt	1	6	6.0	0	6
Works, Renaldo	9	12	94	7.8	0	17	10.4	4				Nicholson, Dont	1	11	11.0	0	11
Runnels, J.D.	11	12	76	6.3	2	17	6.9	9				Harris, Tommie	1	14	14.0	0	14
Bradley, Mark	9	10	185	18.5	2	44	20.6	б				Total	5	49	9.8	1	17
Donley, Lance	10	7	72	10.3	2	22	7.2	2				Opponents	0	0	0.0	0	0
Hickson, Donta	10	6	83			55	8.3										
Moses, James	10	5	62			28	6.2										
Thompson, Micha		1		22.0		22	2.2										
Townsend, Dan	9	1	9			9	1.0										
Total		234 3					298.8										
		201 3	201		,	00		-									
Opponents	11	163 1	440	8.8	6	42	130.9	9									

2003 University of Oklahoma Football Oklahoma Sooners Overall Individual Statistics (as of Nov 16, 2003) All games

				PA	rs -				
SCORING	TD	FGs	Kick	Rush	Rcv	Pass	DXP	Saf	Points
DiCarlo, Trey	0	19-20	63-65	0-0	0	0-0	0	0	120
Clayton, Mark	14	0-0	0-0	0-0	0	0-0	0	0	84
Works, Renaldo	8	0-0	0-0	0-0	0	0-0	0	0	48
Jones, Brandon	7	0-0	0-0	0-0	0	0-0	0	0	42
Jones, Kejuan	6	0-0	0-0	0-0	0	0-0	0	0	36
Rankins, Jejuan	6	0-0	0-0	0-0	0	0-0	0	0	36
Perkins, Antoni	4	0-0	0-0	0-0	0	0-0	0	0	24
Peoples, Will	3	0-0	0-0	0-0	0	0-0	0	0	18
Wilson, Travis	3	0-0	0-0	0-0	0	0-0	0	0	18
Bradley, Mark	3	0-0	0-0	0-0	0	0-0	0	0	18
Thompson, Paul	3	0-0	0-0	0-0	0	0-0	0	0	18
Runnels, J.D.	2	0-0	0-0	0-0	0	0-0	0	0	12
Hickson, Donta	2	0-0	0-0	0-0	0	0-0	0	0	12
Donley, Lance	2	0-0	0-0	0-0	0	0-0	0	0	12
White, Jason	1	0-0	0-0	0-0	0	0-1	0	0	6
Bassey, Eric	1	0-0	0-0	0-0	0	0-0	0	0	6
Jackson, Jonath	1	0-0	0-0	0-0	0	0-0	0	0	6
Strait, Derrick	1	0-0	0-0	0-0	0	0-0	0	0	6
McCoy, Matt	0	0-0	0-0	1-1	0	0-0	0	0	2
Total	67	19-20	63-65	1-1	0	0-1	0	0	524
Opponents	16	8-9	13-16	0-0	0	0-0	0	0	133

TOTAL OFFENSE		-				Avg/G
White, Jason	11	360	-72	3052	2980	270.9
Jones, Kejuan	11	170	704	0	704	64.0
Works, Renaldo	9	132	698	0	698	77.6
Thompson, Paul	8	45	184	196	380	47.5
Hickson, Donta	10	77	296	0	296	29.6
Ferguson, Blake	11	1	0	22	22	2.0
Bradley, Mark	9	1	0	17	17	1.9
Clayton, Mark	11	4	16	0	16	1.5
Wilson, Travis	10	1	11	0	11	1.1
Townsend, Dan	9	4	10	0	10	1.1
TEAM	7	5	-6	0	-6	-0.9
Total	11	801	1841	3287	5128	466.2
Opponents	11	678	1005	1440	2445	222.3

FIELD GOALS	FGM-FGA	Pct	01-19	20-29	30-39	40-49	50-99	Lg	Blk
DiCarlo, Trey	19-20	95.0	1-1	5-5	6-7	7-7	0-0	46	0

DiCarlo, Trey	19-20 95.0 1-1 5-5	6-7 7-7 0-0 46
FG SEQUENCE	Oklahoma Sooners	OPPONENTS
North Texas	(37),(40),(46)	(34)
ALABAMA	(34),(40),31	(44),(36)
Fresno State	(41)	39
UCLA	(41)	(48)
Iowa State	(32),(22)	-
Texas	(42),(24),(36)	-
Missouri	(19),(30)	(26),(25)
COLORADO	(42),(20)	-
Oklahoma State	(28)	(31)
Texas A&M	-	-
Baylor	(36),(20)	(28)

Numbers in (parentheses) indicate field goal was made.

PUNTING	No.	Yds	Avg :	Long	TB	FC	120	Blkd
Ferguson, Blake	38	1599	42.1	59	7	6	11	0
TEAM	4	43	10.8	23	0	0	0	4
Total	42	1642	39.1	59	7	6	11	4
Opponents	83	3303	39.8	60	0	10	17	1

2003 University of Oklahoma Football Oklahoma Sooners Overall Individual Statistics (as of Nov 16, 2003) All games

ALL PURPOSE	G	Rush	Rec	PR	KOR	IR	Tot	Avg/G
Clayton, Mark	11	16	1159	0	29	0	1204	109.5
Jones, Kejuan	11	704	96	0	0	0	800	72.7
Works, Renaldo	9	698	94	0	0	0	792	88.0
Perkins, Antoni	11	0	0	631	108	0	739	67.2
Jones, Brandon	11	0	617	0	0	0	617	56.1
Rankins, Jejuan	11	0	396	0	159	0	555	50.5
Hickson, Donta	10	296	83	0	0	0	379	37.9
Bradley, Mark	9	0	185	0	180	0	365	40.6
Wilson, Travis	10	11	205	0	0	0	216	21.6
Peoples, Will	9	0	211	0	0	0	211	23.4
Thompson, Paul	8	184	0	0	0	0	184	23.0
Runnels, J.D.	11	0	76	0	0	0	76	6.9
Donley, Lance	10	0	72	0	0	0	72	7.2
Moses, James	10	0	62	0	0	0	62	6.2
Bassey, Eric	10	0	0	0	0	34	34	3.4
Strait, Derrick	10	0	0	0	0	30	30	3.0
Thompson, Micha	10	0	22	0	0	0	22	2.2
Jackson, Jonath	11	0	0	0	0	21	21	1.9
Townsend, Dan	9	10	9	0	0	0	19	2.1
McCoy, Matt	10	0	0	0	0	18	18	1.8
Pool, Brodney	11	0	0	0	0	2	2	0.2
TEAM	7	-6	0	0	0	0	-6	-0.9
White, Jason	11	-72	0	0	0	0	-72	-6.5
Total	11	1841	3287	631	476	105	6340	576.4
Opponents	11	1005	1440	69	940	207	3661	332.8

2003 University of Oklahoma Football Oklahoma Sooners Overall Defensive Statistics (as of Nov 17, 2003) All games

		ı			1	l coalea l	l Dog	- Dof	1	l Eumble		ה-ונס	
DEFENSIVE LEADERS	αn	•					•			•	•		cof
DEFENSIVE LEADERS	GP	2010	ASL	Total	TFL/Yds	NO-10S	Int-Yds	ьгор	Орц	RCV-IQS	FF	KICK	Sal
11 Lehman, Teddy	11	 51	46	97	12-34	1-4	1-0	 4	4		1		
8 Nicholson, Dont	11	41	29	70	8-39	5-36	2-0	4	2	1-11	2	•	•
			_									•	•
2 Strait, Derrick	10	37	18	55 51	6-18	. 1	2-30	10	1	4-18	2	•	•
7 Everage, Brando	10	37	14	51	3-4	1-1	•	3	1	•	•	•	•
23 Pool, Brodney	11	26	24	50	7-27	1-11	4-2	5	1	•	1	1	•
48 Allen, Gayron	10	27	16	43	9-30	3-10	•	2	•	•	•	•	•
49 Jackson, Jonath	11	18	22	40	7-28	5-25	1-21	4	24	1-0	3	•	•
28 Perkins, Antoni	11	30	9	39	3-6	•	2-0	3	•	•	•	•	•
94 Dvoracek, Dusty	11	18	19	37	15-59	7-41	•	1	14	•	•	•	•
15 Chambers, Wayne	6	19	16	35	7-19	1-8	•	•	2	•	1	•	•
80 Cody, Dan	10	19	13	32	14-84	8-57	•	•	17	•	2	•	•
97 Harris, Tommie	11	11	17	28	9-36	4-21	•	•	16	1-14	1	•	•
92 Birdine, Larry	11	13	9	22	8-27	4-22	•	•	11	•	1	•	•
34 McCoy, Matt	10	7	13	20	•	•	2-18	•	•	1-6	•	•	•
96 McGruder, Lynn	10	7	12	19	4-10	2-8	•	•	4	•	1	•	•
10 Mitchell, Lance	3	13	4	17	2-2	•	•	•	3	•		•	•
13 Bassey, Eric	10	7	5	12	•	•	1-34	•		•	1	•	
93 Klein, Kory	10	7	5	12	4-8	2-1	•		5	1-0		•	•
6A Baker, Lewis	8	7	4	11	1-1	•	•	1				•	
36 Dennison, Russe	9	7	4	11	2-2	•				1-0			
53 Jackson, Pasha	8	5	6	11	•								
58 Thibodeaux, Cal	10	5	4	9	3-12	2-10			5				
1 Bradley, Mark	9	7	1	8	•								
6 Carter, Jason	7	6	1	7	•								
5 Shelby, Brandon	11	3	3	6	_	_	_		2			1	_
9 Clayton, Mark	11	4	1	5		•			_			_	•
21 Poteat, Jowahn	11	2	3	5	-	•		1		1-0		_	
44 Ingram, Clint		4	1	5	-	•		_		_ •		_	
19 Thompson, Micha	10	3	_	3		•	• -		•	•	•		•
4 Wilson, Travis	10	2	1	3	•	•	•	•	•	•	•	•	•
42 Alexander, Rufu	1	2	_	2	•	•	•	•	•	•	1	•	•
83 DiCarlo, Trey	11	1	•	1	•	•	•	•	•	•	_	•	•
68 Rice, Jacob	9		1	1	•	•	•	•	•	•	•	•	•
•	_	1		1	•	•	•	•	•	•	•	•	•
84 Chester, Chris	6		•		•	•	•	•	•	•	•	•	•
87 Ferguson, Blake	11	•	1	1	•	•	•	•	•	•	•	•	•
55 Brown, Jammal	8	1	•	1	•	•	•	•	•	•	•	•	•
39 Townsend, Dan	9	•	1	1	•	•	•	•	•	•	•	•	•
38 Runnels, J.D.	11	1	•	1	•	•	•	•	•	•	•	•	•
29 Peoples, Will	9	1	•	1	•	•	•	•	•	•	•	•	•
99 Sublet, Vershun	1	1	•	1	•	•	•	•	•	•	•	•	•
18 White, Jason	11	1	•	1	•	•	•	•	•	•	•	•	•
56 Chidi, Paddyson	1	1	•	1	•	•	•	•	•	•	•	•	•
60 Sims, Wes	8	1	•	1	•	•	•	•	•	•	•	•	•
70 Chaisson, Kelvi	7	•	•	•	•	•	•	•	1	•			•
57 Hurst, Smokey	4			•	•	•	•	•		•	1		•
Total	11	454	323	777	124-446	39-252	15-105	38	113	11-49	18	2	
Opponents	11	484	344	828	77-236	17-120	7-207	30	26	4-0	9	5	•

2003 University of Oklahoma Football Oklahoma Sooners Team Game-by-Game Comparison (as of Nov 16, 2003) All games

		First	RUSHING	PASSING		TOTAL	OFFENSE	Return	Penalty	Turn-
Opponent	Score	Downs	Number-Yards	Attempts-Comp-Int	Yards	Plays	Yards	Yards	Yards	Overs
		/	/	/	/	/	/	/	/	/
NORTH TEXAS	37-3	21/11	32-105 / 35-75	41-28- 1 / 25- 7- 1	286/79	73/60	391/154	85/101	70/34	1/2
ALABAMA	20-13	13/19	27-74 / 32-108	36-22- 0 / 42-24- 2	281/195	63/74	355/303	62/45	20/20	0/2
FRESNO STATE	52-28	32/13	48-212 / 22-123	38-26- 0 / 31-20- 1	344/142	86/53	556/265	40/139	79/80	0/1
UCLA	59-24	17/16	35-111 / 39-127	25-17- 2 / 34-18- 2	243/144	60/73	354/271	339/201	56/46	2/3
Iowa State	53-7	35/10	41-199 / 31-88	39-29- 1 / 26-10- 2	414/146	80/57	613/234	114/203	56/53	1/3
Texas	65-13	25/17	47-189 / 34-171	24-20- 0 / 30-15- 3	363/156	71/64	552/327	102/163	70/112	1/6
MISSOURI	34-13	20/14	35-146 / 35-77	34-20- 1 / 35-16- 1	278/189	69/70	424/266	203/104	40/62	1/1
COLORADO	34-20	24/15	40-186 / 25-40	28-19- 0 / 33-24- 1	248/187	68/58	434/227	41/69	31/51	3/2
OKLAHOMA STATE	52-9	25/10	50-221 / 37-99	29-13- 2 / 24- 9- 1	225/62	79/61	446/161	39/48	26/58	2/3
TEXAS A&M	77-0	33/3	61-342 / 28-22	21-18- 0 / 14- 4- 0	297/32	82/42	639/54	77/66	60/63	0/1
BAYLOR	41-3	19/10	29-56 / 36-75	41-22- 0 / 30-16- 1	308/108	70/66	364/183	159/77	25/82	0/2

Note: Game totals are displayed in the format TEAM/OPPONENT for each category

	3rd Down	4th Down	Time of	TOP	Avg	Avg	Avg	Punting
Opponent	Conversions	Conversions	Possession	Margin	Yds/Rush	Yds/Pass	Yds/Play	Number-Avg
	/	/	/		/	/	/	/
NORTH TEXAS	4-14 / 2-14	1-2 / 0-3	31:06/ 28:54	2:12	3.3/2.1	7.0/3.2	5.4/2.6	5-33.2 / 7-42.4
ALABAMA	4-16 / 5-17	1-2 / 2-2	30:30/ 29:30	1:00	2.7/3.4	7.8/4.6	5.6/4.1	6-44.3 / 7-34.9
FRESNO STATE	11-18 / 5-13	2-2 / 0-0	35:58/ 24:02	11:56	4.4/5.6	9.1/4.6	6.5/5.0	4-22.5 / 6-39.8
UCLA	6-14 / 5-17	1-1 / 1-1	29:18/ 30:42	-1:24	3.2/3.3	9.7/4.2	5.9/3.7	5-41.6 / 9-48.9
Iowa State	6-12 / 1-13	0-0 / 0-2	36:54/ 23:06	13:48	4.9/2.8	10.6/5.6	7.7/4.1	4-44.0 / 8-41.5
Texas	8-14 / 4-12	1-2 / 0-2	36:23/ 23:37	12:46	4.0/5.0	15.1/5.2	7.8/5.1	2-41.0 / 4-43.0
MISSOURI	3-14 / 5-19	2-4 / 1-2	29:53/ 30:07	0:14	4.2/2.2	8.2/5.4	6.1/3.8	5-42.8 / 8-41.0
COLORADO	6-12 / 5-13	1-1 / 2-3	32:43/ 27:17	5:26	4.7/1.6	8.9/5.7	6.4/3.9	2-52.0 / 4-41.2
OKLAHOMA STATE	8-13 / 4-16	0-1 / 0-2	33:07/ 26:53	6:14	4.4/2.7	7.8/2.6	5.6/2.6	3-41.7 / 8-42.0
TEXAS A&M	9-13 / 0-12	2-3 / 0-0	36:51/ 23:09	13:42	5.6/0.8	14.1/2.3	7.8/1.3	1-37.0 / 12-35.1
BAYLOR	4-14 / 6-17	1-3 / 0-1	27:21/ 32:39	-5:18	1.9/2.1	7.5/3.6	5.2/2.8	5-34.8 / 10-32.9

Note: Game totals are displayed in the format ${\tt TEAM/OPPONENT}$ for each category

INDIVIDUAL GAME HIGHS

Rushes	24	
		Hickson, Donta vs Texas A&M (Nov 08, 2003)
Yards Rushing	131	Hickson, Donta vs Texas A&M (Nov 08, 2003)
TD Rushes	2	Works, Renaldo vs Fresno State (Sep 13, 2003)
		Works, Renaldo vs UCLA (Sep 20, 2003)
		Works, Renaldo at Texas (Oct 11, 2003)
		Jones, Kejuan vs Oklahoma State (Nov 01, 2003)
		Thompson, Paul vs Texas A&M (Nov 08, 2003)
		Jones, Kejuan vs Texas A&M (Nov 08, 2003)
Long Rush	54	Works, Renaldo at Texas (Oct 11, 2003)
Pass attempts	38	White, Jason vs Baylor (Nov 15, 2003)
Pass completions	26	White, Jason at Iowa State (Oct 04, 2003)
Yards Passing	384	White, Jason at Iowa State (Oct 04, 2003)
TD Passes	5	White, Jason at Iowa State (Oct 04, 2003)
		White, Jason vs Texas A&M (Nov 08, 2003)
Long Pass	66	White, Jason vs Oklahoma State (Nov 01, 2003)
Receptions	10	Jones, Brandon vs North Texas (Aug 30, 2003)
Yards Receiving	190	Clayton, Mark at Texas (Oct 11, 2003)
TD Receptions	3	Clayton, Mark vs Texas A&M (Nov 08, 2003)
Long Reception	66	Jones, Brandon vs Oklahoma State (Nov 01, 2003)
Field Goals	3	DiCarlo, Trey vs North Texas (Aug 30, 2003)
		DiCarlo, Trey at Texas (Oct 11, 2003)
Long Field Goal	46	DiCarlo, Trey vs North Texas (Aug 30, 2003)
Punts	5	Ferguson, Blake at ALABAMA (Sep 6, 2003)
		Ferguson, Blake vs UCLA (Sep 20, 2003)
		Ferguson, Blake vs Missouri (Oct 18, 2003)
		Ferguson, Blake vs Baylor (Nov 15, 2003)
Punting Avg	52.0	Ferguson, Blake at COLORADO (Oct 25, 2003)
Long Punt	59	Ferguson, Blake at ALABAMA (Sep 6, 2003)
		Ferguson, Blake vs Missouri (Oct 18, 2003)
Long Punt Return	84	Perkins, Antoni vs UCLA (Sep 20, 2003)
Long Kickoff Return.	100	Bradley, Mark at Iowa State (Oct 04, 2003)
Tackles	17	Lehman, Teddy vs UCLA (Sep 20, 2003)
Sacks	3.0	Cody, Dan vs Oklahoma State (Nov 01, 2003)
Tackles For Loss	4.0	Allen, Gayron vs Oklahoma State (Nov 01, 2003)
		Cody, Dan vs Oklahoma State (Nov 01, 2003)
Interceptions	2	Pool, Brodney at Iowa State (Oct 04, 2003)

TEAM GAME HIGHS

Rushes	61	vs	Texas A&M (Nov 08, 2003)
Yards Rushing	342	vs	Texas A&M (Nov 08, 2003)
Yards Per Rush	5.6	vs	Texas A&M (Nov 08, 2003)
TD Rushes	5	vs	Texas A&M (Nov 08, 2003)
Pass attempts	41	vs	North Texas (Aug 30, 2003)
		vs	Baylor (Nov 15, 2003)
Pass completions	29	at	Iowa State (Oct 04, 2003)
Yards Passing	414	at	Iowa State (Oct 04, 2003)
Yards Per Pass	15.1	at	Texas (Oct 11, 2003)
TD Passes	5	at	Iowa State (Oct 04, 2003)
		vs	Texas A&M (Nov 08, 2003)
Total Plays	86	vs	Fresno State (Sep 13, 2003)
Total Offense	639	vs	Texas A&M (Nov 08, 2003)
Yards Per Play	7.8	vs	Texas A&M (Nov 08, 2003)
Points	77	vs	Texas A&M (Nov 08, 2003)
Sacks By	7	at	COLORADO (Oct 25, 2003)
First Downs	35	at	Iowa State (Oct 04, 2003)
Penalties	9	vs	Fresno State (Sep 13, 2003)
		at	Texas (Oct 11, 2003)
Penalty Yards	79	vs	Fresno State (Sep 13, 2003)
Turnovers	3	at	COLORADO (Oct 25, 2003)
Interceptions By	3	at	Texas (Oct 11, 2003)

OPPONENT INDIVIDUAL GAME HIGHS

Rushes	22	Bell, Tatum, vs Oklahoma State (Nov 01, 2003) Armstrong, Rash, vs Baylor (Nov 15, 2003)
Yards Rushing	127	Young, Vince, at Texas (Oct 11, 2003)
TD Rushes	1	Wright, Dwayne, vs Fresno State (Sep 13, 2003)
		Sumlin, Bryson, vs Fresno State (Sep 13, 2003)
		Drew, Maurice, vs UCLA (Sep 20, 2003)
		White, Manuel, vs UCLA (Sep 20, 2003)
		Young, Vince, at Texas (Oct 11, 2003)
		Benson, Cedric, at Texas (Oct 11, 2003)
		Smith, Brad, vs Missouri (Oct 18, 2003)
Long Rush	59	Young, Vince, at Texas (Oct 11, 2003)
Pass attempts	42	Brodie Croyle, at ALABAMA (Sep 6, 2003)
Pass completions	24	Brodie Croyle, at ALABAMA (Sep 6, 2003)
		Klatt, Joel, at COLORADO (Oct 25, 2003)
Yards Passing	195	Brodie Croyle, at ALABAMA (Sep 6, 2003)
TD Passes	3	Klatt, Joel, at COLORADO (Oct 25, 2003)
Long Pass	42	Brodie Croyle, at ALABAMA (Sep 6, 2003)
Receptions	10	Bragg, Craig, vs UCLA (Sep 20, 2003)
Yards Receiving	89	Williams, Roy, at Texas (Oct 11, 2003)
TD Receptions	1	Triandos Luke, at ALABAMA (Sep 6, 2003)
		Berrian, B, vs Fresno State (Sep 13, 2003)
		Vercher, Roshon, vs Fresno State (Sep 13, 2003)
		Calhoun, Brian, at COLORADO (Oct 25, 2003)
		McCoy, Derek, at COLORADO (Oct 25, 2003)
		Hackett, D.J., at COLORADO (Oct 25, 2003)
Long Reception	42	Dre Fulgham, at ALABAMA (Sep 6, 2003)
Field Goals	2	Brian Bostick, at ALABAMA (Sep 6, 2003)
		Matheny, Mike, vs Missouri (Oct 18, 2003)
Long Field Goal	48	Medlock, Justin, vs UCLA (Sep 20, 2003)
Punts	12	Young, Jacob, vs Texas A&M (Nov 08, 2003)
Punting Avg	48.9	Kluwe, Chris, vs UCLA (Sep 20, 2003)
Long Punt	60	Kluwe, Chris, vs UCLA (Sep 20, 2003)
Long Punt Return	20	Berrian, B, vs Fresno State (Sep 13, 2003)
Long Kickoff Return.	91	Drew, Maurice, vs UCLA (Sep 20, 2003)
Tackles	14	Derrick Pope, at ALABAMA (Sep 6, 2003)
		Chillar, Brando, vs UCLA (Sep 20, 2003)
Sacks	2.0	Ball, Dave, vs UCLA (Sep 20, 2003)
		Andrews, Willie, vs Baylor (Nov 15, 2003)
Tackles For Loss	3.0	Booker, Donyell, vs Fresno State (Sep 13, 2003)
	_	Jolly, Johnny, vs Texas A&M (Nov 08, 2003)
Interceptions	1	
		Clark, Matthew, vs UCLA (Sep 20, 2003)
		Havner, Spencer, vs UCLA (Sep 20, 2003)
		Billups, Jamain, at Iowa State (Oct 04, 2003) Harrington, Ded, vs Missouri (Oct 18, 2003)
		Williams, Darre, vs Oklahoma State (Nov 01, 2003)
		Smith, Khreem, vs Oklahoma State (Nov 01, 2003)
		DMITCH, MILEEM, VS ONIGHOMA SCALE (NOV 01, 2003)

OPPONENT TEAM GAME HIGHS

Rushes	39	vs U	UCLA (Sep 20, 2003)
Yards Rushing	171	at I	Texas (Oct 11, 2003)
Yards Per Rush	5.6	vs F	Fresno State (Sep 13, 2003)
TD Rushes	2	vs F	Fresno State (Sep 13, 2003)
		vs U	UCLA (Sep 20, 2003)
		at I	Texas (Oct 11, 2003)
Pass attempts	42	at A	ALABAMA (Sep 6, 2003)
Pass completions	24	at A	ALABAMA (Sep 6, 2003)
		at C	COLORADO (Oct 25, 2003)
Yards Passing	195	at A	ALABAMA (Sep 6, 2003)
Yards Per Pass	5.7	at C	COLORADO (Oct 25, 2003)
TD Passes	3	at C	COLORADO (Oct 25, 2003)
Total Plays	74	at A	ALABAMA (Sep 6, 2003)
Total Offense	327	at I	Texas (Oct 11, 2003)
Yards Per Play	5.1	at I	Texas (Oct 11, 2003)
Points	28	vs F	Fresno State (Sep 13, 2003)
Sacks By	5	vs E	Baylor (Nov 15, 2003)
First Downs	19	at A	ALABAMA (Sep 6, 2003)
Penalties	11	at I	Texas (Oct 11, 2003)
		vs E	Baylor (Nov 15, 2003)
Penalty Yards	112	at I	Texas (Oct 11, 2003)
Turnovers	6	at I	Texas (Oct 11, 2003)
Interceptions By	2	vs U	UCLA (Sep 20, 2003)
		vs C	Oklahoma State (Nov 01, 2003)