

OKLAHOMA

Sooners (4-3, 3-1) vs. Nebraska (5-2, 2-2) · Oct. 29, 2005 · 11 a.m. · Lincoln, Neb. · Memorial Stadium

OKLAHOMA SCHEDULE

Sept. 3	TCU (ABC)	L, 17-10
Sept. 10	TULSA (FSN)	W, 31-15
Sept. 17	at UCLA (ABC)	L, 41-24
Oct. 1	KANSAS STATE (FSN)	W, 43-21
Oct. 8	Texas at Dallas (ABC)	L, 45-12
Oct. 15	Kansas at KC (TBS)	W, 19-3
Oct. 22	BAYLOR (FSN) W	, 37-30 2ot
Oct. 29	at Nebraska (ABC)	11 a.m.
Nov. 12	TEXAS A&M	tba
Nov. 19	at Texas Tech	tba
Nov. 26	OKLAHOMA STATE (AB	C) tba

OKLAHOMA COACHES

Bob Stoops (f)	Head Coach
Brent Venables (f)	Assoc. HC/Def. Coor./LB
Bobby Jack Wright	(f) Asst. HC/Co-DC/DB
Chuck Long (p)	Off. Coor./QB
Cale Gundy (p)	Rec. Coor./Running Backs
Jackie Shipp (f)	Defensive Line
Kevin Sumlin (f)	Special Teams Coor./TE
Chris Wilson (p)	Defensive Ends
Kevin Wilson (f)	Co-Off. Coor./Off. Line
Darrell Wyatt (f)	Passing game Coor., WR

TELEVISION

ABC

Gary Thorne, play-by-play Ed Cunningham, analyst Mark Morgan, sideline



RADIO

Sooner Network

Bob Barry, Sr., play-by-play Merv Johnson, analyst Mark Rodgers, sideline



The Game

Oklahoma goes in search of its third consecutive victory this Saturday, and attempts a sweep of the Big 12 North portion of its schedule, when it travels to Nebraska. It is OU's first visit to Lincoln since 2001. The Huskers look to rebound from last week's 41-24 loss at Missouri.

- After this meeting, OU and UNL will not see each other again in the regular season until 2008 due to the Big 12's schedule rotation.
- This is just the second true road game of the season for Oklahoma, which played neutral field games against Texas and Kansas. The other road contest was against UCLA at the Rose Bowl. This will be the Sooners' first game on an artificial surface this season. Their only other road game this season also will be played on plastic at Texas Tech.
- OU Heisman winners Billy Sims and Steve Owens are scheduled to be in attendance as is legendary Sooner coach Barry Switzer.

The Series

Overall: Oklahoma leads, 41-37-3; At Norman: Oklahoma leads, 22-16; At Lincoln: Nebraska leads, 21-17-2; At Oklahoma City: Oklahoma leads, 1-0; At Miami, Fla.: Oklahoma leads 1-0; At Omaha, Neb.: The two teams tied. Oklahoma's Widest Margin of Victory: Three victories by 48 points, most recent 54-6 in 1956; Nebraska's Widest Margin of Victory: 69-7 in 1997. Oklahoma's Highest Point Total: 55 in 1954; Baylor's Highest Point Total: 73 in 1996. Shutouts by Oklahoma: Eight; Shutouts by Baylor: 12; Oklahoma's Longest Series Winning Streak: 16 games, 1943-1958; Nebraska's Longest Series Winning Streak: Seven games from 1991-1997.

Series Notes: The home team has won four straight in this series ... Oklahoma has lost its last six games in Lincoln dating back to a 17-7 victory in 1987 ... Memorial Stadium in Lincoln is one of only two Big 12 venues at which Bob Stoops does not yet have a win. The other is Darrell K. Royal - Texas Memorial Stadium in Austin, but Stoops has never coached a game there since OU and Texas meet annually in Dallas.

The Coaches

Oklahoma: Bob Stoops (lowa '83), now in his seventh season with the Sooners, is 71-15 overall. He is 3-3 in bowls, 3-2 in January bowls, 2-2 in BCS games, 47-9 vs. the Big 12, 25-6 vs. the Big 12 South, 22-3 vs. the Big 12 North, 3-1 in the Big 12 title game, 25-6 vs. non-conference opponents, 39-2 at home, 20-7 on the road, 12-6 on neutral fields, 21-6 vs. ranked opponents and 2-1 vs. Nebraska.

Nebraska: Bill Callahan (Illinois Benedictine '78) is 10-8 in his second season at Nebraska. He is 0-1 against Oklahoma.

The Program

Oklahoma owns one of the most storied and accomplished traditions in all of college football ...

- OU's all-time record is 752-288-53.
- Seven national championships (1950, 1955, 1956, 1974, 1975, 1985, 2000).
- Thirty-eight bowl appearances (No. 7 nationally) with 23 victories (No. 3 nationally).
- Since WWII, Oklahoma is the most successful college football program with 508 victories.
- OU's all-time winning percentage of .711 ranks No. 4 among Division I-A members.
- From 2000 forward, OU leads the nation in victories with 64.

SoonerSports.com . Official Web Site of the Oklahoma Sooners



OU MEDIA RELATIONS STAFF

Kenny Mossman* Assoc. Athletics Dir. E-mail kmossman@ou.edu Mike Houck Assoc. Media Relations Dir. E-mail mhouck@ou.edu Chris Freet* Assoc. Media Relations Dir. E-mail cfreet@ou.edu Asst. Media Relations Dir. Craig Moran E-mail cmoran@ou.edu Asst. Media Relations Dir. Jessica Summers ilsummers@ou.edu E-mail Debbie Copp **Publications Coordinator** E-mail dcopp@ou.edu Debra Bishop Administrative Assistant dkbishop@ou.edu E-mail

CONTACT INFORMATION

Office Phone 405.325-8231 Office FAX 405.325.7623

Mailing Address
OU Athletics Media Relations
McCasland Center - OMS 2525
180 W. Brooks
Norman, OK 73019

BIG 12 CONFERENCE CALL

This call is available to media only each Monday. To receive the parameters, contact Big 12 Conference office at 214.742.1212. Here is the order of head coaches and other participants ...

10:00 -- Mark Mangino, Kansas

10:10 -- Bob Stoops, Oklahoma

10:20 -- Mike Gundy, Oklahoma State

10:30 -- Bill Snyder, Kansas State

10:40 -- Gary Pinkel, Missouri

10:50 -- Mike Leach, Texas Tech

11:00 -- Guy Morriss, Baylor

11:10 -- Dan McCarney, Iowa State

11:20 -- Mack Brown, Texas

11:30 -- Dennis Franchione, Texas A&M

11:40 -- Gary Barnett, Colorado

11:50 -- Bill Callahan, Nebraska

Noon -- Selected Student-Athletes

SATELLITE FEED

In cooperation with Fox Sports, the Big 12 provides a weekly highlights uplink each Tuesday from Aug. 30-Dec. 6. Coordinates are: Galaxy 3C, Transponder 6 (C Band), Frequency 3820 mhz (vertical), 95 degrees West 6.2/6.8 mhz.

Game Week Availability

1					
	Monday	Tuesday	Wednesday	Thursday	Friday
	Bob Stoops on Big 12	Media luncheon	Practice open to	No availability.	No availability.
	Conference Call	(11:30 a.m.), East Side	cameras for first 15		
	(10:10 a.m.)	Stadium Club.	minutes. Coaches		
	Practice open to	Practice open to	only available for		
	cameras for first 15	cameras for first 15	post-practice		
	minutes. Players and	minutes. Players and	interviews		
	coaches available	coaches available	(approx. 6:30 p.m.).		
	for post-practice	for post-practice			
	interviews	interviews (approx.			
ı	(approx 6:15 p.m.).	6:15 p.m.).			

^{*} Some players have evening classes and are not available. ^Coach Stoops' radio show is Tuesday evenings and he generally has little if any post-practice availability that evening. # Players and coaches who appear at the media luncheon on not available after the Tuesday practice.

Weekly Media Luncheon

Each Tuesday during the season OU hosts a media luncheon inside the Kerr McGee Stadium Club (east side) at Gaylord Family. The luncheon begins at 11:15 a.m., with comments from the head coach of OU's opponent that week (by speaker phone if the coach is available). Lunch is served at 11:30 a.m., and OU head coach Bob Stoops steps to the podium at 12 p.m. A limited number of Sooner players are on hand for interviews.

Credentials

Requests for credentials are taken online. To receive the link to the web site, e-mail Kenny Mossman at kmossman@ou.edu. Requests must be submitted by a sports director/editor at least eight days prior to the contest. Media attending games will have passes scanned and must show government issued photo identification upon entering the stadium. If the name on the credential and the photo ID do not match, the credential will be voided.

For Media Only

The University of Oklahoma Athletics Media Relations office has opened a media-only website to assist in covering Sooner sports. The site is valuable for reporters, but also to desk personnel needing stock photographs or similar support. For information on accessing the site, contact Kenny Mossman.

Practice

Practices are open to photographers for the first 15 minutes Monday-Wednesday. Photographers are required to inform the media relations office when they plan to attend and must stay in out-of-bounds areas at all times. No other portion of the practices are open to public or media.

Interviews

All interview requests should be submitted to the OU Athletic Media Relations Office ...

- **Head Coach** Bob Stoops will do general interviews following practice on Monday. All other requests must be submitted to Kenny Mossman.
- Assistant Coaches: The coaches are available after the Monday-Wednesday practices (coordinators who appear at the Tuesday luncheon are not available that day).
- Players: All interviews with players will take place at the media luncheon or after practice on Monday and Tuesday. Media should request players at least 24 hours in advance. Those who attend the media luncheon are not available after Tuesday's practice.
- Post-Game: The OU locker room is closed at all times. Head coach Bob Stoops and several Sooners players will be brought to designated areas. At home, the interview area is the Switzer Center's Red Room, located under the south end zone grandstand.

^{*} denotes main football contacts

General Notes



TEAM COMPARISON		
	OU	Орр.
Points Scored	25.1	24.0
Points Allowed	24.6	17.9
First Downs	18.3	18.6
Rushing Yards	155.9	109.4
Rushing Defense	76.9	95.3
Passing Yards	160.4	215.4
Passing Defense	223.9	227.3
Total Offense	316.3	324.9
Total Defense	300.7	322.6
Int. thrown/Made	8/6	7/9
Sacks by/Allowed	18/20	38/15
Kickoff Return Avg.	19.4	19.1
Punt Return Avg.	6.7	14.6
Fum. lost/Gained	10/9	9/5
Penalties	55-456	54-453

BESTS VS. THIS OPPONENT

Rushing	247, Billy Sims, 1979
Scoring	30 points, Steve Owens, 1968
Passing Yards	383, Jason White, 2004
Completions	29, Jason White, 2004
TD Passes	3, Monte Deere, 1962
Receptions	9, Travis Wilson, 2004
Receiving Yards	135, Travis Wilson, 2004
Rec. TD 2, J. Har	rison, 1971; J. Porterfield, 1962
Tackles	17, Mike Reilly, 1980
Tackles for loss	5, Greg Sellmeyer, 1976
Sacks 2, T	Marshall, 2000; R. Reed, 1986
Interceptions 3, S.	Barrett, 1968; R. Hughes, 1974
Longest Field Goal	45, Uwe Von Schamann, 1977

DAY OR NIGHT

A look at OU's record in day/night games ...

Night Games

Overall: 53-17-2 In Norman: 17-4 Stoops Era Overall: 25-3 Stoops Era Home: 15-0

Day Games

Overall: 692-269-51 Stoops Era Overall: 38-10 Stoops Era Home: 21-1

This Week's Opponent

- Nebraska has matched its win total from last season with five.
- The Huskers rank No. 4 nationally in net punting (40.39) and No. 9 in rushing defense (95.29). Terrance Nunn ranks No. 2 nationally in punt returns (22.42), Sam Koch No. 9 punter (44.64) and Jordon Congdon tied for No. 10 in FG (1.71/game) with OU's Garrett Hartley and four others.

The Last Meeting

Oklahoma won 30-3 over Nebraska last season in Norman ...

- A record crowd of 84,916 saw 23 Sooners in their final game on Owen Field.
- Jason White connected on 29-of-35 passes for 383 yards and three touchdowns with no interceptions. During the game, he set an OU record with 18 consecutive completions.
- Travis Wilson established career highs with nine receptions for 135 yards.
- OU nearly posted a shutout, but the Huskers got a 39-yard field goal on the games final play.

Ties With This Week's Opponent


- Nebraska quarterback Zac Taylor is a native of Norman, Okla., (Norman HS) and the son of Sherwood Taylor, formerly a standout out DB for Oklahoma. The elder Taylor lettered with the Sooners from 1977-79. OU won two of three meetings with the Huskers during that stretch, but lost in its only trip to Lincoln, 17-14, in '78.
- Nebraska defensive line coach John Blake was Oklahoma's head coach from 1996-98. He played at OU from 1979-82 and graduated in 1986.
- Nebraska offensive coordinator Jay Norvell was on the OU staff for one month during the off-season in 2002, but never coached a practice or game with the Sooners. He left to join the coaching staff with the Oakland Raiders.

Oklahoma's Most Recent Game

Oklahoma dominated statistically in its win over Baylor last week, but a string of miscues opened the door for the Bears, and the Sooners needed two overtimes to secure a 37-30 victory ...

- OU had whopping advantages in first downs (28-12), rushing yards (205-68), total yards (474-291) and time of possession (41:40-18:20).
- It was just the second overtime game in school history, the first in Norman. OU is now 2-0 all-time in overtime games including a victory over Texas in 1996 (30-27).
- OU got the game-winner on a 21-yard pass from redshirt freshman Rhett Bomar to true freshman Juaqin Inglesias. It was Inglesias' only reception of the game. The Sooner quarterback was roughed on the throw and the penalty pushed the Bears back to the 40 for their next and final possession.
- Two injuries and a suspension claimed OU's top three running backs, but the Sooners still managed 205 yards on the ground. Fourth-stringer Jacob Gutierrez ran for 173 on 30 attempts, while Allen Patrick, a converted defense back, got another 49 on 15 tries. Gutierrez had 14 rushes going into the game and Patrick had two.
- Oklahoma entered the game with just 13 second-quarter points on the season, but put up 24 in the second frame against the Bears. It was the best scoring period of the year for OU.
- DE C.J. Ah You had five tackles, two fumbles forced (both of which were recovered by Oklahoma) and a sack on an attempted two-point conversion by Baylor.
- K Garrett Hartley was good on a career-high three field goals (3-of-3) with makes from 32, 25 and 39 yards. The latter of those knotted the score at the end of the first overtime and forced the second extra period. Hartley also coverted all three point after touchdown kicks and booted four touchbacks. He was named the SBC Big 12 Special Teams Player of the Week for his performance.
- OU miscues kept it close ... The Sooners had an interception returned to their six, which BU converted to a touchdown, and lost two fumbles, one at the Baylor 18 with 2:39 remaining. The Sooners led 27-19 and were driving towards a game-icing score, but Baylor converted a 55-yard touchdown pass and two-point conversion to force overtime. Earlier in the fourth quarter, Oklahoma had the ball 2nd-and-goal from the Baylor one, but incurred a procedure penalty and had to settle for a field goal. The special teams suffered a rare breakdown when Baylor returned a kickoff 98 yards for a touchdown.

General Notes



- 87 Games in which OU scored a TD.
- 41 Home sellouts.
- 37 Televised games.
- 6 Consecutive bowl games.
- 5 Years with a first-team All-American.
- 3 BCS game appearances.
- 3 Big 12 title game appearances.
- 3 Big 12 South Division Championships.

OU BY THE NUMBERS

71,000 - Season ticket holders for OU football.

24,038 - The combined population of the four towns that produced OU's four Heisman Trophy winners.

365 - Career starts on this team (183 offense, 138 defense). Last year's team finished with 661.

137 - Nationally televised games that showed OU.

- 121 Times OU has scored at least 50 points.
- 87 Consecutive games with at least one TD.

66 - OU's takeaway advantage during Bob Stoops'

tenure -- 155 turnovers lost, 221 takeaways gained.

- 48 Number of Texans on the Oklahoma roster.
- 40 Games in Stoops era won by 20 or more points.
- 28 OU seasons with 10 or more wins.
- 17 Number of states represented on the OU roster.

EXTREMES

Tallest	Willie Roberts, TE (6-7)
Shortest	David Robinson, WR (5-6)
Heaviest	George Robinson, OL (330)
Lightest	David Robinson, WR (156)
Oldest	Willie Roberts, TE (Feb. 10, 1981)
Youngest	Juaquin Iglesias, WR (Aug. 22, 1987).

North Country

Oklahoma has won its last 11 regular season games against the Big 12 North Division. That dates back to the Sooners' last trip to Nebraska in 2001 when the Huskers prevailed, 20-10.

■ The 11 straight does not include a loss to Kansas State in the 2003 Big 12 title game. Sandwiched around that setback, the Sooners won the Big 12 crown with a pair of victories against North Division champion Colorado in 2002 and 2004.

Injury Bug Bites

Oklahoma playes have combined to miss 30 full games this season due to injury. There are another four who missed partial games (more than half of the game). Through seven games last season, OU players had combined to miss just 11 games due to injury.

Fourth Down Fun

OU has converted 6-of-9 fourth-down tries including their last four in a row. Two of those last four came on faked kicks (punt vs. Texas, FG vs. Kansas). Sooner opponents are 2-of-8 on fourth down. Under Stoops, OU is 65-of-112 (58%) on fourth down; the opponents are 49-of-132 (37%).

Sooners Taking a Different Position

Paul Thompson's move from QB (he's still the No. 2) to WR and Allen Patrick's change from DB to RB continues a venture that has been successful under Bob Stoops -- players changing positions. Here is a look at some of the more successful moves over the last seven seasons ...

	Began as	Became	Note
Lewis Baker	LB	SS	Started two games this season at SS.
Mark Bradley	DB	WR	Drafted by Chicago after last season.
Jammal Brown	DL	RT	Outland winner, first round pick by New Orleans.
Chris Chester	TE	С	Started first game of '05 as OG then next two at C.
Brandon Daniels	QB, DB	WR, KR	Set OU season kickoff return record (508 yards).
Curtis Fagan	CB	WR	Top five in OU history (receptions and yards).
Cory Heinecke	LB/LS	DE	Started for 2000 national championship team.
Josh Norman	RB	WR	Signed with San Diego as a tight end.
Allen Patrick	DB	RB	Got first plays at RB over the last three games.
Paul Thompson	QB	QB/WR	Has started at QB and WR this season.
Frank Romero	DL	OL	All-Big 12 player who signed with Philadelphia.
Jimmy Wilkerson	LB	DE	Drafted by Kansas City.
D.J. Wolfe	RB	CB	Started every game this season at corner.
Andre Woolfolk	WR/CB	CB	Drafted by Tennessee.

Sooners Eclipse Three Million in Attendance Under Stoops

Oklahoma has sold out all 41 home games of Bob Stoops' tenure and during the Tulsa game the total attendance for that period exceeded three million. The total stands at 3,227,865. OU has exceeded its listed capacity of 82,112 in 16 straight games.

Oklahoma Picks Up Win. No. 750

The win over Tulsa was the 750th all-time for Oklahoma. The Sooners' all-time record now stands 753-288-53. OU is one of just eight schools with 750 victories. With 1,094 games played, the Sooners are just seven away from 1,100. Nineteen other schools have played 1,100 games.

OU Brand Among the Nation's Most Popular

The Collegiate Licensing Company has announced its top-selling entities for the most recent fiscal year and the OU brand ranks No. 5, the highest ranking ever for the Sooners. North Carolina topped the list followed by Michigan, Texas, Georgia and Oklahoma. A portion of the proceeds from the Sooner marks benefit an endowment for Bizzell Library on the OU campus.



General Notes



GAINING EXPERIENCE

A look at the first-year players (including transfers), redshirts and true freshmen seeing snaps. The number listed after the opponent is the total number of players who saw action. The first number left of the slash indicates the number that played from that category, the second the number that started ...

Орр.	1st Yr.	RFr.	TFr.
TCU (52)	15/5	6/2	8/0
Tulsa (56)	18/4	6/2	10/1
UCLA (51)	16/5	5/2	9/3
Kansas St. (57)	18/5	5/1	10/4
Texas (51)	14/4	5/2	9/2
Kansas (47)	14/5	3/2	9/2
Baylor (49)	18/	4/2	10/2

THE YOUNG GUNS

A look at first-year players on the team ...

A look at litst-year players on the team				
Name	Year	Games Pl./Starts		
DE C.J. Ah You	Jr.	7/7		
DT Cory Bennett	RFr.	7/1		
QB Rhett Bomar	RFr.	7/6		
OT Branndon Braxton	Fr.	7/3		
WR Quentin Chaney	RFr.	5/1		
FB Matt Clapp	Fr.	4/0		
OL Jon Cooper	Fr.	4/0		
DE Alan Davis	RFr.	5/0		
DE Auston English	Fr.	1/0		
FS Nic Harris	Fr.	7/2		
WR Lendy Holmes	RFr.	7/1		
WR Juaqin Iglesias	Fr.	7/2		
WR Manuel Johnson	Fr.	6/0		
WR Malcolm Kelly	Fr.	6/2		
LB Curtis Lofton	Fr.	7/0		
RB Allen Patrick	Jr.	6/0		
OG J.D. Quinn	RFr.	7/3		
LB Ryan Reynolds	Fr.	7/0		
OL George Robinson	Fr.	6/0		
SS Reggie Smith	Fr.	7/5		

FIRST STARTS

Players with first career starts for OU this season			
Name Pos.	Game		
C.J. Ah You	DE	TCU	
Lewis Baker	SS	TCU	
Cory Bennett	DT	TCU	
Rhett Bomar	QB	Tulsa	
Branndon Braxton	OT	Tulsa	
Chris Chester	OG	TCU	
Joe Jon Finley	TE	Tulsa	
Cody Freeby	Р	TCU	
Jacob Gutierrez	RB	Texas	
Nic Harris	FS	Kansas State	
Lendy Holmes	WR	TCU	
Juaqin Iglesias	WR	Texas	
Donta Hickson	RB	Kansas	
Malcolm Kelly	WR	UCLA	
Zach Latimer	LB	TCU	
Demarrio Pleasant	LB	UCLA	
J.D. Quinn	OG	Texas	
Reggie Smith	SS	UCLA	
Calvin Thibodeaux	DE	TCU	
Darien Williams	FS	TCU	
D.J. Wolfe	СВ	TCU	

\Early Games Illustrate Changing of the Guard

A game-by-game look at the youth and change on this year's team ...

The TCU Game

- Seven defensive players made their first career start.
- Thirteen freshmen (eight true, five redshirt) played.
- The starting offensive players in last season's finale had a combined 301 starts. The offensive starters in the '05 opener had a combined 130. The offensive line that started in the Orange Bowl last season at 188 career starts compared to just 68 for the group that started this year's opener.

The Tulsa Game

- Eighteen first-year players saw action. Of those, 16 were freshmen, including 10 true.
- Four of the five starting offensive linemen were in their first game at that particular position. Only Chris Bush, who had two previous starts at right guard (one in '03 and another in '04) was in a spot he had previously held. The offensive line that started against TU had a combined 41 career starts, down some 27 from the opener.
- Three freshmen linemen played, including RT Branndon Braxton in his first career start.
- CB D.J. Wolfe led OU with 12 tackles. At the same time last year he was a reserve RB.
- OU's leading rusher and receiver was a sophomore (Adrian Peterson), the QB was a redshirt freshman (Rhett Bomar), the P was a sophomore (Cody Freeby), the K was a sophomore (Garrett Hartley), the leading tackle was a sophomore (D.J. Wolfe) and three of the four sacks were made by players who either weren't here last season or were playing offense in 2004.

The UCLA Game

- Three true freshmen started in the game in RT Branndon Braxton, WR Malcolm Kelly and SS Reggie Smith. To put that in perspective, only four true freshmen even *played* for OU all of 2004.
- Of the 15 players who had statistics on offense or in returns, 10 have at least two years of eligibility remaining, as did the leading tacklers Demarrio Pleasant and Darien Williams (both had 10), both of whom are sophomores.

The Kansas State Game

- Four true freshmen started, including both safeties -- Reggie Smith (FS) and Nic Harris (SS). Harris responded with seven tackles and one sack in his first career start. Smith had an interception and a 14-yard return.
- In the third quarter, the Sooners faced a third-and-seven at their own 19. The offense came out in a three-receiver set and all three were true freshmen -- Malcolm Kelly, Manuel Johnson and Juaquin Iglesias. Rhett Bomar, a redshirt freshman himself, hit Iglesias for 18 yards.

The Texas Game

- For the second straight game five freshmen were in the starting line-up, including three true frosh. RG J.D. Quinn, a redshirt freshman, made his first career start after Chris Bush moved over to the center spot to spell ailing Chris Chester, a senior.
- Quinn was one of three offensive players making a first career start, sort of. Paul Thompson, a junior, started this year's opener at quarterback, but made his first-ever start at WR against Texas. Sophomore RB Jacob Gutierrez lined up in the slot on the first play to earn his first start.

The Kansas Game

■ OU's lone offensive touchdown was scored by true freshman Malcolm Kelly on a 25-yard pass from RS freshman Rhett Bomar. The Sooners' other TD was scored by sophomore CB D.J. Wolfe, who played RB last season. WR Juaquin Iglesias became the eighth freshman to start a game this season, the fifth true freshman to do so.

The Baylor Game

- Six players missed the game (five due to injury and one due to suspension). Of that six, five were seniors. The game-winner in the second ovetime was a 21-yard pass from redshirt freshman Rhett Bomar to true freshman Juaquin Inglesias.
- With its top three running backs sidelined, fourth-string back Jacob Gutierrez, a sophomore, rushed for 173 yards. His back-up was converted DB Allen Patrick, who gained 49 on 15 tries.
- The Sooners matched a season high by playing 10 true freshmen.

The Sooner Offense

TOP STOOPS ERA POINT TOTALS

77 vs. Texas A&M, 2003
68 vs. Texas-El Paso, 2002
65 vs. Texas, 2003
63 vs. Houston, 2004
63 vs. Texas, 2001
60 vs. Texas Tech, 2002
59 vs. UCLA, 2003
58 vs. Tulsa, 2001
56 vs. Texas Tech, 2003
56 vs. Baylor, 2001
53 vs. Iowa State, 2003
52 vs. Fresno State, 2003

RECORD SETTERS

OU Offensive Records Set Under Bob Stoops ...

Rushing Yards

Season: 1,925, Adrian Peterson, 2004

Rushing Touchdowns

Game: 6, Quentin Griffin vs. Texas, 2000

100-Yard Rushing Games

Season: 12, Quentin Griffin, 2002

Passing Yards

Game: 429, Josh Heupel vs. Louisville, 1999 Season: 3,850, Josh Heupel, 1999

Career: 7,922, Jason White, 1999-04

Completions

Game: 39, Josh Heupel vs. Mississippi, 1999 Season: 349, Josh Heupel, 1999 Career: 654, Josh Heupel, 1999-00

Completion Percentage

Season: .654, Jason White, 2004 Career: .638, Josh Heupel, 1999-00

• Touchdown Passes

Game: 5, four times

Season: 40, Jason White, 2003

Career: 81, Jason White, 1999-04

Receptions

Game: 11 by two players

Season: 83, Mark Clayton, 2003

Career: 221, Mark Clayton, 2001-04

Receiving Yards

Game: 190, Mark Clayton vs. Texas, 2003 Season: 1,425, Mark Clayton, 2003

Career: 3,241, Mark Clayton, 2001-04

Touchdown Receptions

Game: 4, Trent Smith vs. Kansas, 2001

Season: 15, Mark Clayton, 2003

Career: 31, Mark Clayton, 2001-04

Total Offense

Game: 410, Josh Heupel vs. Louisville, 1999 Season: 3,773, Josh Heupel, 2000

Career: 7,877, Jason White, 1999-04

All-Purpose

Season: 2,148, Quentin Griffin, 2002

About the Sooner Offense

■ Under Bob Stoops, OU has produced its career leader in passing and receiving, while also turning out the fourth-leading rusher in school history and the school record holder for single season rushing yards.

- Oklahoma has scored at least one touchdown in 87 consecutive games dating back to Nov. 7, 1998.
- Under Stoops, OU has rushed for 200 yards 25 times, including 20 over the last four seasons.
- Also under Stoops, OU has 88 TDs of 25+ yards and 202 scoring drives that lasted less than two minutes.

Peterson Goes Over 2,000 Yards

Soph RB Adrian Peterson crossed over the 2,000 yard mark for his career vs. Tulsa, when be bolted for 220 against the Golden Hurricane. Peterson now has 2,327 yards for his career ...

■ Peterson has been slowed by bad ankle in the last four games (did not play vs. Baylor). Three weeks ago against Kansas State he had 51 yards through one quarter and a half when he left the game with an ankle injury. He had a 22-yard TD run before retiring. Two weeks he had just three carries for 10 yards against Texas, the last week he had five totes for -4 yards while playing in the first half only against Kansas.

■ The Tulsa game was the fourth 200-yard game (his fourth-highest total) and his fourth three-touchdown game. His 32 carries tied for his third-highest total, but with two receptions, the 34 touches ranked second. He had 36 touches (all rushes) against Kansas State last season.

- Last season, Peterson carried 339 times for 1,925 yards. His attempts ranked No. 1 in the nation, while his net yards was No. 3.
- During the off-season he had surgery on his left shoulder, which precluded his participation in spring practice.
- Peterson set a single season rushing record at OU in 2004, surpassing the previous best of 1,896 yards by Billy Sims in 1978.
- Peterson eclipsed Ron Dayne's (1,863) NCAA single season mark for a freshman. Peterson set other NCAA freshman standards for consecutive 100-yard games (nine) and 100-yard games (11).

He tied (Emmitt Smith, Florida, 1987 and Marshall Faulk, San Diego State, 1991) the record for reaching 1,000 yards the fastest by a frosh by doing so in the seventh game.

Opponent

Baylor, 2004

Texas, 2004

Tulsa, 2005

Okla. State, 2004

Att.

36

32

32

32

Yards TD

249

240

225

220

1

3

0

3

- Peterson averaged 164.0 yards vs. the four ranked foes in 2004.
- He gained 100 yards in 11 of 13 games as a frosh and has done so in 12 of 19 games during his career.
- He had the highest finish in the Heisman voting ever by a freshman (second) and was the first freshman to be named a finalist for the Doak Walker Award. He also was a finalist for the Maxwell.

Two X 2,000

With Kejuan Jones (2,199) and Adrian Peterson (2,323) both over 2,000 career rushing yards, it marks the first time since 1987 that OU has two backs over that figure on the same roster. Lydell Carr finished with 2,910 and Jamelle Holieway with 2,713 that year. It also happened in 1986 when Carr and Spencer Tillman both eclipsed 2,000.

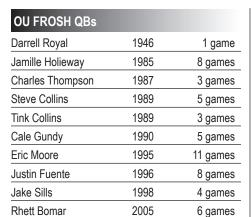
■ It's also interesting to note that both Jones and Peterson figure to continue their respective ascensions up the career rushing touchdown list at OU. Jones is tied at No. 7 with Steve Davis with 34. Peterson has 21. He needs just nine to crack the top 15.

Rushing Game Revival

In the last two games, OU's ground game has found its groove even in the absence of All-American Adrian Peterson ...

- Against Kansas, the Sooners wound up with 96 rushing yards for the game, but that was due mostly to sacks. Donta Hickson (18-59) and Kejuan Jones (16-51) both eclipsed 50 yards while splitting the reps. A case could be made that one back might have made it over the century mark.
- The following week against Baylor, OU got 205 yards on the ground against Baylor for its third 200-yard performance of the season.
- Jacob Gutierrez went for 173 on yards on 30 carries against Baylor. Prior to that game, the soph's career numbers (all this season) were 14 rushes for 73 yards.

The Sooner Offense



100 RECEIVING YARDS

Oklahoma has had 69 games in its history in which a receiver tallied 100 receiving yards. Twenty-nine of those have come on Bob Stoops' watch ...

those have come on bob Stoops water				
Travis Wilson	103	UCLA, 2005		
Mark Clayton	106	Colorado, 2004		
Travis Wilson	135	Nebraska, 2004		
Mark Clayton	102	Texas A&M, 2004		
Mark Bradley	128	Oklahoma St., 2004		
Mark Clayton	112	Kansas, 2004		
Mark Clayton	122	Houston, 2004		
Mark Clayton	104	Kansas State, 2003		
Mark Clayton	130	Texas Tech, 2003		
Mark Clayton	112	Baylor, 2003		
Mark Clayton	166	Texas A&M, 2003		
Mark Clayton	190	Texas, 2003		
Mark Clayton	110	Missouri, 2003		
Mark Clayton	118	UCLA, 2003		
Mark Clayton	110	Fresno State, 2003		
Brandon Jones	121	North Texas, 2003		
Will Peoples	107	Missouri, 2002		
Mark Clayton	129	Alabama, 2002		
Mark Clayton	108	Baylor, 2001		
Trent Smith	104	Tulsa, 2001		
Antwone Savage	138	Kansas State, 2001		
Josh Norman	120	North Texas, 2001		
Quentin Griffin	111	North Texas, 2001		
Andre Woolfolk	110	Baylor, 2000		
Antwone Savage	116	Kansas State, 2000		
Andre Woolfolk	102	Arkansas State, 2000		
Brandon Daniels	109	Mississippi, 1999		
Antwone Savage	100	Texas, 1999		
Jarrail Jackson	148	Colorado, 1999		

Bomar Sooner

A look at RS QB Rhett Bomar, who came off the bench in the opener, but has since been the starter ...

- He had a string of 73 throws without an interception snapped against Texas when one of his tosses bounced off a Sooner receiver into the hands of a Longhorn defender.
- Over the last two games, he is 40-of-73 for 475 yards. He has two TD and four interceptions during that stretch, although one of the picks was a hail Mary at the end of regulation vs. Baylor.
- In a two-game stretch vs. UCLA and Kansas St., he was 32-of-51 for 380 yards with one TD and no INT.
- He has rushed for a touchdown in two games. Prior to leading OU in rushing with 67 yards on eight carries against Kansas State, he rushed 13 times for 28 at UCLA. In those two games, he had 21 totes for 95 yards, an average of 4.5 yards per attempt.
- He has eight rushes of more than 10 yards with a long of 42 vs. K-State. He had a 28 yarder vs. TCU.

Rushing QB Returns at Oklahoma

Only twice during the last two seasons (2003, 2004) did a starting Sooner quarterback have rushes of 10 or more yards. Jason White picked up 10 yards against Texas in 2003 and then had a 12-yard jaunt against USC last season. White finished in positive rushing numbers just five times over those two seasons (once in '03 and four times in '04). Bomar has had a positive rushing number in five of eight games to date. That's impressive considering he has thrown 175 passes and been sacked 18 times. In White's defense, before being slowed by two knee surgeries, he was a dangerous runner. He rushed 12 times for 117 yards at Kansas in the 2001 game. Two weeks later he suffered the first of two knee injuries during a game at Nebraska.

- That 2001 Kansas game stood as the most recent time that a Sooner quarterback had led the team in rushing for a game until Bomar's 67 yards topped OU in this year's Kansas State tilt.
- Bomar rushed for touchdowns in back-to-back games (UCLA and Kansas State), a first at OU since Nate Hybl did it against Air Force and North Texas in 2001. He since got another against Baylor.

Four Touchdown Passes, but ...

While it's true that Oklahoma has just four touchdown passes this season, the air game has played a significant role in other OU trips to the end zone ...

The UCLA Game

- Bomar completed passes of 10 and 18 yards to the Bruin 16 before running to the end zone from there. *The Kansas State Game*
- Bomar hit Finley on a 17-yard throw to the KSU three. Kejuan Jones score on the next play.
- Bomar hit Travis Wilson on a 24-yard play o the Wildcat four. Jones scored two plays later.

Young But Catching On

The receiving corps is another place where Oklahoma's youthfulness manifests itself. Seven of the 15 players with a catch this season have at least two years of eligibility remaining after this season.

- The four touchdown throws have gone to a sophomore (two) and a true freshman (two).
- Seven of those with a catch either weren't on the active roster in '04 or were playing a different position.

Geez, Mr. Wilson

Travis Wilson is just one reception away from 100 for his career, eight receptions away from OU's career top 10 and 107 yards away from OU's career top 10 ...

- In the opener, Wilson led OU with five receptions for 52 yards. Seventeen of those yards after the catch.
- He had seven catches for 103 yards at UCLA. He also rushed twice for 61 yards, including a 56-yard TD.
- Against Kansas State, he caught five passes for 68 yards and returned one kickoff for 34.
- Wilson logged 30 receptions for 345 yards and five touchdowns over his first two seasons before erupting in his junior campaign with 50 catches for 660 yards and the 11 scores.

Versatility in the Trenches

The Oklahoma offensive linemen have played a number of positions during the respective careers ...

- LG Davin Joseph has 28 starts at right guard, three at left tackle and one at left guard.
- RG Chris Bush has five starts at left guard, five at right guard and three at center. Bush has three starts at right guard and two at center *this season*.
- C Chris Chester has one start at RG, three at C. He's the only offensive lineman on the team with a touchdown. That came on a fake field goal at Missouri in 2002 when he played TE and caught a pass.
- OT Chris Messner started the 2003 Alabama game at left tackle, then got the nod at right tackle in this year's season opener.



The Sooner Defense



Rushing 'D'

Oklahoma is No. 6 nationally in rushing

defense (79.2 yards) despite the fact

that the Sooners have played four of

the top 51 rushing teams, including No.

DEFENSIVE TOUCHDOWNS

Defensive touchdowns by OU under Bob Stoops ... **2005**

- D.J. Wolfe 65-yd. INT return vs. Kansas
- Clint Ingram 48-yd. INT return vs. Tulsa.
 2004
- Lance Mitchell 28-yd. fumble return vs. Kansas 2003
- Eric Bassey 34-yd. INT vs. UCLA
- · Jonathan Jackson 21-yd. INT vs. Texas
- Derrick Strait 17-yd. fum. ret. vs. Texas A&M
 2002
- Antonio Perkins 50-yd. INT vs. UTEP
- Michael Hawkins 45-yd. INT vs. UTEP
- Derrick Strait 75-yd. INT vs. Baylor 2001
- Rocky Calmus 14-yd. fum. ret. vs. North Carolina
- Derrick Strait 47-yd. INT vs. North Carolina
- Cory Heinecke 69-yd. fum. ret. vs. Air Force
- Roy Williams 18-yd. fum. ret. vs. Kansas St.
- Teddy Lehman 2-yd. INT vs. Texas 2000
- Roy Williams 35-yd. INT vs. UTEP
- Rocky Calmus 41-yd. INT vs. Texas
- · Derrick Strait 32-yd. INT vs. Nebraska
- Torrance Marshall 41-yd. INT vs. Texas A&M
- J.T. Thatcher 85-yd. INT vs. Texas Tech 1999
- Mike Woods 43-yd. INT vs. Oklahoma State

$\boldsymbol{\wedge}$	ш	10		le)	III A	3 10 1	- Table 1971	Wall	41	
u	ш	151	-		нс	18		THE R	м н	ES

Player	Tackles	Opponent
Zach Latimer	15	TCU
Zach Latimer	12	Texas
D.J. Wolfe	12	Tulsa
Rufus Alexander	11	Tulsa
Rufus Alexander	10	Kansas
Rufus Alexander	10	Texas
Rufus Alexander	10	TCU
Demarrio Pleasant	10	UCLA
Darien Williams	10	UCLA

Stifled Ground Games

OU's top 15 rushing defense performances during Bob Stoops' tenure ...

Opponent	Rushing Yards	Season
Texas Tech	-7	2001
Texas	-7	2000
Colorado	-4	2004
Kansas State	1	2004
Washington State	4	2002
Kansas	11	2005
Texas Tech	12	2002
Iowa State	17	2002
Texas Tech	21	2000
Kansas State	22	2005
Texas A&M	22	2003
Baylor	26	2004
Texas	27	2001
Arkansas	37	2001
Colorado	40	2003

About the Sooner Defense

- OU has forced at least one turnover in 76 of Bob Stoops' 86 games and has at least one interception in 55 of the last 73 games. OU has multiple picks in 18 of its last 45 outings.
- Opponents completed 50% or more of their passes in less than half of their games against Stoopscoached teams -- 41 times in 86 games.
- Foes scored less than 14 points in 48 of the games.
- OU has eight shutouts under its current coach. During that same period, the opponents failed to score more than seven points 26 times.

5 Texas.

This Corps Living Up to Standard at Linebacker U.

With four Butkus winners (Brian Bosworth - 1984-85, Rocky Calmus (2001) and Teddy Lehman (2003), no school has won the honor more than OU. This year, Clint Ingram (SLB), Zach Latimer (MLB) and Rufus Alexander (WLB) are living up to the tradition. Ingram and Alexander were on the Watch List for this year's Butkus award ...

Ingram, who missed the UCLA game with an injury, has three interceptions this season. Against TCU he returned a pick 23 yards and against Tulsa he went 48 yards for a touchdown.

- In his career, he has three INT, two fumbles caused, two fumbles recovered (vs. Texas last season, he caused and recovered a fumble on the same play) and five PBU in 17 starts.
- His two sacks came vs. Kansas State and Texas.

Latimer made his first career start against TCU. The junior responded with 15 tackles, including 11 that were solo. Latimer entered the game with 12 career tackles.

■ He got 12 stops against Texas and is the team's second-leading tackler with 51.

Alexander is the team's top tackler with 58.

- He had seven TFL in his career heading into the Tulsa game then logged four vs. TU. He got three more against Kansas
- He has 134 career tackles and eclipsed the century mark with six at UCLA.
- He has four pass break-ups, one interception, one fumble forced and one fumble recovery.

Dvoracek On Pace to Eclipse His Previous Best

DT Dusty Dvoracek is back after being dismissed from the 2004 squad and is now a team captain. He is a former All-Big 12 performer and CoSIDA Academic All-District selection. In 2003, he was credited with 40 tackles, including seven sacks and 16 TFL. All three of those numbers were tops on an OU interior line that included Tommie Harris, the Lombardi Award winner and a first-round draft choice of the Chicago Bears.

Casillas' Neighborhood

Dusty Dvoracek now has 37 career tackles for loss, good for No. 8 on OU's all-time linemen list. He's only three behind Tony Casillas, Lee Roy Selmon and Darrell Reed.

■ Dvoracek is on pace to eclipse his 2003 numbers.

With 26 tackles through five games, he's on pace for 48. With 10 tTFL, he's on pace for 18.

- Ranks No. 7 nationally and No. 1 among DT's with 11 tackles for loss.
- He had four tackles at UCLA, three for loss. He logged a 10-yard sack despite the fact that the Bruin lineman was flagged for holding him on the play. He came back with three more TFL and another sack against Kansas.
- With a 3.4 GPA he also will be a candidate for Academic All-America honors.

Freshman Rarity Happened Just Once Before

OU started two true freshmen at the safety spots in two games this season -- SS Reggie Smith and FS Nic Harris. The only other time two true freshmen started in the OU secondary was the 1981 season at the Sun Bowl vs. Houston. S Keith Stanberry got his only start of the year and CB Elbert Watts got his seventh.

Which End is Up?

OU is minus half of its anticipated two-deep at DE. Larry Birdine was lost during the August drills with a torn left biceps. John Williams suffered a torn left ACL against TCU. Both will miss the rest of the season.

The Sooner Special Teams



SPECIAL PLAYS

Here are special teams touchdowns and other big special teams plays during the Stoops' era ...

2005

- Faked field goal vs. Kansas with H Cody Freeby passing to Russell Dennison for four yards (first down).
- Faked punt vs. Texas with J.D. Runnels running six yards (first down).

2004

- Mark Clayton 50-yard PR vs. Oklahoma State (TD)
- Antonio Perkins 51-yard PR vs. Houston (TD)
- Trey DiCarlo recovered his own onside kick in the second guarter at Colorado.
- Antonio Perkins 69-yard PR vs. Missouri (TD)
- Mark Bradley 100-yard KO return vs. Iowa State (TD)
- Antonio Perkins three PR for TD (74, 84, 65) vs. UCLA
- Faked PAT vs. Fresno State, with Matt McCoy rushing, (2 pt.)
- Blake Ferguson 22-yard pass to Michael Thompson vs. Alabama, 2003 (first down, eventual TD) 2002
- Antonio Perkins 51-yard PR vs. Washington St. (TD)
- Will Peoples recovered blocked punt vs. Texas Tech (TD)
- Terrance Simms recovered blocked punt vs. lowa St. (TD)
- Chris Chester 14-yard pass from holder Matt McCoy vs.
 Missouri on a faked field goal (TD)
- Antonio Perkins 82-yard PR vs. UTEP (TD)
- Antonio Perkins 91-yard PR vs. Tulsa (TD)

2001

- K Tim Duncan 10-yard run vs. Texas A&M on a faked FG (TD)
- Hunter Wall 33-yard pass from Antwone Savage vs.
 Kansas State on a faked punt (TD)
- Antwone Savage 88-yard KOR vs. North Carolina (TD) 2000
- J.T. Thatcher 60-yard PR vs. Baylor (TD)
- J.T. Thatcher 66-yard PR vs. Arkansas St. (TD)
- Brandon Daniels 89-yard KO return at Notre Dame (TD)
- K Tim Duncan 4-yard pass from Patrick Fletcher vs. Texas on a faked FG (TD)
- Seth Littrell 41-yard run on a faked punt vs. Texas A&M (first down, eventual field goal)
- Jarrail Jackson 70-yard PR vs. Missouri (TD)
- J.T. Thatcher 81-yard punt return vs. Oklahoma St. (TD)
- Brandon Daniels pass to Antwone Savage vs.
 Mississippi on a faked punt (incomplete)

Net Profit

Oklahoma ranks No. 15 nationally in net punting with an average of 38.14.

Special Teams Stuff

A look at special teams notes from Bob Stoops' era as OU's head coach ...

- There have been 22 special teams TDs, including 15 in the last 44 regular season games. Those 15 came via five different kinds of plays -- nine punt returns, two faked field goals, a blocked punt, a kickoff return and a faked punt. The special teams also own one safety.
- OU has returned five kickoffs and 13 punts for touchdowns.
- The Sooners have blocked 18 kicks.
- In this year's opener, OU did not block a kick or return one for a TD, but did get a big play when Jason Carter tackled the TCU punter. The Sooners converted the play into a field goal.
- Against Kansas State, Jacob Gutierrez tipped a punt that traveled just eight yards.
- Against Texas, OU faked a punt with J.D. Runnels rushing to gain a first down.
- Against Kansas, the Sooners faked an extra point with H Cody Freeby completing a pitch pass to Russell Dennison for a first down.

Many Happy Returns

OU special teams under Bob Stoops ...

- Kickoff Returns -- There have been 36 returns of 25 yards or more with five TDs.
- Punt Returns -- There have been 38 returns of 15 or more yards with 13 TDs.
- Interceptions -- There have been 51 returns of 10 or more yards with 13 TDs.
- Fumbles -- Three returns of 15 or more yards with three touchdowns.

Sooners Get a Freeby

Sophomore Cody Freeby, is in his first season at Oklahoma's punter.

- The left-footer also is the holder for Garrett Hartley's placements.
- In his first game, Freeby averaged 38.3 yards on eight punts with three downed inside the 20 and no touchbacks. Only one of his punts was returned and that one went for 10 yards.
- Against Tulsa, when he averaged 50.0 yards on five kicks, his 70-yarder was the first by a Sooner to cover that distance since Jeff Ferguson got off 71-yarder at Air Force in 2001.
- At UCLA, he averaged 45.6 yards on five punts and allowed the then-nation's leading returner, Maurice Drew, just one attempt for five yards.
- Against Kansas State, only two of his six boots were returned for a total of two yards.
- In the Texas game, he scooped up a bad snap and unleashed a 55-yard punt. It was one of two 50-yarders he had in the game.
- Against Baylor, he averaged 41.7 yardson six punts with one downed at the three and another at the one.

Sooners Have Hart-ley

Garrett Hartley, Oklahoma's kicker, has been especially impressive with his kickoffs ...

- Hartley has 22 full kickoffs (does not include squibs) and his average is 64.0 yards with 18 touchbacks. That means the ball lands or is caught at the one yardline. He had five touchbacks against KSU, three more against Texas (on four kicks). Opponents average 14.6 yards/return.
- His 52-yard field goal against Texas was the longest ever by a Sooner against the Longhorns and was a career-best for Hartley.
- He made all three field goal attempts against Baylor include a 39-yarder at the end of the first OT to force the decisive second extra period when OU got the win.

Rice Trumps all the Streaks

Jacob Rice, the long-snapper and a former standout TE and DE at Norman High, trumps all the starts and games played streaks. The senior has been a starter in all 47 career games.

Dennison a Special Teams Stud

Russell Dennison, a senior FB, has 35 career special teams tackles (18 in 2003, seven in 2003, eight in 2004 and one in 2005). Dennison also has played LB during his career at Oklahoma.

Players Notes



THE START CHART

Offense

Player	2005	Current Streak	Career
Joseph (RT, LG)	7	18	34
Chaisson (LG)	6	5	32
Moses (TE)	7	19	21
Wilson (WR)	5	-	17
Runnels (FB)	4	-	15
Rankins (WR)	3	2	15
Bush (C, RG)	7	7	15
Jones (RB)	2	-	12
Peterson (RB)	3	-	11
Bomar (QB)	6	6	6
Chester (RG, C)	4	-	5
Messner (LT)	4	3	5
Braxton (RT)	4	-	4
Thompson (QB, W	/R)4	3	4
Quinn (RG)	3	3	3
Gutierrez (RB)	2	1	2
Finley (TE)	2	-	2
Kelly (WR)	2	-	2
Iglesias (WR)	2	2	2
Hickson (RB)	1	-	1

Defense

Detense			
Player	2005	Current Streak	Career
Bassey (DB)	2	-	26
Dvoracek (DT)	6	6	24
Ingram (LB)	6	4	17
Alexander (LB)	7	9	17
Pendleton (DT)	4	4	15
Onyenegecha (DB)) 5	2	9
Ah You (DE)	7	7	7
Latimer (LB)	7	7	7
Thibodeaux (DE)	7	7	7
Wolfe (DB)	7	7	7
Ayodele (DT)	3	-	5
Smith (SS)	5	5	5
Baker (SS)	4	2	4
D. Williams (FS)	3	-	3
Walker (DB)	-	-	2
Harris (FS)	2	-	2
Birdine (DE)	-	-	1
Bennett (DT)	1	-	1
Specialists			
Player	2005	Current Streak	Career

WATCH LISTS

Hartley (K)

Freeby (P)

Biletnikoff (WR)	Travis Wilson
Butkus (LB)	Rufus Alexander, Clint Ingram
Lombardi (Interior)	Alexander, Dvoracek, Joseph
Lott (Defensive POY) Rufus Alexander
Outland (Linemen)	Davin Joseph
Maxwell (top player)	Adrian Peterson
Walter Camp (top pla	aver) Adrian Peterson

DE C.J. Ah You

Five tackles, one sack, one fumble forced and two pass break ups, one of which was intercepted, against Kansas ... against Baylor he had five tackles, one sack and two fumbles forced ... also in that game he got a sack on a two-point conversion try (doesn't count in stats).

LB Rufus Alexander

Double digit tackles in four games -- 11 vs. Tulsa, 10 vs. TCU, Texas and Kansas ... four tackles for loss and a sack against Tulsa ... fumble recovery vs. Kansas State ... interception vs. Kansas when he was named the Big 12's Defensive Player of the Week.

DT Remi Ayodele

Started the first three games of the season.

SS Lewis Baker

Spent his first two seasons trying to gain weight, then converted from linebacker to strong safety last spring ... career-high eight tackles against Tulsa.

CB Eric Bassey

Also played SS during his career ... missed the last two games with an injury.

QB Rhett Bomar

Worked in a back-up role in the opener, then took over as the starter prior to the second game.

DE Larry Birdine

Lost for the season with a torn left biceps muscle suffered during preseason camp.

C Chris Busi

Started every game -- was the center vs. TCU and Texas and the right guard in all the other games.

OL Kelvin Chaisson

One of the most experienced players on the team, he starts at left guard.

DT Steven Coleman

Working in a back-up role, but is part of a four-man rotation ... three tackles vs. Tulsa.

FB Russell Dennison

Has also played linebacker at OU ... logged 35 special teams tackles during his career ... picked up a first down on a four-yard reception off a faked field goal against Kansas.

DT Dusty Dvoracek

Has at least on tackle for loss in all but two games this season.

TE Joe Jon Finley

Added 21 pounds in the off-season ... got first career start against Tulsa when OU opened in double TEs ... three receptions for 41 yards at UCLA ... eight catches over the last four games ... four-yard TD grab vs. Kansas State ... 15-yard TD vs. Texas ... only player on the team with a catch in every game this season.

P Cody Freeby

Left-footer is in his first season as OU's punter ... holds for placements ... averaged 50 yards on five punts vs. Tulsa including the first 70-yarder by a Sooner since 2001 ... only 10 of his 43 kicks have been returned.

RB Jacob Gutierrez

Won an award from the United Way and the Junior League of Norman last spring for his community service ... gained 11 yards on this first career rushing attempt (vs. TCU) ... tipped a punt against Kansas State ... nine carries for 32 yards against the Wildcats ... rushed 30 times for 173 yards and two TD vs. Baylor.

FS Nic Harris

8

6

Got his first career start (FS) against KSU and responded with a team-high seven tackles and one sack.

K Garrett Hartley

Shed redshirt in the '04 regular season finale ... made 29-yard FG in the BCS title game ... switched from No. 32 to No. 10 ... Big 12 Special Teams Player of the Week after making all three of his FGs vs. Baylor.

RB Donta Hickson

Four rushes for 30 yards vs. Kansas State ... had 10 rushes on the season before getting 18 for 59 yards vs. Kansas in his first career start ... missed the Baylor game with an injury.

Players Notes



CHART CLIMBERS

15. ADRIAN PETERSON

OU	Career Rushing			
1.	Billy Sims	4,118	1975-79	
13.	Spencer Tillman	2,425	1983-86	
14.	Jim Grisham	2,404	1962-64	

2.323

2004-

OU Career 100-Yard Rushing Games

1.	Steve Owens	23	1967-69	
6.	Greg Pruitt	13	1970-72	
7.	ADRIAN PETERSON	12	2004-	
7.	Steve Davis	11	1973-75	

OU Career 200-Yard Rushing Games

1.	Billy Sims	7	1975-79	
2.	De'Mond Parker	5	1996-98	
3.	Quentin Griffin	4	1999-02	
3.	Mike Gaddis	4	1988-91	
5.	ADRIAN PETERSON	3	2004-	

OU Career Receptions

1.	Mark Clayton	221	2001-04	
10.	Josh Norman	103	1998-01	
11.	TRAVIS WILSON	99	2002-	

OU Career Receiving Yards

1.	Mark Clayton	3,241	2001-04	
10.	Quentin Griffin	1,337	1999-02	
11.	TRAVIS WILSON	1,246	2002-	

OU Career Touchdown Receptions

1.	Mark Clayton	31	2001-04	
2.	TRAVIS WILSON	16	2002-05	
2.	Trent Smith	16	1999-2002	

OU Career Rushing Touchdowns

1.	Steve Owens	57	1967-69	
5.	Greg Pruitt	38	1970-72	
6.	J.C. Watts	35	1976-80	
7.	KEJUAN JONES	34	2002-	
7.	Steve Davis	34	1973-75	

OU Career Tackles for Loss (by a lineman)

1.	Kelly Gregg	53	1995-98	
4.	Scott Evans	44	1987-90	
7.	Darrell Reed	40	1984-87	
7.	Tony Casillas	40	1982-85	
7.	Lee Roy Selmon	40	1972-75	
8.	DUSTY DVORACEK	37	2001-	

LB Clint Ingram

Three interceptions ties for No. 11 in a season among OU linebackers ... returned pick vs. Tulsa 48 yards for a touchdown ... eight tackles and an interception (23 yards) vs. TCU ... missed UCLA game with injury.

RB Kejuan Jones

Might be the most accomplished back-up back in the country with 2,199 career rushing yards on just 12 starts ... started vs. UCLA, Texas... two rushing TD's vs. Kansas State ... suspended for the Baylor game.

OL Davin Joseph

Started the opener at left tackle then moved to left guard for game two and was back at left tackle for game three ... spent the first three years of his career at right guard ... left Kansas game early with stiff neck.

LB Zach Latimer

Had 15 tackles in his first career start (vs. TCU) ... 12 stops against Texas.

TE James Moses

Goes by the nickname "Bubba" ... 13 of his 21 career starts came last season.

DT Carl Pendleton

Started eight games last season as a redshirt freshman then drew his first start this year vs. Kansas State.

RB Adrian Peterson

See offensive notes page.

LB Demarrio Pleasant

Started at SLB in place of the injured Clint Ingram at UCLA ... can play multiple spots in the LB corps.

WR Jejuan Rankins

Had a 26-yard return vs. Kansas State ... season high four receptions vs. Kansas.

LS Jacob Rice

Reliable long snapper now in his fourth season in that role.

FB J.D. Runnels

Devastating blocker ... got second career rush on a faked punt vs. Texas (gained a first down) ... career high six receptions against Baylor.

DB Reggie Smith

SS got his first career start at UCLA and also had four kickoff returns for 97 yards, including a long of 43 ... first career interception came against Kansas State (14 yards) ... also had a 37-yard KO return in that game ... had a 34-yard kickoff return vs. Baylor.

DE Calvin Thibodeaux

Missed most of last season after suffering a knee injury at KSU ... fumble recovery and sack vs. Kansas ... sack vs. Baylor.

QB Paul Thompson

Redshirted last season ... Jason White's back-up in 2003 ... now splitting time at receiver ... two catches for 21 yards against Kansas State in his first game at WR ... got first start at WR against Texas.

DB Marcus Walker

Had off-season shoulder surgery ... missed spring ball, then dislocated his opposite shoulder (left) in August.

DB Darien Williams

Excelled in the spring and started first three games at free safety.

DE John Williams

Had a sack vs. TCU, but then was lost for the season in the same game with a torn left ACL.

WR Travis Wilson

Seven grabs for 103 yards at UCLA ... also in that game, he carried twice for 61 yards including a 56-yard TD ... five catches for 68 yards vs. Kansas State and one KO return for 34 yards ... one of two players (the other is Joe Jon Finley) with a reception in every game this season ... missed Kansas and Baylor games with injury.

The Sooner Depth Chart



Off	ens	e							
		NAME	HT.	WT.	CL.	HOMETOWN	GP GS		
WR	4	Travis Wilson***	6-3	213	Sr.	Carrollton, Texas	41 17	Missed last two games with injury.	PRONUNCIATIONS
	6	Manuel Johnson	6-0	170	Fr.	Gilmer, Texas	6 0	34-yard reception vs. Baylor.	C.J. Ah You
LT	77	Davin Joseph***	6-3	312	Sr.	Hallendale, Fla.	45 34	Played right guard in his first two seasons.	I-U
10		George Robinson	6-5	360	Fr.	Atlanta, Ga.	6 0	Seeing increased time, including some at guard.	
LG	70 77	Kelvin Chaisson*** Davin Joseph***	6-4 6-3	304 312	Sr. Sr.	Beaumont, Texas Hallendale, Fla.	38 32 45 34	More starts at current pos. than any other Sooner.	Remi Ayodele
С	52		6-3	305	Sr.	Channelview, Texas	38 16	Played right guard in his first two seasons. Moved to center to replace injured Chris Chester.	REM-ee AA-oh-dell
O	50	Jon Cooper	6-3	278	Fr.	Fort Collins, Colo.	5 0	Was out for games two and three with injury.	Ben Barresi
RG	63	J.D. Quinn	6-3	305	RFr.	Garland, Texas	7 3	First career start came against Texas.	BUH-ree-see
		Chris Bush***	6-3	305	Sr.	Channelview, Texas	38 16	Moved to center to replace injured Chris Chester.	2011100 000
RT	79	Chris Messner**	6-6	280	Jr.	Frederick, Okla.	24 5	Four starts this season.	Eric Bassey
	76	Branndon Braxton	6-6	318	Fr.	Youngstown, Ohio	7 3	Started games two through four.	rhymes with sassy
TE	89	James Moses***	6-3	237	Sr.	Houston, Texas	47 21	Has 28 career receptions.	
	85	Joe Jon Finley*	6-6	244	So.	Arlington, Texas	19 2	Only Sooner with multiple TD grabs this season.	Kelvin Chaisson
WR	12	Paul Thompson**	6-4	210	Jr.	Leander, Texas	19 4	Started opener at QB, now seeing time at WR.	shuh-shon
	2	Malcolm Kelly	6-4	204	Fr.	Longview, Texas	6 2	Made first career start at UCLA.	Donta Hickson
SL	9	Juaquin Iglesias	6-1	190	Fr.	Killeen, Texas	6 2	Caught game-winning TD in 2nd OT vs. Baylor.	DON-tay
	11	Lendy Holmes	6-2	191	RFr.	Dallas, Texas	6 1	Ambidextrous WR moved bench from 215 to 245.	2011 (a)
QB	7	Rhett Bomar	6-2		RFr.	Grand Prairie, Texas		Became the starter for game two.	Juaquin Iglesias
	12	· · · · · · · · · · · · · · · · · · ·	6-4	210	Jr.	Leander, Texas	19 4	Started the opener at QB, now seeing time at WR.	WAH-keen EE-glay-cee-us
FB	38	J.D. Runnels***	6-0	237	Sr.	Midwest City, Okla.	48 16	Punishing blocker had six catches vs. Baylor	
- DD	40		6-0	242	So.	Edmond, Okla.	0 0	Injuries sidelined him his first two years at OU.	Kejuan Jones
RB	28	Adrian Peterson*	6-2	218	So.	Palestine, Texas	19 11	Missed most of last four games with injury.	KEE-wahn
	21	Jacob Gutierrez	5-6	185	So.	San Antonio, Texas	9 2	Started vs. Baylor and had 30 rushes for 173 yards.	Mike Knall
Def	ens	se .							NALL
DE	58	Calvin Thibodeaux**	6-1	251	Sr.	Houston, Texas	26 7	Missed last seven games of '04 with knee injury.	
	95	Alan Davis	6-2	242	RFr.	Colleyville, Texas	7 0	Seeing increased time with numerous DE injuries.	Laenar Nixon
DT	68	Carl Pendleton*	6-5	277	So.	Sapulpa, Okla.	20 16	Started last three games.	LUH-nar
	93	Remi Ayodele*	6-2	300	Sr.	Grand Prairie, Texas	19 5	Captured starting role last spring.	Chjioke Onyenegecha
DT	94	Dusty Dvoracek***	6-3	298	Sr.	Lake Dallas, Texas	44 24	At least one TFL in five of seven games thus far.	chee-JO-kay ON-yuh-nuh-gech-uh
	97	Cory Bennett	6-2	275	RFr.	San Antonio, Texas	7 1	First career sack vs. Kansas State.	Chec-90-kay Olv-yan-han-goon-an
DE	99	C.J. Ah You	6-4	265	Jr.	Highland, Utah	7 7	JUCO transfer who played one year at BYU.	Demarrio Pleasant
	95	Alan Davis	6-2	242	RFr.	Colleyville, Texas	7 0	One of five freshmen on the defensive two-deep.	DUH-mar-ee-oH
SLB		Clint Ingram***	6-1	236	Sr.	Hallsville, Texas	40 17	No. 5 on last year's team with 50 tackles.	
	51	Demarrio Pleasant*	6-2	235	So.	Lewisville, Texas	18 1	Rebounded quickly from broken finger in August.	Jowahn Poteat
MLB		Zach Latimer**	6-2	220	Jr.	Denver, Colo.	22 7	Excellent sideline-to-sideline range.	JUH-wahn
14/1 5	40	Curtis Lofton	6-0	238	Fr.	Kingfisher, Okla.	7 0	Made 505 tackles during star-studded prep career.	Jejuan Rankins
WLB		Rufus Alexander*	6-1	231	Jr.	Baton Rouge, La.	20 17	Team's leading tackler.	JUH-wahn
OD	8	Ryan Reynolds	6-2 6-1	230	Fr.	Las Vegas, Nev.	7 0	Has run a sub-4.6 40 and benches 495 pounds.	
СВ	24	Eric Bassey*** Marcus Walker*	5-10	200	Sr.	Garland, Texas	43 26 7 3	Missed last two games with injury.	Calvin Thibodeaux
SS	1	Reggie Smith	6-1	197	So. Fr.	Waco, Texas	7 5	Back from off-season shoulder surgery.	TIB-uh-doh
33	16	Lewis Baker*	6-3	190 203	So.	Edmond, Okla. Carrollton, Texas	18 4	Brilliant true freshman could also play corner. Converted from linebacker last spring.	
FS	16	Lewis Baker*	6-3	203	So.	Carrollton, Texas	18 4	Converted from linebacker last spring.	OU CAPTAINS
10	41	Darien Williams*	5-10		So.	Mesquite, Texas	14 3	Emerged last spring and held the job in Aug.	
СВ		D.J. Wolfe*	5-10	196	So.	Lawton, Okla.	20 6	Returned INT for touchdown against Kansas.	Dusty Dvoracek Clint Ingram
OD		Chijioke Onyenegecha		202	Sr.	Richmond, Calif.	19 9	Physical corner and a dangerous blitzer.	Davin Joseph
NB	5	Nic Harris	6-3	218	Fr.	Alexandria, La.	6 2	Started the Kansas State and Texas games at SS.	J.D. Runnels
						Thorational Ear		otation the realisate state and loxae games at so.	
		lists							
K		Garrett Hartley*	5-9	182		Southlake, Texas	8 7	Career long 52-yard field goal vs. Texas.	NUMBER CHANGES
		Matt Anderson	6-0	170	Fr.	Edmond, Okla.	0 0	Walk-on who has impressed with long kickoffs.	
Р	17	Cody Freeby*	6-2	221	So.	Fort Worth, Texas	7 7	Lefty is in his first season as OU's punter.	9 - Juaquin Iglesias (was 18) 10 - Garrett Hartley (was 32)
I/D			5-10		So.	Chaparral, Ariz.	0 0	JUCO transfer has been slowed by injury.	15 - Jermaine Hardison (was 12)
KR	1	Reggie Smith	6-1	190	Fr.	Edmond, Okla.	7 5	Played offense, defense, special teams in HS.	29 - Jowahn Poteat (was 21)
VD.	3	Jejuan Rankins***	5-11	182	Sr.	Windsor, N.C.	29 16	Had a 17-yard punt return vs. Kansas State.	95 - Alan Davis (was 86)
KR	4	Travis Wilson***	6-3	213	Sr.	Carrollton, Texas	37 13	Thirty-four-yard kickoff return vs. Kansas State.	,
PR	3 3	Jejuan Rankins*** Jejuan Rankins***	5-11	182 182	Sr.	Windsor, N.C.	29 16 29 16	Had a 17-yard punt return vs. Kansas State. All six of his career TD catches came in '03.	
rĸ	ა 11	Lendy Holmes	5-11 6-2	191	Sr. RFr.	Windsor, N.C. Dallas, Texas	29 16 5 2	Returned a KO 100 yards for a TD in the spring game.	
H	17	Cody Freeby*	6-2	221	So.	Fort Worth, Texas	7 7	In his first season as the holder.	
"	16	Hays McEachern	6-1	190	RFr.	Austin, Texas	0 0	Third-team QB is the son of former Texas QB, Randy.	
LS	68	Jacob Rice***	6-2	228	Sr.	Norman, Okla.	47 47	Fourth straight year as OU's starter.	
	67	Clint Gresham	6-3	225	Fr.	Corpus Christi, Texas	0 0	True frosh yet to see game action.	
						,		· · · · · · · · · · · · · · · · · · ·	

Oklahoma Head Coach Bob Stoops



STOOPS QUICKLY

Birthdate	Sept. 9, 1960
Hometown	Youngstown, Ohio
High School	Cardinal Mooney, '78
College	B.A., Marketing
	University of Iowa, '83
Family	wife, Carol
	daughter, Mackenzie
	twin sons, Drake and Isaac

004	CIII	NIC	LIICT	CODY
CUA	U	MG		TORY

1999-Preser	nt Oklahoma, head coach
1996-98	Florida, Asst. Head Coach/Def. Coor.
1991-95	Kansas State, Co-Defensive Coor.
1989-90	Kansas State, Defensive Backs
1988	Kent State, Assistant Coach
1985-87	Iowa, Volunteer Coach
1981-84	Iowa, Graduate Asst. Coach

COACHING HONORS

2003 Bobby Dodd National Coach of the Year
2003 Walter Camp National Coach of the Year
2003 Woody Hayes National Coach of the Year
2003 AFCA Region IV Co-Coach of the Year
2003 Consensus Big 12 Coach of the Year
2002 AFCA Region IV Co-Coach of the Year
2001 Hula Bowl Head Coach
2000 Associated Press National Coach of the Year
2000 Walter Camp National Coach of the Year
2000 George Munger Award (Maxwell FC)
2000 Woody Hayes National Coach of the Year
2000 Football News Coach of the Year
2000 Consensus Big 12 Coach of the Year
2000 Eddie Robinson/FWAA Coach of the Year

STOOPS AT OKLAHOMA

Year	Record	Bowl
2004	12-1#	Orange
2003	12-2*	Sugar
2002	12-2#	Rose
2001	11-2	Cotton
2000	13-0!	Orange
1999	7-5	Independence

! -- National Champion, Big 12 Champion, Big 12 South Champion; # Big 12 Champion, Big 12 South Champion; * Big 12 South Champion

History is one tough customer at Oklahoma. The tradition, so rich and so long-standing, is as daunting as it is impressive. To be among the best at Oklahoma is to be among the best in college football.

Such dramatics are lost on Bob Stoops. The Sooner head coach befriended the would-be albatross of OU's successful past from his first

day on campus and remains steadfastly focused on tomorrow and the championship it holds.

It falls then to the observers and experts of the game to define Stoops' impact. Rarely have the pundits had it so easy.

Under Stoops, Oklahoma has won 71 games (71-15), spent 69 consecutive weeks in the national rankings, played in six bowl games, four of the BCS variety, and captured three Big 12 crowns. His 2000 team won the national champion-

ship. On a playing field leveled by scholarship limits and parity, this era stares down the Oklahoma standard and does not blink.

The achievement dulls the memory of what Stoops inherited. When he arrived in Norman, the proud Sooner program was five years removed from a winning record, four from bowl play. Those atypical days of angst are so forgotten now that they might as well be mentioned with the land rush and dust bowl.

Stoops has been characterized as a grounded family man, brilliant big-game coach, relentless recruiter, disciplined leader and a person with uncommon perspective. His success emanates from a disciplined style true to his roots in the Steel Valley of Ohio, but he is far from inflexible. The principles to which he holds are the tried and true axioms of the sport ... mixed with cutting edge strategy and an appreciation for the calculated risk.

During his time, OU has produced record—setting passers and receivers, two 1,000-yard rushers, suffocating defense and special teams

units that rank among the most dynamic in the land. Every facet has been impacted.

His players have snagged 16 national awards, including the 2003 Heisman Trophy won by Jason White. There have been 49 academic honorees, 43 All-Big 12 players, 21 All-Americans and 13 NFL draft choices.

Stoops has won a total of 10 national coach

of the year awards and has been Big 12 Coach of the year in three of his six campaigns in Norman.

This is one of the finest coaches in the history of one of college football's most storied traditions.

The son of a coach, Stoops was a four-year starter at lowa. He began his coaching career in 1983 as a volunteer in the Hawkeye program under Hayden Fry. He worked through the ranks until he became co-defensive coordinator at Kansas State

(1991-95).

With the Wildcats, he played a key role in their impressive turnaround. During his final four seasons there, K-State was 35-12 with three bowl appearances. Eventually, he left for Florida and a three-year stint as Steve Spurrier's defensive coordinator. In 1996, he was part of a national championship team. It was with the Gators that the spotlight found Stoops and made him one of the hottest names in the profession.

Stoops, who was born Sept. 9, 1960, in Youngstown, Ohio, graduated from lowa in 1983 with a degree in marketing. He and his wife, Carol, have three children: daughter, Mackenzie, and twin sons, Drake and Isaac.

Stoops vs. Ranked Foes

Bob Stoops⁷ teams are a sterling 21-6 against ranked opponents. His Sooners are 12-3 top 10 foes.

Career Bests

Career Desis					
C.J. Ah You		Cody Freeby		Passes defended	2, twice
Tackles	5, twice, 2005	Punts	8, TCU, 2005	Fumble recoveries	na
Tackles for loss	2, Tulsa, 2005	Punting Average	50.0, Tulsa, 2005		
Sacks	1, several, 2005	Most punts 50+ yards	3, Tulsa, 2005	Carl Pendleton	
Interceptions	na	Most punts inside the 20	3, TCU, 2005	Tackles	4, Texas, 2004
PBU	2, Kansas, 2005	Longest punt	70, Tulsa, 2005	Tackles for loss	1, several
Fumble recoveries	1, Tulsa, 2005			Sacks	1, twice
Fumbles forced	2, Baylor, 2005	Jacob Gutierrez		Interceptions	na
	•	Rushes	30, Baylor, 2005	Passes defended	na
Rufus Alexander		Rushing Yards	173, Baylor, 2003	Fumble recoveries	na
Tackles	11, Tulsa, 2005	Rushing Touchdowns	2, Baylor, 2005	5.	
Tackles for loss	4, Tulsa, 2005	Receptions	2, twice	Adrian Peterson	20 1/2 01-1- 0004
Sacks	1, several	Receiving Yards	7, Texas, 2005	Rushing attempts	36, Kansas State, 2004 249, Oklahoma State, 2004
Interceptions	1, Kansas, 2004, 2005			Rushing yards Rushing touchdowns	3, three times
PBU	2, TCU, 2005	Nic Harris	7 1/ 01-1- 0005	Longest rush	80, Oklahoma State, 2004
Fumble recoveries	1, several	Tackles Sacks	7, Kansas State, 2005	Longest TD rush	80, Oklahoma State, 2004
Remi Ayodele		Fumble recoveries	1, Kansas State, 2005	Receptions	2, twice
Tackles	3, twice	Interceptions	na na	Receiving yards	17, Tulsa, 2005
Tackles for loss	2, Houston, 2004	PBU	na	Touchdown receptions	na
Sacks	2, Houston, 2004	1 50	IIa		
PBU	1, Colorado, 2004	Garrett Hartley		Jejuan Rankins	
. 20	., 00.0.000, 200.	Field goals made	3, Baylor, 2005	Receptions	4, several
Lewis Baker		Field goals attempted	3, twice, 2005	Receiving yards	67, Fresno St., 2003
Tackles	8, Tulsa, 2005	Long field goal	52, Texas, 2005	TD receptions	2, North Texas, 2003
Tackles for loss	1, Kansas, 2005	PAT made	6, Colorado, 2004	Long reception	35, Fresno St., 2003
Sacks	1, Kansas, 2005	PAT attempted	6, Colorado, 2004		
Interceptions	na			J.D. Runnels	
PBU	na	Donta Hickson		Rushing attempts	1, Washington State, 2003
Fumble recoveries	na	Rushing attempts	24, Texas A&M, 2003	Rushing yards	2, Washington State, 2003
		Rushing yards	131, Texas A&M, 2003	Longest rush Receptions	2, Washington State, 2003 6, Baylor, 2005
Eric Bassey	0.1.	Rushing touchdowns	1, several	Receiving yards	64, Baylor, 2005
Tackles	6, twice	Longest rush	27, Texas A&M, 2003	Touchdown Receptions	1, several
Tackles for loss	2, twice	Longest TD rush	25, Oregon, 2004	Touchdown Receptions	1, 3000101
Sacks Fumble recoveries	1, Texas A&M, 2002 1, twice	Receptions Receiving yards	1, several 55, Texas, 2003	Reggie Smith	
Interceptions	1, several	Touchdown receptions	33, 1exas, 2003 na	Tackles	4, UCLA, 2005
Passes defended	2, Colorado, 2002	Todoridown receptions	na	Sacks	na
r dood dolollada	2, 00101440, 2002	Clint Ingram		Fumble recoveries	1, Baylor, 2005
Larry Birdine		Tackles	9, Oregon, 2004	Interceptions	1, Kansas State, 2005
Tackles	8, UCLA, 2003	Tackles for loss	1, several	PBU	1, Texas, 2005
Tackles for loss	3, several	Sacks	2, Kansas State, 2005		
Sacks	3, Baylor, 2004	Interceptions	1, twice	Calvin Thibodeaux	
Interceptions	na	Passes defended	1, several	Tackles	5, Texas, 2005
Passes defended	1, several	Fumble recoveries	2, Texas, 2004	Tackles for loss	2, twice
Fumble recoveries	1, Kansas State, 2004			Sacks Interceptions	1, several
DI # D		Kejuan Jones	00 D II 0 0004	Passes defended	na na
Rhett Bomar	04 Davids 2005	Rushing attempts	32, Bowling Green, 2004	Fumble recoveries	1, Kansas, 2005
Completions	24, Baylor, 2005	Rushing yards	148, Bowling Green, 2004 4, Texas Tech, 2003	Fumbles forced	1, Texas, 2005
Attempts Passing yards	42, Baylor, 2005 269, Baylor, 2005	Rushing touchdowns Longest rush	42, KSU, 2003		1, 10/100, 2000
TD Passes	1, several, 2005	Longest TD rush	42, 130, 2003 8, twice	Marcus Walker	
Rushing attempts	15, UCLA, 2005	Receptions	5, Baylor, 2004	Tackles	5, Nebraska, 2004
Rushing yards	67, Kansas State, 2005	Longest reception	77, Texas Tech, 2003		
Rushing touchdowns	1, twice	Receiving yards	77, Texas Tech, 2003	Darien Williams	
ŭ	•	Touchdown receptions	1, Texas Tech, 2003	Tackles	5, TCU, 2005
Steven Coleman		·		Tackles for loss	1, TCU, 2005
Tackles	3, Tulsa, 2005	Zach Latimer		T '. 187'	
Tackles for loss	1, twice	Tackles	15, TCU, 2005	Travis Wilson	0 Notes - 0004
Sacks	na	Tackles for loss	2, Colorado, 2004	Receptions	9, Nebraska, 2004
Interceptions	na	Sacks	1, Colorado, 2004	Receiving yards	135, Nebraska, 2004 2, several
PBU	na	Interceptions	na	Touchdown receptions Long reception	2, several 41, twice
Fumble recoveries	na	PBU	1 Toyon 2005	Long reception	41, twice
Duaty Dygraeck		Fumble recoveries Fumble forced	1, Texas, 2005 1, Tulsa, 2005	D.J. Wolfe	
Dusty Dvoracek Tackles	9, Air Force, 2001	i uilible loiced	1, Tui5a, 2005	Rushing attempts	13, Houston, 2004
Sacks	2, Texas Tech, 2002	James Moses		Rushing yards	63, Houston, 2004
Fumble recoveries	1, Washington State, 2002	Receptions	3, several	Receptions	2, Houston, 2004
Interceptions	na	Receiving yards	45, Texas A&M, 2004	Receiving yards	31, Houston, 2004
PBU	1, Washington State, 2002	Touchdown receptions	1, twice	Tackles	12, Tulsa, 2005
	, ,	Long reception	40, Texas A&M, 2004	Interceptions	1, Kansas, 2005
Joe Jon Finley				Longest INT return	65 (TD), Kansas, 2005
Receptions	3, twice	Chijioke Onyenegecha		TFL	2, Tulsa, 2005
Receiving yards	41, UCLA, 2005	Tackles	7, Texas A&M, 2004	Sacks	1, Tulsa, 2005
Touchdown receptions	1, twice	Tackles for loss	1, Texas, 2004	Fumbles Forced	1, Tulsa, 2005
Long reception	24, Texas A&M, 2004	Sacks	1, Texas, 2004		
		Interceptions	na		

Interceptions

Last Time It Happened

OKLAHOMA INDIVIDUAL

Rushed for 100 yards

173, Jacob Gutierrez vs. Baylor, 10/22/05

Rushed for 200 yards

220, Adrian Peterson vs. Tulsa, 9/10/05

Passed for 200 yards

269, Rhett Bomar vs. Baylor, 10/22/05

Passed for 300 yards

383, Jason White vs. Nebraska, 11/13/04

Passed for 400 yards

429, Josh Heupel at Louisville, 9/25/99

Had 100 yards receiving

103, Travis Wilson vs. UCLA, 9/17/05

Returned a punt for a touchdown

Mark Clayton at Oklahoma St., 10/30/04 (50 yards)

Returned a kickoff for a touchdown Mark Bradlev at Iowa State. 10/4/03 (100 vards)

Returned an interception for a touchdown

D.J. Wolfe vs. Kansas, 10/15/05 (65 yards)

Returned a fumble for a touchdown

Lance Mitchell vs. Kansas, 10/23/04 (28 yards) Returned a blocked field goal for a touchdown Darryl Bright vs. Texas Tech, 11/21/98 (48 yards)

Returned a blocked punt for a touchdown

Will Peoples vs. Texas Tech, 11/23/02 Rushed for three touchdowns

3. Adrian Peterson vs. Tulsa, 9/10/05

Threw three touchdown passes

3, Jason White vs. Colorado, 12/4/04

Caught three touchdown passes

3, Mark Bradley at Oklahoma State, 10/30/04

Kicked three field goals

3, Garrett Hartley vs. Baylor, 10/22/05

Had a 70-yard run from scrimmage

80, Adrian Peterson at Oklahoma State, 10/30/04

Had a 70-yard pass completion

72, White to Bradley at Oklahoma State, 10/30/04

Had 20 tackles

22. Rocky Calmus at Colorado. 10/30/99

Had 50-yard field goal

52, Garrett Hartley vs. Texas, 10/15/05

Had a 70-yard punt

70, Cody Freeby vs. Tulsa, 9/10/05

OKLAHOMA TEAM

400 yards rushing

411 vs. Louisville, 9/27/97

300 yards rushing

302 at Baylor, 11/20/04

400 yards passing

414 at Iowa State, 10/4/03

300 yards passing

413 vs. Nebraska, 11/13/04

500 yards total offense

501 at Baylor, 11/20/04

30 first downs

33 vs. Texas A&M, 11/8/03

50 points

63 vs. Houston, 9/11/04

Scored a safety

vs. Kansas State, 10/1/05

Posted a shutout

35-0 at Baylor, 11/20/04

Held an opponent under 100 yards rushing

63 vs. Baylor, 10/22/05

Held an opponent under 100 yards passing

86 vs. Kansas, 10/15/05

Held an opponent under between 100 & 200 total yards

156 at Baylor, 11/20/04

Held an opponent under 100 total yards

97 vs. Kansas, 10/15/05

Blocked a punt

vs. LSU, 1/4/04

Blocked a field goal vs. Oregon, 9/18/04

Blocked an extra point attempt

at Colorado, 10/16/03

OPPONENT INDIVIDUAL

Rushed for 100 yards

116. Jammal Charles. Texas. 10/8/05

Rushed for 200 yards

213, Brad Smith, Missouri, 10/5/02

Passed for 200 yards

Shawn Bell, Shawn Bell, Baylor, 10/22/05

Passed for 300 yards

332, Matt Leinart, USC, 1/04/05

Passed for 400 yards

454, Steve Walsh, BYU, 12/29/94

Had 100 yards receiving

100, Dominic Zeigler, Baylor, 10/22/05

Returned a punt for a touchdown

80, Jeremy Bloom, Colorado, 12/7/02

Returned a kickoff for a touchdown

98. Shaun Rochon, Baylor, 10/22/05

Returned an interception for a touchdown

27, Brandon Archer, Kansas State, 10/16/04

Returned a fumble for a touchdown Rodrique Wright, Texas, 10/8/05 (67 yards)

Returned a blocked punt for a touchdown Lance Taylor, Alabama, 9/7/02 (8 yards)

Rushed for three touchddowns

3, Ell Roberson, Kansas State, 9/29/01

Threw three touchdown passes

3. Shawn Bell. Baylor. 10/22/05

Caught three touchdown passes 3, Steve Smith, USC, 1/04/05

Kicked three field goals

3, Chris Birkholz, Texas Tech, 11/20/99

Had a 70-yard run from scrimmage

80, Jammal Charles, Texas, 10/8/05

Had a 70-yard pass completion

73, Allen Webb to Jordy Nelson, KSU, 10/1/05 50-yard field goal

51. Justin Medlock. UCLA. 9/17/05

OPPONENT TEAM

400 yards rushing

409, Nebraska, 11/1/97

300 yards rushing

314, Colorado, 10/16/93

400 yards passing

485, Baylor, 12/29/94

300 yards passing

314, UCLA, 9/17/05

500 yards total offense 525, USC, 1/4/05

30 first downs

30, Iowa State, 11/13/99

50 points

55, USC, 1/4/05

Scored a safety

Kansas State, 9/29/01

Posted a shutout

29-0, Texas A&M, 11/7/98

Held OU under 100 yards rushing 77, Texas, 10/8/05

Held OU under 100 yards passing

94 vs. Texas, 10/8/05

Held OU under 200 total yards

171 vs. Texas, 10/8/05

Blocked a punt

Fresno State, 9/13/03 (twice)

Blocked a field goal attempt

Kansas, 10/23/04



THE SOONERS' RECORD WHEN ...

Playing at home	3-1
Playing on the road	0-1
Playing on a neutral field	1-1
Playing at night	3-0
Playing during the day	1-2
OU scores on first possession	1-1
Opponent scores on first possession	0-0
OU scores first	3-1
Opponent scores first	1-1
OU leads after 1st quarter	3-1
Opponent leads after 1st quarter	1-0
Teams are tied after 1st quarter	0-0
OU leads at halftime	4-0
Opponent leads at halftime	0-2
Teams are tied at halftime	0-0
OU leads after 3rd quarter	4-0
Opponent leads after 3rd quarter	0-2
Game goes to overtime	1-0
OU has more total yards	3-1
Opponent has more total yards	1-1
OU has more rushing yards	4-2
Opponent has more rushing yards	0-0
OU has more passing yards	2-0
Opponent has more passing yards	2-2
OU has more turnovers	1-2
Opponent has more turnovers	2-0
Teams have equal turnovers	1-0
OU has more penalties	2-0
Opponent has more penalties	2-1
Teams have equal penalties	0-0
OU has more time of possession	3-1
Opponent has more time of possession	1-1
OU has 100-yard rusher	2-0
Opponent has 100-yard rusher	0-0
OU scores at least 20 points	3-1
Opponent scores at least 20 points	1-0
OU throws for 300 yards	0-0
Opponent throws for 300 yards	0-1
Playing on natural grass	4-2
Playing on artificial surface	0-0
OU defense scores	2-0
Opponent defense scores	0-0
OU returns KO/Punt for touchdown	0-0
Opponent returns KO/Punt for touchdown	1-0

Scoring Plays

car sila	
000	F
الرزاق بمهامها	1

	ing i lays						
Oklah	oma						
Qtr.	Opponent	Time	Scoring Play	Conversion	Play-Yards	TOP	Score
3	TCU	11:05	Peterson 11-yard run	Hartley kick	9-72	3:55	7-10
3	TCU	1:40	Hartley 21-yard field goal		6-12	2:35	10-10
1	Tulsa	8:36	Peterson 1-yard run	Hartley kick	10-41	4:36	0-7
3	Tulsa	4:16	Peterson 1-yard run	Hartley kick	5-58	1:20	9-14
4	Tulsa	14:19	Hartley 29-yard field goal		7-44	3:22	9-17
4	Tulsa	3:04	Peterson 41-yard run	Hartley kick	11-91	6:06	15-24
4	Tulsa	0:03	Ingram 48-yard interception return	Hartley kick			15-31
1	UCLA	10:47	Wilson 56-yard run	Hartley kick	5-76	0:49	7-0
2	UCLA	:15	Hartley 37-yard field goal		13-61	3:00	10-13
3	UCLA	3:25	Peterson 11-yard run	Hartley kick	10-70	4:39	17-20
4	UCLA	3:49	Bomar 16-yard run	Hartley kick	10-84	3:27	24-34
1	Kansas State	5:29	Peterson 22-yard run	Hartley kick	4-33	1:01	7-0
1	Kansas State	4:31	Team safety				9-0
2	Kansas State	9:55	Hartley 29-yard field goal		7-21	2:47	12-0
2	Kansas State	1:36	Jones 3-yard run	Hartley kick	9-73	2:22	19-0
3	Kansas State	12:31	Bomar 8-yard run	Hartley kick	3-31	1:10	26-0
3	Kansas State	6:18	Jones 2-yard run	Hartley kick	3-44	1:19	33-7
4	Kansas State	13:23	Finley 4-yard pass from Bomar	Hartley kick	10-84	4:30	40-15
4	Kansas State	7:55	Hartley 40-yard field goal		10-47	4:16	43-15
1	Texas	4:16	Hartley 52-yard field goal		6-13	1:50	3-7
1	Texas	1:31	Hartley 26-yard field goal		6-17	2:40	6-7
4	Texas	11:35	Finley 15-yard pass from Bomar	Bomar pass incomple	ete 5-38	1:22	12-38
Орро	nent						
Qtr.	Opponent	Time	Scoring Play	Conversion	Play-Yards	TOP	Score
2	TCU	10:05	Moore 16-yard pass from Gunn	LoCoco kick	11-84	4:50	7-0
2	TCU	7:16	LoCoco 25-yard field goal		6-46	1:48	10-0
4	TCU	11:56	Merrill 2-yard run	LoCoco kick	4-17	1:08	17-10
2	Tulsa	11:17	DeVault 52-yard field goal		9-35	4:26	3-7
2	Tulsa	0:05	DeVault 22-yard field goal		5-26	0:53	6-7
3	Tulsa	5:36	DeVault 19-yard field goal		13-83	7:14	9-7
4	Tulsa	9:10	Smith 1-yard run	Smith pass failed	13-70	5:09	15-17
1	UCLA	5:31	Baumgarter 19-yard pass from Olson	Medlock kick	1-19	:06	7-7
1	UCLA	:05	Medlock 44-yard field goal		4-7	1:43	10-7
2	UCLA	3:15	Medlock 51-yard field goal		7-31	2:46	13-7
3	UCLA	13:13	Havner 13-yard fumble return	Medlock kick			20-10
4	UCLA	12:32	Lewis 19-yard pass from Olson	Medlock kick	13-83	5:53	27-17
4	UCLA	7:16	Markey 7-yard pass from Olson	Medlock kick	7-45	2:50	34-17
4	UCLA	2:33	Drew 9-yard run	Medlock kick	3-51	1:16	41-24
3	Kansas State		Nelson 73-yard pass from Webb	Snodgrass kick	3-80	1:37	7-26
3	Kansas State		Norwood 11-yard pass from Webb	Norwood pass from \		3:18	15-33
4	Kansas State		Saba 1-yard run	Evridge pass incomp		:46	21-43
1	Texas	9:04	Taylor 15-yard pass from V. Young	Pino kick	12-82	5:56	7-0
1	Texas	1:18	Charles 80-yard run	Pino kick	1-80	:13	14-6
2	Texas	3:46	Pino 37-yard field goal	e men	8-32	3:08	17-6
2	Texas	0:17	Pittman 64-yard pass from V. Young	Pino kick	2-70	:38	24-6
3	Texas	5:26	Pittman 27-yard pass from V. Young	Pino kick	6-53	2:28	31-6
4	Texas	13:06	S. Young 5-yard run	Pino kick	10-64	3:34	38-6
4	Texas	7:41	Wright 67-yard fumble return	Pino kick	10.04	0.04	45-12
	ICYOS	7. 4 1	vviigit or-yaru tuttible tetutti	FIIIO KICK			40-12

Oklahoma Starters Offense WR LT LG C RG RT ΤE RB QB WR TCU Wilson Joseph Chaisson Bush Chester Peterson Rankins Runnels' Messner Moses Thompson Runnels* Tulsa Wilson Messner Chester Bush Peterson Bomar Finley# Joseph Braxton Moses **UCLA** Wilson Joseph Chaisson Chester Bush Braxton Moses Jones Bomar Kelly Finley# Kansas St. Wilson Joseph Chaisson Chester Bush Braxton Moses Peterson Bomar Kelly Runnels* Texas Wilson Chaisson Bush Quinn Messner Moses Jones Bomar Thompson Gutierrez Joseph Rankins Joseph Chaisson Bush Quinn Messner Moses Hickson Bomar **Thompson** Iglesias Kansas Baylor Rankins Joseph Chaisson Bush Quinn Messner Moses Gutierrez Bomar Thompson Iglesias Nebraska Texas A&M Texas Tech Oklahoma St. *fullback, #tight end **Defense** DE DT DT DE **SLB** MLB **WLB** CB SS FS CB TCU Ah You Ayodele Bennett Thibodeaux Ingram Latimer Alexander Onyenegecha Baker Williams Wolfe Tulsa Ah You Ayodele Dvoracek Thibodeaux Ingram Latimer Alexander Onyenegecha Baker Williams Wolfe Ayodele Pleasant **UCLA** Ah You Dvoracek Thibodeaux Latimer Alexander Smith Williams Wolfe Onyenegecha Kansas St. Ah You Pendleton Dvoracek Thibodeaux Ingram Latimer Alexander Bassey Smith Harris Wolfe Ah You Wolfe Texas Pendleton Dvoracek Thibodeaux Ingram Latimer Alexander Bassey Smith Harris Wolfe Kansas Ah You Pendleton Dvoracek Thibodeaux Latimer Alexander Onyenegecha Smith Baker Ingram Ah You Pendleton Thibodeaux Ingram Latimer Onyenegecha Smith Baker Wolfe Baylor Dvoracek Alexander Nebraska Texas A&M Texas Tech Oklahoma St. **Specialists** KO PK P Н PR KR KR LS TCU Hartley Freeby Rankins Wilson Rankins Rice Hartley Freeby Tulsa Hartley Hartley Freeby Freeby Holmes Wilson Smith Rice **UCLA** Hartley Hartley Freeby Freeby Holmes Wilson Smith Rice Kansas St. Hartley Hartley Freeby Freeby Rankins Wilson Smith Rice Texas Hartley Hartley Freeby Freeby Rankins Wilson Smith Rice Kansas Hartley Hartley Freeby Freeby Rankins Holmes Smith Rice Freeby Freeby Smith Baylor Hartley Hartley Rankins Rice Nebraska Texas A&M Texas Tech

Oklahoma St.

Player Participation TCU TU **UCLA** KSU UT KU BU OSU Players NU A&M TTU Ah You S-DE S-DE S-DE S-DE S-DE S-DE S-DE Alexander S-WLB S-WLB S-WLB S-WLB S-WLB S-WLB S-WLB Ayodele S-DT S-DT S-DT S-DT Χ Χ Х Baker S-SS S-SS S-FS S-FS Χ Χ S-CB S-CB Bassey Χ Χ Χ Χ Bennett S-DT Х Χ Χ Bomar S-QB S-QB S-QB S-QB S-QB S-QB Χ Braxton Х S-RT S-RT S-RT Х Χ Χ S-RG S-RG S-RG S-C S-C S-C Bush S-C Carter Χ Χ Χ Χ Χ Χ Χ S-LG S-LG S-LG S-LG S-LG Chaisson Χ S-LG Chaney Χ Х Χ S-RG S-C Chester S-C S-C Clapp Χ Χ Х -Х Coleman Χ Χ Χ Χ Χ Χ Cooper Χ Χ Χ Χ Davis Χ Χ Χ Χ Χ Dennison Х Х Х Χ Dvoracek S-DT S-DT S-DT S-DT S-DT S-DT Χ English Χ Finley S-TE S-TE Х Х Х Χ Х S-P Freeby S-P S-P S-P S-P S-P S-P Gutierrez S-SL S-RB Χ Χ Χ Χ Χ Harris Х Х Х S-FS S-FS Χ Х Hartley S-K S-K S-K S-K S-K S-K S-K Hickson S-RB Х Х Χ Χ Χ Holmes Χ Χ Χ Χ Х Х Χ S-FL S-FL Iglesias Χ Х Χ Χ Χ S-SLB S-SLB S-SLB S-SLB S-SLB S-SLB Ingram inj Johnson Х Х Χ Х Χ Χ Jones Х S-RB Χ Χ Х Χ Joseph S-LT S-LG S-LT S-LT S-LT S-LT S-LT Kelly S-WR S-WR Χ Χ Х Χ S-MLB S-MLB S-MLB S-MLB S-MLB S-MLB S-MLB Latimer Lofton Χ Χ Χ Χ Χ _ Messner S-RT S-LT S-RT S-RT S-RT Χ Χ Moses S-TE S-TE S-TE S-TE S-TE S-TE S-TE Onyenegecha S-CB S-CB S-CB Χ Χ S-CB S-CB Patrick Χ Χ Х Х Χ Х Pendleton S-DT S-DT S-DT S-DT Χ Χ Peterson S-RB S-RB S-RB Χ Χ Χ Pleasant S-SLB Χ Х Χ Poteat Χ Х Χ Х Quinn S-RG S-RG S-RG Χ Χ Χ Χ Rankins S-WR S-WR Χ Χ Χ Χ Rayl Χ Χ Χ Χ Χ Χ Χ Reynolds Χ Χ Χ -Χ Χ Χ Rice S-LS S-LS S-LS S-LS S-LS S-LS Χ Roberts Χ Χ Χ Χ Χ G. Robinson Х Χ Х Χ Х Χ Runnels S-FB S-FB S-FB Х Χ Х Χ Smith S-SS S-SS S-SS S-SS S-SS Χ Χ Thibodeaux S-DE S-DE S-DE S-DE S-DE S-DE S-DE S-WR S-WR Thompson S-QB Χ S-WR Walker Χ Χ Χ Χ D. Williams S-FS S-FS S-FS Χ Χ Χ Χ Wilson S-WR S-WR S-WR S-WR S-WR Wolfe S-CB S-CB S-CB S-CB S-CB S-CB S-CB Zaslaw -Χ -Χ Χ -x - played

Individual Game-By-Game Statistics



Rushing (Rushing (AttYards-TD)										
	Bomar	Gutierrez	Hickson	Jones	Peterson	Th'son	Wilson				
TCU	2-13-0	1-11-0	-	7-17-0	22-63-1	4-(-7)	-				
Tulsa	6-(-13)-0	-	-	7-20-0	32-220-3	-	-				
UCLA	15-28-1	1-7-0	1-4-0	3-(-1)-0	23-58-1	-	2-61-1				
Kansas St.	8-(-2)-1	9-(-3)-0	4-30-0	13-48-2	8-(-2)-1	-	-				
Texas	12-9-0	3-15-0	5-22-0	8-19-0	3-10-0	-	-				
Kansas	7-(-14)-0	-	18-59-0	16-51-0	5-(-4)-0	-	-				
Baylor	8-(-17)-1	30-173-2	-	-	-	-	-				
Nebraska											
Texas A&M											
Texas Tech	Texas Tech										
Oklahoma S	t.										

Kicking						
Hartley	FG	FG Seq.	PAT	КО	TB	Ret.
TCU	1-2	50 ng, 21 g	1-1	65, 65, 64	2	2/14.5
Tulsa	1-1	29 g	4-4	65, 65, 65, 48, 47, 44	3	4/14.3
UCLA	1-2	32 ng, 37 g	3-3	65, 65, 40, 60, 12	1	4/6.3
Kansas St.	2-2	29 g, 40 g	5-5	45, 65 (5), 61, 58	5	3/19.0
Texas	2-3	52 g, 26 g, 41 ng	0-0	65, 65, 65, 65	3	1/18.0
Kansas	2-4		1-2	65, 65, 65, 60, 64	2	3/17.7
Baylor	3-3	32 g, 25 g, 39 g	4-4	65, 57, 64, 63, 43,65	2	4/38.3
Nebraska						
Texas A&M						
Texas Tech						
Oklahoma St.						

Thompson
11-26-1-109-0
-
-
-
-
-
-

Punting								
Freeby	No.	Avg.	Long	50+	I-20	I-10	I-5	Ret.
TCU	8	38.3	49	0	3	1	0	1/10
Tulsa	5	50.0	70	3	1	0	0	0/0
UCLA	5	45.6	59	1	1	0	0	1/5
Kansas St.	6	38.5	57	10	0	0	0	2/2
Texas	7	39.9	55	2	1	0	0	2/6
Kansas	6	41.5	51	2	0	0	0	2/44
Baylor	6	41.7	48	0	2	2	2	2/6
Nebraska								
Texas A&M								
Texas Tech								
Oklahoma St.								

Receiving													
Oklahoma	Chaney	Finley	Gutierrez	Iglesias	Johnson	Jones	Kelly	Moses	Peterson	Rankins	Runnels	Thompson	Wilson
TCU	1-17	1-6	-	-	-	1-4	-	-	2-7	2-38	1-4	-	5-52
Tulsa	1-9	1-6	-	-	-	-	-	-	2-17	-	-	-	1-10
UCLA	-	3-41	-	3-38	-	-	1-8	2-33	4-18	-	-	-	7-103
Kansas St.	-	2-21	-	1-18	-	-	-	1-7	-		-	2-21	5-68
Texas	-	2-21	1-4	1-9	1-6	2-17	-	-	-	1-17	1-6	1-6	1-8
Kansas	-	1-16	-	1-11	1-5	1-35	2-65	1-14	-	4-32	2-14	1-17	-
Baylor	-	3-39	2-0	1-21	4-70	-	5-41	-	-	1-11	6-64	1-11	-
Nebraska													
Texas A&M													
Texas Tech													
Oklahoma St.													

Kickoff Returns				
Oklahoma	Wilson	Smith	Rankins	Holmes
TCU	2-44-22	-	-	-
Tulsa	3-47-18	2-30-19	-	-
UCLA	-	4-97-43	-	-
Kansas St.	1-34-34	2-49-37	1-17-17	-
Texas	3-43-31	3-33-14	-	2-50-29
Kansas	-	1-19-19	-	-
Baylor	-	3-76-34	-	-
Nebraska				
Texas A&M				
Texas Tech				
Oklahoma St.				

Oklahoma	Holmes	Rankins	
TCU	1-6-6	2-22-14	
Tulsa	2-9-5	-	
UCLA	2-1-1	1-15-15	
Kansas St.	-	2-25-26	
Texas	-	1-5-5	
Kansas	-	3-4-3	
Baylor	-	2-20-13	
Nebraska			
Texas A&M			
Texas Tech			
Oklahoma St.			

Individual Game-By-Game Statistics

2017	1	1	7.	
		0		*

Tackles (UT-AT-TT)	TCU	TU	UCLA	KSU	UT	KU	BU	NU	A&M	TTU	OSU	
Ah You	2-2-4	2-4-6	1-2-3	2-1-3	2-2-4	3-2-5	4-1-5					
Alexander	4-6-10 0-2-2	7-4-11	4-2-6	4-2-6	4-6-10	5-5-10	1-4-5					
Ayodele Baker	2-1-3	0-2-2 5-3-8	0-1-1 0-1-1	0-1-1	1-1-2	1-0-1 4-1-5	0-1-1 1-4-5					
		1-0-1	1-1-2	3 0 3	0-3-3	4-1-0	1-4-5					
Bassey Bennett	- 0-1-1	1-0-1	1-1-2	3-0-3 1-0-1	0-3-3	1-0-1	0-1-1					
Carter	1-0-1	1-2-3	2-0-2	1-0-1	0-1-1	1-0-1	1-0-1					
	1-0-1	1-2-3	2-0-2	1-0-1			1-0-1					
Chaney Coleman	1-1-2	2-1-3				-						
Davis	0-1-1	2-1-3	-	0-1-1								
Dennison	0-1-1	-	1-0-1	-			0-2-2					
Dvoracek	1-0-1	1-2-3	3-1-4	3-3-6	2-2-4	1-2-3	0-2-2					
Finley	1-0-1	-	J-1- 4	3-3-0	2-2-4	1-2-3						
Gutierrez	0-1-1		-	1-0-1			1-0-1					
Harris	-		-	2-5-7	4-3-7		1-0-1					
Holmes		1-0-1		2-3-1	4-3-7							
Ingram	4-4-8	1-2-3	inj.	3-1-4	4-3-7	2-4-6	2-1-3					
Joseph	1-0-1	-	- ""	J-1- 1	4-0-7	2-4-0	2-1-0					
Latimer	11-4-15	6-3-9	1-3-4	3-1-4	7-5-12	2-0-2	2-3-5					.
Lofton	11 7-10	0 0-0	1 U-T	U 1- T	1-0-1	∠ V-∠	2 0-0					
Onyenegecha	1-0-1	3-3-6	2-2-4		0-2-2	1-0-1						
Patrick	1-0-1	0-1-1	- 2-2-4	1-0-1	V-Z-Z	1-0-1	0-1-1					
Pendleton		-	0-1-1	2-0-2	1-1-2	1-0-1	V 1 1					
Pleasant	_	-	9-1-10	-	112	101						
Poteat			3 1 10		1-0-1							
Reynolds	_	0-1-1	-	-	101							
Rice	_	-	-	0-1-1								
Robinson		1-0-1		-								
Smith	1-0-1	1-1-2	4-0-4	1-1-2	1-1-2	1-2-3	4-2-6					
Thibodeaux	2-2-4	2-2-4	-	1-1-2	2-3-5	1-1-2	1-4-5					
Walker	1-2-3		1-0-1			0-1-1	110					
D. Williams	2-3-5	1-1-2	7-3-10	0-1-1	1-0-1	• • • •	1-0-1					
J. Williams	3-1-4	inj.	inj.	-								
Wilson	1-0-1	1-0-1	-	_								
Wolfe	1-0-1	6-6-12	5-1-6	5-1-6	2-1-3	2-0-2	7-2-9					
Tackles for Loss-Yards												
Ah You	1-1	2-2	1-1			1-4	1-4					
Alexander	1-1	4-8	-			3-1						_
Ayodele	1-1	-	1-2			1-4						
Bennett	-	-	1-2									
Carter	1-12	-	-									
Coleman	1-2	1-2	-									
Davis	-	1-5	-									
Dvoracek	2-2	1-1	3-6		1-2	3-7						
Ingram					1-9							
Pendleton	-	-	1-1		1-3	1-9						
Pleasant	-	-	2-5									
Thibodeaux	1-8	1-1	-		2-4	1-5	1-1					
D. Williams	1-1	-	-									
J. Williams	1-10	-	-									
Wolfe	-	2-3	-			1-5						
Sacks												
Ah You	-	1-1	-	-		1-4	1-4					
Alexander	-	1-2	-									
Bennet	-	-	-	1-5								
Davis	-	1-5	-	-								
Harris	-	-	-	1-0								
Ingram	-	-	-	1-4								
Latimer	-	-	-	1-10								
J. Williams	1-10	inj.	inj.	-								
Dvoracek	-	-	1-9	-	1-2							
Pendelton	-	-	-	1-11		1-9						

Fumble Recoveries

Oklahoma	Player
TCU	J. Williams (1-0)
Tulsa	Ah You (1-0)
UCLA	na
Kansas St. Al'der (1-0), D. Williams (1-0)
Texas	Latimer (1-0)
Kansas	Thibodeaux (1-0)
	Ayodele (1-0), Patrick
(1-0)	
Nebraska	
Texas A&M	
Texas Tech	
Oklahoma St.	

Fumbles Forced

Oklahoma	Player
TCU	na
Tulsa	Wolfe, Latimer, Davis
UCLA	na
Kansas St.	na
Texas	Harris, Thibodeaux, Wolfe
Kansas	Ah You
	h You (2), Alexander, Ingram
Nebraska	
Texas A&M	
Texas Tech	
Oklahoma St	

Interceptions

Oklahoma	Player
TCU	Ingram, 1-23
Tulsa	Ingram, 1-48
UCLA	na
Kansas St.	Smith, 1-14
Texas	na
Kansas Wolfe (1-65)	, Ingram, Alexander
Baylor	na
Nebraska	
Texas A&M	
Texas Tech	
Oklahoma St.	

Pass Deflections

. 400		
Oklahoma		Players
TCU	Onyen. 4, A'd	
Tulsa	A'de	er 1, Latimer 1
UCLA		n. 1, Latimer 1
Kansas St.		Carter 1
Texas	Alexander 1, Ba	
Kansas	Al'der 1, Ingrar	n 1, Ah You 1,
Wolfe 1, La	atimer 1, Pendlet	on 1
Baylor		Ingram 1
Nebraska		
Texas A&N		
Texas Tech	l	
Oklahoma	St.	

Miscellaneous Numbers



Field Position				
Oklahoma	Drives	Avg. Start	Inside 20	Past 50
TCU	16	36	0	3
Tulsa	13	29	3	2
UCLA	14	22	4	0
Kansas St.	14	40	2	4
Texas	14	35	4	5
Kansas	16	26	6	3
Baylor	18	30	3	5
Nebraska				
Texas A&M				
Texas Tech				
Oklahoma St.				

Opponent	Drives	Avg. Start	Inside 20	Past 50
TCU	17	30	6	2
Tulsa	13	31	2	2
UCLA	14	35	3	3
Kansas St.	14			
Texas	14	28	2	0
Kansas	16	38	2	5
Baylor	18	36	3	5
Nebraska				
Texas A&M				
Texas Tech				
Oklahoma St.				

Drive Statistic	s						
Oklahoma	No.	3 & Out	Pct.	Score	Pct.	TD	Pct.
TCU	16	6	.375	2	.125	1	.063
Tulsa	13	5	.385	4	.308	3	.231
UCLA	14	3	.214	4	.286	3	.214
Kansas St.	14	5	.357	7	.500	5	.357
Texas	14	4	.286	3	.214	1	.071
Kansas	16	6	.375	3	.188	1	.063
Baylor	18	2	.111	7	.389	4	.222
Nebraska							
Texas A&M							
Texas Tech							
Oklahoma St.							

Opponent	No.	3 & Out	Pct.	Score	Pct.	TD	Pct.
TCU	17	6	.353	3	.176	2	.117
Tulsa	13	3	.231	4	.308	1	.077
UCLA	14	2	.143	6	.429	4	.286
Kansas St.	14	4	.286	3	.214	3	.214
Texas	14	3	.214	7	.500	6	.429
Kansas	16	4	.250	1	.063	0	.000
Baylor	18	4	.222	5	.278	4	.222
Nebraska							
Texas A&M							
Texas Tech							
Oklahoma St.							

In The Redzone								
Oklahoma	Inside 20	TD	Run/Pass	TD Pct.	FG	Score Pct.		
TCU	3	1	1/0	.333	1	.667		
Tulsa	3	2	2/0	.667	1	1.000		
UCLA	4	2	2/0	.667	1	.750		
Kansas St.	4	4	3/1	1.000	0	.000		
Texas	2	1	0/1	.500	1	1.000		
Kansas	1	0	0/0	.000	0	.000		
Baylor	7	3	2/1	.429	3	.857		
Nebraska								
Texas A&M								
Texas Tech								
Oklahoma St.								

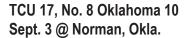
Opponets	Inside 20	TD	Run/Pass	TD Pct.	FG	Score Pct.
TCU	3	2	1/1	.667	1	1.000
Tulsa	4	1	1/0	.250	2	.750
UCLA	4	4	1/3	1.000	0	.000
Kansas St.	2	2	1/1	1.000	0	.000
Texas	3	2	1/1	.667	1	1.000
Kansas	2	0	0/0	.000	1	.500
Baylor	4	2	0/2	.500	1	.750
Nebraska						
Texas A&M						
Texas Tech						
Oklahoma St.						
L'						

Goal to Go							
OU	Орр.						
1-1 (FG)	1-1 (TD)						
2-2 (TD, TD)	1-1 (TD)						
1-1 (FG)	1-1 (TD)						
4-4 (FG)	1-1 (TD)						
n/a	1-1(TD)						
0-1	n/a						
2-2	3-3						
	OU 1-1 (FG) 2-2 (TD, TD) 1-1 (FG) 4-4 (FG) n/a 0-1 2-2						

Points off Turnovers							
Game	OU	Орр.					
TCU	0	7					
Tulsa	7	6					
UCLA	0	17					
Kansas St.	7	0					
Texas	3	14					
Kansas	10	0					
Baylor	3	13					
Nebraska							
Texas A&M							
Texas Tech							
Oklahoma St.							

Third	Down	(OU/C	Opp.)							
Game	3-1	3-2	3-3	3-4	3-5	3-6	3-7	3-8	3-9	3-10+
TCU	na/1-1	0-1/na	1-1/na	0-1/na	na/2-3	0-1/na	na/0-3	1-2/0-1	1-3/na	0-3/2-10
Tulsa	0-1/1-3	1-1/1-2	1-2/1-1	1-1/1-1	1-1/na	na	na/0-1	na	1-2/1-2	0-5/2-6
UCLA	2-3/1-2	0-1/na	na/1-2	1-1/1-1	1-2/1-2	na	na	0-2/0-2	na	1-5/1-5
KSU	na/1-1	na	1-1/1-1	1-1/na	na/1-1	na	1-5/na	0-1/0-1	na	2-4/2-10
Texas	2-2/0-2	1-1/1-1	0-1/na	1-2/na	na	0-2/0-1	0-2/0-1	0-2/4-5	1-1/0-1	1-5/1-4
Kansas	2-2/na	na/0-2	0-2/na	na/0-1	1-1/1-1	1-1/0-2	1-3/na	1-2/0-2	2-3/na	0-7/0-4
Baylor	1-1/na	0-1/na	0-1/na	na/2-3	2-3/0-2	1-1/0-1	0-2/0-1	na/na	0-1/0-1	4-8/2-6
Neb.										
TAMU										
TTU										
OSU										

Game Summaries



NORMAN, Okla. -- Oklahoma lost three fumbles, two of which stung mightily, and TCU upset the seventh-ranked Sooners in the season opener for both teams

Back-up quarterback Rhett Bomar fumbled while being sacked early in the fourth quarter and the Horned Frogs set up shop at the OU 17. Four players later, Robert Merrill scampered in from two yards out to snap a 10-10 tie and provide the winning points.

Oklahoma missed a chance to take the lead in the first quarter when quarterback Paul Thompson fumbled the ball at the TCU four. The Sooners did recover from a 10-0 halftime deficit to tie the score at 10-all, but never held the lead.

OU had one final chance with 2:05 left, but Thompson fumbled on a fourth down play with 1:03 left and the Horned Frogs recovered and ran out the clock.

Score by Quarters	1 2 3 4 Score	
TCU	0 10 0 7 - 17	Record: (1-0)
OU	0 0 10 0 - 10	Record: (0-1)

SCORING SUMMARY

Second Quarter

 $10{:}05\,\text{TCU}$ - Moore 16 yd pass from Gunn (LoCoco kick), 11-84 $4{:}50,\,\text{TCU}\,7$ - OU 0

 $7{:}16\ TCU$ - LoCoco 25 yd field goal, 6-46 1:48, TCU 10 - OU 0

Third Quarter

11:05 OU - Peterson 11 yd run (Hartley kick), 9-72 3:51, TCU 10 - OU 7 $\,$

1:40 OU - Hartley 21 yd field goal, 6-12 2:35, TCU 10 - OU 10

Fourth Quarter

11:56 TCU - Merrill 2 yd run (LoCoco kick), 4-17 1:08, TCU 17 - OU 10

	TCU	OU
FIRST DOWNS	19	14
RUSHES-YARDS (NET)	35-58	36-97
PASSING YDS (NET)	226	128
Passes Att-Comp-Int	45-24-1	31-13-1
TOTAL OFFENSE PLAYS-YARDS	80-284	67-225
Fumble Returns-Yards	1-4	0-0
Punt Returns-Yards	1-10	3-28
Kickoff Returns-Yards	2-29	3-47
Interception Returns-Yards	1-15	1-23
Punts (Number-Avg)	8-43.2	8-38.2
Fumbles-Lost	1-1	3-3
Penalties-Yards	12-62	6-46
Possession Time	34:45	25:15
Third-Down Conversions	5 of 18	3 of 14
Fourth-Down Conversions	0 of 1	0 of 2
Red-Zone Scores-Chances	3-3	2-3
Sacks By: Number-Yards	3-33	1-10

RUSHING: TCU-Massey 1-32; Merrill 13-32; Hobbs 12-31; Gunn 3-2; Rodgers 1-minus 8; TEAM 5-minus 31. OU-Peterson 22-63; Jones 7-17; Bomar 2-13; Gutierrez 1-11; Thompson, 4-minus 7.

PASSING: TCU-Gunn 24-45-1-226. OU-Thompson 11-26-1-109; Bomar 2-5-0-19.

RECEIVING: TCU-Rodgers 10-79; Andrus 3-22; Hobbs 2-45; Moore 2-30; Harmon 2-17; Bryant 2-7; Grimmett 1-16; Merrill 1-6; Massey 1-4. OU-Wilson 5-52; Rankins 2-38; Peterson 2-7; Chaney 1-17; Finley 1-6; Jones 1-4; Runnels 1-4.

INTERCEPTIONS: TCU-Coleman 1-15. OU-Ingram, Clint 1-23. FUMBLES: TCU-TEAM 1-1. OU-Thompson 2-2; Bomar 1-1.

OKLAHOMA DEFENSIVE STATISTICS

SACKS (UA-A): Williams 1-0.

TACKLES (UA-A): Latimer 11-4; Alexander 4-6; Ingram 4-4; Williams 2-3; Williams 3-1; Thibodeaux 2-2; Ah You 2-2; Baker 2-1; Walker 1-2; Coleman 1-1; Ayodele 0-2; Dvoracek, 1-0; Wilson 1-0; Onyenegecha 1-0; Wolfe 1-0; Joseph 1-0; Carter 1-0; Finley 1-0; Smith 1-0; Dennison; Bennett 0-1; Davis 0-1; Gutierrez 0-1.



No. 18 Oklahoma 31, Tulsa 15 Sept. 10 @ Norman, Okla.

NORMAN, Okla. -- Adrian Peterson carried 32 times for 220 yards and three touchdowns as Oklahoma ran its way to a 31-15 win over Tulsa.

The Sooners did not attempt a pass in the second half, but instead rode Peterson, who galloped for 180 of his yards after halftime. The biggest play came with 4:16 remaining when the sophomore bulled over three would-be tacklers on a fourth-and-one play and ran 41 yards for the touchdown that iced the game.

Redshirt sophomore quarterback Rhett Bomar got his first career start. He completed 5-of-13 passes and was intercepted twice while playing wire to wire.

CB D.J. Wolfe spearheaded the defense with 12 tackles. LB Clint Ingram got an interception for the second consecutive week and returned it 48 yards for a touchdown.

Score by Quarters	1	2	3	4 Score	
TU	0	6	3	6 - 15	Record: (0-2)
OU	7	0	7	17 - 31	Record: (1-1)

SCORING SUMMARY

First Quarter

8:36 OU - Peterson, Adria 1 yd run (Hartley, Garret kick), 10-41 4:36, TU 0 - OU 7

Second Quarter

11:17 TU - DeVAULT, Brad 52 yd field goal, 9-35 4:26, TU 3 - OU 7

:05 TU - DeVAULT, Brad 22 yd field goal, 5-26 0:53, TU 6 - OU 7

Third Quarter

5:36 TU - DeVAULT, Brad 19 yd field goal, 13-83 7:14, TU 9 - OU 7

4:16 OU - Peterson, Adria 1 yd run (Hartley, Garret kick), 5-58 1:14, TU 9 - OU 14

Fourth Quarter

14:19 OU - Hartley, Garret 29 yd field goal, 7-44 3:22, TU 9 - OU 17

9:10 TU - SMITH, Paul 1 yd run (SMITH, Paul pass failed), 13-70 5:01, TU 15 - OU 17 3:04 OU - Peterson, Adria 41 yd run (Hartley, Garret kick), 11-91 5:59, TU 15 - OU 24

0:03 OU - Ingram, Clint 48 yd interception return (Hartley, Garret kick), , TU 15 - OU 31

	TU	OU
FIRST DOWNS	21	14
RUSHES-YARDS (NET)	39-98	45-227
PASSING YDS (NET)	246	42
Passes Att-Comp-Int	36-24-1	13-5-2
TOTAL OFFENSE PLAYS-YARDS	75-344	58-269
Fumble Returns-Yards	0-0 0	-0
Punt Returns-Yards	0-0	2-9
Kickoff Returns-Yards	4-57	5-77
Interception Returns-Yards	2-28	1-48
Punts (Number-Avg)	5-38.6	5-50.0
Fumbles-Lost	4-1	4-0
Penalties-Yards	6-43	8-72
Possession Time	34:41	25:19
Third-Down Conversions	8 of 17	5 of 13
Fourth-Down Conversions	0 of 1	1 of 1
Red-Zone Scores-Chances	3-4	3-3
Sacks Bv: Number-Yards	2-25	4-10

RUSHING: TU-Smith 18-48; Parrish 14-37; Diles 4-19; Moss 1-minus 2; Adams 2-minus 4. OU-Peterson 32-220; Jones 7-20; Bomar 6-minus 13.

PASSING: Smith 24-36-1-246. OU-Bomar 5-13-2-42.

RECEIVING: TU-Mills 13-152; Jackson 3-31; Moss 2-19; Nichols 1-12; McQuillar 1-11; Keopple 1-9; Parrish 1-7; Ramsey 1-5; Adams 1-0. OU-Peterson 2-17; Wilson 1-10; Chaney 1-9; Finley 1-6.

INTERCEPTIONS: TU-Graham 1-minus 1; Craver 1-29. OU-Ingram 1-48.

FUMBLES: TU-Parrish 1-0; Jackson 1-0; Smith 1-1; Mills 1-0. OU-Bomar 3-0; Peterson 1-0.

OKLAHOMA DEFENSIVE STATISTICS

Alexander 7-4; Wolfe 6-6; Latimer 6-3; Baker 5-3; Onyenegecha 3-3; Ah You 2-4; Thibodeaux 2-2; Coleman 2-1; Davis 2-0; Dvoracek 1-2; Ingram 1-2; Carter 1-2; Wilson 1-0; Bassey 1-0; Holmes 1-0; Williams 1-1; Robinson 1-0; Chaney 1-0; Smith 1-1; Ayodele 0-2; Patrick 0-1; Reynolds 0-1.



UCLA 41, No. 21 Oklahoma 24 Sept. 17 @ Pasadena, Calif.

PASADENA, Calif. -- Oklahoma mustered one more yard than its host (398-397), but saw homestanding UCLA turn three Sooner fumbles into 17 points. The result was a 41-24 setback for the Sooners.

OU drew first blood on its first series when Travis Wilson ran 56 yards on a reverse. That's when the turnover problems began. First, Lendy Holmes muffed a punt that UCLA recovered. The Bruins punched in a touchdown, a 19-yard pass, on the very next play. Then, after an Adrian Peterson fumble, UCLA booted a field goal to take a lead it would never relinquish.

The upside for Oklahoma was the emergence of quarterback Rhett Bomar. One week removed from a 5-of-13 passing performance against Tulsa, an outing that also included a pair of interceptiions, the redshirt freshman connected on 20-of-29 with no picks. He also ran 16 yards for a touchdown.

Score by Quarters	1	2	3	4	Score	
OU	7	3	7	7	- 24	Record: (1-2)
LICI A	10	1 3	7	21	_ 41	Record: (3-0)

SCORING SUMMARY

First Quarter

10:47 OU - Wilson 56 yd run (Hartley kick), 5-76 0:49, OU 7 - UCLA 0 5:31 UCLA - Baumgarter 19 yd pass from Olson (Medlock kick), 1-19 0:06, OU 7 - UCLA 7 :05 UCLA - Medlock 44 yd field goal, 4-7 1:43, OU 7 - UCLA 10

Second Quarter

3:15 UCLA - Medlock 51 yd field goal, 7-31 2:46, OU 7 - UCLA 13 :15 OU - Hartley 37 yd field goal, 13-61 3:00, OU 10 - UCLA 13

Third Quarter

13:13 UCLA - Havner 13 yd fumble recovery (Medlock,Justin kick), OU 10 - UCLA 20 3:25 OU - Peterson 11 yd run (Hartley kick), 10-70 4:39, OU 17 - UCLA 20

Fourth Quarter

12:32 UCLA - Lewis 19 yd pass from Olson (Medlock kick), 13-83 5:53, OU 17 - UCLA 27 7:16 UCLA - Markey 7 yd pass from Olson (Medlock kick), 7-45 2:50, OU 17 - UCLA 34 3:49 OU - Bomar 16 yd run (Hartley kick), 10-84 3:27, OU 24 - UCLA 34 2:33 UCLA - Drew 9 yd run (Medlock kick), 3-51 1:16, OU 24 - UCLA 41

	OU	UCLA
FIRST DOWNS	25	22
RUSHES-YARDS (NET)	45-157	30-83
PASSING YDS (NET)	241	314
Passes Att-Comp-Int	29-20-0	38-28-0
TOTAL OFFENSE PLAYS-YARDS	74-398	68-397
Fumble Returns-Yards	0-0	1-13
Punt Returns-Yards	3-16	1-5
Kickoff Returns-Yards	4-97	4-25
Interception Returns-Yards	0-0	0-0
Punts (Number-Avg)	5-45.6	5-38.2
Fumbles-Lost	6-3	2-0
Penalties-Yards	7-55	8-70
Possession Time	30:22	29:38
Third-Down Conversions	4 of 15	4 of 12
Fourth-Down Conversions	2 of 3	0 of 0
Red-Zone Scores-Chances	3-4	4-4
Sacks By: Number-Yards	2-13	3-24

RUSHING: OU-Wilson 2-61; Peterson 23-58; Bomar 15-28; Gutierrez 1-7; Hickson 1-4; Jones 3-minus 1. UCLA-Drew 15-69; Markey 7-15; Everett 1-5; Pitre 2-1; Team 1-minus 2; Olson 4-minus 5. PASSING: OU-Bomar 20-29-0-241. UCLA Bruins-Olson 28-38-0-314.

RECEIVING: OU-Wilson 7-103; Peterson 4-18; Finley 3-41; Iglesias 3-38; Moses 2-33; Kelly 1-8. UCLA-Everett 6-66; Lewis 5-61; Cowan 5-49; Markey 3-31; Baumgarter 2-41; Drew 2-26; Breazell 2-13; Taylor 1-16; Ketchum 1-9; Pitre 1-2.

OKLAHOMA DEFENSIVE STATISTICS

SACKS (UA-A): Pleasant 1-0; Dvoracek 1-0.

TACKLES (UA-A): Pleasant 9-1; Williams 7-3; Wolfe 5-1; Alexander 4-2; Smith 4-0; Dvoracek 3-1; Onyenegecha 2-2; Latimer 1-3; Bennett 2-1; Ah You 1-2; TEAM 2-0; Carter, 2-0; Bassey 1-1; Patrick 1-0; Dennison 1-0; Pendleton 0-1; Walker 0-1; Ayodele 0-1; Baker, 0-1.

Oklahoma 43, Kansas State 21 Oct. 1 @ Norman, Okla.

NORMAN, Okla. -- Oklahoma mustered one more yard than its host (398-397), but saw homestanding UCLA turn three Sooner fumbles into 17 points. The result was a 41-24 setback for the Sooners.

OU drew first blood on its first series when Travis Wilson ran 56 yards on a reverse. That's when the turnover problems began. First, Lendy Holmes muffed a punt that UCLA recovered. The Bruins punched in a touchdown, a 19-yard pass, on the very next play. Then, after an Adrian Peterson fumble, UCLA booted a field goal to take a lead it would never relinquish.

The upside for Oklahoma was the emergence of quarterback Rhett Bomar. One week removed from a 5-of-13 passing performance against Tulsa, an outing that also included a pair of interceptiions, the redshirt freshman connected on 20-of-29 with no picks. He also ran 16 yards for a touchdown.

Score by Quarters	1	2	3	4	Score	
Kansas State	0	0	15	6	- 21	Record: (3-1,0-1)
OU	9	10	14	10	- 43	Record: (2-2.1-0)

SCORING SUMMARY

First Quarter

5:29 OU - Peterson 22 yd run (Hartley kick), 4-33 1:01, KS 0 - OU 7

4:31 OU - TEAM safety, , KS 0 - OU 9

Second Quarter

9:55 OU - Hartley 29 yd field goal, 7-21 2:47, KS 0 - OU 12

1:36 OU - Jones 3 yd run (Hartley kick), 9-73 2:22, KS 0 - OU 19

Third Quarter

12:31 OU - Bomar 8 yd run (Hartley kick), 3-31 1:10, KS 0 - OU 26

10:54 KS - Nelson 73 yd pass from Webb (Snodgrass kick), 3-80 1:37, KS 7 - OU 26

6:18 OU - Jones 2 yd run (Hartley kick), 3-44 1:19, KS 7 - OU 33

3:00 KS - Norwood 11 yd pass from Webb(Norwood pass from Webb), 7-80 3:18, KS 15 - OU 33

Fourth Quarter

13:23 OU - Finley 4 yd pass from Bomar (Hartley kick), 10-84 4:30, KS 15 - OU 40

7:55 OU - Hartley 40 yd field goal, 10-47 4:16, KS 15 - OU 43

7:03 KS - Saba 1 yd run (Evridge, Allan pass failed), 5-65 0:46, KS 21 - OU 43

	KS	OU
FIRST DOWNS	15	19
RUSHES-YARDS (NET)	32-22	44-232
PASSING YDS (NET)	226	139
Passes Att-Comp-Int	29-14-1	22-12-0
TOTAL OFFENSE PLAYS-YARDS	61-248	66-371
Fumble Returns-Yards	0-0	0-0
Punt Returns-Yards	2-2	2-25
Kickoff Returns-Yards	3-57	4-100
Interception Returns-Yards	0-0	1-14
Punts (Number-Avg)	6-32.7	6-38.5
Fumbles-Lost	2-2	0-0
Penalties-Yards	11-85	9-91
Possession Time	28:46	31:14
Third-Down Conversions	5 of 14	4 of 13
Fourth-Down Conversions	0 of 1	0 of 0
Red-Zone Scores-Chances	2-2	5-5
Sacks By: Number-Yards	1-2	6-38

RUSHING: Kansas State-Fisher 2-13; Webb 14-11; Clayton 12-8; Saba 2-3; Evridge 1-minus 1; TEAM 1-minus 12. OU-Bomar 8-67; Peterson 8-51; Jones 13-48; Gutierrez 9-32; Hickson 4-30; Patrick 2-4. PASSING: Kansas State-Webb 11-23-1-177; Evridge 3-6-0-49. OU-Bomar, Rhett 12-22-0-139. RECEIVING: Kansas State-Nelson 3-107; Figurs 3-31; Norwood 2-22; Dennis 2-19; Moreira 2-12; Mann 1-36; Clayton 1-minus 1. OU-Wilson 5-68; Finley 2-21; Thompson 2-21; Iglesias 1-18; Moses 1-7; Gutierrez 1-4.

INTERCEPTIONS: Kansas State-None. OU-Smith, Reggie 1-14.

FUMBLES: Kansas State-Moreira, Jerm. 1-1; Webb, Allen 1-1. OU-None.

SACKS (UA-A): Kansas State-Archer 1-0. OU-Bennett 1-0; Harris 0-1; Wolfe 0-1; Thibodeaux 1-0; Pendleton 1-0; Ingram 1-0; Latimer 1-0.

OKLAHOMA DEFENSIVE STATISTICS

TACKLES (UA-A): Harris 2-5; Wolfe 5-1; Alexander 4-2; Dvoracek 3-3; Latimer 3-1; Ingram 3-1; Bassey 3-0; Ah You 2-1; Pendleton 2-0; Thibodeaux 1-1; Smith 1-1; Patrick 1-0; Gutierrez 1-0; Carter 1-0; Bennett 1-0; Williams 0-1; Davis 0-1; Ayodele 0-1; Rice 0-1.



No. 2 Texas 45, Oklahoma 12 Oct. 8 @ Dallas

DALLAS -- Oklahoma's five-game winning streak over Texas came to an end when the Longhorns defeated the Sooners, 45-12, in Dallas.

Big plays victimized the Sooners as UT got touchdowns that covered 80, 64 and 67 yards. The 67-yarder was the final score of the game and it came when DL Rodrique Wright scooped up a fumble at the Texas 23 and ran the distance.

RB Adrian Peterson, hampered by an ankle injury, did not start the game. He logged three rushes for 10 yards, the lowest output of his career. Three other Sooner running backs saw action in the game and Keiuan Jones drew the start.

Garrett Hartley made 2-of-3 field goals, including a 52-yarder. That was the longest ever by a Sooner in the series. Hartley's miss came on a 41-yarder and resulted after a low snap.

OU's lone touchdown came on a 15-yard pass from Rhett Bomar to Joe Jon Finley.

Score by Quarters	1	2	3	4 Score	
OU	6	0	0	6 - 12	Record: (2-3)
Texas	14	10	7	14 - 45	Record: (5-0)

SCORING SUMMARY

First Quarter

9:04 UT - Taylor 15 yd pass from Young, Vince (Pino kick), 12-82 5:56, OU 0 - UT 7

4:16 OU - Hartley 52 yd field goal, 6-13 1:50, OU 3 - UT 7

1:31 OU - Hartley 26 yd field goal, 6-17 2:40, OU 6 - UT 7

1:18 UT - Charles 80 yd run (Pino kick), 1-80 0:13, OU 6 - UT 14

Second Quarter

3:46 UT - Pino 37 yd field goal, 8-32 3:08, OU 6 - UT 17

:17 UT - Pittman 64 yd pass from Young (Pino kick), 2-70 0:38, OU 6 - UT 24

Third Quarter

5:26 UT - Pittman 27 yd pass from Young (Pino kick), 6-53 2:28, OU 6 - UT 31

Fourth Quarter

13:06 UT - Young 5 yd run (Pino kick), 10-64 3:34, OU 6 - UT 38

11:35 OU - Finley 15 yd pass from Bomar (pass failed), 5-38 1:22, OU 12 - UT 38

 $7{:}41~\mathrm{UT}$ - Wright 67 yd fumble recovery (Pino kick), , OU 12 - UT 45

	OU	UT
FIRST DOWNS	12	20
RUSHES-YARDS (NET)	33-77	40-203
PASSING YDS (NET)	94	241
Passes Att-Comp-Int	33-12-1	27-14-0
TOTAL OFFENSE PLAYS-YARDS	66-171	67-444
Fumble Returns-Yards	0-0	1-67
Punt Returns-Yards	1-5	2-6
Kickoff Returns-Yards	8-126	1-18
Interception Returns-Yards	0-0	1-0
Punts (Number-Avg)	7-39.9	5-37.0
Fumbles-Lost	1-1	3-1
Penalties-Yards	6-50	12-110
Possession Time	29:41	30:19
Third-Down Conversions	6 of 18	6 of 15
Fourth-Down Conversions	1 of 1	2 of 2
Red-Zone Scores-Chances	2-3	3-3
Sacks By: Number-Yards	3-14	3-21

RUSHING: OU-Hickson 5-22; Jones 8-19; Gutierrez 3-15; Peterson 3-10; Bomar 12-9; Runnels 1-3; TEAM 1-minus 1. Texas-Charles 9-116; Young 11-45; Young 17-45; Melton 2-0; TEAM 1-minus 3. PASSING: OU-Bomar 12-33-1-94. Texas-Young 14-27-0-241.

RECEIVING: OU-Finley 2-21; Jones 2-17; Gutlerrez 2-7; Rankins 1-17; Iglesias 1-9; Wilson 1-8; Runnels 1-6; Thompson 1-6; Johnson 1-3. Texas-Thomas 5-50; Pittman 4-100; Taylor 2-37; Sweed 2-32; Carter 1-22

INTERCEPTIONS: OU-None. Texas-Huff, Michael 1-0.

OKLAHOMA DEFENSIVE STATISTICS

SACKS (UA-A): Dvoracek 1-0; Thibodeaux 1-0; Ingram 1-0.

TACKLES (UA-A): Latimer 7-5; Alexander 4-6; Harris 4-3; Ingram 4-3; Thibodeaux 2-3; Dvoracek, Dusty 2-2; Ah You 2-2; Wolfe 2-1; Bassey 0-3; Pendleton 1-1; Smith 1-1; Baker 1-1; Onyenegecha 0-2; Lofton 1-0; Williams 1-0; Poteat 1-0; Bennett 0-1.

Oklahoma 19, Kansas 3 Oct. 15 @ Kansas City, Mo.

KANSAS CITY, Mo. -- Oklahoma's defense stymied Kansas and the Sooner offense hit its stride late in a convincing win over the Jayhawks at Kansas City's Arrowhead Stadium. The game marked the first time since 1944 that OU had played back-to-back regular season games on neutral fields.

On the third play from scrimmage, Oklahoma's D.J. Wolfe intercepted a Brian Luke pass and returned it 65 yards for a touchdown. Clint Ingram picked off another pass on the very next Jayhawk play and the tone was set.

KU managed just 11 yards on 22 rushing attempts and completed just 11-of-30 passes with three interceptions. The total yardage figure for the Jayhawks was just 97 on 52 snaps.

Oklahoma struggled on offense until the fourth quarter. At that point, OU got untracked. The highlight came on an 11-play, 92-yard touchdown drive. Rhett Bomar hit Malcolm Kelly for the final 25 and the game-icing score.

Score by Quarters	1 2	3 4 Score	
Oklahoma	10 0	0 9 - 19	Record: (3-3,2-1)
Kansas	3 0	0 0 - 3	Record: (3-3,0-3)

SCORING SUMMARY

First Quarter

13:33 OU - Wolfe 5 yd interception return (Hartley kick), OU 7 - KU 0

9:58 OU - Hartley 40 yd field goal, 8-15 3:26, OU 10 - KU 0

1:06 KU - Webb 32 yd field goal, 8-48 3:09, OU 10 - KU 3

Fourth Quarter

10:17 OU - Kelly 25 yd pass from Bomar, Rhett (kick failed), 11-92 3:48, OU 16 - KU 3

4:01 OU - Hartley 40 yd field goal, 9-50 5:16, OU 19 - KU 3

	OU	KU
FIRST DOWNS	16	6
RUSHES-YARDS (NET)	49-96	22-11
PASSING YDS (NET)	210	86
Passes Att-Comp-Int	32-17-2	30-11-3
TOTAL OFFENSE PLAYS-YARDS	81-306	52-97
Fumble Returns-Yards	0-0	0-0
Punt Returns-Yards	3-4	2-44
Kickoff Returns-Yards	1-19	3-53
Interception Returns-Yards	3-57	2-0
Punts (Number-Avg)	6-41.5	7-48.3
Fumbles-Lost	2-1	1-1
Penalties-Yards	12-94	6-45
Possession Time	37:54	22:06
Third-Down Conversions	6 of 19	1 of 12
Fourth-Down Conversions	2 of 2	0 of 2
Red-Zone Scores-Chances	1-2	1-2
Sacks By: Number-Yards	3-22	2-18

RUSHING: Oklahoma-Hickson 18-59; Jones 16-51; Johnson 1-8; TEAM 2-minus 4; Peterson 5-minus 4; Bomar 7-minus 14. Kansas-Green 5-26; McAnderson 2-17; Cornish 7-13; Murph 1-minus 5; Luke 7-minus 40.

PASSING: Oklahoma-Bomar 16-31-2-206; Freeby 1-1-0-4. Kansas-Luke 11-30-3-86. RECEIVING: Oklahoma-Rankins 4-32; Kelly 2-65; Runnels 2-14; Patrick 2-minus 3; Jones 1-35; Thompson 1-17; Finley 1-16; Moses 1-14; Iglesias 1-11; Johnson 1-5; Dennison 1-4. Kansas-Gordon 4-18; Fine 2-24; Cornish 2-5; Simmons 1-20; Murph 1-6; Herford 1-3; Green 0-10.

INTERCEPTIONS: Oklahoma-Wolfe 1-65; Alexander 1-0; Ingram 1-minus 8. Kansas-Gordon 2-0.

OKLAHOMA DEFENSIVE STATISTICS

SACKS (UA-A): Oklahoma-Thibodeaux 0-1; Ayodele 1-0; Pendleton 1-0; Ah You 0-1. Kansas-Reid 1-1; Kans 0-1

TACKLES (UA-A): Oklahoma-Alexander 5-5; Ingram 2-4; Baker 4-1; Ah You, C.J. 3-2; Dvoracek 1-2; Smith 1-2; Wolfe 2-0; Latimer 2-0; Thibodeaux 1-1; Thompson 1-0; Bennett 1-0; Carter 1-0; Pendleton 1-0; Onyenegecha 1-0; Ayodele 1-0; Rankins 1-0; Patrick 1-0; Freeby 1-0; Walker 0-1.



Oklahoma 37, Baylor 30 (2ot) Oct. 22 @ Norman, Okla.

NORMAN, Okla. -- Rhett Bomar lofted a 21-yard pass to Juaquin Inglesias on the first possession of the second overtime and Oklahoma defeated Baylor, 37-30. It was the only reception of the game for Inglesias, a true freshman, who hauled in the game-winner from a redshirt freshman.

OU dominated statistically, but was plagued by four turnovers and and a costly penalty at the Baylor one that turned a touchdown opportunity into a field goal.

Fourth-string running back Jacob Gutierrez was brilliant in gaining 173 yards on 30 attempts. His back-up, converted running back Allen Patrick, added 49 yards on 15 tries.

On defense, DE C.J. Ah You was dominant with five tackles, one sack and two fumbles forced, both of which were recovered by Oklahoma.

Kicker Garrett Hartley starred too by making all three of his field goal attempts, including one at the end of the first OT period that forced the second.

It was only the second overtime game in school history, the first in Norman.

Score by Quarters	1	2	3	4		OT	Score	
Baylor	6	7	6	8	3	[30] - 30	Record: (4-3,1-3)
Oklahoma	0	24	0	3	10	[3 7	1 - 37	Record: (4-3.3-1)

SCORING SUMMARY

First Quarter

3:26 BU - Smith 2 yd pass from Bell (Havens kick failed), 3-6 1:28, BU 6 - OU 0

Second Quarter

14:25 OU - Gutierrez 7 yd run (Hartley kick), 12-66 3:51, BU 6 - OU 7 9:52 OU - Bomar 1 yd run (Hartley, Garret kick), 8-65 3:59, BU 6 - OU 14

6:23 OU - Hartley 32 yd field goal, 4-21 2:14, BU 6 - OU 17

6:10 BU - Rochon 98 yd kickoff return (Havens kick), , BU 13 - OU 17 3:13 OU - Gutierrez 28 yd run (Hartley kick), 8-84 2:52, BU 13 - OU 24

3rd 05:06 BU - Rochon 7 yd pass from Bell (pass failed), 7-65 2:29, BU 19 - OU 24

4th 09:17 OU - Hartley 25 yd field goal, 10-35 4:45, BU 19 - OU 27

1:17 BU - Zeigler 55 yd pass from Bell (Bell rush), 8-82 1:22, BU 27 - OU 27

BU - Havens 20 yd field goal, 6-23 0:00, BU 30 - OU 27

OU - Hartley 39 yd field goal, 4-3 0:00, BU 30 - OU 30

Second OT

15:00 OU - Iglesias 21 yd pass from Bomar (Hartley kick), 3-25 0:00, BU 30 - OU 37

	BU	OU
FIRST DOWNS	12	28
RUSHES-YARDS (NET)	21-63	53-205
PASSING YDS (NET)	228	269
Passes Att-Comp-Int	44-20-0	42-24-2
TOTAL OFFENSE PLAYS-YARDS	65-291	95-474
Fumble Returns-Yards	0-0	0-0
Punt Returns-Yards	2-6	2-20
Kickoff Returns-Yards	4-153	3-76
Interception Returns-Yards	2-38	0-0
Punts (Number-Avg)	8-45.8	6-41.7
Fumbles-Lost	4-3	4-2
Penalties-Yards	9-79	7-48
Possession Time	18:20	41:40
Third-Down Conversions	5 of 16	9 of 20
Fourth-Down Conversions	0 of 1	0 of 0
Red-Zone Scores-Chances	3-3	5-6
Sacks By: Number-Yards	4-24	1-4

RUSHING: Baylor-Mosley 14-52; Whitaker 3-12; Rochon 1-5; Bell 3-minus 6. Oklahoma-Gutierrez 30-173; Patrick 15-49; Bomar 8-minus 17.

PASSING: Baylor-Bell 20-44-0-228. Oklahoma-Bomar 24-42-2-269.

RECEIVING: Baylor-Zeigler 9-141; Shelton 6-52; Mosley 1-21; Rochon 1-7; Whitaker 1-5; Smith 1-2; Payne 1-0. Oklahoma-Runnels 6-64; Kelly 5-41; Johnson 4-70; Finley 3-39; Gutierrez 2-0; Iglesias 1-21; Patrick 1-12: Thompson 1-11: Rankins 1-11.

INTERCEPTIONS: Baylor-Wilson 1-38; Arline 1-0. Oklahoma-None.

OKLAHOMA DEFENSIVE STATISTICS

SACKS (UA-A): Baylor-Allred, Colin 1-1; Foreman, Marcus 0-1; Hill, Julian

1-0; Harper, Jamaal 1-0. Oklahoma-Ah You, C.J. 1-0.

TACKLES (UA-A): Oklahoma-Wolfe 7-2; Smith 4-2; Ah You 4-1; Latimer 2-3; Baker 1-4; Thibodeaux 1-4; Alexander 1-4; Ingram 2-1; Dennison 0-2; Carter 1-0; Williams 1-0; Gutierrez 1-0; Ayodele 0-1; Bennett 0-1; Patrick 0-1.

The Automated ScoreBook Oklahoma Game Results (as of Oct 22, 2005) All games

									Overall	Conference		
	Date				Opponent		Score		Record	Record	Time	Attend
	Sep 03	3,	2005		TCU		10-17	L	0- 1- 0	0- 0- 0	3:54	84332
	Sep 10	0,	2005		TULSA	W	31-15		1- 1- 0	0- 0- 0	3:31	83877
	Sep 1	7,	2005	at	UCLA Bruins		24-41	L	1- 2- 0	0- 0- 0	3:34	56522
*	Oct 0	1,	2005		KANSAS STATE	W	43-21		2- 2- 0	1- 0- 0	3:36	84501
*	Oct 08	8,	2005	vs	#2 Texas		12-45	L	2- 3- 0	1- 1- 0	3:35	75452
*	Oct 15	5,	2005	vs	Kansas	W	19-3		3- 3- 0	2- 1- 0	3:13	54109
*	Oct 2	2,	2005		BAYLOR	WO	37-30		4- 3- 0	3- 1- 0	4:12	83456

^{*} indicates conference game

The Automated ScoreBook Oklahoma Overall Team Statistics (as of Oct 22, 2005) All games

TEAM STATISTICS	OU	ОРР
SCORING	176	172
Points Per Game	25.1	24.6
FIRST DOWNS	128	115
Rushing	61	32
Passing	57	71
Penalty	10	12
RUSHING YARDAGE	1091	538
Yards gained rushing	1346	800
Yards lost rushing	255	262
Rushing Attempts	305	219
Average Per Rush	3.6	2.5
Average Per Game	155.9	76.9
TDs Rushing	14	6
PASSING YARDAGE	1123	1567
Att-Comp-Int	202-103-8	249-135-6
Average Per Pass	5.6	6.3
Average Per Catch	10.9	11.6
Average Per Game	160.4	223.9
TDs Passing	4	12
TOTAL OFFENSE	2214	2105
Total Plays	507	468
Average Per Play	4.4	4.5
Average Per Game	316.3	300.7
KICK RETURNS: #-YARDS	28-542	21-392
PUNT RETURNS: #-YARDS	16-107	10-73
INT RETURNS: #-YARDS	6-142	8-81
KICK RETURN AVERAGE	19.4	18.7
PUNT RETURN AVERAGE	6.7	7.3
INT RETURN AVERAGE	23.7	10.1
FUMBLES-LOST	21-10	18-9
PENALTIES-YARDS	55-456	64-494
Average Per Game	65.1	70.6
PUNTS-YARDS	43-1793	44-1815
Average Per Punt	41.7	41.2
Net punt average	38.1	37.0
TIME OF POSSESSION/GAME	31:38	28:22
3RD-DOWN CONVERSIONS	38/112	
3rd-Down Pct	34%	
4TH-DOWN CONVERSIONS	6/9	2/8
4th-Down Pct	67%	
SACKS BY-YARDS	20-111	18-147
MISC YARDS	0	84
TOUCHDOWNS SCORED	20	21
FIELD GOALS-ATTEMPTS	12-17	9-11
PAT-ATTEMPTS	18-19	
ATTENDANCE	336166	
Games/Avg Per Game	4/84042	•
Neutral Site Games		2/64780
SCORE BY QUARTERS 1st 2nd		Total
01.1.1		
Oklahoma		
Opponents 33 36	38 62	3 - 172

The Automated ScoreBook Oklahoma Overall Individual Statistics (as of Oct 22, 2005) All games

GP-GS Att Gain Loss Net Avg TD Long Avg/G PUNT RETURNS No. Yds Avg TD Long

RUSHING

Peterson, Adria	6-3	93	438	40	398	4.3	6	42	66.	. 3	Rankins, Jejuan	11	91	8.3	0	26
Gutierrez, Jaco	7-2	44	246	8	238	5.4	2	28	34.	. 0	Holmes, Lendy	5	16	3.2	0	6
Jones, Kejuan	6-2	54	164	10	154	2.9	2	13	25.	. 7	Total	16	107	6.7	0	26
Hickson, Donta	6-1	28	122	7	115	4.1	0	23	19.	. 2	Opponents	10	73	7.3	0	34
Bomar, Rhett	7-6	58	239	166	73	1.3	3	42	10.	. 4						
Wilson, Travis	6-5	2	61	0	61	30.5	1	56	10.	. 2	INTERCEPTIONS	No.	Yds	Avg	TD	Long
Patrick, Allen	6-0	17	54	1	53	3.1	0	7	8.	. 8						
Johnson, Manuel	6-0	1	8	0	8	8.0	0	8	1.	. 3	Ingram, Clint	3	63	21.0	1	48
Runnels, J.D.	7-3	1	3	0	3	3.0	0	3	0.	. 4	Alexander, Rufu	1	0	0.0	0	0
TEAM	4-0	3	0	5	-5	-1.7	0	0	-1.	. 2	Wolfe, D.J.	1	65	65.0	1	65
Thompson, Paul	5-4	4	11	18	-7	-1.8	0	7	-1.	. 4	Smith, Reggie	1	14	14.0	0	14
Total	7	305	1346	255	1091	3.6	14	56	155.	. 9	Total	6	142	23.7	2	65
Opponents	7	219	800	262	538	2.5	6	80	76.	. 9	Opponents	8	81	10.1	0	38
PASSING	GP-GS	Eff	ic A	tt-Cm <u>r</u>	-Int	Pct	Yds	TD	Lng	Avg/G	KICK RETURNS	No.	Yds	Avg	TD	Long
Bomar, Rhett	7-6	100.	.02	175-91	L-7	52.0	1010	4	40	144.3	Smith, Reggie	15	304	20.3	0	43
Thompson, Paul	5-4	69.	.83	26-11	L -1	42.3	109	0	22	21.8	Wilson, Travis	9	168	18.7	0	34
Freeby, Cody	7-0	133.	.60	1-1-	-0	100.0	4	0	4	0.6	Holmes, Lendy	3	53	17.7	0	29
Total	7	96.	30	202-10	3-8	51.0	1123	4	40	160.4	Rankins, Jejuan	1	17	17.0	0	17
Opponents	7	118.	16	249-13	35-6	54.2	1567	12	73	223.9	Total	28	542	19.4	0	43
											Opponents	21	392	18.7	1	98
RECEIVING	GP-GS	No.	Yds	Avg	J TD	Long	Avg/G									
											FUMBLE RETURNS	No.	Yds	Avg	TD	Long
Wilson, Travis	6-5	19	241	12.7	7 0	27	40.2									
Finley, Joe Jon	7-2	13	150	11.5	5 2	22	21.4				Total	0	0	0.0	0	0
Runnels, J.D.	7-3	10	88	8.8	3 0	24	12.6				Opponents	3	84	28.0	2	67
Kelly, Malcolm	6-2	8	114	14.2	2 1	40	19.0									
Rankins, Jejuan	7-3	8	98	12.2	2 0	22	14.0									
Peterson, Adria	6-3	8	42	5.2	2 0	11	7.0									
Iglesias, Juaqu	7-2	7	97	13.9) 1	21	13.9									
Johnson, Manuel	6-0	6	78	13.0	0	34	13.0									
Thompson, Paul	5-4	5	55	11.0	0	17	11.0									
Gutierrez, Jaco	7-2	5	11	2.2	2 0	7	1.6									
Jones, Kejuan	6-2	4	56	14.0	0	35	9.3									
Moses, James	7-7	4	54	13.5	5 0	21	7.7									
Patrick, Allen	6-0	3	9	3.0	0	12	1.5									
Chaney, Quentin	4-0	2	26	13.0	0	17	6.5									
Dennison, Russe	6-0	1	4	4.0	0	4	0.7									
Total	7	103	1123	10.9	9 4	40	160.4									
Opponents	7	135	1567	11.6	12	73	223.9									

The Automated ScoreBook Oklahoma Overall Individual Statistics (as of Oct 22, 2005) All games

			P	ATs														
SCORING	TD FGs		Rush R							TOTAL OFFENSE		_	ush Pa		tal	Avg/G	ļ	
Hartley, Garret			0-0		0-0		0	54		Bomar, Rhett		233	73 10		083	154.7		
Peterson, Adria	6 0-0	0-0	0-0	0	0-0	0	0	36		Peterson, Adria	6	93	398	0 :	398	66.3		
Bomar, Rhett	3 0-0	0-0	0-0	0	0-1	0	0	18		Gutierrez, Jaco	7	44	238	0 :	238	34.0		
Finley, Joe Jon	2 0-0	0-0	0-0	0	0-0	0	0	12		Jones, Kejuan	6	54	154	0	154	25.7		
Jones, Kejuan	2 0-0	0-0	0-0	0	0-0	0	0	12		Hickson, Donta	6	28	115	0	115	19.2		
Gutierrez, Jaco	2 0-0	0-0	0-0	0	0-0	0	0	12		Thompson, Paul	5	30	-7 1	9 :	102	20.4		
Kelly, Malcolm	1 0-0	0-0	0-0	0	0-0	0	0	6		Wilson, Travis	6	2	61	0	61	10.2		
Iglesias, Juaqu	1 0-0	0-0	0-0	0	0-0	0	0	6		Patrick, Allen	6	17	53	0	53	8.8		
Ingram, Clint	1 0-0	0-0	0-0	0	0-0	0	0	6		Johnson, Manuel	6	1	8	0	8	1.3		
Wolfe, D.J.	1 0-0	0-0	0-0	0	0-0	0	0	6		Freeby, Cody	7	1	0	4	4	0.6		
Wilson, Travis	1 0-0	0-0	0-0	0	0-0	0	0	6		Runnels, J.D.	7	1	3	0	3	0.4		
TEAM	0 0-0	0-0	0-0	0	0-0	0	1	2		TEAM	4	3	-5	0	-5	-1.2		
Total	20 12-17	18-19	0-0	0	0-1	0	1	176		Total	7	507 1	091 11	23 2	214	316.3		
Opponents	21 9-11	15-16	1-1	1	1-4	0	0	172		Opponents	7	468	538 15	57 2:	105	300.7		
										PUNTING	No.	Yds	Avg 1	ong	TB	FC I	20 Bl	kd
FIELD GOALS	FGM-FGA	Pct 01-1	9 20-29	30-	-39 4	0-49	50-9	9 Lg Bl	k									
									-	Freeby, Cody	43	1793	41.7	70	4	7	8	0
Hartley, Garret	12-17 7	0.6 0-0	5-5	3-	-5	3-5	1-2	52	0	Total	43	1793	41.7	70	4	7	8	0
										Opponents	44	1815	41.2	60	4	7	10	1
FG SEQUENCE	Okla	homa		C	PPON	ENTS												
										KICKOFFS	No.	Yds	Avg	TB	OB	Retr	Net	YdL
TCU	50,(21)		((25)													
Tulsa	(29)			((52),	(22),	(19)			Hartley, Garret	37	2195	59.3	16	0			
UCLA Bruins	32,(37)		4	11,(4	4),(5	51)			Total	37	2195	59.3	16	0	392	40.1	2
Kansas State	(29)	,(40)		-	-					Opponents	38	2246	59.1	10	0	542	39.6	2

Numbers in (parentheses) indicate field goal was made.

(52),(26),41

(40),48,37,(40)

(32),(25),(39)

(37)

(20)

(32),41

Kansas State Texas

Kansas Baylor

The Automated ScoreBook Oklahoma Overall Individual Statistics (as of Oct 22, 2005) All games

ALL PURPOSE	G	Rush	Rec	PR	KOR	IR	Tot	Avg/G
Wilson, Travis	6	61	241	0	168	0	470	78.3
Peterson, Adria	6	398	42	0	0	0	440	73.3
Smith, Reggie	7	0	0	0	304	14	318	45.4
Gutierrez, Jaco	7	238	11	0	0	0	249	35.6
Jones, Kejuan	6	154	56	0	0	0	210	35.0
Rankins, Jejuan	7	0	98	91	17	0	206	29.4
Finley, Joe Jon	7	0	150	0	0	0	150	21.4
Hickson, Donta	6	115	0	0	0	0	115	19.2
Kelly, Malcolm	6	0	114	0	0	0	114	19.0
Iglesias, Juaqu	7	0	97	0	0	0	97	13.9
Runnels, J.D.	7	3	88	0	0	0	91	13.0
Johnson, Manuel	6	8	78	0	0	0	86	14.3
Bomar, Rhett	7	73	0	0	0	0	73	10.4
Holmes, Lendy	6	0	0	16	53	0	69	11.5
Wolfe, D.J.	7	0	0	0	0	65	65	9.3
Ingram, Clint	7	0	0	0	0	63	63	9.0
Patrick, Allen	6	53	9	0	0	0	62	10.3
Moses, James	7	0	54	0	0	0	54	7.7
Thompson, Paul	5	-7	55	0	0	0	48	9.6
Chaney, Quentin	4	0	26	0	0	0	26	6.5
Dennison, Russe	6	0	4	0	0	0	4	0.7
TEAM	4	-5	0	0	0	0	-5	-1.2
Total	7	1091	1123	107	542	142	3005	429.3
Opponents	7	538	1567	73	392	81	2651	378.7

The Automated ScoreBook Oklahoma Overall Defensive Statistics (as of Oct 22, 2005) All games

25 Wolfe, D.J.	DEI	FENSIVE LEADERS	GP			Tackles- Total	 TFL/Yds	-Sacks- No-Yds	•			-Fumble			Saf
46 Latimer, Zach 7 32 19 51 1-10 1-10 . 3 2 1-0 1	 42	Alexander, Rufu	 7	 29	 29	 58	10-14	1-2	1-0	 6	 6	1-0	1		
25 Wolfe, D.J. 7 28 11 39 4-9 2-3 1-65 2 1 2			7	32		51	1-10	1-10			2	1-0	1		
44 Ingram, Clint 7 16 15 31 3-15 2-13 3-63 3 3 . 1 99 Ah You, C.J. 7 16 14 30 7-12 3-9 . 1 2 1-0 3			7	28	11	39	4-9	2-3		2	1		2		
99 Ah You, C.J. 7 16 14 30 7-12 3-9 . 1 2 1-0 3 94 Dvoracek, Dusty 7 13 13 26 11-31 2-11		•	7	16	15	31	3-15	2-13	3-63	3	3		1		
16 Baker, Lewis 7 13 11 24	99	Ah You, C.J.	7	16	14	30	7-12	3-9		1	2	1-0	3		
16 Baker, Lewis 7 13 11 24	94	Dvoracek, Dusty	7	13	13	26	11-31	2-11			8				
41 Williams, Darie 7 12 8 20 1-1	16	Baker, Lewis	7	13	11	24	•	•		1		•			
1 Smith, Reggie 7 13 7 20	58	Thibodeaux, Cal	7	9	13	22	8-27	3-15			6	1-0	1		
1 Smith, Reggie 7 13 7 20	41	Williams, Darie	7	12	8	20	1-1	•			2	1-0			
5A Harris, Nic 6 7 8 15 1-0 1-0 . 1 . 1 . 1	1	Smith, Reggie	7	13	7	20	•		1-14	1		1-0			
51 Pleasant, Demar	5A		6	7	8	15	1-0	1-0			1	•	1		
6 Carter, Jason 7 7 2 9 1-12			7	7	7	14	•	•		5		•			
6 Carter, Jason 7 7 2 9 1-12	51	Pleasant, Demar	4	9	1	10	2-5	1-4							
93 Ayodele, Remi			7	7	2	9	1-12	•				•			
97 Bennett, Cory 7 4 4 8 2-7 1-5	13		6	5	4	9	•	•				•			
68 Pendleton, Carl 7 4 2 6 4-24 2-20 1 1	93	Ayodele, Remi	7	1	7	8	3-7	1-4			1	1-0			
90 Coleman, Steven 6 3 2 5 2-4	97	Bennett, Cory	7	4	4	8	2-7	1-5				•			
23 Patrick, Allen 6 3 2 5	68	Pendleton, Carl	7	4	2	6	4-24	2-20		1		•			
24 Walker, Marcus	90	Coleman, Steven	6	3	2	5	2-4	•				•			
24 Walker, Marcus	23	Patrick, Allen	6	3	2	5	•	•				1-0			
36 Dennison, Russe 6 1 3 4			4	1	4	5	•	•				•			
95 Davis, Alan 5 2 2 4 1-5 1-5			6	1	3	4	•	•				•			
21 Gutierrez, Jaco 7 2 1 3	98	Williams, John	1	3	1	4	1-10	1-10				1-0			
TM TEAM 4 2 . 2 2-2	95	Davis, Alan	5	2	2	4	1-5	1-5				•	1		
4 Wilson, Travis 6 2 . 2	21	Gutierrez, Jaco	7	2	1	3	•	•				•		1	
8 Reynolds, Ryan 5 . 1 1	тм	TEAM	4	2		2	2-2	•				•			1
77 Joseph, Davin 7 1 . 1	4	Wilson, Travis	6	2		2	•	•				•			
77 Joseph, Davin 7 1 . 1	8	Reynolds, Ryan	5		1	1	•	•				•			
17 Freeby, Cody 7 1 . 1	77		7	1		1	•	•				•			
12 Thompson, Paul 5 1 . 1	6A	Rice, Jacob	4		1	1	•	•				•			
11 Holmes, Lendy 6 1 . 1	17	Freeby, Cody	7	1		1	•	•		•		•			
19 Chaney, Quentin 4 1 . 1	12	Thompson, Paul	5	1		1	•	•				•			
3 Rankins, Jejuan 7 1 . 1	11	Holmes, Lendy	6	1		1	•	•				•			
85 Finley, Joe Jon 7 1 . 1	19	Chaney, Quentin	4	1		1	•	•				•			
85 Finley, Joe Jon 7 1 . 1	3	Rankins, Jejuan	7	1		1	•	•		•		•			
29 Poteat, Jowahn 4 1 . 1	85		7	1	•	1	•	•				•			
4A Lofton, Curtis 6 1 . 1		- ·	4	1	•	1	•	•		•		•			
Total 7 253 192 445 64-195 20-111 6-142 23 32 9-0 11 1 1			6	1	•	1	•	•				•			
	ı		7	253	192	445	64-195	20-111	6-142	23	32	9-0	11	1	1
		Opponents	7	268	285	553	69-237	18-147	8-81	31	13	11-84	12	•	•

The Automated ScoreBook

Oklahoma Combined Team Statistics (as of Oct 22, 2005) All games

CONFERENCE	RECORD ALL GA	: MES	• • • • •	OVER2			HOME 3-1-0)	AWAY (0-1-0)		UTRAL -1-0)
DATE OPPOMENT W/L SCORE ATTEND TEAM STATISTICS OF OPP	CONFER	ENCE		(3-1-	-0)	(2-0-0)	(0-0-0)	(1	-1-0)
Note				=	-	=		•	=	=
Sep 03, 2005	NON-CO.	NP EKENCE	• • • • •	(1-2	0,	`	1 -1-0,	(0-1-0)	()	-0-0,
Sep 17, 2005 TULBA		OPPONENT								OPP
Sep 17, 2005 at UCLA Bruins	Sep 03, 2005	TCU	1	L 10-1	L7	84332	FIRST DOWNS	• • • • • • • • •	128	115
Coc. 2005 XAMARAS STATE W 43-21 84501 Femalty. 100 538 100 638 2005 MAIGRE 1 12-45 75422 MURINER MEMBRES 101 538 100 152 201	Sep 10, 2005	TULSA	W	31-1	L5	83877			61	32
Col. 1, 2005 by Refresh Fig. Fi	Sep 17, 2005 at	UCLA Bruins	1	L 24-4	41	56522			57	71
Cot 22, 2005 * RATICAR** *** denotes conference game** *** denotes game**							_			
Control Cont	·									
Rubshing Attempts										
Average Per Rumb.			W	OT 37-3	30	83456		_		
Marche March Mar	* denotes confer	ence game					_	=		
Peterson, Adria 6-3 93 438 40 938 4.3 6 42 66.3 PASING VARDAGE. 1123 1567	PIISHTNG	CD_CG A++ Cai	n Logg Net	מית דים ז	.ona	Ava /G	_			
Peterson, Adria 6-3 93 438 40 398 4.3 6 42 66.3 PASSING YARMONE							_			
Some Fajuar G-2	Peterson, Adria	6-3 93 43	8 40 398	4.3 6	42	66.3	_			
Misson, Torata 6-1 28 122 7 115 4.1 0 23 19.2 24 24 10.4 24 24 24 24 24 24 24			6 8 238 !	5.4 2	28	34.0	Att-Comp-Int.	2	02-103-8	249-135-6
Bomar, Rhett 7-6 58 239 166 73 1.3 3 42 10.4 Average Per Game. 16.4 223.9	Jones, Kejuan	6-2 54 16	4 10 154	2.9 2	13	25.7	Average Per P	ass	5.6	6.3
Milson, Travis	Hickson, Donta	6-1 28 12	2 7 115	4.1 0	23	19.2	Average Per C	atch	10.9	11.6
Date Community Allen	Bomar, Rhett	7-6 58 23	9 166 73	1.3 3	42	10.4	Average Per G	ame	160.4	223.9
Solution Manuel 6-0 1 8 0 8 8.0 0 8 1.3 Total Plays	Wilson, Travis	6-5 2 6	1 0 61 30	0.5 1	56	10.2	TDs Passing	• • • • • • • • •	4	12
Namels, J.D. 7-3										
Teach A							_			
Thompson, Paul 5-4 4 11 18 -7 -1.8 0 7 -1.4							_	_		
Total					-		-			
Proposents Pro	-									
PASSING GP-GS Effic Att-Cmp-Int Pot Yes TD Lng Avg PASSING P										
PASSING	opponence	, 215 00	202 330 7	2.5	00	70.5				
Somer, Rhett 7-6 100.02 175-91-7 52.0 1010 4 40 144.3 TIME OF POSSESSION/GAME. 31:38 28:22 275 150 28 32 34 104 104 38 34 104 105 34 40 44 38 34 104 105 34 40 40 40 40 40 40 40	PASSING	GP-GS Effic	Att-Cmp-Int 1	Pct Yds	TD	Lng Avg/G				
Thempson, Paul 5-4 69,83 26-11-1 42.3 109 0 22 21.8 3RD-DOWN CONVERSIONS 38/112 34/104 Treeby, Cody 7-0 133.60 1-1-0 100.0 4 0 4 0.6 4 Treeby, Cody 7-0 133.60 1-1-0 100.0 4 0 4 0.6 4 Treeby, Cody 7-0 133.60 1-1-0 100.0 4 0 4 0 4 0.6 4 Treeby, Cody 7-0 131.10 10.0 100 100 100 100 100 100 100 10							PUNTS-AVG	• • • • • • • • •	43-41.7	44-41.2
Preeby Cody 7-0 133.60 1-1-0 100.0 4 0 4 0.6 4 0.6 4 4 0.6 4 4 0.6 4 4 0.6 4 4 0.6 4 4 0.6 4 4 0.6 4 4 0.6 4 4 0.6 4 4 0.6 4 4 0.6 4 4 0.6 4 4 0.6 4 4 0.6 4 4 0.6 4 4 0.6 4 4 0.6 4 4 0.6 4 4 0.6 4 0.6 4 4 0.6 4 4 0.6 4 0.6 4 4 0.6 4 0.6 4 0.6 4 0.6 4 0.6 4 0.6 4 4 0.6 4	Bomar, Rhett	7-6 100.02	175-91-7 52	2.0 1010	4		TIME OF POSSESS	ION/GAME	31:38	
Total	-									
Receiving GP-GS No. Yes Avg TD Long Avg / GP Lon	= - =				-		4TH-DOWN CONVER	SIONS	6/9	2/8
RECEIVING GP-GS No. Yds Avg TD Long Avg/G Milson, Travis 6-5 19 241 12.7 0 27 40.2 Molte, D.J. 1 65 65.0 1 65 65 65 65 65 65 65							TN™₽₽₽₽₽₽₽T∩NQ	No Vde Au	ra TD Long	
Mileon, Travis 6-5 19 241 12.7 0 27 40.2 Wolfe, D.J. 1 65 65.0 1 65 Finley, Joe Jon 7-2 13 150 11.5 2 22 21.4 Wolfe, D.J. 1 65 65.0 1 65 Finley, Joe Jon 7-2 13 150 11.5 2 22 21.4 Sunth, Regie 1 14 14.0 0 14 Runnels, J.D. 7-3 10 88 8.8 0 24 12.6 Total	opponencs	7 110.10	249-133-0 3-	1.2 1307	12	75 225.5				
Wilson, Travis 6-5 19 241 12.7 0 27 40.2			s Avg TD Lor	ng Avg/G			Ingram, Clint	3 63 21.	0 1 48	
Finley, Joe Jon 7-2 13 150 11.5 2 22 21.4										
Runnels, J.D. 7-3 10 88 8.88 0 24 12.6 Coponents 6 142 23.7 2 65 Kelly, Malcolm 6-2 8 114 14.2 1 40 19.0 Coponents 8 81 10.1 0 38 Rankins, Jejuan 7-3 8 98 12.2 0 22 14.0 Peterson, Adria 6-3 8 42 5.2 0 11 7.0 PUNTING No. Yds Avg Long TB FC I20 Blkd Tglesias, Juaqu 7-2 7 97 13.9 1 221 13.9 Johnson, Manuel 6-0 6 78 13.0 0 34 13.0 Freeby, Cody 43 1793 41.7 70 4 7 8 0 0 Gutierrez, Jaco 7-2 5 11 2.2 0 7 1.6 Jones, Kejuan 6-2 4 56 14.0 0 35 9.3 Moses, James 7-7 4 54 13.5 0 21 7.7 PUNT RETURNS No. Yds Avg TD Long Partick, Allen 6-0 3 9 3.0 0 12 1.5 Change, Gutierrez, Jaco 7-1 135 1567 11.6 12 73 223.9 PUNT RETURNS No. Yds Avg TD Long No. Yds Avg TD Long Punt Returns No. Yds Avg TD Long No. Yds No.										
Kelly, Malcolm 6-2 8 114 14.2 1 40 19.0 Opponents 8 81 10.1 0 38 Rankins, Jejuan 7-3 8 98 12.2 0 22 14.0 Peterson, Adria 6-3 8 42 5.2 0 11 7.0 Total										
Rankins, Jejuan 7-3 8 98 12.2 0 22 14.0 Peterson, Adria 6-3 8 42 5.2 0 11 7.0 Peterson, Adria 6-3 8 42 5.2 0 11 7.0 Peterson, Adria 6-3 8 42 5.2 0 11 7.0 Peterson, Adria 6-3 8 42 5.2 0 11 7.0 Peterson, Adria 6-3 8 42 5.2 0 11 7.0 Peterson, Adria 6-3 8 42 5.2 0 11 7.0 Peterson, Adria 6-3 8 42 5.2 0 11 7.0 Peterson, Adria 6-3 8 42 5.2 0 11 7.0 Peterson, Adria 6-2 4 5 55 11.0 0 17 11.0 Peterson, Adria 6-2 4 5 55 11.0 0 17 11.0 Peterson, Adria 6-2 4 5 55 11.0 0 17 11.0 Peterson, Rejuan 6-2 4 5 56 14.0 0 35 9.3 Moses, James 7-7 4 54 13.5 0 21 7.7 Peterson, Adria 6 0-0 1 4 4.0 0 4 0.7 Peterson, Adria 6 0-0 1 19 20-29 30-39 40-49 50-99 Lg Blk Peterson, Adria 6 0-0 0 0-0 0 0-0 0 0 0 12 Peterson, Adria 6 0-0 0 0-0 0 0-0 0 0 0 12 Peterson, Adria 6 0-0 0 0-0 0 0-0 0 0 0 12 Peterson, Adria 6 0-0 0 0-0 0 0-0 0 0 0 0 12 Peterson, Adria 6 0-0 0 0-0 0 0-0 0 0 0 0 12 Peterson, Adria 6 0-0 0 0-0 0 0-0 0 0 0 0 12 Peterson, Adria 6 0-0 0 0-0 0 0-0 0 0 0 0 0 12 Peterson, Adria 6 0-0 0 0-0 0 0-0 0 0 0 0 0 0 0 0 0 0 0										
Peterson, Adria 6-3 8 8 42 5.2 0 11 7.0 Iglesias, Juaqu 7-2 7 97 13.9 1 21 13.9 Johnson, Manuel 6-0 6 78 13.0 0 34 13.0 Thompson, Paul 5-4 5 55 11.0 0 17 11.0 Total							opponence	0 01 10.	1 0 30	
International Property 19							PUNTING	No. Yds Av	g Long TB	FC I20 Blkd
Thompson, Paul 5-4 5 55 11.0 0 17 11.0 Total				21 13.9						
Gutierrez, Jaco 7-2 5 11 2.2 0 7 1.6 Jones, Kejuan 6-2 4 56 14.0 0 35 9.3 Moses, James 7-7 4 54 13.5 0 21 7.7 Patrick, Allen 6-0 3 9 3.0 0 12 1.5 Chaney, Quentin 4-0 2 26 13.0 0 17 6.5 Dennison, Russe 6-0 1 4 4.0 0 4 0.7 Total 7 103 1123 10.9 4 40 160.4 Opponents 7 135 1567 11.6 12 73 223.9 FIELD GOALS FGM-FGA Pct 01-19 20-29 30-39 40-49 50-99 Lg Blk Hartley, Garret 12-17 70.6 0-0 5-5 3-5 3-5 1-2 52 0 SCORING TD FGS Kick Rush Rcv Pass DXP Saf Points Hartley, Garret 0 12-17 18-19 0-0 0 0-0 0 0 0 54 Peterson, Adria 6 0-0 0-0 0-0 0-0 0 0 0 0 0 12 Finley, Garret 3 0-0 0-0 0-0 0-0 0 0 0 0 0 0 0 0 12 Finley, Garret 0 12-17 18-19 0-0 0 0-0 0 0 0 12 Gutierrez, Jaco 2 0-0 0-0 0-0 0-0 0 0 0 0 12 Gutierrez, Jaco 2 0-0 0-0 0-0 0-0 0 0 0 0 0 0 0 0 0 12 Gutierrez, Jaco 2 0-0 0-0 0-0 0-0 0 0 0 0 0 0 0 0 0 0 0	Johnson, Manuel	6-0 6 7	8 13.0 0	34 13.0			Freeby, Cody	43 1793 41.	7 70 4	
Jones, Kejuan G-2	Thompson, Paul	5-4 5 5								
Moses, James 7-7							Opponents	44 1815 41.	2 60 4	7 10 1
Patrick, Allen 6-0 3 9 3.0 0 12 1.5 Chaney, Quentin 4-0 2 26 13.0 0 17 6.7 Chaney, Quentin 4-0 12-17 18-19 0-0 0 0 0 0 12 Chaney, Quentin 4-0 2 26 13.0 0 17 6.7 Chaney, Quentin 4-0 12-17 18-19 0-0 0 0 0 0 0 6 Challey, Garret 0 12-17 18-19 0-0 0 0 0 0 0 0 6 Challey, Garret 0 12-17 18-19 0-0 0 0 0 0 0 0 0 0 0 0 0 0 0 0 0 0 0							DIRIM DEMILIDIA	N- N- N-	IID T	
Chaney, Quentin 4-0 2 26 13.0 0 17 6.5 Dennison, Russe 6-0 1 4 4.0 0 4 0.7 Total 7 103 1123 10.9 4 40 160.4 Opponents 7 135 1567 11.6 12 73 223.9 FIELD GOALS FGM-FGA Pct 01-19 20-29 30-39 40-49 50-99 Lg Blk Hartley, Garret 12-17 70.6 0-0 5-5 3-5 3-5 1-2 52 0 Smith, Reggie 15 304 20.3 0 43 Wilson, Travis 9 168 18.7 0 34 Holmes, Lendy 5 16 3.2 0 6 Opponents 10 73 7.3 0 34 FIELD GOALS FGM-FGA Pct 01-19 20-29 30-39 40-49 50-99 Lg Blk Larrey, Garret 12-17 70.6 0-0 5-5 3-5 3-5 1-2 52 0 Smith, Reggie 15 304 20.3 0 43 Wilson, Travis 9 168 18.7 0 34 Holmes, Lendy 5 16 12 17 17 0 0 17 Total 28 542 19.4 0 43 Opponents 21 392 18.7 1 98 Feterson, Adria 6 0-0 0-0 0-0 0 0-0 0 0 36 Bomar, Rhett 3 0-0 0-0 0-0 0-0 0 0-1 0 0 18 Bomar, Rhett 3 0-0 0-0 0-0 0-0 0 0 0 12 Gutierrez, Jaco 2 0-0 0-0 0-0 0-0 0 0 0 12 Gutierrez, Jaco 2 0-0 0-0 0-0 0-0 0 0 0 12 Gutierrez, Jaco 2 0-0 0-0 0-0 0-0 0 0 0 12 Jones, Kejuan 2 0-0 0-0 0-0 0-0 0 0 0 0 6 Smith, Reggie 7 0 0 0 304 11 318 45.4 Ingram, Clint 1 0-0 0-0 0-0 0 0-0 0 0 6 Smith, Reggie 7 0 0 0 304 14 318 45.4 Ingram, Clint 1 0-0 0-0 0-0 0 0-0 0 0 6 Gutierrez, Jaco 7 238 11 0 0 0 249 35.6 Kelly, Malcolm 1 0-0 0-0 0-0 0 0-0 0 0 6 Gutierrez, Jaco 7 238 11 0 0 0 249 35.6 Kelly, Malcolm 1 0-0 0-0 0-0 0 0-0 0 0 6 Finely, Malcolm 1 0-0 0-0 0-0 0-0 0 0 0 6 Finely, Malcolm 1 0-0 0-0 0-0 0-0 0 0 0 6 Finely, Malcolm 1 0-0 0-0 0-0 0 0-0 0 0 6 Finely, Malcolm 1 0-0 0-0 0-0 0 0-0 0 0 6 Finely, Malcolm 1 0-0 0-0 0-0 0 0-0 0 0 6 Finely, Malcolm 1 0-0 0-0 0-0 0 0-0 0 0 6 Finely, Malcolm 1 0-0 0-0 0-0 0 0-0 0 0 6 Finely, Malcolm 1 0-0 0-0 0-0 0 0 0 0 6 Finely, Malcolm 1 0-0 0-0 0-0 0 0 0 0 6 Finely, Malcolm 1 0-0 0-0 0-0 0 0 0 0 6 Finely, Malcolm 1 0-0 0-0 0-0 0 0 0 0 0 6 Finely, Malcolm 1 0-0 0-0 0 0 0 0 0 0 0 0 0 0 0 0 0 0 0										
Dennison, Russe 6-0 1 4 4 4.0 0 4 0.7 Total										
Total										
Opponents 7 135 1567 11.6 12 73 223.9 Opponents 10 73 7.3 0 34 FIELD GOALS FGM-FGA Pct 01-19 20-29 30-39 40-49 50-99 Lg Blk										
Hartley, Garret 12-17 70.6 0-0 5-5 3-5 3-5 1-2 52 0 Smith, Reggie 15 304 20.3 0 43 Wilson, Travis 9 168 18.7 0 34 Holmes, Lendy 3 53 17.7 0 29 SCORING TD FGs Kick Rush Rcv Pass DXP Saf Points Rankins, Jejuan 1 17 17.0 0 17 Total 28 542 19.4 0 43 Opponents 28 542 19.4 0 43 Hartley, Garret 0 12-17 18-19 0-0 0 0-0 0 0 0 36 Bomar, Rhett 3 0-0 0-0 0-0 0 0-1 0 0 18 ALL PURPOSE G Rush Rec PR KOR IR Tot Avg/G Finley, Joe Jon 2 0-0 0-0 0-0 0 0-0 0 0 12 Wilson, Travis 6 61 241 0 168 0 470 78.3 Jones, Kejuan 2 0-0 0-0 0-0 0-0 0 0-0 0 12 Peterson, Adria 6 398 42 0 0 0 440 73.3 Jones, Kejuan 1 0-0 0-0 0-0 0 0-0 0 0 6 Smith, Reggie 15 304 20.3 0 43 Wilson, Travis 6 661 241 0 168 0 470 78.3 Jones, Kejuan 1 0-0 0-0 0-0 0 0-0 0 0 6 Smith, Reggie 7 0 0 0 304 14 318 45.4 Ingram, Clint 1 0-0 0-0 0-0 0 0-0 0 0 6 Gutierrez, Jaco 7 238 11 0 0 0 249 35.6 Kelly, Malcolm 1 0-0 0-0 0-0 0-0 0 0-0 0 6 Gutierrez, Jaco 7 238 11 0 0 0 249 35.6 Kelly, Malcolm 1 0-0 0-0 0-0 0-0 0 0-0 0 0 6 Gutierrez, Jaco 7 238 11 0 0 0 249 35.6 Kelly, Malcolm 1 0-0 0-0 0-0 0-0 0 0-0 0 0 6 Gutierrez, Jaco 7 538 1567 73 392 81 2651 378.7 TEAM 0 0-0 0-0 0-0 0-0 0 0 0 0 1 2 Total 7 1091 1123 107 542 142 3005 429.3 TEAM 0 0-0 0-0 0-0 0 0-0 0 0 0 0 0 0 0 0 0										
Hartley, Garret 12-17 70.6 0-0 5-5 3-5 3-5 1-2 52 0 Smith, Reggie 15 304 20.3 0 43 PATS Holmes, Lendy 3 53 17.7 0 29 SCORING TD FGs Kick Rush Rcv Pass DXP Saf Points Rankins, Jejuan 1 17 17.0 0 17 Hartley, Garret 0 12-17 18-19 0-0 0 0-0 0 0 54 Opponents 28 542 19.4 0 43 Hartley, Garret 0 12-17 18-19 0-0 0 0-0 0 0 18 ALL PURPOSE G Rush Rec PR KOR IR Tot Avg/G Gruing Rough R										
Hartley, Garret 12-17 70.6 0-0 5-5 3-5 3-5 1-2 52 0 Smith, Reggie 15 304 20.3 0 43 Wilson, Travis 9 168 18.7 0 34 Holmes, Lendy 3 53 17.7 0 29 SCORING TD FGs Kick Rush Rcv Pass DXP Saf Points Rankins, Jejuan 1 17 17.0 0 17 Total 28 542 19.4 0 43 Opponents 21 392 18.7 1 98 Peterson, Adria 6 0-0 0-0 0-0 0 0-0 0 0 18 ALL PURPOSE G Rush Rcc PR KOR IR Tot Avg/G Finley, Joe Jon 2 0-0 0-0 0-0 0-0 0 0 0 12 Wilson, Travis 6 61 241 0 168 0 470 78.3 Jones, Kejuan 2 0-0 0-0 0-0 0 0-0 0 0 0 12 Peterson, Adria 6 398 42 0 0 0 440 73.3 Iglesias, Juaqu 1 0-0 0-0 0-0 0-0 0 0-0 0 0 6 Smith, Reggie 7 0 0 0 304 14 318 45.4 Ingram, Clint 1 0-0 0-0 0-0 0-0 0 0-0 0 6 Gutierrez, Jaco 7 238 11 0 0 0 249 35.6 Kelly, Malcolm 1 0-0 0-0 0-0 0-0 0 0 0 6 Jones, Kejuan 6 154 56 0 0 0 249 35.6 Kelly, Malcolm 1 0-0 0-0 0-0 0-0 0 0 0 6 Total 7 1091 1123 107 542 142 3005 429.3 Wilson, Travis 1 0-0 0-0 0-0 0-0 0 0 0 1 2 Total 7 538 1567 73 392 81 2651 378.7 TEAM 0 0-0 0-0 0-0 0-0 0 0-1 0 1 176 TOTAL OFFENSE G Plays Rush Pass Total Avg/G										
PATs Holmes, Lendy 3 53 17.7 0 29										
SCORING TD FGs Kick Rush Rev Pass DXP Saf Points Rankins, Jejuan 1 17 17.0 0 17 Total							Wilson, Travis	9 168 18.	7 0 34	
Total 28 542 19.4 0 43 Hartley, Garret 0 12-17 18-19 0-0 0 0-0 0 0 54 Peterson, Adria 6 0-0 0-0 0-0 0-0 0 0 0 36 Bomar, Rhett 3 0-0 0-0 0-0 0-0 0 0-1 0 0 18 ALL PURPOSE G Rush Rec PR KOR IR Tot Avg/G Finley, Joe Jon 2 0-0 0-0 0-0 0-0 0 0 0 12 Gutierrez, Jaco 2 0-0 0-0 0-0 0-0 0 0 0 12 Jones, Kejuan 2 0-0 0-0 0-0 0-0 0 0 0 12 Ingram, Clint 1 0-0 0-0 0-0 0-0 0 0 0 6 Kelly, Malcolm 1 0-0 0-0 0-0 0-0 0 0 0 6 Gutierrez, Jaco 1 0-0 0-0 0-0 0 0 0 0 0 6 Gutierrez, Jaco 7 238 11 0 0 0 0 249 35.0 Wolfe, D.J. 1 0-0 0-0 0-0 0-0 0 0 0 6 Wilson, Travis 1 0-0 0-0 0-0 0-0 0 0 0 6 Opponents 28 542 19.4 0 43 Opponents 21 392 18.7 1 98 ALL PURPOSE G Rush Rec PR KOR IR Tot Avg/G Wilson, Travis 6 61 241 0 168 0 470 78.3 Smith, Reggie 7 0 0 0 0 344 14 318 45.4 Gutierrez, Jaco 7 238 11 0 0 0 0 249 35.0 Wolfe, D.J. 1 0-0 0-0 0-0 0-0 0 0 6 Jones, Kejuan 6 154 56 0 0 0 210 35.0 Wilson, Travis 1 0-0 0-0 0-0 0-0 0 0 6 Opponents 7 1091 1123 107 542 142 3005 429.3 Wilson, Travis 1 0-0 0-0 0-0 0-0 0 0 0 6 Opponents 7 538 1567 73 392 81 2651 378.7 TEAM 0 0-0 0-0 0-0 0 0 0 0 1 2 Total 20 12-17 18-19 0-0 0 0-1 0 1 176 TOTAL OFFENSE G Plays Rush Pass Total Avg/G			•							
Hartley, Garret 0 12-17 18-19 0-0 0 0-0 0 0 54 Opponents 21 392 18.7 1 98 Peterson, Adria 6 0-0 0-0 0-0 0 0-0 0 0 36 Bomar, Rhett 3 0-0 0-0 0-0 0-0 0 0-1 0 0 18 ALL PURPOSE G Rush Rec PR KOR IR Tot Avg/G Finley, Joe Jon 2 0-0 0-0 0-0 0 0-0 0 0 12										
Peterson, Adria 6 0-0 0-0 0-0 0-0 0 0-0 0 0 36 Bomar, Rhett 3 0-0 0-0 0-0 0-0 0 0-1 0 0 18 ALL PURPOSE G Rush Rec PR KOR IR Tot Avg/G Finley, Joe Jon 2 0-0 0-0 0-0 0-0 0 0 0 12 Gutierrez, Jaco 2 0-0 0-0 0-0 0-0 0 0 0 12 Jones, Kejuan 2 0-0 0-0 0-0 0-0 0 0 0 12 Peterson, Adria 6 398 42 0 0 0 440 73.3 Iglesias, Juaqu 1 0-0 0-0 0-0 0-0 0 0-0 0 6 Smith, Reggie 7 0 0 0 304 14 318 45.4 Ingram, Clint 1 0-0 0-0 0-0 0-0 0 0 0 6 Gutierrez, Jaco 7 238 11 0 0 0 249 35.6 Wolfe, D.J. 1 0-0 0-0 0-0 0-0 0 0 0 6 Wilson, Travis 1 0-0 0-0 0-0 0-0 0 0 0 6 Total 7 1091 1123 107 542 142 3005 429.3 Wilson, Travis 1 0-0 0-0 0-0 0-0 0 0 0 6 Opponents 7 538 1567 73 392 81 2651 378.7 TEAM 0 0-0 0-0 0-0 0-0 0 0 1 2 Total 20 12-17 18-19 0-0 0 0-1 0 1 176 TOTAL OFFENSE G Plays Rush Pass Total Avg/G										
Bomar, Rhett 3 0-0 0-0 0-0 0 0-1 0 0 18 ALL PURPOSE G Rush Rec PR KOR IR Tot Avg/G Finley, Joe Jon 2 0-0 0-0 0-0 0-0 0 0 0 12							орроненсь	21 392 10.	/ 1 36	
Finley, Joe Jon 2 0-0 0-0 0-0 0 0-0 0 0 12							ALL PURPOSE	G Rush Rec	PR KOR	TR Tot Avg/G
Gutierrez, Jaco 2 0-0 0-0 0-0 0-0 0 0-0 0 0 12 Wilson, Travis 6 61 241 0 168 0 470 78.3 Jones, Kejuan 2 0-0 0-0 0-0 0 0-0 0 0 12 Peterson, Adria 6 398 42 0 0 0 440 73.3 Iglesias, Juaqu 1 0-0 0-0 0-0 0-0 0 0 0 6 Smith, Reggie 7 0 0 0 304 14 318 45.4 Ingram, Clint 1 0-0 0-0 0-0 0-0 0 0 0 6 Gutierrez, Jaco 7 238 11 0 0 0 249 35.6 Kelly, Malcolm 1 0-0 0-0 0-0 0-0 0 0 0 6 Jones, Kejuan 6 154 56 0 0 0 210 35.0 Wolfe, D.J. 1 0-0 0-0 0-0 0 0-0 0 0 6 Jones, Kejuan 6 154 56 0 0 0 210 35.0 Wilson, Travis 1 0-0 0-0 0-0 0-0 0 0 0 6 Opponents 7 1091 1123 107 542 142 3005 429.3 Wilson, Travis 1 0-0 0-0 0-0 0 0-0 0 1 2 Total 7 538 1567 73 392 81 2651 378.7 TEAM 0 0-0 0-0 0-0 0 0-1 0 1 176 TOTAL OFFENSE G Plays Rush Pass Total Avg/G										
Jones, Kejuan 2 0-0 0-0 0-0 0 0-0 0 0 0 12 Peterson, Adria 6 398 42 0 0 0 440 73.3 Iglesias, Juaqu 1 0-0 0-0 0-0 0 0-0 0 0 6 Smith, Reggie 7 0 0 0 304 14 318 45.4 Ingram, Clint 1 0-0 0-0 0-0 0-0 0 0 0 6 Gutierrez, Jaco 7 238 11 0 0 0 249 35.6 Kelly, Malcolm 1 0-0 0-0 0-0 0-0 0 0 0 6 Jones, Kejuan 6 154 56 0 0 0 210 35.0 Wolfe, D.J. 1 0-0 0-0 0-0 0-0 0 0 0 6 Total 7 1091 1123 107 542 142 3005 429.3 Wilson, Travis 1 0-0 0-0 0-0 0 0-0 0 0 0 6 Opponents 7 538 1567 73 392 81 2651 378.7 TEAM 0 0-0 0-0 0-0 0 0-0 0 1 2 Total 20 12-17 18-19 0-0 0 0-1 0 1 176 TOTAL OFFENSE G Plays Rush Pass Total Avg/G					0		Wilson, Travis	6 61 241	0 168	0 470 78.3
Ingram, Clint 1 0-0 0-0 0-0 0 0-0 0 0 0 6 Gutierrez, Jaco 7 238 11 0 0 0 249 35.6 Kelly, Malcolm 1 0-0 0-0 0-0 0 0-0 0 0 6 Jones, Kejuan 6 154 56 0 0 0 210 35.0 Wolfe, D.J. 1 0-0 0-0 0-0 0 0-0 0 0 6 Total			0 0-0 0	0-0	0	12	Peterson, Adria	6 398 42	0 0	0 440 73.3
Kelly, Malcolm 1 0-0 0-0 0-0 0 0-0 0 0 6 Jones, Kejuan 6 154 56 0 0 0 210 35.0 Wolfe, D.J. 1 0-0 0-0 0-0 0 0-0 0 6 Total										
Wolfe, D.J. 1 0-0 0-0 0-0 0 0-0 0 0 6 Total										
Wilson, Travis 1 0-0 0-0 0-0 0 0-0 0 0 6 Opponents 7 538 1567 73 392 81 2651 378.7 TEAM 0 0-0 0-0 0-0 0 0-1 2 Total 20 12-17 18-19 0-0 0 0-1 0 1 176 TOTAL OFFENSE G Plays Rush Pass Total Avg/G										
TEAM 0 0-0 0-0 0-0 0-0 0 1 2 Total 20 12-17 18-19 0-0 0 0-1 0 1 176 TOTAL OFFENSE G Plays Rush Pass Total Avg/G										
Total 20 12-17 18-19 0-0 0 0-1 0 1 176 TOTAL OFFENSE G Plays Rush Pass Total Avg/G							opponence	, 550 1507	13 334	O. 2031 3/0./
•							TOTAL OFFENSE	G Plays Rush	Pass Total	Avg/G
	Opponents	21 9-11 15-	16 1-1 1	L-4 0	0	172				

The Automated ScoreBook Oklahoma Team Game-by-Game (as of Oct 22, 2005) All games

TEAM

		1	RUSH	ING-	1	11	RECET	VTNG	:I		F	ASS	TNG		1	1	KTCK	RET	1	1	PUNT	RET	1	All
Date	Opponent		Yds							Att-														Purp
	TCU				_				_		-		128		_	3	47		22	3			14	323
	TULSA										5-	2	42	0	11	5	77	0	19	2	9	0	5	403
	at UCLA Bruins								27		20-	0	241	0	27	4	97	0	43	3	16	0	15	511
	KANSAS STATE								25	22-	12-	0	139	1	25	4	100	0	37	2	25	0	26	510
Oct 08, 2005	vs Texas	. 33	77	0	13	12	94	1	17	33-	12-	1	94	1	17	8	126	0	31	1	5	0	5	302
Oct 15, 2005	vs Kansas	. 49	96	0	23	17	210	1	40	32-	17-	2	210	1	40	1	19	0	19	3	4	0	3	386
Oct 22, 2005	BAYLOR	. 53	205	3	28	24	269	1	34	42-	24-	2	269	1	34	3	76	0	34	2	20	0	13	570
Totals		.305	1091	14	56	103	1123	4	40	202-	103-	8	1123	4	40	28	542	0	43	16	107	0	26	3005
Opponent	• • • • • • • • • • • • • • • • • • • •	.219	538	6	80	135	1567	12	73	249-	135-	6	1567	12	73	21	392	1	98	10	73	0	34	2651
Games played Avg per rush	: 3.6																							

Avg per rush: 3.6 Avg per catch: 10.9 Pass efficiency: 96.30 Kick ret avg: 19.4 Punt ret avg: 6.7

All purpose avg/game: 429.3 Total offense avg/gm: 316.3

Total offense avg/gm: 31	5.3															
			TACKLES		-SACKS-	-Ft	JMBLE-		P	ass	Blkd	-Kicks	XPT	s-		
Date Opponent	Solo	Ast	Total	TFL-Yds	No-Yds	FF	FR-Yds	Int-Yds	QBH	Brk	Kick	Att-Mad	Run 1	Rcv	Saf	Pts
Sep 03, 2005 TCU	41	34	75	10-37	1-10	0	1-0	1-23	7	7	0	1-1	0	0	0	10
Sep 10, 2005 TULSA	46	39	85	11-21	4-10	3	1-0	1-48	10	2	0	4-4	0	0	0	31
Sep 17, 2005 at UCLA Bru	ins 45	21	66	11-29	2-13	0	0-0	0-0	0	3	0	3-3	0	0	0	24
Oct 01, 2005 KANSAS STAT	E 33	20	53	14-50	6-38	0	2-0	1-14	6	1	1	5-5	0	0	1	43
Oct 08, 2005 vs Texas	33	34	67	5-18	3-14	3	1-0	0-0	2	3	0	0-0	0	0	0	12
Oct 15, 2005 vs Kansas	30	18	48	11-35	3-22	1	1-0	3-57	5	6	0	2-1	0	0	0	19
Oct 22, 2005 BAYLOR	25	26	51	2-5	1-4	4	3-0	0-0	2	1	0	4-4	0	0	0	37
Totals	253	192	445	64-195	22-111	11	9-0	6-142	32	23	1	19-18	0	0	1	176
Opponent	268	285	553	69-237	20-141	12	11-84	8-81	13	31	0	16-15	1	1	0	172

				P	JNTING-					FIELD	GOZ	ALS		KI	CKOFFS		
Date Opponent	No	Yds	Avg	Long	Blkd	TB	FC	50+	120	Att-Made	Lg	Blkd	No	Yds	Avg	TB	OB
Sep 03, 2005 TCU	8	306	38.2	49	0	0	3	0	3	2-1	21	0	3	194	64.7	1	0
Sep 10, 2005 TULSA	5	250	50.0	70	0	1	0	3	1	1-1	29	0	6	334	55.7	2	0
Sep 17, 2005 at UCLA Bruins.	5	228	45.6	59	0	1	0	1	1	2-1	37	0	5	242	48.4	1	0
Oct 01, 2005 KANSAS STATE	6	231	38.5	57	0	2	0	1	0	2-2	40	0	8	489	61.1	5	0
Oct 08, 2005 vs Texas	7	279	39.9	55	0	0	3	2	1	3-2	52	0	4	260	65.0	3	0
Oct 15, 2005 vs Kansas	6	249	41.5	51	0	0	1	2	0	4-2	40	0	5	319	63.8	2	0
Oct 22, 2005 BAYLOR	6	250	41.7	48	0	0	0	0	2	3-3	39	0	6	357	59.5	2	0
Totals	43	1793	41.7	70	0	4	7	9	8	17-12	52	0	37	2195	59.3	16	0
Opponent	44	1815	41.2	60	1	4	7	8	10	11-9	52	0	38	2246	59.1	10	0

The Automated ScoreBook Oklahoma Opponent Game-by-Game (as of Oct 22, 2005) All games

OPPONENT STATS

			RUSHI	NG-		E	RECEIV	ING		P	PASS	SING				KICK	RET			PUNT	RET		All
Date	Opponent	No.	Yds	TD	Lg	No.	Yds	TD	Lg	Att-Cmp-I	Int	Yds	TD	Lg	No	Yds	TD	Lg	No	Yds	TD	Lg	Purp
Sep 03, 2005	TCU	. 35	58	1	32	24	226	1	41	45- 24-	1	226	1	41	2	29	0	15	1	10	0	10	338
Sep 10, 2005	TULSA	. 39	98	1	15	24	246	0	23	36- 24-	1	246	0	23	4	57	0	20	0	0	0	0	429
Sep 17, 2005	at UCLA Bruins	. 30	83	1	38	28	314	3	24	38- 28-	0	314	3	24	4	25	0	16	1	5	0	5	427
Oct 01, 2005	KANSAS STATE	. 32	22	1	15	14	226	2	73	29- 14-	1	226	2	73	3	57	0	28	2	2	0	2	307
Oct 08, 2005	vs Texas	. 40	203	2	80	14	241	3	64	27- 14-	0	241	3	64	1	18	0	18	2	6	0	5	468
Oct 15, 2005	vs Kansas	. 22	11	0	15	11	86	0	20	30- 11-	3	86	0	20	3	53	0	22	2	44	0	34	194
Oct 22, 2005	BAYLOR	. 21	63	0	15	20	228	3	55	44- 20-	0	228	3	55	4	153	1	98	2	6	0	4	488
Opponent tota	als	.219	538	6	80	135	1567	12	73	249-135-	6	1567	12	73	21	392	1	98	10	73	0	34	2651
Oklahoma		.305	1091	14	56	103	1123	4	40	202-103-	8	1123	4	40	28	542	0	43	16	107	0	26	3005
	_																						

Games played: 7
Avg per rush: 2.5
Avg per catch: 11.6
Pass efficiency: 118.16
Kick ret avg: 18.7
Punt ret avg: 7.3

All purpose avg/game: 378.7 Total offense avg/gm: 300.7

Total offense avg/gm: 300.7																
			TACKLES-		-SACKS-	-FU	JMBLE-		1	Pass	Blkd	-Kicks	XPT	's-		
Date Opponent	Solo	Ast	Total	TFL-Yds	No-Yds	FF	FR-Yds	Int-Yds	QBH	Brk	Kick	Att-Mad	Run	Rcv	Saf	Pts
Sep 03, 2005 TCU	37	32	69	10-47	3-33	3	4-4	1-15	1	4	0	2-2	0	0	0	17
Sep 10, 2005 TULSA	28	47	75	5-25	2-19	1	0-0	2-28	2	1	0	0-0	0	0	0	15
Sep 17, 2005 at UCLA Bruins	52	18	70	15-60	3-24	2	3-13	0-0	0	6	0	5-5	0	0	0	41
Oct 01, 2005 KANSAS STATE	34	42	76	5-9	1-2	0	0-0	0-0	0	2	0	1-1	0	1	0	21
Oct 08, 2005 vs Texas	25	50	75	7-25	3-21	1	1-67	1-0	6	9	0	6-6	0	0	0	45
Oct 15, 2005 vs Kansas	43	48	91	14-38	2-18	1	1-0	2-0	2	6	0	0-0	0	0	0	3
Oct 22, 2005 BAYLOR	49	48	97	13-33	4-24	4	2-0	2-38	2	3	0	2-1	1	0	0	30
Opponent totals	268	285	553	69-237	20-141	12	11-84	8-81	13	31	0	16-15	1	1	0	172
Oklahoma	253	192	445	64-195	22-111	11	9-0	6-142	32	23	1	19-18	0	0	1	176
				-PUNTING				-FIELD GO	OALS.			KICKOF	FS			

				P	UNTING					FIELD	GOZ	ALS		кі	CKOFFS		
Date Opponent	No	Yds	Avg	Long	Blkd	TB	FC	50+	120	Att-Made	Lg	Blkd	No	Yds	Avg	TB	OB
Sep 03, 2005 TCU	8	346	43.2	60	0	1	1	2	0	1-1	25	0	5	273	54.6	2	0
Sep 10, 2005 TULSA	5	193	38.6	55	0	1	0	1	0	3-3	52	0	5	259	51.8	0	0
Sep 17, 2005 at UCLA Bruins	5	191	38.2	43	0	1	0	0	2	3-2	51	0	8	518	64.8	4	0
Oct 01, 2005 KANSAS STATE	6	196	32.7	48	1	0	1	0	1	0-0	0	0	5	308	61.6	1	0
Oct 08, 2005 vs Texas	5	185	37.0	48	0	0	3	0	2	1-1	37	0	8	437	54.6	0	0
Oct 15, 2005 vs Kansas	7	338	48.3	60	0	0	1	3	3	2-1	32	0	2	129	64.5	1	0
Oct 22, 2005 BAYLOR	8	366	45.8	57	0	1	1	2	2	1-1	20	0	5	322	64.4	2	0
Opponent totals	44	1815	41.2	60	1	4	7	8	10	11-9	52	0	38	2246	59.1	10	0
Oklahoma	43	1793	41 7	70	0	4	7	q	8	17-12	52	٥	37	2195	59 3	16	٥