1

OKLAHOMA

Oklahoma Football Media Contacts

Pete Moris, Assistant Athletics Director - Communications
0: (405) 325-0096 | E: pmoris@ou.edu
Karl Anderson, Assistant Director
0: (405) 325-8571 | E: karl.anderson@ou.edu
Jordan Christiansen, Graduate Assistant
0: (405) 325-8413 | E: jordanc@ou.edu

153 FIRST-TEAM ALL-AMERICANS | 454 FIRST-TEAM ALL-CONFERENCE SELECTIONS | 5 HEISMAN WINNERS | 64 NATIONAL AWARD RECIPIENTS

2012 Oklahoma Schedule

Date	Opponent	Tim	e/Result	TV
9/1/12	at UTEP	W	24-7	FSN
9/8/12	FLORIDA A&M		6 p.m.	PPV
9/22/12	KANSAS STATE		TBA	TBA
10/6/12	at Texas Tech		TBA	TBA
10/13/12	vs. Texas*		TBA	ABC
10/20/12	KANSAS		TBA	TBA
10/27/12	NOTRE DAME		TBA	TBA
11/3/12	at Iowa State		TBA	TBA
11/10/12	BAYLOR		TBA	TBA
11/17/12	at West Virginia		TBA	TBA
11/24/12	OKLAHOMA STAT	ſΕ	TBA	TBA
12/1/12	at TCU		TBA	TBA

^{* -} Cotton Bowl (Dallas, Texas)

All times Central, home games in all caps

FOLLOW THE GAME

Television (Pay-Per-View)

Bill Land	play-by-play
Dave Lapham	analyst
Chad McKee	sideline

Radio (Sooner Network)

Twitter



@SoonerSportscom @OU_Football @OUontheAir

STAT OF THE WEEK

571-179

The combined score of Oklahoma's previous 13 home openers under head coach Bob Stoops.



Statistical support provided to OU Athletics Communications by STATS, LLC $\,$



No. 4 Oklahoma (1-0, 0-0 Big 12) **SOONERS**

The Game At A Glance



Florida A&M (0-1, 0-0 MEAC)

The Match-Up

• OU is coming off a 24-7 win at UTEP (9/1), while Florida A&M suffered a 17-14 loss at Tennessee State (9/1).

Live Stats: SoonerSports.com

- OU is 63-3 under Bob Stoops at home vs. unranked teams, 31-1 vs. unranked non-conference foes.
- The Sooners are 46-9-5 all-time in home openers, including a 12-1 mark under Stoops.
- Oklahoma is a perfect 4-0 in games played on Sept. 8, most recently a 51-13 win vs. Miami (9/8/2007). On this date, OU has also defeated North Texas (37-10 in 2001), UCLA (34-14 in 1990) and Stanford (19-7 in 1984).
- In last season's home opener, the Sooners posted a 47-14 win vs. Tulsa (9/3/2011).

The Series

- Saturday's game marks the first ever meeting between the two programs.
- Oklahoma is 7-3 all-time against current Football Championship Subdivision teams.
- Bob Stoops is 3-0 against FCS teams, winning those games by a combined margin of 170-2.
- OU's last matchup against the FCS came in 2009 with a 64-0 win vs. Idaho State (9/12/2009). Under Stoops, the Sooners also own a 57-2 win vs. Chattanooga (8/30/2008) and a 49-0 victory vs. Indiana State (9/11/1999).

The Sooners vs. the Sunshine State

- OU is 10-6 all-time against schools from the state of Florida, including a 5-2 mark under Stoops. The most recent matchup resulted in a 23-12 win at Florida State (9/17/2011).
- The Sooners vs. Florida schools: Florida State (6-1), Miami (3-4), South Florida (1-0) and Florida (0-1).
- Oklahoma holds a 5-1 home mark against Florida schools, including a 3-0 mark under Stoops. Most recently, OU posted a 47-17 home victory vs. Florida State (9/11/2010).
- Oklahoma has played in 23 bowl games in the state of Florida, posting a 14-9 mark in those contests.

What to Watch

- Oklahoma is 77-3 (.963) at Gaylord Family Oklahoma Memorial Stadium under Stoops, including a 34-1 mark in the month of September. That lone September blemish was a 17-10 setback vs. TCU (9/3/05).
- OU was No. 4 in the initial USA Today Coaches' Poll and AP Poll. This week's polls will be released on Tuesday.
- QB Landry Jones owns a 30-8 (.790) record as a starter. He is three wins away from passing QB Steve Davis (32 wins from 1973-75) for the top spot in OU history.
- OU is 23-2 (.920) when Jones throws two or more TD passes, including a 12-1 mark at home.
- The Sooners are 46-0 under Stoops at home when scoring 40 points or more.
- Oklahoma owns a +74 turnover differential (195 takes/121 gives) in 80 home contests under Stoops.
- Last week, the OU defense held the UTEP offense scoreless, marking the first time OU kept an opposing offense off the board since a 52-0 win vs. Iowa State (10/16/10).



ACTIVE SOONER STREAKS

- 176 Games in which OU has scored
- 126 Televised games
- 80 Home sellouts
- 13 Home wins over ranked opponents
- 13 Seasons in a bowl game
- 13 Seasons OU won at least five Big 12 games
- 10 Seasons in which at least three OU players drafted
- 6 Seasons with OU player first team All-American

ALL-TIME WINS

	TEAM	RECORD	GAMES
1.	Michigan	895-311-36	1,242
2.	Texas	859-330-33	1,222
3.	Notre Dame	854-300-42	1,196
4.	Nebraska	847-349-40	1,236
5.	Ohio State	826-316-53	1,195
6.	OKLAHOMA	822-307-53	1,182
7.	Alabama	815-320-43	1,178
8.	Tennessee	795-347-53	1,195
9.	USC	780-313-54	1,147
10.	Georgia	748-400-54	1,202

ALL-TIME AP POLL LEADERS

	TEAM	TOTAL WEEKS	AVG. RANK
1.	Ohio State	788	8.55
2.	Michigan	774	9.00
3.	OKLAHOMA	720	7.26
4.	Notre Dame	715	8.16
5.	USC	706	8.82

POLL POSITION

In the 208 AP poll weeks since Bob Stoops became head coach ...

Weeks at No. 1	30
Weeks in the top 5	131
Weeks in the top 10	140
Total weeks	181
Longest streak	89
Weeks OU was unranked	28
Weeks OU was unranked in his first season (1999)	15
Weeks unranked in nine seasons prior to Stoops	79

OU BY THE NUMBERS

- 9,347 Seats added to stadium in Stoops era
- 318 TV games that showed OU
- 131 Games held double-digit lead in Stoops era
- 133 Wins since 2000
- 101 Weeks ranked No. 1 by AP (leads nation)
- 90 Years played in its current stadium, including 2012
- 64 National award winners produced by OU
- 59 NFL draft picks under Stoops
- 36 Undefeated home seasons
- 37 Scoring average under Stoops
- 33 All-Americans under Stoops (2.5/year)
- 15 States represented on Oklahoma roster
- 5 OU has played in all five BCS games



THE PROGRAM

- Oklahoma's all-time record stands at 822-307-53 (.718) in 117 seasons.
- Since WWII, OU leads the nation with 578 victories.
- The Sooners have captured seven national championships (1950, 1955, 1956, 1974, 1975, 1985, 2000).
- OU has 45 bowl appearances (No. 7 nationally) with 27 bowl victories (No. 4 nationally) and an all-time record of 27-17-1 (.611).
- OU has 43 conference championships, including seven Big 12 titles overall (no other school has more than three).
- Oklahoma is the only program in FBS history to have four coaches with 100 or more wins.
- OU has 153 All-Americans and 73 consensus All-Americans, including NCAA career receptions leader Ryan Broyles in 2011.
- Under Stoops, OU has had 33 All-Americans, including 23 consensus. Of the 33 players, 15 were on offense, 16 on defense and two on special teams representing 14 different positions.
- Oklahoma boasts five Heisman winners. Sooners have also won the Bednarik (1), Butkus (4), Camp (4), Lombardi (3), Maxwell (2), Nagurski (2), O'Brien (3), Outland (5), Tatupu (1), Thorpe (3) and Unitas (1).
- OU leads the nation with 33 seasons in which the program has won 10 or more games.
- Sooner teams have gone undefeated 14 times in program history, the first in 1896 and the latest in 2000.

- Oklahoma's 47-game win streak from 1953-57 is still the NCAA D-I record.
- Oklahoma has had 102 Academic All-Big 12 honorees under Stoops.
- The Sooners have gone 77-3 at home in Stoops' 13 seasons. In all, Oklahoma has won 81 percent of its home games since Gaylord Family Oklahoma Memorial opened in 1923.
- Oklahoma has played in front of 80 consecutive home sellouts - every game of Stoops' tenure.
- Including the seven Sooners picked in the 2012 NFL Draft, OU has had 357 players picked alltime in the draft.
- Oklahoma has 42 first-round picks, including three No. 1 overall selections.
- In 2010, Sooners were chosen with three of the first four picks in the draft, with QB Sam Bradford at No. 1, DT Gerald McCoy at No. 3 and OT Trent Williams at No. 4.
- Bob Stoops' career average of 10.7 wins per year is tops among active FBS head coaches with at least 10 years of experience.
- Stoops is the only active head coach on the FBS level to have reached a bowl game in each of his first 13 seasons. Georgia's Mark Richt (11) comes in second.
- Of the 13 bowls, eight have been BCS bowl games and four have been for the BCS title.
- Stoops '10 double-digit win seasons in his first 13 as a head coach are unmatched among active FBS coaches. He joins Richt and BYU's Bronco Mendenhall as the only active coaches with five such seasons in their first seven years.

QUICK FACTS

•		
	0 U	FAMU
Location	Norman, OK	Tallahassee, FL
Founded	1890	1887
Enrollment	30,754	13,300
Nickname	Sooners	Rattlers
Colors	Crimson, Cream	Orange, Green
Conference	Big 12	MEAC
Stadium Capacity	82,112	25,500
All-time Record	822-307-53	526-277-22
Bowls (Record)	45 (27-17-1)	-
Off. Lettermen Ret/Los	t 21/11	31/NA
Def. Lettermen Ret/Los	t 25/8	41/NA
2011 Record	10-3	7-4
2011 Conf. Record	6-3	5-3
2011 Conf. Finish	4th	4th
2011 Final AP Ranking	16th	N/A

TEAM COMPARISON

	OU	FAMU
Scoring Offense Per Game	24.0	14.0
Scoring Defense Per Game	7.0	17.0
First Downs Per Game	19.0	21.0
Rushing Yards Per Game	205.0	140.0
Rushing Defense Per Game	207.0	138.0
Passing Yards Per Game	222.0	132.0
Passing Defense Per Game	48.0	263.0
Total Offense Per Game	427.0	272.0
Total Defense Per Game	255.0	401.0
Int. thrown/Opp Int. Thrown	0/0	1/1
Sacks by/Allowed	2/3	4/1
Third Down Off./Def.	31%/19%	18%/29%
Red Zone Off./Def.	100%/0%	50%/100%
Kickoff Return Avg.	0.0	24.8
Punt Return Avg.	10.0	11.5
Fum. Lost/Gained	0/0	1/1
Penalties/Yds per game	7/55.0	9/70.0
Field Goals	1-2	0-0

NCAA RANKING COMPARISON (GAMES THROUGH 9/1, FAMU RANKINGS IN FCS)

	OU	FAMU
Scoring Offense	T-61st	T-73rd
Scoring Defense	T-14th	T-29th
First Downs	T-63rd	T-36th
First Downs Defense	T-17th	T-66th
Rushing Yards	T-38th	T-31st
Rushing Defense	84th	39th
Passing Yards	T-53rd	76th
Passing Defense	2nd	80th
Total Offense	47th	T-64th
Total Defense	23rd	57th
Sacks	T-35th	T-9th
Sacks Allowed	T-83rd	T-31st
Turnover Margin	T-49th	T-40th
Third Down Offense	T-82nd	T-92nd
Third Down Defense	10th	27th
Red Zone Offense	T-1st	T-81st
Red Zone Defense	T-1st	T-46th
Kickoff Return Avg.	N/A	87th
Punt Return Avg.	T-44th	T-21st

THE TEAMS AT A GLANCE



OKLAHOMA Sooners

With 12 returning players on offense and 12 players on defense with a combined 339 career starts, Oklahoma opened the

2012 season at UTEP (9/1) with a 24-7 victory over the Miners. OU improved to 12-2 under head coach Bob Stoops in season openers with the win.

Offense

The 2012 Oklahoma offense returns the most seasoned quarterback in school history in Landry Jones (38 career starts), who threw for 222 yards and 2 TDs on 21-of-36 passing at UTEP. Kenny Stills (see below) was Jones' top target, while newcomers Justin Brown (32 yds.) and Trey Metoyer (21 yds.) each caught four passes. The backfield saw the return of Dominique Whaley, who suffered a season-ending ankle injury in the team's seventh game last year. Whaley rushed for 54 yards on 11 carries in his return, while transfer Damien Williams ran for 103 yards on 9 carries, including a 65-yard TD run, in his OU debut.

Defense

Mike Stoops has returned to OU as the defensive coordinator in 2012, building a defense on aggression and speed after the Sooners lost four standouts to the NFL Draft. The Sooners' defense held the UTEP offense off the scoreboard in the season-opening win as safety Tony Jefferson led the way with 10 tackles. OU posted a pair of sacks and 5.0 TFLs, while holding the Miners to just 48 passing yards, the fewest passing yards allowed since Oklahoma State had 47 (11/28/2009).

Special Teams

Sophomore Michael Hunnicutt, a Groza Award candidate, is back at kicker after tying the OU record for field goals in 2011 with 21 makes. Senior punter Tress Way owns 61 career punts of 50+ yards, and is second in the Big 12 with a 46.4 avg. this year.



FLORIDA A&M Rattlers

The Rattlers finished 7-4 overall and 5-3 in the Mid-Eastern Athletic Conference last season, finishing in a

tie for fourth place. The team boasts 76 returning lettermen as FAMU hopes to reach the NCAA FCS playoffs for the first time since 2001.

Offense

Florida A&M's offense will be led by a veteran backfield that includes last season's leading rusher in RB Eddie Rocker (524 yards) and leading scorer, RB Lavante Page (14 touchdowns). The receiving corps features Lenworth Lennon, a redshirt sophomore who led the team with 45 catches for 596 yards and two scores. Two starters return on the offensive line to provide protection for the QB duo of returning starter Damien Fleming and Memphis transfer Tyler Bass.

Defense

Six starters return for the FAMU defense in 2012. The unit's strength lies in its secondary, which recorded a conference-best 22 interceptions a year ago. Sophomore Devontae Johnson led the MEAC and ranked ninth in the FCS with five of those interceptions. Up front, only one starter returns along the line but two starters are back at linebacker, including Brandon Hepburn who finished second on the squad last year with 63 tackles.

Special Teams

Senior Branden Holden returns as the team's punter after averaging 40.7 yards per kick a year ago. However, the Rattlers lost all-conference kicker Trevor Scott to graduation and will be forced to break in sophomore Chase Varnadore.

OKLAHOMA LEADERS

Category	Player	Total
Touchdowns	3 players	1
Rush Yards	Dami. Williams	103
Pass Eff. Rating	Jones	128.47
Receptions	Stills	6
Rec. Yards	Stills	121
Tackles	Jefferson	10
Interceptions	N/A	-
Punting Avg.	Way	46.4
Punt Ret. Avg.	J. Brown	10.0
KO Ret. Avg.	N/A	-

FLORIDA A&M LEADERS

Category	Player	Total
Touchdowns	2 players	1
Rush Yards	Rocker	90
Pass Eff. Rating	Fleming	87.65
Receptions	Harvey	6
Rec. Yards	Harvey	52
Tackles	Hepburn	10
Interceptions	Ross	1
Punting Avg.	Holdren	41.4
Punt Ret. Avg.	Johnson	12.0
KO Ret. Avg.	0wens	24.8

MATCHUP TO WATCH



WR Kenny Stills

Named to multiple award watch lists, Stills led OU with 6 catches for 121 yards and a career-long 68-yard TD reception in the opener at UTEP (9/1).



FS John Ojo

Ojo, who is in his third season as a starter, posted four of FAMU's 22 interceptions last season.

OU-FAMU SERIES (0-0)

Result First meeting between the team teams Of Note

TIES TO THE TEAMS

Sooners from Florida: Four OU players hail from Florida. RB Roy Finch of Niceville, Fla., (150 miles) lives the closest to Tallahassee.

Rattlers from Oklahoma: Florida A&M has no players from the state of Oklahoma on its roster.



FANTASTIC FOUR

Oklahoma is the only program in history to have four coaches with 100 or more wins. Head coach Bob Stoops has joined the Oklahoma coaching legends and is looking now to move up the ranks. Stoops is seven wins away from passing Bud Wilkinson, the first of three College Football Hall of Famers in front on the list.

140	.BOB STOOPS	1999-pres.
145	. Bud Wilkinson	1947-63
152	Bennie Owen	1905-26
157	. Barry Switzer	1973-88

ACTIVE WIN LIST

Head coach Bob Stoops is one of the winningest active head coaches in college football with at least 10 years experience (games at FBS schools only).

By Percentage

.820 (105-23)	Urban Meyer	Ohio State
.805 (140-34)	.BOB STOOPS	OKLAHOMA
.784 (109-30)	Gary Patterson	TCU
.738 (107-38)	Mark Richt	Georgia
.727 (104-39)	Les Miles	LSU

By Total Wins

By Wins Per Year

10.7	BOB STOOPS	OKLAHOMA
10.4	Urban Meyer	Ohio State
9.9	Gary Patterson	TCU
9.6	Mark Richt	Georgia
9.4	Les Miles	LSU

PILING UP WINS FAST

Taking the head coaching reins for the first time when joining the Sooners in 1999, Bob Stoops won more games through his first 10 seasons than any other coach in the modern era:

George Woodruff, Penn	124	1892-01
BOB STOOPS, OKLAHOMA.	109	1999-08
Urban Meyer, multiple	104	2001-10
Paul Johnson, multiple	99	1997-06
Barry Switzer, Oklahoma	98	1973-82

COACHING LONGEVITY

Only three active FBS coaches have been at their schools for more consecutive seasons than Bob Stoops at OU.

Frank Beamer	Virginia Tech	1987
Larry Blakeney	Troy	1991
Mack Brown	Texas	1998
BOB STOOPS	OKLAHOMA	1999
Kirk Ferentz	lowa	1999

THE HEAD COACHES



Bob StoopsOklahoma

Last season, Oklahoma registered its 10th 10-win season under Stoops. In 2010 Oklahoma won its seventh Big 12 title, all of which have come under the current head coach. Stoops didn't arrive

at OU until the Big 12 was three years old, but already he has coached the program to more than twice as many championships as any other school in the league.

Stoops won a national crown in 2000, just his second season in Norman, and has led the Sooners to a school-record 13 consecutive bowl games, including seven of the BCS variety.

Along the way, he has picked up 17 coach of the year citations, including eight on the national level (only five coaches nationally have won more conference coach of the year awards), and watched five assistant coaches move into Football Bowl Subdivision head coaching positions.

Stoops can claim 140 victories (he reached 100 victories faster than any coach in college football history) and has a 44-18 mark against opponents ranked among the Associated Press top 25.

Two Heisman winners and five Heisman finalists have been characteristic of the talent Stoops and his staff have attracted. The offenses have been among the best in college football history (the 2008 team was the first to score 60 or more points in five straight games en route to scoring an NCAA record 716 points).

The defense has been stingy and is the only program to produce two players who won the Thorpe and Nagurski Awards in the same season.

Stoops has been characterized as a grounded family man, big-game coach, relentless recruiter, strong leader and a person with uncommon perspective.

The son of a coach, Stoops was a four-year starter at lowa. He began his coaching career in 1983 as a volunteer in the Hawkeye program under Hayden Fry, working through the ranks until he became co-defensive coordinator at Kansas State (1991-95). There he played a key role in one of the most impressive turnarounds in college football history while serving on Bill Snyder's staff.

Eventually, he left for Florida and a three-year stint as Steve Spurrier's defensive coordinator. It was with the Gators, and a national championship team in 1996, that the spotlight found Stoops and made him one of the hottest names in the profession.



Joe Taylor Florida A&M

Joe Taylor is the 15th head coach in Florida A&M history.

In his inaugural campaign in 2008, Taylor led the Rattlers to a recordsetting 9-3 finish — one of the best

one-year turnarounds in the country (from 3-8 in 2007) — in the process tying Hall of Fame legend A.S. "Jake" Gaither's school record for the most wins by a first-year head coach set in 1945

In 2008, Taylor also became the ninth coach from a historically black college to surpass the 200-career win barrier, capturing the milestone victory with a 28-21 win over Tennessee State.

Taylor followed that with an 8-3 finish in 2009, during which the Rattlers made their first appearance in various NCAA FCS Top 25 polls since 2001, and were in the hunt for an at-large playoff berth until the season's final weekend.

The Rattlers have posted a 7-4 record in each of the last two seasons.

A Washington, D.C. native, Taylor joined FAMU after 16 seasons at the helm of the Hampton (Va.) University football program, where he was the most successful coach in school history.

During his tenure at Hampton (1992-07), Taylor guided the Pirates to a 136-49-1 record, highlighted by four Black College Championships, nine conference titles, a Heritage Bowl Championship, plus 11 trips to the NCAA playoffs.

His collegiate career began as offensive line coach at Eastern Illinois in 1978. That same season the Panthers captured the Division II National Championship.

In 1980 he moved on to become the offensive coordinator at Virginia Union University and served in that capacity for two years. In 1982 he joined the Howard University staff as the defensive coordinator and was named head coach the following season (1983).

Taylor returned to Virginia Union as head coach in 1984, guiding the Panthers to an undefeated regular season and a Central Intercollegiate Athletic Association (CIAA) Championship in just three short years.

In his eight seasons with the Panthers (1984-91), Taylor boasted a record of 61-19-3.

Taylor, a 1972 graduate of Western Illinois University, is married to the former Beverly Richardson. The couple has two sons, Aaron Joseph and Dennis Anthony.

STOOPS SUMMARY

OU Head Coach1	4th Season, 140-34 (.805)
Big 12 Record	91-22 (.805)
Home Record	77-3 (.963)
Away Record	39-18 (.684)
Neutral Record	24-13 (.649)
Bowl Game Record	7-6 (.538)
vs. Ranked Opponents	44-18 (.710)
vs. Non-Conference Opponen	ts50-12 (.806)
vs. FAMU	0-0 ()
vs. FCS	3-0 (1.000)
Alma Mater	lowa (1983)

TAYLOR SUMMARY

FAMU Head Coach	5th Season, 32-14 (.696)
Overall Head Coach	29th Season
Overall Record	229-81-4 (.736)
at Hampton (1992-07)	136-48-1 (.735)
at Virginia Union (1984-91)61-19-3 (.753)
Bowl Games Coached	11
Record vs. OU	0-0 ()
Record vs. Big 12	0-0 ()
Alma Mater	Western Illinois (1972)

The Last Game 5

THE LAST GAME - at UTEP

9.1.12 • Sun Bowl (40,137) • El Paso, Texas OKLAHOMA UTEP 7

EL PASO – Riding its defense all night and scoring a pair of touchdowns in the fourth quarter, No. 4 Oklahoma survived a scare by slugging out a 24-7 win over Texas-El Paso.

Oklahoma's first offensive possession resulted in a touchdown for the Miners when Richard Spencer blocked Tress Way's punt and Jeffrey ran it in 24 yards to give UTEP a surprising 7-0 lead after Oklahoma had scored 89 straight points in the series.

However, OU countered with a 68-yard touchdown pass from Landry Jones to Kenny Stills to knot the count heading into halftime.

Up 10-7 after three quarters, the Sooners finally created a gap by stuffing UTEP on a fake punt to set up an 18-yard touchdown pass to Brannon Green midway through the fourth quarter.

Damien Williams burst through the right side and ran for a 65-yard touchdown run to ice the game.

Jones threw for 222 yards and a pair of touchdowns on 21 of 36 passing, while Williams had 103 yards on nine carries, giving the Sooners a respectable 205 yards on the ground.

Score by Quarters	1	2	3	4		Score	
Oklahoma	7	0	3	14	-	24	Record: (1-0)
UTEP	7	0	0	0	_	7	Record: (0-1)

Scoring Summary

- 1st 09:00 UTEP Jeffery, Nathan 24 yd blocked punt return (Warren, Dakota kick) 05:06 OU Stills, Kenny 68 yd pass from Jones, Landry (Hunnicutt, Mike kick), 3-67 0:54
- 3rd 10:05 OU Hunnicutt, Mike 38 yd field goal, 13-54 4:55
- 4th 10:32 OU Green, Brannon 18 yd pass from Jones, Landry (Hunnicutt, Mike kick), 7-41 3:01 02:55 OU Williams, Damien 65 yd run (Hunnicutt, Mike kick), 2-69 0:59

	OU	UTEP
FIRST DOWNS	19	13
RUSHES-YARDS (NET)	37-205	36-207
PASSING YDS (NET)	222	48
Passes Att-Comp-Int	36-21-0	26-7-0
TOTAL OFFENSE PLAYS-YARDS	73-427	62-255
Fumble Returns-Yards	0-0	0-0
Punt Returns-Yards	3-30-0	5-91-1
Kickoff Returns-Yards	0-0-0	4-66-0
Interception Returns-Yards	0-0	0-0
Punts (Number-Avg)	8-40.6	8-45.9
Fumbles-Lost	3-0	2-0
Penalties-Yards	7-55	6-53
Possession Time	31:37	28:23
Third-Down Conversions	5 of 16	3 of 16
Fourth-Down Conversions	1 of 1	0 of 2
Red-Zone Scores-Chances	1-1	0-1
Sacks By: Number-Yards	2-5	3-19

RUSHING: OU-Williams, Damien 10-103, 1; Whaley, Dominique 11-54; Bell, Blake 4-26; Clay, Brennan 6-26; Stills, Kenny 1-9; Millard, Trey 2-6; Jones, Landry 3-(-19). UTEP-Jeffery, Nathan 21-177; Williams, Xay 5-16; Meger, Carson 1-10; Dowell, LaQuintus 3-7; Thomas, Drew 1-3: Golden, Autrey 1-3; Leslie, Jordan 1-(-4); Lamaison. Nick 3-(-5)

PASSING: OU-Jones, Landry 21-36-0-222, 2. UTEP-Lamaison, Nick 6-23-0-39; Meger, Carson 1-3-0-9.

RECEIVING: OU - Stills, Kenny 6-121, 1; Brown, Justin 4-32; Metoyer, Trey 4-21; Whaley, Dominique 3-1; Millard, Trey 2-19; Green, Brannon 1-18, 1; Clay, Brennan 1-10. UTEP-Perry, Kevin 1-13; Tomlinson, Eric 1-11; Trail, Malcolm 1-9; Wenrick, Craig 1-7; Leslie, Jordan 1-6; Hamilton, Ian 1-4; Jeffery, Nathan 1-(-2).

INTERCEPTIONS: OU-None. UTEP-None.

FUMBLES: OU-Metoyer, Trey 1-0; Whaley, Dominique 1-0; Brown, Justin 1-0. UTEP-Williams, Xay 1-0; Edwards, Michael 1-0.

SACKS (UA-A): 0U-McFarland, Jamarkus 1-0; Ndulue, Chuka 0-1; Favors, Rashod 0-1. UTEP-Germard, Reed 1-0; Little, DeAndre 1-0; Bagley, Marcus 0-1; Robertson, Roy 0-1.

TACKLES (UA-A): OU-Jefferson, Tony 3-7; Harris, Javon 4-4; Ndulue, Chuka 2-5; Wort, Tom 1-6; Washington, R.J. 2-4; Colvin, Aaron 1-5; McFarland, Jamarkus 0-5; Favors, Rashod 0-4; Nelson, Corey 0-4; Bird, Jaydan 0-3; Lynn, Gabe 1-2; Hurst, Demontre 1-2; King, David 0-3; Wilson, Julian 1-1; Millard, Trey 0-2; Hunnicutt, Mike 1-0; Everett, Kass 1-0; Way, Tress 1-0; Ibiloye, Joseph 0-1; Harris, Lamar 1-0. UTEP - Fely, Josh 0-12; Grayson, DeShawn 3-6; Bagley, Marcus 1-7; Alexius, Aubrey 3-4; Ropati, A.J. 0-6; Thomas, Drew 2-3; Spencer, Richard 2-3; Sharp, Gage 1-4; Reed, Germard 1-4; Little, DeAndre 1-3; Puente, Anthony 0-4; Morgan, Derrick 1-2; Woodard, Darren 1-2; Mark, Terr'l 0-3; Davidson, James 0-3; Watkins, Greg 1-1; Cordova, Justin 0-2; Robertson, Roy 0-2; Munoz, Ruben 0-2; James, Adrian 1-0; Campbell, Ian 0-1; Miller, Horace 0-1; Jeffery, Nathan 0-1; Huhn, Shane 0-1; Miller, Wesley 0-1.

OU FBS RANKS DURING THE STOOPS ERA

(among teams in FBS since 1999; through games as of 9/1/12)

Rank	Category	Total
No. 1	Turnovers Forced	394
No. 1	3rd-Down Defense	30.6 %
T-No. 1	3rd-Down Conversions	1,124
No. 2	Interceptions	233
No. 2	Touchdowns Scored	821
No. 2	Total Points Scored	6,372
No. 2	Points Per Game	37.3
T-No. 2	Safeties Recorded	16
No. 3	Turnover Differential	+97
No. 3	Opponent Pass Yards Per Attempt	6.01
No. 4	Pass Rating	142.8
No. 4	Total Net Yards	75,589
No. 4	Pass Completions	3,819
No. 4	Pass Attempts	6,131
No. 4	Pass Yards	46,915
No. 4	TD Passes	400
No. 4	Yards From Scrimmage	74,607
No. 4	First Downs	3,911
No. 5	Return/Defense Touchdowns	66
No. 5	Completion Percentage	62.3 %
No. 5	Opponent Pass Rating	106.1
No. 5	Rushing Touchdowns Allowed	149
T-No. 5	Sacks	442

Career Games/Starts					
Player	GP/GS	Player	GP/GS		
QB Landry Jones	41/38	LB Caleb Gastelum	14/0		
DB Demontre Hurst	41/28	DB Lamar Harris	14/0		
P Tress Way	41/0	DB Jesse Paulsen	14/0		
LB Joseph Ibiloye	40/7	K Mike Hunnicutt	13/0		
LB Jaydan Bird	40/0	DB Julian Wilson	12/0		
OL Tyler Evans	39/28	LB Aaron Franklin	11/0		
WR Justin Brown	38/31	OL Adam Shead	10/6		
DT Jamarkus McFarland	35/11	OL Daryl Williams	10/2		
DB Javon Harris	32/9	QB Drew Allen	10/0		
DE David King	31/9	FB Aaron Ripkowski	10/0		
LB Daniel Franklin	30/0	DB Joe Powell	9/0		
OL Gabe Ikard	28/26	RB Dominique Whaley	8/5		
DB Tony Jefferson	28/22	DE Chuka Ndulue	8/1		
DT Stacy McGee	28/15	QB Blake Bell	8/0		
LB Corey Nelson	28/12	DB Quentin Hayes	8/0		
FB Trey Millard	28/6	OL Tyrus Thompson	6/0		
DE R.J. Washington	28/1	TE Geneo Grissom	5/0		
K Patrick O'Hara	28/0	DT Torrea Peterson	5/0		
DB Aaron Colvin	27/14	WR Derrick Bradley	2/0		
WR Kenny Stills	26/26	DE Rashod Favors	2/0		
OL Austin Woods	26/0	OL Nila Kasitati	2/0		
LB Tom Wort	25/22	WR Trey Metoyer	1/1		
DB Trey Franks	25/6	DT Marquis Anderson	1/0		
DT Casey Walker	22/12	DB Kass Everett	1/0		
RB Roy Finch	22/8	TE Brannon Green	1/0		
OL Bronson Irwin	22/1	TE Tyler McNamara	1/0		
OL Lane Johnson	21/13	WR Durron Neal	1/0		
RB Brennan Clay	21/4	WR Sterling Shepard	1/0		
WR Jaz Reynolds	19/6	LB Eric Striker	1/0		
DB Gabe Lynn	19/2	RB Damien Williams	1/0		
FB Marshall Musil	19/0				

Team Notes 6



SOONERS IN SI

For the 32nd time, *Sports Illustrated* featured the Sooners by putting senior QB Landry Jones on one of five regional covers for its college football preview issue. The magazine tabbed Jones as one of its Heisman hopefuls in the issue.

SI also named junior offensive lineman Gabe Ikard and junior defensive back Tony Jefferson to its preseason second-team All-America squad.

Ikard was named to the Outland Trophy watch list earlier this year. Playing at left guard and center, Ikard earned third team All-America accolades from the Associated Press and Yahoo! in addition to receiving first-team All-Big 12 honors and second-team Academic All-America recognition.

Jefferson, who has also been named to the Bednarik, Camp, Nagurski and Thorpe watch lists, led the Sooners with four interceptions and was third on the squad with 74 tackles in 2011 to earn honorable mention All-Big 12.

WATCH THESE GUYS

Sooners on preseason award watch lists ...

AFCA Good Works	Jones
Bednarik Award	Hurst, Jefferson
Biletnikoff Award	Stills
Butkus Award	Wort
Camp Award	Jefferson, Jones, Stills
Groza Award	Hunnicutt
Hendricks Award	Washington
Lombardi Award	Habern, Ikard, Nelson
Manning Award	Jones
Maxwell Award	Jones, Stills, Whaley
Nagurski Award	Hurst, Jefferson, Wort
O'Brien Award	Jones
Outland Trophy	Habern, Ikard
Rimington Trophy	Habern
Thorpe Award	Jefferson

FAMU Scouting Report

- Since 1996, Florida A&M is 0-13 against FBS opponents.
- The Rattlers have been outscored by FBS teams 649-115 in those 13 matchups, an average score of 49.9-8.8.
- FAMU last played an FBS foe last season at South Florida (9/17/2011), losing 70-17.
- Florida A&M has not played a Big 12 team since at least the 1996 season.

Welcome to the Show

Three Sooners made their first career starts in the opener at UTEP (9/1): sophomore defensive end Chuka Ndulue, junior right guard Bronson Irwin and freshman wide receiver Troy Metoyer. Justin Brown made his first start with the Sooners after starting 30 games in three seasons at Penn State.

Eight other players made their OU debuts: junior defensive back Kass Everett, junior tight end Brannon Green, freshman tight end Taylor McNamara, freshman wide receiver Troy Metoyer, freshman wide receiver Durron Neal, freshman wide receiver Sterling Shepard, freshman linebacker Eric Striker and junior running back Damien Williams.

Conference Domination

- The Sooners were picked to finish first in the Big
 12 preseason media poll.
- Oklahoma has won seven Big 12 Conference titles (2000, 02, 04, 06, 07, 08, 10), twice as many as the next closest program in the league.
- Since 2000, Oklahoma is 79-18 (.814) in Big 12 play, the best mark in the conference. Texas is next with a 74-23 (.763) record.
- Among BCS-automatic qualifier conference teams, Oklahoma has the best conference winning percentage, with the next-best records at USC of the Pac-12, which has a 65-20 (.765) conference record since 2000 and Virginia Tech of the ACC (70-22, .761).

Preseason Rankings

- Oklahoma entered the first week of the season ranked No. 4 (USA Today and AP).
- Since 2000, OU has been ranked in the preseason polls all 13 seasons.
- The following is where OU has been ranked in the preseason and how the team finished in each of the past five seasons:

Year	Start	Finish
2011	1	16
2010	7	6
2009	3	26
2008	4	5
2007	8	8

• Of the Sooners' 12 opponents this season, seven are ranked in the AP preseason poll. West Virginia (No. 11) is the highest-ranked foe, followed by Texas (15), Oklahoma State (19), TCU (20) and Kansas State (22). Notre Dame and Baylor are each receiving votes.

2012 Team Captains

This season's team captains are OL Gabe Ikard (Jr.), QB Landry Jones (Sr.), DE David King (Sr.), FB Trey Millard (Jr.) and P Tress Way (Sr.).

Oklahoma Coaching Staff

- In Bob Stoops' 13 seasons at OU, six of his assistant coaches have gone on to become head coaches at other FBS programs.
- Four former Stoops' assistants are now head coaches: Mike Leach (Washington State), Bo Pelini (Nebraska), Kevin Sumlin (Texas A&M) and Kevin Wilson (Indiana).
- This season, Mike Stoops returns to Oklahoma as the defensive coordinator, while Tim Kish joins the program as assistant defensive coordinator.
- Three current assistants played for Oklahoma, including Jackie Shipp (1980-83), Cale Gundy (1990-93) and Josh Heupel (1999-00).
- OU's coaches have a cumulative 63 years on the sidelines in Norman and 192 years experience total.

Bob Stoops (f)	Head Coach
Mike Stoops (f)	.Assoc. HC/Def. Coord./DB
Bobby Jack Wright (f)	Asst. HC/ST Coord./DE
Jay Norvell (pb)	Co-Off. Coord./WR
Josh Heupel (pb)	Co-Off. Coord./QB
Cale Gundy (f)	Recruit. Coord./RB
Tim Kish (f)	Asst. Def. Coord./LB
Jackie Shipp (f)	Defensive Line
James Patton (f)	Centers/Offensive Guards
Bruce Kittle (f)	Tackles/Tight Ends
(f) - on field, (pb) - in pressbox	

GAYLORD FAMILY – OKLAHOMA MEMORIAL STADIUM

Field Name	Owen Field
Field	Natural Grass
Official Capacity	82,112
Capacity Rank (nation)	15th
Capacity Rank (Big 12)	2nd
First Year	1923
OU's Record at Stadium	360-79-15 (.809)
Record Under Stoops	77-3 (.962)
Most Consecutive Wins	39 (2005-11)
Sellout Streak	80 (1999-pres.)

MARGIN OF VICTORY AT HOME

	01 1161	J 1 1 1 1 1 1 1 1 1 1 1 1 1 1 1 1 1 1 1	, , , , , , , , , , , , , , , , , , ,
Year	0U	Opp.	Margin
2011	42.0	.20.0	.+22.0
2010	40.8	.13.7	.+27.1
2009	46.0	.7.8	.+38.2
2008	52.7	.19.7	.+33.0
2007	52.9	.13.0	.+39.9
2006	35.3	.12.2	.+23.1
2005	. 33.2	.21.2	.+12.0
2004	38.8	.11.7	.+27.1
2003	50.3	.11.4	.+38.9
2002	45.3	.11.7	.+33.6
2001	35.9	.16.7	.+19.2
2000	39.0	.13.0	.+26.0
1999	44.4	.4.6	.+39.8

19 STRAIGHT WINS OVER RANKED OPPONENTS AT HOME

Oklahoma has won 13 straight games against ranked teams at home, a streak that began in head coach Bob Stoops' first season. OU has outscored its opponents by an average score of 43-14 in those games.

9/11/10	#17 Florida State	47-17
11/28/09	#11 Oklahoma State	27-0
11/22/08	#2 Texas Tech	65-21
10/18/08	#16 Kansas	45-31
9/27/08	#24 TCU	35-10
10/13/07	#11 Missouri	41-31
11/1/03	#14 Oklahoma State	52-9
10/18/03	#24 Missouri	34-13
11/23/02	#24 Texas Tech	60-15
11/2/02	#13 Colorado	27-11
10/19/02	#9 Iowa State	49-3
10/28/00	#1 Nebraska	31-14
10/23/99	#13 Texas A&M	51-6

TOP TEN CROWDS

Attn.	Opponent (Result)	Date
85,709	Texas A&M (W, 41-25)	11/5/11
85.646	Texas Tech (W, 65-21)	11/24/08
85,630	Florida State (W, 47-17)	9/11/10
85,606	Oklahoma State (W, 27-0)	11/28/09
85,547	Missouri (W, 38-28)	9/24/11
85,357	Miami (W, 51-13)	9/8/07
85,313	Texas Tech (W, 34-24)	11/4/06
85,241	Kansas (W, 45-31)	10/18/08
85,238	Oklahoma State (W, 49-17).	11/24/07
85,212	Nebraska (W, 62-28)	11/1/08

GAYLORD FAMILY — OKLAHOMA MEMORIAL STADIUM

Home Dominance Under StoopsRecords

- The Sooners are 77-3 on Owen Field under Stoops.
- OU is 66-3 when ranked and 11-0 when unranked at home.
- Oklahoma is 33-1 in non-conference games at home under Stoops and 44-2 in Big 12 games.
- OU is 46-0 under Stoops when scoring 40 points or more at home and 35-0 at home when allowing 10 points or fewer.

Streaks

- OU has not lost to a ranked team at home since Stoops became head coach in 1999.
- Oklahoma has wins over top 10 teams including No. 1 Nebraska (2000), No. 2 Texas Tech (2008) and No. 9 Iowa State (2002) during that time.
- From 2005-11, Oklahoma won 39 straight home games, a stadium record.
- The streak was the fifth-longest home win streak in the modern football era. OU has been sold out at home for every game of the Stooops era, a school-record of 80 consecutive games.
- Under Stoops, OU won its first 17 home games stretching almost over his first three seasons from 1999-01.
- The Sooners also had a 19-game streak under Stoops from 2002-04.

Margin of Victory

- The Sooners have posted 10 shutouts against incoming opponents, including three against Big 12 foes.
- Oklahoma's biggest wins are a 77-0 defeat of Texas A&M (11/8/03) and a 68-0 win over UTEP (9/14/02)
- OU's average margin of victory at home has been 22 points or higher each of the past six seasons and 11 of 13 seasons under Stoops.
- OU's three losses at home in the last 13 seasons have come by a combined 13 points.
- Only one game has gone into overtime, a 37-30 OU win vs. Baylor (10/22/05).

Attendance Lately

- In 2011, Oklahoma ranked No. 13 nationally in average attendance at 85,161.
- OU's average attendance last season was 103.7% of Memorial Stadium's official capacity.
- Only Oregon, TCU, Nebraska and Texas A&M had higher percentages over capacity.
- In 2011, OU's win over Texas A&M drew the highest attendance in stadium history at 85,709.

Record-Setting Attendance

- Oklahoma has drawn 6,112,172 fans for Bob Stoops' 80 home games (started in 1999) and all have been sold out.
- The current string of sellouts is the longest in school history, eclipsing a mark of 69 from 1971-84.
- In 2011, Oklahoma fans set a record for average season attendance at 85,161.
- OU has exceeded the seating capacity of 82,112 at Gaylord Family — Oklahoma Memorial Stadium in 48 straight games.
- The top nine seasons for home attendance at Oklahoma have been during Stoops' tenure as head coach.
- Of the top 10 crowds at Gaylord Family –
 Oklahoma Memorial Stadium, all have come in
 the past six years.

Home Winning Percentage


Since the start of the 2006 season, Oklahoma ranks second nationally in home winning percentage at .973, holding a record of 36-1 over that span.

	Team	Record	Win %
1.	Boise State	37-1	.974
2.	OKLAHOMA	36-1	.973
3.	Wisconsin	40-3	.930
4.	TCU	33-3	.917
5.	BYU	34-4	.895



Record Watch 8

	coru watch			
0 U	OU CAREER RECORD WATCH			
Rec	eptions			
1.	Ryan Broyles	2008-11	349	
8.	Malcolm Kelly	2005-07	144	
9.	Curtis Fagan	1999-02	135	
	KENNY STILLS	2010-pres.	128	
		•		
Rec	eiving Yards			
1.	Ryan Broyles	2008-11	4,586	
4.	Malcolm Kelly	2005-07	2,285	
5.	Antwone Savage	1999-02	2,009	
6.	Eddie Hinton	1966-68	1,894	
7.	Corey Warren	1990-93	1,785	
8.	KENNY STILLS	2010-pres.	1,756	
_				
	chdown Reception			
1.	Ryan Broyles	2008-11	45	
5.	Juaquin Iglesias	2005-08	19	
6.	Manuel Johnson	2005-08	17	
_	Travis Wilson	2002-05	17	
8.	Trent Smith	1999-02	16	
9.	Keith Jackson	1984-87	15	
10.		2001-04	14	
	KENNY STILLS	2010-pres.	14	
Net	Punting Average			
1.	TRESS WAY	2009-pres.	44.0	
2.	Jeff Ferguson	1998-01	42.5	
	J			
Sac	ks by a Linebackeı	r		
1.	Rocky Calmus	1998-01	14.0	
5.	Rufus Alexander	2002-06	10.5	
6.	5 players	multiple	7.0	
11.		2006-09	6.0	
	TOM WORT	2010-pres.	6.0	
13.	COREY NELSON	2010-pres.	5.5	
D-	a Daffa ati			
Pas 1.	s Deflections	2000 02	rr	
1. 4.	Derrick Strait Darrius Johnson	2000-03	55	
•••	Brandon Everage	1992-95 2000-03	30	
5.	brandon Everage	2000-03	28	



1998-01

1990-92

6.

Rocky Calmus

7. Darnell Walker

Climbing the NCAA Career Records

Going into his senior season, Landry Jones is already ranked in the top-20 on multiple NCAA career lists and could move up the ranks quickly:

Passing Yards

14.	LANDRY IONES OKLAHOMA	2009-nres	12 601
13.	Luke McCown, Louisiana Tech	2000-03	12,666
12.	Ryan Lindley, San Diego St.	2008-11	12,690
11.	Tim Rattay, Louisiana Tech	1997-99	12,746
10.	Dan LeFevour, Central Mich.	2006-09	12,905
9.	Kevin Kolb, Houston	2003-06	12,964
8.	Colt McCoy, Texas	2006-09	13,253
1.	Case Keenum, Houston	2007-11	19,217

Passing Yards Per Game

14.	LANDINI JONES, OREALIOMA	zoos-pies.	307.3
12	LANDRY JONES, OKLAHOMA	2009-nras	307.3
11.	Brandon Weeden, Okla. St.	2008-11	308.7
10.	Doug Gaynor, Long Beach St.	1984-85	308.8
9.	Mike Perez, San Jose State	1986-87	309.7
8.	Chris Vargas, Nevada	1992-93	318.0
7.	Timmy Chang, Hawaii	2000-04	322.1
1.	Tim Rattay, Louisiana Tech	1997-99	386.2

Touchdown Passes

	LANDRY JONES, OKLAHOMA		95
	Brady Quinn, Notre Dame	2003-06	95
	Philip Rivers, N.C. State	2000-03	95
18.	Kliff Kingsbury, Texas Tech	1999-02	95
17.	Trevor Vittatoe, UTEP	2007-10	97
	Tim Hiller, Western Michigan	2005-09	99
	Chase Clement, Rice	2005-08	99
14.	Matt Leinart, USC	2002-05	99
13.	Chad Pennington, Marshall	1997-99	100
12.	Chase Daniel, Missouri	2005-08	101
11.	Dan LeFevour, Central Mich.	2006-09	102
10.	Russell Wilson, NC St./Wisc.	2008-11	109
1.	Case Keenum, Houston	2007-11	155

Total Offense

26

25

1.	Case Keenum, Houston	2007-11	20,114
14.	Brad Smith, Missouri	2002-05	13,088
15.	Luke McCown, Louisiana Tech	2000-03	12,731
16.	Robert Griffin III, Baylor	2008-11	12,620
17.	Tim Rattay, Louisiana Tech	1997-99	12,618
18.	Ryan Lindley, San Diego St.	2008-11	12,415
19.	LANDRY JONES, OKLAHOMA	2009-pres.	12,317

Total Offense Per Game

16	LANDRY IONES OKLAHOMA	2009-nres	300 4
15.	Brandon Weeden, Okla. St.	2008-11	303.7
14.	Doug Gaynor, Long Beach St.	1984-85	305.0
13.	Josh Wallwork, Wyoming	1995-96	307.0
12.	Robert Griffin III, Baylor	2008-11	307.8
1.	Colt Brennan, Hawaii	2005-07	387.9

This Record's Already Taken

After three years, Jones holds multiple OU records and will look to add to his total this year.

areer

Passing Yards, Passing Attempts, Passing Completions, 300-Yard Games, 400-Yard Games, Touchdown Passes, Total Offense, Starts

Season

Passing Attempts, Pass Completions, 400-Yard Games



OKLAHOMA CAREER RECORDS

Wins by a Quarterback

1.	Steve Davis	1973-75	32		
2.	Jamelle Holieway	1985-88	30		
	LANDRY JONES	2009-pres.	30		
Pas	ssing Yards				
1.	LANDRY JONES	2009-pres.	12,601		
2.	Sam Bradford	2007-09	8,403		
Tou	ıchdown Passes				
1.	LANDRY JONES	2009-pres.	95		
2.	Sam Bradford	2007-09	88		
Pas	Pass Completions				
1.	LANDRY JONES	2009-pres.	1,042		
2.	Josh Heupel	1999-00	654		
Pas	ss Attempts				
1.	LANDRY JONES	2009-pres.	1,664		
2.	Josh Heupel	1999-00	1,025		
Pas	ss Completion Perc	entage			
1.	Sam Bradford	2007-09	.676		
2.	Josh Heupel	1999-00	.638		
3.	Jason White	1999-04	.633		
4.	LANDRY JONES	2009-pres.	.626		

Offensive Notes

OKLAHOMA'S RECORD	•••	
	2012	Stoops
August	0-0	4-0
September	1-0	39-5
October .	0-0	43-11
November	0-0	40-10
December	0-0	10-3
January	0-0	4-5
Total	1-0	140-34
In Conference		
at home	0-0	44-2
on the road	0-0	31-14
neutral (includes Big 12 Champ.)	0-0	16-6
Total	0-0	91-22
In Non-Conference		
at home	0-0	33-1
on the road	1-0	9-4
neutral (includes bowls)	0-0	7-7
Total	1-0	49-12
Versus Ranked Opponents		
at home	0-0	13-0
on the road	0-0	12-7
neutral (inc ludes postseason)	0-0	19-12
Total	0-0	44-19
In Games		
decided by 7 pts or less	0-0	22-17
decided by 3 pts or less	0-0	9-10
decided by 14 points or more	1-0	103-10
decided by 28 points or more	0-0	63-3
When Scoring		
less than 20 points	0-0	9-15
20+ points	1-0	131-19
40+ points	0-0	70-1
50+ points	0-0	37-0
60+ points	0-0	16-0
When Allowing		
10 or fewer points	1-0	56-1
24 or fewer points	0-0	115-20
25+ points	0-0	23-23
With		
less than 300 yards	0-0	10-8
400+ yards total offense	1-0	94-10
500+ yards total offense	0-0	51-2
600+ yards total offense	0-0	15-1
less than 100 yards rush	0-0	25-16
100+ yards rushing	1-0	115-18
150+ yards rushing	1-0	81-8
200+ yards rushing	1-0	52-1
250+ yards rushing	0-0	23-0
100-yard rusher	1-0	67-6
less than 200 yards pass	0-0	32-9
300+ yards passing	0-0	59-11
350+ yards passing	0-0	35-5
400+ yards passing	0-0	15-2
450+ yards passing	0-0	4-0
300-yard passer	0-0	52-8
400-yard passer	0-0	11-2
no turnovers	1-0	33-2
When Allowing		
less than 200 total yards	0-0	25-1
less than 300 total yards	1-0	84-4
less than 400 total yards	1-0	122-16
400+ yards total offense	0-0	18-18
less than 100 yards rush	0-0	79-5
100+ yards rush	1-0	61-29
less than 100 yards pass	1-0	26-1
less than 200 yards pass	1-0	79-6
less than 300 yards pass	1-0	128-22
300+ yards pass	0-0	12-12
500 i juius puss	0 0	12 12

About the Offense

- Under Bob Stoops, OU has produced career leaders in passing, receiving, total offense and all-purpose yards, four top 10 career rushers and season record holders in rushing, passing, total offense and receiving yards.
- Stoops-led Sooner teams have set 66 offensive school records.
- OU has scored in 176 consecutive games since 11/7/98.
- Since Stoops' arrival, OU has scored 6,372 points

 an average of 492 points per season and 37 per game.
- Oklahoma is the highest scoring college program in history. In 1,183 games, the Sooners have scored 31,975 points. Michigan is next at 30,813 points in 1,246 games.

Oklahoma O

 Oklahoma has racked up 300 yards or more of total offense in 36 straight regular season contests dating back to early 2009. In a 58-17 win at No. 10 Kansas State (10/29/2011), OU totaled 690 yards, the eighth-most in team history and the highest total during that span.

Wide Open

 Junior wide receiver Kenny Stills had a dazzling season debut, catching six passes for 121 yards and one touchdown. His 121 receiving yards rank second in the Big 12, and It was the fourth 100yard game of his career, tying for fifth all-time at OU with Eddie Hinton.

	Player	Years	100-yard Games
1.	Ryan Broyles	2008-11	23
2.	Mark Clayton	2001-04	15
3.	Malcolm Kelly	2005-07	9
4.	Juaquin Iglesias	2005-08	7
5.	Eddie Hinton	1966-68	4
	Kenny Stills	2010-Pres.	4

- Stills' 68-yard touchdown reception in the first quarter was the longest reception of his career, surpassing the 58-yarder he had vs. Texas Tech (11/13/2010). It was also the longest play from scrimmage by Oklahoma since Jones hit Cameron Kenney for an 86-yard touchdown at Oklahoma State (11/27/2010).
- Stills finished the first half with four catches for 104 yards, becoming the first OU player with 100 yards in a first half since Ryan Broyles had 10 catches for 105 yards at Kansas State (10/29/2011). Stills' previous high for one half was 94 yards in the second half last season at Texas Tech (10/22/2011).

Among active players in the NCAA, Stills ranks No.
 7 in receiving yards per game (67.5), tied for No.
 13 in TD receptions (14), No. 15 in receiving yards (1,756) and No. 17 in receptions (128).

Williams Wows in OU Debut

- A transfer from Arizona Western, junior running back Damien Williams made his presence felt in his OU debut.
- Williams finished with 10 carries for 103 yards to become the first 0U player to rush for 100 yards or more since Dominique Whaley had 165 at Kansas (10/15/2011).
- It was the eighth time that a Sooner has rushed for more than 100 yards in their OU career debut. Whaley was the last player to do it when he ran for 131 yards and 4 TDs on 18 carries vs. Tulsa (9/3/2011).
- In addition, Williams scored on a 65-yard run in the fourth quarter, the longest TD run by a Sooner since DeMarco Murray scored from 65 yards out vs. Texas (11/6/2007) and the longest run of any kind by an OU player since Murray had a 70-yard run at Texas A&M (11/8/2008).

Dynamic Duo

- With Kenny Stills recording 121 receiving yards and Damien Williams rushing for 104 yards at UTEP (9/1), it marked the the 27th time during the Bob Stoops era that OU had a 100-yard rusher & a 100yard receiver in the same game.
- The last time it happened came last season when Dominique Whaley rushed for 165 yards and Ryan Broyles tallied 217 receiving yards at Kansas (10/15/2011).

Green Finds the End Zone

 Junior tight end Brannon Green, who transerred to OU from Fort Scott CC, recorded the first catch and touchdown reception of his career when he caught an 18-yard pass from Landry Jones in the fourth quarter at UTEP (9/1).

Pass It Around

 The Sooners had the No. 5 passing offense last season, giving OU its fourth-straight year in the top 11 in that category. OU has finished No. 3 twice (2008, 2010) and No. 11 (2009) recently. Defensive Notes 10

STOOPS' ERA DEFENSIVE TDs

30	11
ZU	

Jamell Fleming	. 56-yd FR vs. Texas
David King	. 19-yd FR vs. Texas
Demontre Hurst	
Tom Wort22	-yd FR vs. Ball State

2010

Tony Jefferson	22-yd INT vs. Connecticut
Jamell Fleming	. 55-yard INT vs. Connecticut
Ronnell Lewis	12-yard INT at Baylor

2009

Brian Jackson	52-yard FR vs. Texas A&M
Dominique Franks	85-yard INT at Kansas
Frank Alexander	. FR in end zone vs. Idaho State

2008

Dominque Franks	39-yard FR at Texas A&M
Domingue Franks	18-yard INT vs. Nebraska

2007

Lendy Holmes	63-yard INT vs. Texas Tech
Curtis Lofton	12-yard FR vs. Missouri
Curtis Lofton	. 45-yard INT vs. Utah State
Reggie Smith	61-yard FR vs. Miami
Nic Harris	24-yard INT vs. North Texas

2006

Marcus Walker	33-yd. INT vs. Boise State
Reggie Smith	42-yd. INT vs. Baylor
Zach Latimer 22	-yd. INT vs. Middle Tennessee St.

2005

Chijioke Onyenegecha	Neb.
D.J. Wolfe	65-yd. INT vs. Kansas
Clint Ingram	48-yd. INT vs. Tulsa

2004

Lance Mitchell	 28-yd	. FR vs.	Kansas

2003

Eric Bassey	34-yd. INT vs. UCLA
Jonathan Jackson	21-yd. INT vs. Texas
Derrick Strait	. 17-yd. FR vs. Texas A&M

2002

Eric Bassey	45-yd. FR vs. Alabama
Antonio Perkins	50-yd. INT vs. UTEP
Michael Hawkins	45-yd. INT vs. UTEP
Derrick Strait	75-yd. INT vs. Baylor

2001

Rocky Calmus	14-yd. FR vs. North Carolina
Derrick Strait	. 47-yd. INT vs. North Carolina
Cory Heinecke	69-yd. FR vs. Air Force
Roy Williams	18-yd. FR vs. Kansas State
Teddy Lehman	2-yd. INT vs. Texas

2000

Roy Williams	35-yd. INT vs. UTEP
Rocky Calmus	41-yd. INT vs. Texas
Derrick Strait	32-yd. INT vs. Nebraska
Torrance Marshall	41-yd. INT vs. Texas A&M
J.T. Thatcher	85-yd. INT vs. Texas Tech

1990

Mike Woods43-yd. INT vs. Oklahoma State

Back to the Future

- OU associate head coach and defensive coordinator Mike Stoops is back on the Sooner coaching staff after previously guiding the OU defense from 1999-03.
- In his first stint in Norman, four of Stoops' five defenses finished No. 7 or better nationally in scoring defense and in the top 10 for total defense.
- From 2000-03, Stoops' defenses also finished in the top 25 in pass defense and rush defense every season and in pass efficiency defense and turnovers forced twice.
- In addition, Stoops is the only coach to have an athlete win both the Nagurski and Thorpe awards in the same season, doing so twice with Roy Williams in 2001 and Derrick Strait in 2003.

About the Defense

- Oklahoma has ranked in the top 16 in the nation in total defense eight of the last 11 years.
- OU has forced at least one turnover in 151 of 174 games over the last 14 seasons - 87% of games played in that span.
- The Sooner defense has at least one interception in 74% of its games (128 of 174) over the last 14 years.
- Oklahoma has 13 shutouts under Bob Stoops.
- Under Stoops, the Oklahoma defense has surrendered an average of just 18 points per game.
- The defense has allowed less than 100 rushing yards per game in five of the last 11 seasons.

Defensive Shutout

- Last week at UTEP (9/1), the OU defense held the UTEP offense scoreless, marking the first time OU kept an opposing offense off the board since a 52-0 win vs. lowa State (10/16/10).
- During Mike Stoops' first tour of duty as OU's defensive coordinator from 1999-03, the Sooners pitched six shutouts.

Date	Opponent	Score
9/11/1999	Indiana State	49-0
11/6/1999	Missouri	37-0
11/3/2001	Tulsa	58-0
8/30/2002	at Tulsa	37-0
9/14/2002	UTEP	68-0
11/8/2003	Texas A&M	77-0

No Passing Zone

- The OU defense held UTEP to just 48 yards passing in the season opener (9/1), the fewest passing yards allowed by the Sooners since Oklahoma State had 47 (11/28/2009).
- The 48 passing yards allowed were the secondfewest in the FBS' opening week and the best for a team facing a fellow FBS opponent.
- Under Bob Stoops, the Sooners are 26-1 when limiting teams to 100 yards passing or less and 10-1 when teams pass for 50 yards or less.

Tops in Tackles

- Multiple Sooners posted career highs in tackles in the season-opening win at UTEP (9/1).
- R.J. Washington set a career high with six tackles, breaking his old mark of two, which he did six times.
- Chuka Ndulue, who earned the first half-sack
 of his career in the first quarter, finished with a
 career-high seven tackles, besting his old mark
 of two which was set last year against Ball State
 (10/1/2011).
- Rashod Favors recorded the first four tackles of his career.

Third-Down Defense

- Under Bob Stoops' tenure, no program has been better at stopping foes on third down than OU, limiting teams to an FBS-best 30.6 percent
- success rate since the start of the 1999 season.
- The Sooners kept that trend going in the season opener at UTEP (9/1), holding the Miners to just 3 conversions in 16 attempts (18.8%).
- The Oklahoma defense posted the No. 5 third down defense in the nation in 2011, allowing just 60 conversions in 196 attempts (30.6%).
- In home games, no team was better in the category than OU's 20.2% mark.
- The Sooners have consistently been at the top of the rankings in third-down defense, ranking No. 11 two seasons ago and No. 3 in 2009.

Defensive TDs at 42 in Stoops Era

- With a school-record three defensive touchdowns against Texas in 2011, Oklahoma now has 42 in Bob Stoops' 13 seasons.
- Thirteen of those touchdowns came via a fumble return.
- The defense has scored at least one touchdown in all of Stoops' first13 seasons, including four in 2011.
- The four defensive scores last season were one shy of the most in Stoops' tenure. OU had five touchdowns on defense in 2007, 2001 and 2000.

SPECIAL TEAMS SCORING PLAYS

During the Stoops era ...

2010

- Fumble on KOR out of end zone at Baylor (safety)
- Corey Nelson blocked punt at Texas A&M (safety)
- Javon Harris blocked punt vs. Colorado (safety)

2009

- R. Broyles 87-yd. PR vs. Oklahoma State (TD)
- C. Whitson 2-yd. run, faked FG (1st dn) at Miami.

2008

• Ryan Broyles 68-yard PR vs. Kansas State (TD)

2007

- DeMarco Murray 91-yard KOR vs. Baylor (TD)
- DeMarco Murray 81-yard KOR vs. Tulsa (TD)

2006

- Juaquin Iglesias 88-yard KOR vs. Baylor (TD)
- · Jason Carter blocked punt vs. Missouri (safety)
- Reggie Smith 61-yard PR vs. Middle Tenn. (TD)

2005

- C. Freeby pitch to G. Hartley for 6-yard rush vs. Nebraska (1D)
- C. Freeby 4-yd pass to R. Dennison FP vs. Kansas (1D)
- Fake punt vs. Texas, J.D. Runnels 6-yard run

2004

- Mark Clayton 50-yard PR vs. Oklahoma State (TD)
- Antonio Perkins 51-yard PR vs. Houston (TD)

2003

- Trey DiCarlo recovered own onside kick at Colo.
- Antonio Perkins 69-yard PR vs. Missouri (TD)
- Mark Bradley 100-yard KOR vs. Iowa State (TD)
- Antonio Perkins three PR for TD (74, 84, 65) vs. UCLA
- Faked PAT vs. Fresno St., Matt McCoy rush, (2 pt.)
- B. Ferguson 22-yard pass to M. Thompson vs. Alabama, 2003 (1D)

2002

- Antonio Perkins 51-yard PR vs. Wash. St. (TD)
- Will Peoples recovered BP vs. Texas Tech (TD)
- Terrance Simms recovered BP vs. Iowa State (TD)
- C. Chester 14-pass fr. H M. McCoy vs. MU, faked FG (TD)
- Antonio Perkins 82-yard PR vs. UTEP (TD)
- Antonio Perkins 91-yard PR vs. Tulsa (TD)

2001

- K Tim Duncan 10-run vs. Texas A&M, faked FG (TD)
- H. Wall 33-pass fr. A. Savage vs. KSU, faked P (TD)
- Antwone Savage 88-yard KOR vs. N. Carolina (TD)

2000

- J.T. Thatcher 60-yard PR vs. Baylor (TD)
- J.T. Thatcher 66-yard PR vs. Arkansas State (TD)

1999

- Brandon Daniels 89-yd. KOR at Notre Dame (TD)
- K T. Duncan 4-pass fr. P. Fletcher vs. Texas, fake FG (TD)
- S. Littrell 41-run on faked punt vs. Texas A&M (1D)
- Jarrail Jackson 70-yard PR vs. Missouri (TD)
- J.T. Thatcher 81-yard PR vs. Oklahoma State (TD)

About the Sooner Special Teams

Oklahoma's special teams under Bob Stoops ...

- There have been 29 special teams touchdowns.
- Those 29 have come via five different kinds of plays -- punt returns, fake field goals, blocked punts, kickoff returns and a fake punt. Special teams also owns four safeties in that span.
- Oklahoma has returned six kickoffs and 14 punts for touchdowns.
- Oklahoma has blocked 28 kicks.

Many Happy Returns

Information on returns during the Stoops era ...

- Kickoff Returns --105 returns of 25 yards or more with eight touchdowns.
- Punt Returns -- 67 returns of 15 or more yards with 16 touchdowns.
- Interception Returns -- 90 returns of 10 or more yards with 24 touchdowns.
- Fumble Returns -- 8 returns of 15 or more yards with 12 touchdowns.

Way Good at Punter

- Tress Way is tied for first among active punters in the NCAA's FBS with 204 career punts and ranks
 No. 2 among with 8,973 total punt yards.
- Way also ranks No. 6 among active punters in the NCAA with a 43.9 yards per punt average.
- His career average currently ranks No. 1 in OU history with a season left to play, just ahead of Jeff Ferguson (1998-01) at 42.5 ypp.
- With three of them against UTEP (9/1), Way has 61 punts of 50+ yards in his career to set the OU program record. Ferguson previously held the record with 52.
- Way's 58.8 average against Oklahoma State on 11/28/09 is the highest in a game in program history.
- In 2011, Way has played a central role in field position with 34 of 63 punts downed inside the 20. Only six of Way's punts resulted in a touchback.
- In 2010, Way had 19 boots of 50+ yards with 18 inside the 20 and an average of 44.0 yards on 73 kicks. His average ranked No. 20 nationally, but he had more attempts than anyone ahead of him on that list.

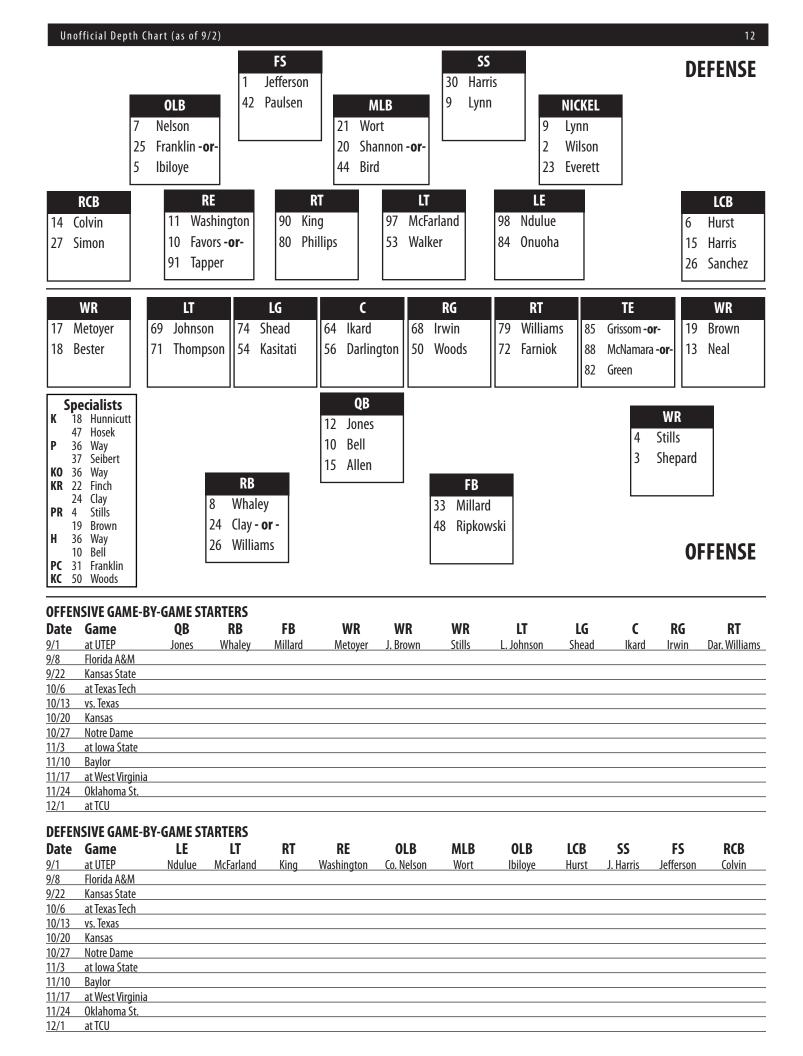
Hunnicutt Through the Uprights

Returning kicker Michael Hunnicutt came into the starting role as a freshman last season. Despite not playing in two games...

- Hunnicutt made 21 field goals, tying the OU single-season record set by Tim Duncan in 2001.
- The total also tied him for the 13th-most conversions in the nation in 2011.
- His 118 total points (21 FG, 55 XP) ranked No. 10 on the OU season scoring list.
- Hunnicutt broke the OU freshman field goal record (16, Trey DiCarlo, 2002) and tied the OU freshman scoring record (Jimmy Stevens, 2008).
- Hunnicutt became the first kicker in OU history to hit four field goals in two different games (Kansas, 10/15/11; lowa State, 11/26/11).
- Among kickers who made 20 or more field goals last season, Hunicutt ranked ranked No. 5 with an 87.5 (21-of-24) conversion percentage.
- Hunnicutt tied with two other kickers for the most field goals made between 20-29 yards with 11.
- He made a 53-yard field goal at Kansas State (10/29/11), which tied for the longest kick under Bob Stoops. Garrett Hartley also hit a 53-yarder vs. Utah State on 9/15/07.

New Returners

- Oklahoma lost one of the the program's all-time best punt returners, Ryan Broyles (2008-11), to the NFL's Detroit Lions. Broyles finished his career No. 3 in OU history with 1,187 punt return yards.
- Senior transfer Justin Brown came to OU after garnering 8.1 yards per punt return at Penn State in 2011, returning 27 punts for 220 yards.
- In the opener at UTEP (9/1), Brown handled the punt return duties as he brought back three punts for 30 yards, including a 26-yard return. For his career, Brown has 368 yards on 52 returns.
- Kenny Stills had 38 yards on eight returns as the only other Sooner with at least one return in 2011.
- Oklahoma returns its top four returners (Franks, Finch, Whaley, Clay) from last season. Those four players combined to average 22.3 yards per return in 2011.
- The Sooners did not get a chance to return a kick at UTEP (9/1) as both of the Miners' kickoffs went for touchbacks.



Position-by-Position Notes

QUARTERBACKS

#12 LANDRY JONES

- Named to Walter Camp, O'Brien, Manning and Maxwell Award watch lists.
- Owns a 30-8 (.789) record as a starter and needs three more wins to surpass Steve Davis (32 wins, 1972-75) as the winningest QB in OU history.
- OU is 23-2 (.920) in games when he throws two or more TDs.
- His 68-yard TD pass to WR Kenny Stills at UTEP (9/1) is longest this season in the Big 12.
- All-time career leader at OU in pass yards (12,601), pass yards per game (307.3), pass attempts (1,664), pass completions (1,042), 300-yard games (21), 400yard games (9), TD passes (95), total offense (12,317), total offense per game (300.4).
- Top 25 in NCAA history in career pass yards, pass yards per game, TD passes, total offense, total offense per game.

#10 BLAKE BELL

- **SO**
- All of his four rushing attempts at UTEP (9/1) resulted in
- Set record last year for most rushing TDs by a freshman quarterback with 13.
- Played in seven games, totaling 171 yards on 44 rush attempts in 2011.
- Scored four rushing TDs at Baylor (11/19/11).

#15 DREW ALLEN

- Saw action in five games in 2011.
- Against Tulsa (9/3/11) had four completions for 24
- Played in 10 career games, totaling 160 yards on 18 for 30 passing.

RUNNING BACKS

#12 DOMINIQUE WHALEY

- Named to Maxwell Award watch list.
- Former walk-on earned a scholarship in 2012 after being a Burlsworth Trophy finalist in 2011.
- Played in six games in 2011 before suffering a broken left ankle on the first play at Kansas State (10/29/11).
- 2011 All Big-12 honorable mention, rushing for teamhigh 627 yards on 113 carries, 9 TDs.

#24 BRENNAN CLAY

- Played in 11 games with six starts in 2011, totaling 274 rushing yards on 75 carries, 104 receiving yards on 18 catches.
- Played in 20 career games with six starts.
- 2011 Academic All-Big 12.

#26 DAMIEN WILLIAMS

- Rushed for a team-high 103 yards on 10 carries in his OU debut, including a 65-yard run for a TD at UTEP (9/1).
- His 103-yard effort was the eighth time a Sooner rushed for more than 100 yards in his career debut and his 65yard TD run was the longest rushing TD by OU since DeMarco Murray had a 65-yard score vs. Texas (11/6/07).
- His 65-vard run at UTEP (9/1) was the longest of any kind by an OU player since Murray had a 70-yard rush vs. Texas A&M (11/8/08).

FULLBACKS

#33 TREY MILLARD

SR

- 2011 All-Big 12 First Team, Academic All-District.
- Rushed 24 times for 169 yards and 2 TDs; added 13 catches for 127 yards, 1 TD.
- Career-long 61-yard TD run at Kansas State (10/29/11).
- Led team with 14 special teams tackles.

#48 AARON RIPKOWSKI

- Played in nine games in 2011.
- Solid rush blocker out of the backfield.

WIDE RECEIVERS

#4 KENNY STILLS

- Had a team-high 121 receiving yards (104 in the first half) on six receptions, including a career-high 68-yard TD catch at UTEP (9/1). The 68-yard reception is longest this season in the Big 12.
- Ranks second in the Big 12 with 121 receiving yards, trailing only Baylor's T. Williams (138).
- Named to Walter Camp, Maxwell, Biletnikoff Award watch lists.
- Ranks No. 5 in the OU career record books with 100-yard receiving games (4), No. 8 in receiving yards (1,756) and No. 10 in receiving TDs (14) and receptions (128).

#19 JUSTIN BROWN

JR

SR

JR

JR

- Had four catches for 32 yards in his OU debut at UTEP (9/1).
- Played in 37 games (30 starts) in three seasons at Penn State, posting 1,047 yards on 73 catches and 3 TDs.
- Totaled 517 yards, 35 receptions, 2 TDs in 2011; added 27 punt returns for 220 yards (8.1 avg.).

#17 TREY METOYER

- Had four catches for 121 vards at UTEP (9/1) in his first career start with OU.
- Five-star recruit by Rivals.com and Scout.com.
- Spent 2011 at Hargrave Military Academy.

#18 LACOLTAN BESTER

- East Mississippi CC transfer.
- Named to the 2011 Mississippi Association of Community and Junior Colleges (MACJC) All-State/ North Division First Team.
- Led team with 76 receptions for 1,042 yards and 17 TDs as a sophomore in 2011.

#13 DURRON NEAL

- Four-star recruit by all major recruiting services.
- Selected to U.S. Army All-American Bowl.
- Led team with 35 receptions for 825 yards and 15 TDs as a high school senior in 2011.

#3 STERLING SHEPARD

- Wears the same jersey number (#3) as his late father, Derrick, who lettered at WR for OU from 1983-86.
- Four-star recruit by all major recruiting services.
- Selected to Under Armour All-American Game.
- Led team with 73 receptions for 1,243 yards and 17 TDs as a high school senior in 2011.

TIGHT ENDS

#82 BRANNON GREEN

- Caught an 18-yard TD pass at UTEP (9/1) for the first reception of his OU career.

#85 GENEO GRISSOM

JR

SO

JR

SR

FR

JR

FR

FR

JR

- Switched to tight end in the spring after playing defensive end last season.
- Played in six games in 2011, totaling five tackles, 1 TFL.

#88 TAYLOR MCNAMARA

FR

SO

- Four-star recruit by ESPN.com, Rivals.com.
- Selected to U.S. Army All-American Bowl.
- Had 33 receptions for 526 yards and seven TDs as a high school senior in 2011.

OFFENSIVE LINE

#64 GABE IKARD

JR

- Versatile lineman started at center at UTEP (9/1).
- 2012 Sports Illustrated Preseason All-American in addition to being named to Outland Trophy, Lombardi Award watch lists.
- 2011 All-Big 12 First Team, Academic All-America Second Team.
- Has started 15 games at left guard in his career (12 in 2010, 6 in 2011) and eight games at center (7 in 2011, 1 in 2012).

#68 BRONSON IRWIN

JR

- Made his first start at right guard at UTEP (9/1)
- Has seen action in 23 career games, including all 13 in 2011 and every game in 2012.

#69 LANE JOHNSON

SR

- Left tackle started in 12 of 13 games at right tackle in 2011 and at UTEP (9/1) this season.
- 2011 Academic All-Big 12 First Team.

#74 ADAM SHEAD

SO

Started at left guard at UTEP (9/1) and has six starts and 11 games played in his career.

#79 DARYL WILLIAMS

SO

- Started at right tackle at UTEP (9/1).
- Played in nine games with one start vs. Tulsa at right tackle as a redshirt freshman in 2011.

#71 TYRUS THOMPSON

SO

Played at UTEP (9/1) and in five games as a redshirt freshman in 2011.

#56 TY DARLINGTON

FR

Backup center was a four-star recruit by all major recruiting services.

#72 DEREK FARNIOK

FR

Backup right tackle redshirted in 2011.

#54 NILA KASITATI

FR

- Played at UTEP (9/1) as backup left guard.
- Returned to action at camp after undergoing a non-lifethreatening heart procedure.

#50 AUSTIN WOODS

JR

- Backup left guard and starting deep snapper.
- Went through chemotheraphy throughout the summer after being diagnosed with Hodgkin's lymphoma in the spring.
- Saw action on the offensive line in four games in 2011.
- 2011 Academic All-Big 12 First Team.

- Attended Fort Scott Community College the last two

Position-by-Position Notes 14

DEFENSIVE ENDS

#98 CHUKA NDULUE

- Made his first career start at UTEP (9/1) at left DE, totaling a career-best seven tackles and 1.0 sack.
- Played in seven games in 2011 as a redshirt freshman.
- Totaled three tackles, including two vs. Ball State (10/1/11).

#11 R.J. WASHINGTON

- · Named to Hendricks Award watch list.
- Made his first career start at right DE at UTEP (9/1), producing a career-high six tackles.
- Played in 27 career games, including all 13 in 2011.

#10 RASHOD FAVORS

- Backup at right end earned the first four tackles and 0.5 sack of his career at UTEP (9/1).
- Played in one game at linebacker vs. Ball State (10/1/11) in 2011.

#84 MIKE ONUOHA

- Backup at left DE.
- Three-star recruit out of Sante Fe HS in Edmond, Okla.

#91 CHARLES TAPPER

- Backup at right DE.
- Three-star recruit out of City College HS in Baltimore.

DEFENSIVE TACKLES

#90 DAVID KING

- Versatile lineman started at right DT at UTEP (9/1) but can also line up at DE.
- Played in 13 games (five starts) in 2011 with 31 tackles, four TFLs, 2.0 sacks.
- Has played in 31 career games with nine starts and 46 total tackles.

#53 CASEY WALKER

 Played in 12 games in 2011, starting eight, totaling 17 tackles, three TFLs, two FFs and a sack.

#97 JAMARKUS MCFARLAND

- Started at left DT at UTEP (9/1), recording five tackles.
- Left DT played in every game in 2011 with seven starts, racking up 20 tackles and 3.5 TFLs.
- Has played in 35 games with 11 starts in his career with 51 tackles, 11 TFLs, 4.5 sacks.

#80 JORDAN PHILLIPS

Backup at right DT after redshirting in 2011.

LINEBACKERS

#7 COREY NELSON

- Named to Lombardi Award watch list.
- Started at outside linebacker at UTEP (9/1).
- 2011 All-Big 12 honorable mention and Academic All-Big 12 had 60 tackles, 8.5 TFLs, 5.5 sacks and six PBUs in 13 games played (11 starts) in 2011.

#21 TOM WORT

- Nagurski Trophy and Butkus Award watch list honoree.
- Started at MLB at UTEP (9/1), posting seven tackles.
- 2011 All-Big 12 honorable mention started in all 12 games he played last season, totaling 71 tackles, 4.5 TFLs, 3.5 sacks, two INTs and one FR.

#44 JAYDAN BIRD

· Contributor at inside linebacker has played in 40 career

games with 32 tackles and 3.5 TFLs.

 Tallied 16 tackles in 2011 with 3.5 TFLs, 1.0 sack and one PBU.

#25 AARON FRANKLIN

SO

SR

SO

FR

FR

SR

SR

SR

FR

JR

SR

- Backup at outside linebacker after playing in 10 games in 2011 as a redshirt freshman.
- Had four tackles on the year, including two vs. lowa State (11/26/11).
- 2011 Academic All-Big 12 First Team.

#5 JOSEPH IBILOYE

- Started at OLB at UTEP (9/1) when the team opened in a three-LB set, totaling one tackle.
- Backup at middle linebacker after redshirting in 2011.

#20 FRANK SHANNON

- Backup at middle linebacker after redshirting in 2011.
- Four-star recruit by Scout.com.

CORNERBACKS

#14 AARON COLVIN

- Started 12 games in 2011, totaling team-high 84 tackles with 4.5 TFLs. six PBUs and two FR.
- Career-high 13 tackles vs. Texas Tech (10/22/11).
- For his career, has 124 tackles, 7.5 TFLs and 10 PBUs in 14 starts and 27 games played.

#6 DEMONTRE HURST

- · Named to Bednarik Award, Nagurski Trophy watch lists.
- Had three tackles and two PBUs at UTEP (9/1).
 2011 All-Big 12 Second Team after starting every game and totaling 55 tackles, 11 PBUs (team high), four TFLs, two FRs, one FR and an INT (returned 55 yards for a TD vs. Texas (10/8/11).

#15 LAMAR HARRIS

- Played at UTEP (9/1) with one solo tackle.
- Has 14 career appearances at linebacker and on special teams.

#26 ZACK SANCHEZ

- Backup at left corner.
- Three-star recruit out of Central HS in Keller, Texas.

#27 GARY SIMON

- Backup at right corner.
- Three-star recruit out of Gibbs HS in St. Petersburg, Fla.

SAFETIES

#30 JAVON HARRIS

- Started at strong safety at UTEP (9/1) with eight tackles and 1 TFL.
- Played in 13 games (eight starts) in 2011, totaling 47 tackles, three INTs, two FFs, two PBUs and a FR.
- Nagurski and Big 12 Defensive Player of the Week after recording two INTs vs. Florida State (9/17/11).

#1 TONY JEFFERSON

- 2012 Sports Illustrated Preseason All-American along with being named to the Bednarik, Nagurski, Thorpe and Walter Camp Award watch lists.
- Started at free safety at UTEP (9/1), totaling a teamhigh 10 tackles and a PBU.
- Tied for No. 5 in the Big 12 in total tackles on the year.

#9 GABE LYNN

- Had 1.5 TFL at UTEP (9/1).
- Played in 10 games with two starts in 2011, totaling 22

- tackles, two TFLs and two PBUs.
- Played in seven games in 2010 with a FR and PBU vs.
 Florida State (9/11/10).

#23 KASS EVERETT

SO

SR

FR

JR

SR

FR

FR

SR

JR

JR

- First-year transfer out of Pierce College (Calif.).
- Played in seven games, totaling 25 tackles, three TFLs and five PBUs.
- First-team Southern California Football Association.

#42 JESSE PAULSEN

SR

- · Backup at free safety.
- Had two tackles in three games in 2011.
- Has played in 13 games in two years at OU after spending one year at New Mexico.

#2 JULIAN WILSON

S0

- Backup at nickelback.
- Played in 11 games in 2011 on special teams.
- Academic All-Big 12 First Team.

SPECIALISTS

#18 MICHAEL HUNNICUTT

SO

- Starting placekicker.
- Tied the OU record for field goals in a season with 21 and tied the school record for points by a freshman (118) last year.
- Ranked No. 5 in the nation with an 87.5 conversion percentage (21-24) among kickers with 20 or more field goal conversions in 2011.

#36 TRESS WAY

SR

- Starting punter and kickoff specialist.
- 46.4-yard avg is No. 2 in the Big 12 this year.
- Had punts of 54, 52 and 50 yards at UTEP (9/1), giving him 61 punts of 50 yards or longer in his career.
- Ranks No. 2 among active punters in the NCAA with 8,973 total punt yards and No. 5 with a 43.9 average.
- Career average currently ranks No. 1 in OU history just ahead of Jeff Ferguson (1998-01) at 42.5 ypp.

#43 PATRICK O'HARA

SR

Served as kickoff specialist at UTEP (9/1).

RETURN MEN

#22 ROY FINCH

JR

JR

SR

• Ranked second on the team in 2011 with 11 kick returns for 223 yards and a 20.3 average.

#24 BRENNAN CLAY

 Ranked first on the team with a 26.5-yard kick return average in 2011, returning two kicks for 53 yards.

#4 KENNY STILLS JR

 Returned eight punts for 38 yards (4.8-yard avg.) in 2011

#19 JUSTIN BROWN

- Went 26 yards on first career punt return at OU, totaling three returns for 30 yards at UTEP (9/1).
- Totaled 49 returns and 338 yards (8.1-yard avg.) in three seasons returning at Penn State.

Numerical Roster 15

1	Jefferson, Tony	5-11	212	DB	JR	Chula Vista, Calif. (Eastlake HS)
2	Wilson, Julian	6-2	191	DB	SO	Moore, Okla. (Southmoore HS)
3	Shepard, Sterling	5-10	188	WR	FR	Oklahoma City, Okla. (Heritage Hall HS)
4	Stills, Kenny	6-1	190	WR	JR	Encinitas, Calif. (La Costa Canyon HS)
5	Ibiloye, Joseph	6-3	218	LB	SR	Garland, Texas (South Garland HS)
6	Hurst, Demontre	5-10	183	DB	SR	Lancaster, Texas (Lancaster HS)
7	Nelson, Corey	6-1	219	LB	JR	Dallas, Texas (Skyline HS)
8	Powell, Joe	6-0	173	DB	JR	Dallas, Texas (Skyline HS)
8	Whaley, Dominique	5-11	204	RB	SR	Lawton, Okla. (Langston)
9	Knight, Trevor	6-1	197	QB	FR	San Antonio, Texas (Reagan HS)
9	Lynn, Gabe	6-0	199	DB	JR	Tulsa, Okla. (Jenks HS)
10	Bell, Blake	6-6	254	QB	SO	Wichita, Kan. (Bishop Carroll HS)
10	Favors, Rashod	6-1	250	DE	SO	Fort Worth, Texas (Dunbar HS)
11	Thompson, Kendal	6-1	184	QB	RS FR	Oklahoma City, Okla. (Southmoore HS)
11	Washington, R.J.	6-3	256	DE	SR	Fort Worth, Texas (Keller Fossil Ridge HS)
12	Jones, Landry	6-4	218	QB	SR	Artesia, N.M. (Artesia HS)
13	Neal, Durron	5-11	201	WR	FR	St. Louis, Mo. (De Smet Jesuit HS)
14	Colvin, Aaron	6-0	181	DB	JR	Owasso, Okla. (Owasso HS)
14	Saunders, Jalen	5-9	160	WR	JR	Elk Grove, Calif. (Fresno State)
15	Allen, Drew	6-5	226	QB	JR	San Antonio, Texas (Alamo Heights HS)
15	Harris, Lamar	6-1	186	DB	SR	Gilmer, Texas (Gilmer HS)
16	Reynolds, Jaz	6-2	198	WR	JR	Houston, Texas (Eisenhower HS)
17	Metoyer, Trey	6-1	190	WR	FR	Whitehouse, Texas (Hargrave Academy)
18	Bester, Lacoltan	6-3	205	WR	JR	Scooba, Miss. (East Mississippi CC)
18	Hunnicutt, Michael	6-0	173	K	SO	Richardson, Texas (Pearce HS)
19	Brown, Justin	6-3	209	WR	SR	Wilmington, Del. (Penn State)
20	Shannon, Frank	6-1	230	LB	RS FR	Dallas, Texas (Skyline HS)
21	Wort, Tom	6-0	237	LB	JR	New Braunfels, Texas (New Braunfels HS)
22	Finch, Roy	5-7	175	RB	JR	Niceville, Fla. (Niceville HS)
22	Johnson, Cortez	6-2	191	DB	SO	New Orleans, La. (Arizona)
23	Everett, Kass	5-10	180	DB	JR	Philadelphia, Pa. (Pierce College)
23	Williams, Danzel	5-8	189	RB	RS FR	Arlington, Texas (James Martin HS)
24	Clay, Brennan	5-11	201	RB	JR	San Diego, Calif. (Scripps Ranch HS)
24	Franks, Trey	5-10	184	DB	JR	Orange, Texas (West Organe-Stark HS)
25	Franklin, Aaron	6-1	212	LB	SO	Marshall, Texas (Marshall HS)
25	Smith, David	5-10	193	RB	FR	Midlothian, III. (Bremen HS)
26	Sanchez, Zack	5-11	170	DB	FR	Keller, Texas (Central HS)
26	Williams, Damien	6-0	208	RB	JR	San Diego, Calif. (Arizona Western)
27	Simon, Gary	6-1	180	DB	FR	St. Petersburg, Fla. (Gibbs HS)
28	Ross, Alex	6-1	204	RB	FR	Jenks, Okla. (Jenks HS)
29	Bothun, Grant	5-11	183	WR	FR	Rowlett, Texas (Rowlett HS)
29	Hayes, Quentin	6-0	181	DB	SO	Lancaster, Texas (Lancaster HS)
30	Harris, Javon	5-11	206	DB	SR	Lawton, Okla. (MacArthur HS)
31	Franklin, Daniel	6-2	224	LB	SR	Mount Airy, Ga. (Habersham Central HS)
32	Musil, Marshall	6-2	241	FB	JR	La Crosse, Kan. (La Crosse HS)
33	Millard, Trey	6-2	256	FB	JR	Columbia, Mo. (Rock Bridge HS)
34	Brooks, Daniel	5-8	163	RB	FR	Port Lavaca, Texas (Calhoun HS)
35	Winters, Julian	5-11	169	RB	SO	Sacramento, Calif. (Christian Brothers HS)
36	Ossom, Joel	5-9	235	FB	SR	Denton, Texas (Ryan HS)
36	Way, Tress	6-1	215	Р	SR	Tulsa, Okla. (Union HS)
37	Seibert, Dylan	6-3	215	P	RS FR	Tulsa, Okla. (Booker T. Washington HS)
38	Steed, Jack	6-5	200	K	FR	Katy, Texas (Cinco Ranch HS)
38	Young, Brandon	5-10	173	DB	S0	Frisco, Texas (Frisco HS)
39	Hodgson, Nick	6-2	189	K	SO	N. Richland Hills, Texas (N. Richland Hills HS)
40	Lindley, P.L.	6-2	240	LB	RS FR	Round Rock, Texas (Stony Point HS)
41	Striker, Eric	6-0	198	LB	FR	Seffner, Fla. (Armwood HS)
42	Paulsen, Jesse	6-0	193	DB	SR	Albuquerque, N.M. (New Mexico)
43	O'Hara, Patrick	6-0	192	K	SR	Topeka, Kan. (Washburn)
44	Bird, Jaydan	6-2	236	LB	SR	Wichita, Kan. (Conway Springs HS)
45	Gastelum, Caleb	6-1	196	LB	S0	Claremore, Okla. (Home School)

46	Doughtie, Eric	6-0	197	DB	FR	Sugarland, Texas (Ft. Bend Christian Acad.)
47	Christensen, Alex	6-3	243	FB	FR	Edmond, Okla. (Deer Creek HS)
47	Hosek, Eric	5-10	150	K	RS FR	Sherman, Texas (Sherman HS)
48	Ripkowski, Aaron	6-1	260	FB	SO	Dayton, Texas (Dayton HS)
49	Driskill, David	6-1	239	DE	SO	Oklahoma City, Okla. (Casady HS)
50	Woods, Austin	6-4	293	0L	JR	Rockwall, Texas (Rockwall-Heath HS)
52	Hughes, John-Philip	6-4	250	0L	RS FR	Tulsa, Okla. (Edison HS)
53	Walker, Casey	6-2	309	DT	SR	Garland, Texas (Garland HS)
54	Kasitati, Nila	6-4	309	0L	RS FR	Euless, Texas (Trinity HS)
56	Darlington, Ty	6-3	266	0L	FR	Apopka, Fla. (Apopka HS)
59	Hughes, Nathan	6-6	248	0L	RS FR	Spring, Texas (Klein Oak HS)
64	Ikard, Gabe	6-3	288	0L	JR	Oklahoma City, Okla. (Bishop McGuinness HS)
67	Hollis, Robert	6-4	333	0L	RS FR	Tulsa, Okla. (Edison HS)
68	Irwin, Bronson	6-5	307	0L	JR	Mustang, Okla. (Mustang HS)
69	Johnson, Lane	6-7	303	0L	SR	Groveton, Texas (Kilgore College)
71	Thompson, Tyrus	6-5	303	0L	SO	Pflugerville, Texas (Pflugerville HS)
72	Farniok, Derek	6-9	319	0L	RS FR	Sioux Falls, S.D. (Washington HS)
74	Shead, Adam	6-4	307	0L	SO	Cedar Hill, Texas (Cedar Hill HS)
75	Evans, Tyler	6-5	315	0L	SR	Strafford, Mo. (Strafford HS)
77	Anderson, Marquis	6-3	265	DT	RS FR	Cibolo, Texas (Byron M. Steele HS)
78	Marrs, Kyle	6-5	320	0L	FR	San Antonio, Texas (Brandeis HS)
79	Williams, Daryl	6-6	299	0L	SO	Lake Dallas, Texas (Lake Dallas HS)
80	Phillips, Jordan	6-6	318	DT	RS FR	Towanda, Kan. (Circle HS)
80	Woods, Derrick	6-1	185	WR	FR	Inglewood, Calif. (Inglewood HS)
81	Grant, Sam	6-7	234	TE	FR	North Royalton, Ohio (St. Edward HS)
82	Green, Brannon	6-2	250	TE	JR	Altamont, Kan. (Fort Scott CC)
84	Caudill, Don	6-1	194	WR	JR	Muldrow, Okla. (Muldrow HS)
84	Onuoha, Mike	6-5	235	DE	FR	Edmond, Okla. (Santa Fe HS)
85	Grissom, Geneo	6-4	247	TE	SO	Hutchinson, Kan. (Hutchinson HS)
86	Kitchens, Brandon	5-11	161	WR	FR	Jenks, Okla. (Jenks HS)
87	Bradley, Derrick	5-8	173	WR	SR	Houston, Texas (Alief Elsik HS)
88	McNamara, Taylor	6-5	238	TE	FR	San Diego, Calif. (Westview HS)
89	Buck, Chase	6-3	231	TE	JR	Edmond, Okla. (Derr Creek HS)
89	Knight, Connor	6-4	212	TE	FR	San Antonio, Texas (Reagan HS)
90	King, David	6-5	286	DE	SR	Houston, Texas (Strake Jesuit Prep)
91	Tapper, Charles	6-4	265	DE	FR	Baltimore, Md. (City College HS)
92	McGee, Stacy	6-4	299	DT	SR	Muskogee, Okla. (Muskogee HS)
93	Wade, Jordan	6-4	290	DT	FR	Round Rock, Texas (Stony Point HS)
94	Peterson, Torrea	6-3	277	DT	SO	San Antonio, Texas (East Central HS)
95	Williams, Damon	6-3	305	DT	SO	Irving, Texas (Nimitz HS)
96	Tate, Mitch	6-4	238	DE	RS FR	Bartlesville, Okla. (Bartlesville HS)
97	McFarland, Jamarkus	6-2	288	DT	SR	Lufkin, Texas (Lufkin HS)
98	Ndulue, Chuka	6-3	256	DE	SO	Dallas, Texas (Dallas Jesuit Prep)
99	Nelson, Chaz	6-2	239	DE	JR	Columbus, Ohio (Garden City CC)

OKLAHOMA COACHING STAFF

Bob Stoops	Head Coach
Mike Stoops	Associate Head Coach/Defensive Coord./DB
Bobby Jack Wright	Assistant Head Coach/Special Teams Coord./DE
Jay Norvell	Co-Offensive Coordinator/WR
Josh Heupel	
Cale Gundy	Recruiting Coordinator/RB
Tim Kish	Assistant Defensive Coordinator/LB
Jackie Shipp	Defensive Line
James Patton	Centers/Offensive Guards
Bruce Kittle	Tackles/Tight Ends

Alphabetical Roster 16

I	77	Anderson, Marquis	6-3	265	DT	RS FR	Cibolo, Texas (Byron M. Steele HS)
ı	15	Allen, Drew	6-5	226	QB	JR	San Antonio, Texas (Alamo Heights HS)
ı	10	Bell, Blake	6-6	254	QB	SO	Wichita, Kan. (Bishop Carroll HS)
ı	18	Bester, Lacoltan	6-3	205	WR	JR	Scooba, Miss. (East Mississippi CC)
ı	44	Bird, Jaydan	6-2	236	LB	SR	Wichita, Kan. (Conway Springs HS)
ı	29	Bothun, Grant	5-11	183	WR	FR	Rowlett, Texas (Rowlett HS)
ı	87	Bradley, Derrick	5-8	173	WR	SR	Houston, Texas (Alief Elsik HS)
ı	34	Brooks, Daniel	5-8	163	RB	FR	Port Lavaca, Texas (Calhoun HS)
ı	19	Brown, Justin	6-3	209	WR	SR	Wilmington, Del. (Penn State)
ı	89	Buck, Chase	6-3	231	TE	JR	Edmond, Okla. (Derr Creek HS)
ı	84	Caudill, Don	6-1	194	WR	JR	Muldrow, Okla. (Muldrow HS)
ı	47	Christensen, Alex	6-3	243	FB	FR	Edmond, Okla. (Deer Creek HS)
ı	24	Clay, Brennan	5-11	201	RB	JR	San Diego, Calif. (Scripps Ranch HS)
ı	14	Colvin, Aaron	6-0	181	DB	JR	Owasso, Okla. (Owasso HS)
ı	56	Darlington, Ty	6-3	266	0L	FR	Apopka, Fla. (Apopka HS)
ı	46	Doughtie, Eric	6-0	197	DB	FR	Sugarland, Texas (Ft. Bend Christian Acad.)
ı	49	Driskill, David	6-1	239	DE	SO	Oklahoma City, Okla. (Casady HS)
ı	75	Evans, Tyler	6-5	315	0L	SR	Strafford, Mo. (Strafford HS)
ı	23	Everett, Kass	5-10	180	DB	JR	Philadelphia, Pa. (Pierce College)
ı	72	Farniok, Derek	6-9	319	0L	RS FR	Sioux Falls, S.D. (Washington HS)
ı	10	Favors, Rashod	6-1	250	DE	SO	Fort Worth, Texas (Dunbar HS)
ı	22	Finch, Roy	5-7	175	RB	JR	Niceville, Fla. (Niceville HS)
ı	25	Franklin, Aaron	6-1	212	LB	SO SD	Marshall, Texas (Marshall HS)
ı	31	Franklin, Daniel	6-2	224	LB	SR	Mount Airy, Ga. (Habersham Central HS)
ı	24	Franks, Trey	5-10	184	DB	JR co	Orange, Texas (West Organe-Stark HS)
ı	45	Gastelum, Caleb	6-1	196	LB	S0	Claremore, Okla. (Home School)
ı	81	Grant, Sam	6-7	234	TE	FR	North Royalton, Ohio (St. Edward HS)
ı	82	Green, Brannon	6-2	250	TE TE	JR so	Altamont, Kan. (Fort Scott CC)
ı	85 30	Grissom, Geneo Harris, Javon	6-4 5-11	247 206	DB	SO SR	Hutchinson, Kan. (Hutchinson HS) Lawton, Okla. (MacArthur HS)
ı	15	Harris, Lamar	6-1	186	DB	SR	Gilmer, Texas (Gilmer HS)
ı	29	Hayes, Quentin	6-0	181	DB	SO	Lancaster, Texas (Lancaster HS)
ı	39	Hodgson, Nick	6-2	189	K	SO	N. Richland Hills, Texas (N. Richland Hills HS)
ı	67	Hollis, Robert	6-4	333	0L	RS FR	Tulsa, Okla. (Edison HS)
ı	47	Hosek, Eric	5-10	150	K	RS FR	Sherman, Texas (Sherman HS)
ı	52	Hughes, John-Philip	6-4	250	0L	RS FR	Tulsa, Okla. (Edison HS)
ı	59	Hughes, Nathan	6-6	248	0L	RS FR	Spring, Texas (Klein Oak HS)
ı	18	Hunnicutt, Michael	6-0	173	K	SO	Richardson, Texas (Pearce HS)
ı	6	Hurst, Demontre	5-10	183	DB	SR	Lancaster, Texas (Lancaster HS)
ı	5	Ibiloye, Joseph	6-3	218	LB	SR	Garland, Texas (South Garland HS)
ı	64	Ikard, Gabe	6-3	288	0L	JR	Oklahoma City, Okla. (Bishop McGuinness HS)
ı	68	Irwin, Bronson	6-5	307	0L	JR	Mustang, Okla. (Mustang HS)
ı	1	Jefferson, Tony	5-11	212	DB	JR	Chula Vista, Calif. (Eastlake HS)
ı	22	Johnson, Cortez	6-2	191	DB	SO	New Orleans, La. (Arizona)
ı	69	Johnson, Lane	6-7	303	0L	SR	Groveton, Texas (Kilgore College)
J	12	Jones, Landry	6-4	218	QB	SR	Artesia, N.M. (Artesia HS)
J	54	Kasitati, Nila	6-4	309	0L	RS FR	Euless, Texas (Trinity HS)
J	90	King, David	6-5	286	DE	SR	Houston, Texas (Strake Jesuit Prep)
J	86	Kitchens, Brandon	5-11	161	WR	FR	Jenks, Okla. (Jenks HS)
J	89	Knight, Connor	6-4	212	TE	FR	San Antonio, Texas (Reagan HS)
ı	9	Knight, Trevor	6-1	197	QB	FR	San Antonio, Texas (Reagan HS)
J	40	Lindley, P.L.	6-2	240	LB	RS FR	Round Rock, Texas (Stony Point HS)
J	9	Lynn, Gabe	6-0	199	DB	JR	Tulsa, Okla. (Jenks HS)
J	78 07	Marrs, Kyle	6-5	320	0L	FR	San Antonio, Texas (Brandeis HS)
J	97 92	McGoo Stacy	6-2 6-4	288	DT	SR	Lufkin, Texas (Lufkin HS) Muskogee, Okla. (Muskogee HS)
J	92 88	McGee, Stacy McNamara, Taylor	6-5	299 238	DT TE	SR FR	San Diego, Calif. (Westview HS)
J	88 17	Metoyer, Trey	6-1	190	WR	FR FR	Whitehouse, Texas (Hargrave Academy)
Į	33	Millard, Trey	6-2	256	FB	JR	Columbia, Mo. (Rock Bridge HS)
J	32	Musil, Marshall	6-2	241	FB	JR	La Crosse, Kan. (La Crosse HS)
4			_	_	_		

98	Ndulue, Chuka	6-3	256	DE	SO	Dallas, Texas (Dallas Jesuit Prep)
13	Neal, Durron	5-11	201	WR	FR	St. Louis, Mo. (De Smet Jesuit HS)
99	Nelson, Chaz	6-2	239	DE	JR	Columbus, Ohio (Garden City CC)
7	Nelson, Corey	6-1	219	LB	JR	Dallas, Texas (Skyline HS)
43	O'Hara, Patrick	6-0	192	K	SR	Topeka, Kan. (Washburn)
84	Onuoha, Mike	6-5	235	DE	FR	Edmond, Okla. (Santa Fe HS)
36	Ossom, Joel	5-9	235	FB	SR	Denton, Texas (Ryan HS)
42	Paulsen, Jesse	6-0	193	DB	SR	Albuquerque, N.M. (New Mexico)
94	Peterson, Torrea	6-3	277	DT	SO	San Antonio, Texas (East Central HS)
80	Phillips, Jordan	6-6	318	DT	RS FR	Towanda, Kan. (Circle HS)
8	Powell, Joe	6-0	173	DB	JR	Dallas, Texas (Skyline HS)
16	Reynolds, Jaz	6-2	198	WR	JR	Houston, Texas (Eisenhower HS)
48	Ripkowski, Aaron	6-1	260	FB	SO	Dayton, Texas (Dayton HS)
28	Ross, Alex	6-1	204	RB	FR	Jenks, Okla. (Jenks HS)
26	Sanchez, Zack	5-11	170	DB	FR	Keller, Texas (Central HS)
14	Saunders, Jalen	5-9	160	WR	JR	Elk Grove, Calif. (Fresno State)
37	Seibert, Dylan	6-3	215	P	RS FR	Tulsa, Okla. (Booker T. Washington HS)
20	Shannon, Frank	6-1	230	LB	RS FR	Dallas, Texas (Skyline HS)
74	Shead, Adam	6-4	307	0L	SO	Cedar Hill, Texas (Cedar Hill HS)
3	Shepard, Sterling	5-10	188	WR	FR	Oklahoma City, Okla. (Heritage Hall HS)
27	Simon, Gary	6-1	180	DB	FR	St. Petersburg, Fla. (Gibbs HS)
25	Smith, David	5-10	193	RB	FR	Midlothian, III. (Bremen HS)
38	Steed, Jack	6-5	200	K	FR	Katy, Texas (Cinco Ranch HS)
4	Stills, Kenny	6-1	190	WR	JR	Encinitas, Calif. (La Costa Canyon HS)
41	Striker, Eric	6-0	198	LB	FR	Seffner, Fla. (Armwood HS)
91	Tapper, Charles	6-4	265	DE	FR	Baltimore, Md. (City College HS)
96	Tate, Mitch	6-4	238	DE	RS FR	Bartlesville, Okla. (Bartlesville HS)
11	Thompson, Kendal	6-1	184	QB	RS FR	Oklahoma City, Okla. (Southmoore HS)
71	Thompson, Tyrus	6-5	303	0L	SO	Pflugerville, Texas (Pflugerville HS)
93	Wade, Jordan	6-4	290	DT	FR	Round Rock, Texas (Stony Point HS)
53	Walker, Casey	6-2	309	DT	SR	Garland, Texas (Garland HS)
11	Washington, R.J.	6-3	256	DE	SR	Fort Worth, Texas (Keller Fossil Ridge HS)
36	Way, Tress	6-1	215	Р	SR	Tulsa, Okla. (Union HS)
8	Whaley, Dominique	5-11	204	RB	SR	Lawton, Okla. (Langston)
26	Williams, Damien	6-0	208	RB	JR	San Diego, Calif. (Arizona Western)
95	Williams, Damon	6-3	305	DT	SO	Irving, Texas (Nimitz HS)
23	Williams, Danzel	5-8	189	RB	RS FR	Arlington, Texas (James Martin HS)
79	Williams, Daryl	6-6	299	0L	SO	Lake Dallas, Texas (Lake Dallas HS)
2	Wilson, Julian	6-2	191	DB	SO	Moore, Okla. (Southmoore HS)
35	Winters, Julian	5-11	169	RB	SO	Sacramento, Calif. (Christian Brothers HS)
50	Woods, Austin	6-4	293	0L	JR	Rockwall, Texas (Rockwall-Heath HS)
80	Woods, Derrick	6-1	185	WR	FR	Inglewood, Calif. (Inglewood HS)
21	Wort, Tom	6-0	237	LB	JR	New Braunfels, Texas (New Braunfels HS)
38	Young, Brandon	5-10	173	DB	SO	Frisco, Texas (Frisco HS)
-					- •	

OKLAHOMA PRONUNCIATION GUIDE

Eric Doughtie	Daw-tee
Kass Everett	Kaas
Derek Farniok	FAR-nee-ock
Caleb Gastelum	Gas-tee-limb
Geneo Grissom	Gee-no
Javon Harris	JUH-von
Eric Hosek	HO-seck
Demontre Hurst	DUH-mon-tray
Joseph Ibiloy	eee-buh-loy-yay
Gabe Ikard	EYE-curd
Nila Kasitati	NEE-luh kah-sih-TAH-tee

muh-TWY-er
MILL-erd
MUE-sill
der-RON
CH00-kuh en-D00-lay
oh-NO-hah
awesome
Torrie-ah
Sigh-bert
Shed

Career Bests 17

#15 QB DREW ALLEN	TFL	#32 FB MARSHALL MUSIL
Completions	Interceptions 2, at Florida State (9/17/11)	Rushes
Attempts	PBU	Rushing yards 11, vs. Texas Tech (11/13/10)
Yards	"40 K MICHAEL HUNNICHT	Long rush7, vs. Texas Tech (11/13/10)
Rushing touchdowns 1, vs. Iowa State (10/16/10)	#18 K MICHAEL HUNNICUTT Field goals4, twice	#98 DE CHUKA NDULUE
#10 QB BLAKE BELL	Long field goal 53, at Kansas State (10/29/11)	Tackles
Rushes	Extra points made	Sacks
Rushing yards	Extra points made, twice	Jacks
Rushing touchdowns4, at Baylor (11/19/11)	#6 DB DEMONTRE HURST	#7 LB COREY NELSON
Long rush 28, at Oklahoma State (12/3/11)	Tackles 8, at Oklahoma State (11/27/10)	Tackles
20.19 . 43.1 20, 41 0	Tackles for loss 2, at Cincinnati (10/25/10)	TFL
#44 LB JAYDAN BIRD	Sacks	Sacks
Tackles 6, vs. Texas (10/8/11)	Interceptions1, twice	,,,,,,,,,,,,,,,,,,,,,,,,,,,,,,,,,,,,,,,
TFL 2, vs. Texas (10/8/11)	PBUs	#94 DT TORREA PETERSON
Sacks		Tackles
Fumbles forced1, vs. Florida State (9/11/10)	#5 LB JOSEPH IBILOYE	TFL
	Tackles 6, vs. Texas A&M (11/5/11)	
#19 WR JUSTIN BROWN		#8 DB JOE POWELL
Receptions 4, at UTEP (9/1/12)	#1 DB TONY JEFFERSON	Tackles
Receiving yards32, at UTEP (9/1/12)	Tackles	
Long reception	TFL 3, at Florida State (9/17/11)	#4 WR KENNY STILLS
Punt returns	Sacks	Receptions
Punt return yards	Interceptions	Receiving yards135, vs. Texas Tech (10/22/11)
Long punt return	PBU3, vs. Florida State (9/11/10)	Long reception
"24 DD DDFNNAN CLAY	"42 AD LANDRY IONES	Touchdown receptions2, twice
#24 RB BRENNAN CLAY	#12 QB LANDRY JONES	#53 DT CASEY WALKER
Rushes	Completions 37, at Oklahoma State (11/27/10)	Tackles
Rushing yards	Attempts 62, at Oklahoma State (11/27/10) Yards 505*, at Kansas State (10/29/11)	TFL
Long rush	Touchdowns	Sacks
Receptions	Interceptions5*, at Nebraska (11/7/09)	Jacks
Receiving yards	Long pass 86, at Oklahoma State (11/27/10)	#11 DE R.J. WASHINGTON
Long reception	Rushes	Tackles 6, at UTEP (9/1/12)
Long reception	Rushing yards	TFL
#14 DB AARON COLVIN	Long rush	Sacks
Tackles		
TFL 2, vs. Texas A&M (11/5/11)	#90 DE DAVID KING	#36 P TRESS WAY
Fumbles forced 1, vs. Florida State (9/11/10)	Tackles 4, three times	Punts
Fumble recoveries	TFL	Punt Yards
PBU2, twice	Sacks1, three times	Punt Average 58.8*, vs. Okla. State (11/28/09)
	Fumbles forced1, vs. Utah State (9/4/10)	Long Punt
#10 DE RASHOD FAVORS	Fumbles recovered 1, vs. Texas (10/8/11)	
Tackles		#8 RB DOMINIQUE WHALEY
TFL 0.5, at UTEP (9/1/12)	#9 DB GABE LYNN	Rushes
Sacks 0.5, at UTEP (9/1/12)	Tackles	Rushing yards 165, at Kansas (10/15/11)
	TFL 1.5, at UTEP (9/1/12)	Long Rush
#22 RB ROY FINCH	PBU 1, vs. Missouri (9/24/11)	Rushing touchdowns4, vs. Tulsa (9/3/11)
Rushes	HOT DE LAMADIUIC MACEARI AND	Receptions 5, vs. Missouri (9/24/11) Receiving yards 82, vs. Missouri (9/24/11)
Rushing yards 99, vs. Texas A&M (11/5/11)	#97 DT JAMARKUS MCFARLAND	Long reception 24, vs. Missouri (9/24/11)
Long Rush	Tackles	Long (2/24/11)
Rushing touchdowns	TFL	#26 RB DAMIEN WILLIAMS
Receptions 7, at Kansas State (10/29/11)	Sacks	Rushes
Receiving yards 69, at Kansas State (10/29/11)	#17 WR TREY METOYER	Rushing yards
Long reception 47, vs. Ball State (10/1/11)	Receptions	Long Rush
#35 ID AADON EDANVIIN	Receiving yards21, at UTEP (9/1/12)	Rushing touchdowns1, at UTEP (9/1/12)
# 25 LB AARON FRANKLIN Tackles	Long reception	
iacnies 2, VS. IUWA State (11/20/11)	2011g (2011) (27 17 12)	#2 DB JULIAN WILSON
#82 TE BRANNON GREEN	#33 FB TREY MILLARD	Tackles 2, at UTEP (9/1/12)
Receptions	Rushes	
	Rushing yards 61, at Kansas State (10/29/11)	#21 LB TOM WORT
Receiving yards18, at UTEP (9/1/12)	Long rush 61, at Kansas State (10/29/11)	Tackles
Receiving yards	Long rush	Tackles for loss2.5, at Florida State (9/17/11)
Receiving yards	Rushing toucdowns 1, five times	
Receiving yards	Rushing toucdowns	Tackles for loss 2.5, at Florida State (9/17/11)
Receiving yards	Rushing toucdowns 1, five times	Tackles for loss2.5, at Florida State (9/17/11) Sacks2, at Kansas State (10/29/11)

Scoring Plays/Drives 18

Oklahoma Otr Onn Time Scoring Play

Qtr.	Opp.	Time	Scoring Play	Conversion	Play-Yards	TOP	Score
1	at UTEP	5:06	Kenny Stills 68 yd pass from Landry Jones	Hunnicutt kick	3-67	0:54	7-7
3	at UTEP	10:05	Mike Hunnicutt 38 yd field goal		13-54	4:55	10-7
4	at UTEP	10:32	Brannon Green 18 yd pass from Landry Jones	Hunnicutt kick	7-41	3:01	17-7
4	at IITEP	2.55	Damien Williams 65 vd run	Hunnicutt kick	2-69	0.59	24-7

Opponent

Qtr.	Opp.	Time	Scoring Play	Conversion	Play-Yards	TOP	Score
1	at UTEP	-	Nathan Jeffery 24 vd blocked punt return	Warren kick	_	-	7-0

BIG YARDAGE GAMES

			OKLAHOM	A			
			100-Yard Receive	ers			
	Date	Opponent	Player	Rec.	Yds.	Avg.	Long
1.	9/1	at UTEP	Kenny Stills	6	121	_	68t
			100-Yard Rushe	rs			
	Date	Opponent	Player	Att.	Yds.	Avg.	Long
1.	9/1	at UTEP	Damien Williams	10	103	10.3	65t
			300-Yard Passe	rs			
	Date	Opponent	Player	Att.	Comp.	Yds.	Long

		OPPONEN	T			
		100-Yard Receiv	ers/			
<u>Date</u>	Opponent	Player	Rec.	Yds.	Avg.	Long
		100-Yard Rush	orc			
Date	Opponent	Player	Att.	Yds.	Avg.	Long
9/1	at UTEP	Nathan Jeffery	21	177	8.4	71
		200 V ID				
		300-Yard Passe	ers			
Date	Opponent	Player	Att.	Comp.	Yds.	Long

GOAL-TO-GO SITUATIONS

	GAME-BY-GAME			
Date 9/1	Opponent at UTEP	Offense None	Defense None	


<u>Totals</u>	Offense	Defense
Goal-to-Go Situations	0	0
Scores	0	0
Total Points	0	0
Touchdowns	0	0
Field Goals	0	0
Fumbles	0	0
Interceptions	0	0
Missed Field Goals	0	0
Lost on Downs	0	0
End of Half/Game	0	0
Ran Out Clock	0	0



Date

TURNOVER CHART

OKLAHOMA TAKEAWAYS Opponent Takeaway Qtr. Yd-Line Result



					SPECIAL	TEAMS	S					
Date	Opponent	Takeaway	Qtr.	Yd-Line	Result		Date	Opponent	Giveaway	Qtr.	Yd-Line	Result

			TURNOVE	R SUMMARY			
Date	Opponent	Takeaways	Points Off	Giveaways	Points Off	TO Margin	Points Off Margin
9/1	at UTEP	0	0	0	0	0	0
9/8	Florida A&M						
9/22	Kansas State						
10/6	at Texas Tech						
10/13	vs. Texas						
10/20	Kansas						
10/27	Notre Dame						
11/3	at Iowa State						
11/10	Baylor						
11/17	at West Virginia						
11/24	Oklahoma State						
12/1	at TCU						



Big Plays 21

BIG PLAY SUMMARY

RUSHES (10+ YARDS)

		(OFFENSE	
	Date	Opponent	Oklahoma Player	Yards
1.	9/1	at UTEP	Dominique Whaley	18
2.	9/1	at UTEP	Damien Williams	12
3.	9/1	at UTEP	Damien Williams	65
4.	9/1	at UTEP	Blake Bell	19
5.				
6.				

Date	Opponent	Opponent Player	Yards
9/1	at UTEP	Nathan Jeffery	14
9/1	at UTEP	Nathan Jeffrey	14
9/1	at UTEP	Carson Meger	10
9/1	at UTEP	Nathan Jeffrey	20
9/1	at UTEP	Nathan Jeffrey	71
9/1	at UTEP	Nathan Jeffrey	12

OFFENSE									
	Date	Opponent	Oklahoma Players	Yards					
1.	9/1	at UTEP	Landry Jones to Kenny Stills	68t					

DEFENSE								
Date	Opponent	Opponent Players	Yards					



The Last Time...

INDIVIDUAL

Rushed 30 times

OU: 30, Dominique Whaley at Kansas (10/15/11) Opp.: 32, Jordan Todman, Connecticut (1/1/11)

Rushed 40 times

OU: 55, Steve Owens at Oklahoma State (11/29/69)

Opp.: 40, Ricky Williams, Texas (10/11/97)

Rushed 50 times

OU: 55, Steve Owens at Oklahoma State (11/29/69)

Opp.: Under research

Rushed for 100 yards

OU: 103, Damien Williams at UTEP (9/1/12) Opp.: 177, Nathan Jeffery at UTEP (9/1/12)

Rushed for 200 yards

OU: 208, DeMarco Murray vs. Utah State (9/4/10) Opp.: 213, Brad Smith, Missouri (10/5/02)

Rushed for 250 yards

OU: 291, De'Mond Parker vs. Texas (10/11/97)

Opp.: Never

Two 100-yard rushers

OU: 122, Chris Brown and 114, Mossis Madu vs. Missouri (12/6/08)

Opp.: 151, Joseph Randle and 119, Jeremy Smith, Oklahoma State (12/3/11)

Three 100-yard rushers

OU: 122, Kenyon Rasheed, 110, Ike Lewis and 107, Dewell Brewster

vs. Pittsburgh (9/15/90) Opp.: Under research

Quarterback rushed for 100 yards

OU: 117, Jason White at Kansas (10/13/01) Opp.: 103, James Franklin, Missouri (9/24/11)

Had a 70-yard run from scrimmage

OU: 70, DeMarco Murray at Texas A&M (11/8/08)

Opp.: 71, Nathan Jeffery at UTEP (9/1/12)

Rushed for three touchdowns

OU: 3, Blake Bell vs Iowa (12/30/11)

Opp.: 3, Ell Roberson, Kansas State (9/29/01)

Rushed for four touchdowns

OU: 4, Blake Bell at Baylor (11/19/11)

Opp.: Under research

Rushed for five touchdowns

OU: 5, DeMarco Murray vs. North Texas (9/1/07)

Opp.: Under research

Rushed for six touchdowns

OU: 6, Quentin Griffin vs. Texas (10/7/00)

Opp.: Under research

Passed for 300 yards

OU: 447, Landry Jones at Baylor (11/19/11)

Opp.: 479, Robert Griffin III, Baylor (11/19/11)

Passed for 400 yards

OU: 447, Landry Jones at Baylor (11/19/11)

Opp.: 479, Robert Griffin III, Baylor (11/19/11)

Passed for 500 yards

OU: 505, Landry Jones at Kansas State (10/29/11)

Opp.: Under research

Attempted 40 passes

OU: 50, Landry Jones at Oklahoma State (12/3/11) Opp.: 44, James Vandenberg, Iowa (12/30/11)

Attempted 50 passes

OU: 50, Landry Jones at Oklahoma State (12/3/11) Opp.: 64, Ryan Tannehill, Texas A&M (11/5/11)

Attempted 60 passes

OU: 62, Landry Jones at Oklahoma State (11/27/10) Opp.: 64, Ryan Tannehill, Texas A&M (11/5/11)

Threw three touchdown passes

OU: 5, Landry Jones at Kansas State (10/29/11)

Opp.: 4, Robert Griffin III, Baylor (11/19/11)

Threw four touchdown passes

OU: 5, Landry Jones at Kansas State (10/29/11)

Opp.: 4, Robert Griffin III, Baylor (11/19/11)

Threw five touchdown passes

OU: 5, Landry Jones at Kansas State (10/29/11)

Opp.: 5, Matt Leinart, USC (1/4/05)

Threw six touchdown passes

OU: 6, Landry Jones vs. Tulsa (9/19/09)

Opp.: Under research

Non-quarterback touchdown pass

OU: 17, Mark Bradley to Mark Clayton vs. Oklahoma State (11/1/03)

Opp.: 5, Rex Burkhead to Kyler Reed, Nebraska (12/4/10)

Caught 10 passes

OU: 14, Ryan Broyles at Kansas State (10/29/11) Opp.: 10, Justin Blackmon, Oklahoma State (12/3/11)

Had 100 yards receiving

OU: 121, Kenny Stills at UTEP (9/1/12)

Opp.: 208, Kendall Wright, Baylor (11/19/11)

Had 150 yards receiving

OU: 171, Ryan Broyles at Kansas State (10/29/11)

Opp.: 208, Kendall Wright, Baylor (11/19/2011)

Had 200 yards receiving

OU: 217, Ryan Broyles at Kansas (10/15/11)

Opp.: 208, Kendall Wright, Baylor (11/19/11)

Had a 70-yard pass completion

OU: 76, Landry Jones to James Hanna vs. Oklahoma State (11/27/10)

Opp.: 87, Robert Griffin III to Kendall Wright, Baylor (11/19/11)

Caught two touchdown passes

OU: 2, Jaz Reynolds at Kansas State (10/29/11)

Opp.: 3, Alex Torres, Texas Tech (10/22/11)

Caught three touchdown passes

OU: 3, Ryan Broyles vs. Missouri (9/24/11)

Opp.: 3, Alex Torres, Texas Tech (10/22/11)

Caught four touchdown passes

OU: 4, Jermaine Gresham vs. Texas A&M (11/3/07)

Opp.: Under research

Two 100-yard receivers

OU: 171, Ryan Broyles and 101, Kenny Stills at Kansas State (10/29/11)

Opp.: 176, Ernie Pierce and 145, Brandon Banks, Kansas State (10/25/08)

100-yard rusher and 100-yard receiver

OU: 104 (rush), Damien Williams and 121 (rec.), Kenny Stills at UTEP (9/1/12)

Opp.: 133 (rush), Henry Josey, 103 (rush), James Franklin and 119 (rec.), T.J. Moe,

Missouri (9/24/11)

Returned a punt for a touchdown

OU: 87, Ryan Broyles vs. Oklahoma State (11/28/09)

Opp.: 80, Jeremy Bloom, Colorado (12/7/02)

Returned a kickoff for a touchdown

OU: 91, DeMarco Murray vs. Baylor (11/10/07)

Opp.: 100, Fozzy Whittaker, Texas (10/8/11)

Returned an interception for a touchdown

OU: 55, Demontre Hurst vs. Texas (10/8/11)

Opp.: 46, Dwayne Gratz, Conneticut (1/1/11)

Returned a fumble for a touchdown

OU: 56, Jamell Fleming and 19, David King vs. Texas (10/8/11)

Opp.: 5, Richetti Jones, Oklahoma State (12/3/11)

Returned a blocked field goal for a touchdown

OU: 48, Darryl Bright vs. Texas Tech (11/21/98)

Opp.: Under research

Returned a blocked punt for a touchdown

OU: 0, Will Peoples vs. Texas Tech (11/23/02)

Opp.: 24, Nathan Jeffery at UTEP (9/1/12)

Had 10 tackles

OU: 10, Tony Jefferson at UTEP (9/1/12) Opp.: 12, Josh Fely at UTEP (9/1/12)

Had 15 tackles

OU: 17, Quinton Carter vs. Texas Tech (11/13/10)

Opp.: 16, Sam Holl, Baylor (11/19/11)

Had 20 tackles

OU: 22, Rocky Calmus at Colorado (10/30/99)

Opp.: Under research

Blocked a punt

OU: Corey Nelson vs. Texas A&M (11/6/10) Opp.: Richard Spencer at UTEP (9/1/12)

Blocked a field goal

OU: Brodney Pool vs. Oregon (9/18/04) Opp.: Horace Miller at UTEP (9/1/12)

Blocked an extra point attempt

OU: Adrian Taylor vs. Kansas State (10/31/09) Opp.: Team, Texas A&M (11/14/09)

Recorded a safety

OU: Team vs. Baylor (11/20/10) (Forced fumble thru back of end zone) Opp.: Team, Texas A&M (11/6/10) (Bad snap thru end zone)

Kicked three field goals

OU: 4, Michael Hunnicutt vs. Iowa State (11/26/11) Opp.: 3, Quinn Sharp, Oklahoma State (12/3/11)

Had 50-yard field goal

OU: 53, Michael Hunnicutt at Kansas State (10/29/11) Opp.: 54, Anthony Cantele, Kansas State (10/29/11)

Had a 70-yard punt

OU: 85, Tress Way vs. Utah State (9/4/10) Opp.: 73, Mike Brandtner, Iowa State (10/14/06)

Converted a two-point PAT

OU: Paul Thompson to Juaquin Iglesias vs. Boise State (1/1/07) Opp.: Ryan Tannehill to Malcome Kennedy, Texas A&M (11/5/11)

TEAM

Scored 40 points

OU: 41-25 vs. Texas A&M (11/5/11) Opp.: 44-10, Oklahoma State (12/3/11)

Scored 50 points

OU: 58-17 at Kansas State (10/29/11)

Opp.: 55-19, USC (1/4/05)

Scored 60 points

OU: 62-6 vs. Ball State (10/1/11) Opp.: 69-7, Nebraska (11/1/97)

Scored 70 points

OU: 79 vs. North Texas (9/1/07) Opp.: 73-21, Nebraska (11/2/96)

Posted a shutout

OU: 52-0 vs. Iowa State (10/16/10) Opp.: 29-0, at Texas A&M (11/7/98)

Rushed for 200 yards

OU: 205 at UTEP (9/1/12) Opp.: 207 at UTEP (9/1/12)

Rushed for 300 yards

OU: 325 vs. lowa State (10/16/10) Opp.: 351, Air Force (9/18/10)

Rushed for 400 yards

OU: 411 vs. Louisville (9/27/97) Opp.: 409, Nebraska (11/1/97)

Rushed for 500 yards

OU: Under research Opp.: Under research

Rushed for 600 yards

OU: 768 vs. Kansas State (10/15/88)

Opp.: Under research

Rushed for 700 yards

OU: 768 vs. Kansas State (10/15/88)

Opp.: Under research

Rushed for less than 100 yards

OU: 76 vs. lowa (12/30/11)

Opp.: 86, Texas (10/8/11)

Rushed for five touchdowns

OU: 5 at Baylor (11/19/11) Opp.: 5, Texas A&M (11/15/97)

Rushed for six touchdowns

OU: 6 vs. Missouri (12/6/08) Opp.: 8, Nebraska (11/1/97)

Rushed for seven touchdowns

OU: 7 vs. North Texas (9/1/07) Opp.: 8, Nebraska (11/1/97)

Passed for 300 yards

OU: 447 at Baylor (11/19/11) Opp.: 485, Baylor (11/19/11)

Passed for 400 yards

OU: 447 at Baylor (11/19/11) Opp.: 485, Baylor (11/19/11)

Passed for 500 yards

OU: 520 at Kansas State (10/29/11)

Opp.: Under research

Passed for less than 100 yards

OU: 77 at Oklahoma State (11/25/06)

Opp.: 48 at UTEP (9/1/12)

Passed for five touchdowns

OU: 5 at Kansas State (10/29/11) Opp.: 5, USC, (1/4/05)

Passed for six touchdowns

OU: 6 vs. Miami (9/8/07) Opp.: Under research

Gained 500 yards total offense

OU: 509 vs. Iowa State (11/26/11) Opp.: 616, Baylor (11/19/11)

Gained 600 yards total offense

OU: 605 at Baylor (11/19/11) Opp.: 616, Baylor (11/19/11)

Gained 700 yards total offense

OU: 829 vs. Kansas State (10/15/88)

Opp.: Under research

Gained 800 yards total offense

OU: 829 vs. Kansas State (10/15/88)

Opp.: Under research

Held under 100 total yards

OU: Under research

Opp.: 44, Idaho State (9/12/09)

Held under 200 total yards

OU: 183 vs. Iowa State (10/16/10) Opp.: 171, Texas (10/8/05)

Gained 30 first downs

OU: 34 at Kansas State (10/29/11) Opp.: 32, Texas Tech (11/21/09)

Media Information 24

BIG 12 TELECONFERENCE

This call is available to media only each Monday. To receive the media dial-in number, please email Joni Lehmann at joni@big12sports.com. Here is the order of participants ...

9:50 a.m. – Mack Brown, Texas

10:00 a.m. - Charlie Weis, Kansas

10:10 a.m. – Bob Stoops, Oklahoma

10:20 a.m. – Mike Gundy, Oklahoma State

10:30 a.m. - Bill Snyder, Kansas State

10:40 a.m. – Dana Holgorsen, West Virginia

10:50 a.m. — Tommy Tuberville, Texas Tech

11:00 a.m. - Art Briles, Baylor

11:10 a.m. – Paul Rhoads, Iowa State

11:20 a.m. - Gary Patterson, TCU

The call will be available live and archived on www.Big12Sports.com. A replay will also be provided for 48 hours, beginning at 4 p.m. CT on Mondays at 866-243-0021.



BIG 12 MEDIA PRESEASON POLL

1. Oklahoma (32)	396
2. West Virginia (7)	339
3. Texas	291
4. Oklahoma State	267
5. TCU (1)	260
6. Kansas State (1)	257
7. Baylor	162
8. Iowa State	121
9. Texas Tech	116
10. Kansas	46

COVERING THE SOONERS

CREDENTIALS

Requests for credentials are accepted online. To receive the link to the web site, e-mail Karl Anderson at karl.anderson@ou.edu. Requests must be submitted by a sports director/editor at least eight days prior to the contest. Media must show government issued photo identification upon entering the stadium. If the name on the credential and the photo ID do not match, the credential is void.

FOR MEDIA ONLY

The University of Oklahoma Communicatoins office has opened a media-only website to assist in covering Sooner sports. The site is valuable for reporters, but also to desk personnel needing stock photographs or similar support. For information on accessing the site, contact Karl Anderson.

The communications office extends a special thank you to **Mike Brooks**. The Blanchard, Okla., resident possesses what is likely the most comprehensive statistical database on OU football. His assistance and tireless research on game day and numerous other research projects is greatly appreciated.

PRACTICE

All practice sessions are closed to media and public unless otherwise posted.

On days when post-practice interviews are conducted, media should gather outside the practice site 10-15 minutes before the workout is complete. Members of the athletics communications staff will escort media into the practice facility at the appropriate time.

ON THE INTERNET - SOONERSPORTS.COM

- Live audio of Bob Stoops' Monday media conference (Live air at 12:05 p.m.).
- Live/archived audio of Sooner Sports Talk with Bob Stoops (Tuesday nights starting at 7 p.m. CT).
- Live/archived audio of Coaches' Corner radio show (Thursday nights, starting at 7 p.m. CT).
- Live in-game stats, blog and audio from the Sooner Radio Network.
- Live/archived video of Bob Stoops' postgame press conference.
- Archived full-game video and Bob Stoops' review TV show (Taped on Sunday each week).
- Roster, schedules, media guides, game notes, depth chart and more at Sooner Gameday Central.

DAILY MEDIA AVAILABILITY (SUBJECT TO CHANGE)

Monday - Bob Stoops participates on the Big 12's weekly teleconference at 10:10 a.m. A weekly media luncheon will begin at 11:30 a.m. at the east-side stadium club on the third floor. Select players will be available at media tables at approximately 11:15 a.m. Coach Stoops' comments at the podium will begin at 12:05 p.m. QB Landry Jones will follow Coach Stoops at the podium. Defensive coaches and players are available following practice at approximately 5:45 - 6:00 p.m. Please wait at the SW corner of the stadium to be escorted to the Adrian Peterson Team Meeting Room for interviews.**

Tuesday - Offensive players and coaches will be available for post-practice interviews at approximately 5:45 - 6:00 p.m. Please wait at the SW corner of the stadium to be escorted to the Adrian Peterson Team Meeting Room for interviews.**

Wednesday - Head coach Bob Stoops will be available for a five-minute, off-camera media briefing immediately following practice. Media wishing to utilize this opportunity should advise Pete Moris on Wednesdays if they have a need to participate.

Thursday, Friday - No availability

Saturday - Postgame availability only. Members of the OU Athletics Communications staff will escort media representatives to the appropriate postgame interview areas with five minutes remaining in the game. The Oklahoma locker room, home or away, is closed to the media at all times. Coach Stoops and several Sooner players will be brought to a designated interview area; for home games that area is the Adrian Peterson Team Meeting Room.

^{*}Coaches and players available at the luncheon will be unavailable the remainder of the week.

^{**}Some players may have evening classes and will not available. Coach Stoops' radio show is Tuesday evenings and he may not be available after practice that evening.

2012 Oklahoma Football Oklahoma Overall Team Statistics (as of Sep 03, 2012) All games

Team Statistics	OU	OPP
SCORING	24	7
Points Per Game	24.0	7.0
FIRST DOWNS	19	13
Rushing	9	7
Passing	10	3
Penalty	0	3
RUSHING YARDAGE	205	207
Yards gained rushing	225	222
Yards lost rushing	20	15
Rushing Attempts	37	36
Average Per Rush	5.5	5.8
Average Per Game	205.0	207.0
TDs Rushing	1	0
PASSING YARDAGE	222	48
Comp-Att-Int	21-36-0	7-26-0
Average Per Pass	6.2	1.8
Average Per Catch	10.6	6.9
Average Per Game	222.0	48.0
TDs Passing	2	0
TOTAL OFFENSE	427	255
Total Plays	73	62
Average Per Play	5.8	4.1
Average Per Game	427.0	255.0
KICK RETURNS: #-Yards	0-0	4-66
PUNT RETURNS: #-Yards	3-30	5-91
INT RETURNS: #-Yards	0-0	0-0
KICK RETURN AVERAGE	0.0	16.5
PUNT RETURN AVERAGE	10.0	18.2
INT RETURN AVERAGE	0.0	0.0
FUMBLES-LOST	3-0	2-0
PENALTIES-Yards	7-55	6-53
Average Per Game	55.0	53.0
PUNTS-Yards	8-325	8-367
Average Per Punt	40.6	45.9
Net punt average	26.1	39.0
TIME OF POSSESSION/Game	31:37	28:23
3RD-DOWN Conversions	5/16	3/16
3rd-Down Pct	31%	19%
4TH-DOWN Conversions	1/1	0/2
4th-Down Pct	100%	0%
SACKS BY-Yards	2-5	3-19
MISC YARDS	0	24
TOUCHDOWNS SCORED	3	1
FIELD GOALS-ATTEMPTS	1-2	0-3
ON-SIDE KICKS	0-0	0-3
RED-ZONE SCORES	(1-1) 100%	(0-1) 0%
RED-ZONE SCOKES RED-ZONE TOUCHDOWNS	(1-1) 100%	(0-1) 0%
PAT-ATTEMPTS	(3-3) 100%	
ATTENDANCE		(1-1) 100% 40137
	0	
Games/Avg Per Game	0/0	1/40137
Neutral Site Games		0/0

Score by Quarters	1st	2nd	3rd	4th	ОТ	Total
Oklahoma	7	0	3	14	0	24
Opponents	7	0	Ο	0	0	7

2012 Oklahoma Football Oklahoma Overall Individual Statistics (as of Sep 03, 2012) All games

Rushing	gp	att	gain	loss	net	avg	td	lg	avg	ı/g
Williams, Damie	1	10	104	1	103	10.3	1	65	103	.0
Whaley,Dom	1	11	54	0	54	4.9	0	18	54	.0
Clay,Brennan	1	6	26	0	26	4.3	0	8	26	0.0
Bell,Blake	1	4	26	0	26	6.5	0	19	26	0.0
Stills,Kenny	1	1	9	0	9	9.0	0	9	9	0.0
Millard, Trey	1	2	6	0	6	3.0	0	6	6	0.0
Jones,Landry	1	3	0	19	-19	-6.3	0	0	-19	0.0
Total	1	37	225	20	205	5.5	1	65	205	0.0
Opponents	1	36	222	15	207	5.8	0	71	207	.0
Passing	gp	effic	com	p-att-in	t p	ct	yds	td	lg	avg/g
Jones,Landry	1	128.47	2	1-36-0	58	.3	222	2	68	222.0
Total	1	128.47	2	1-36-0	58	.3	222	2	68	222.0
Opponents	1	42.43	7	-26-0	26	.9	48	0	13	48.0
Receiving	gp	no.	yds	avg	td	lg	avg	/g		
Stills, Kenny	1	6	121	20.2	1	68	121	.0		
Brown, Justin	1	4	32	8.0	0	11	32	.0		
Metoyer, Trey	1	4	21	5.2	0	9	21	.0		
Whaley,Dom	1	3	1	0.3	0	7	1	.0		
Millard, Trey	1	2	19	9.5	0	10	19	.0		
Green, Brannon	1	1	18	18.0	1	18	18	.0		
Clay,Brennan	1	1	10	10.0	0	10	10	.0		
Total	1	21	222	10.6	2	68	222	.0		
Opponents	1	7	48	6.9	0	13	48	.0		

Punt Returns	no.	yds	avg	td	lg
Brown, Justin	3	30	10.0	0	26
Total	3	30	10.0	0	26
Opponents	5	91	18.2	1	27
Interceptions	no.	yds	avg	td	lg
Total	0	0	0.0	0	0
Opponents	0	0	0.0	0	0
Kick Returns	no.	yds	avg	td	lg
Total	0	0	0.0	0	0
Opponents	4	66	16.5	0	23
Fumble Returns	no.	yds	avg	td	lg
Total	0	0	0.0	0	0
Opponents	0	0	0.0	0	0

2012 Oklahoma Football Oklahoma Overall Individual Statistics (as of Sep 03, 2012) All games

				PAT	•				
Scoring	td	fg	kick	rush	rcv	pass	dxp	saf	pts
Williams, Damie	1	-	-	-	-	-	-	-	6
Green, Brannon	1	-	-	-	-	-	-	-	6
Stills, Kenny	1	-	-	-	-	-	-	-	6
Hunnicutt, Mike	-	1-2	3-3	-	-	-	-	-	6
Total	3	1-2	3-3	-	-	-	-	-	24
Opponents	1	0-3	1-1	-	-	-	-	-	7

Total Offense	g	plays	rush	pass	total	avg/g
Jones, Landry	1	39	-19	222	203	203.0
Williams, Damie	1	10	103	0	103	103.0
Whaley,Dom	1	11	54	0	54	54.0
Clay, Brennan	1	6	26	0	26	26.0
Bell, Blake	1	4	26	0	26	26.0
Stills,Kenny	1	1	9	0	9	9.0
Millard, Trey	1	2	6	0	6	6.0
Total	1	73	205	222	427	427.0
Opponents	1	62	207	48	255	255.0

Field Goals	fg	pct. 01-19	20-29	30-39	40-49	50-99	lg	blk
Hunnicutt,Mike	1-2	50.0 0-0	0-0	1-1	0-1	0-0	38	1

FG Sequence	Oklahoma	Opponents
UTEP	44,(38)	45,31,41

Numbers in (parentheses) indicate field goal was made.

o fc	i20 50+	blk
1 2	3 3	1
0 (0 0	(
1 2	3 3	1
1 1	1 3	(
	1 2 0 0 1 2	1 2 3 3

Kickoffs	no.	yds	avg	tb	ob	retn	net	ydln
O'Hara,Patrick	5	324	64.8	1	0			
Total	5	324	64.8	1	0	16.5	46.6	18
Opponents	2	130	65.0	2	0	0.0	40.0	25

2012 Oklahoma Football Oklahoma Overall Individual Statistics (as of Sep 03, 2012) All games

All Purpose	g	rush	rcv	pr	kr	ir	total	avg/g
Stills,Kenny	1	9	121	0	0	0	130	130.0
Williams, Damie	1	103	0	0	0	0	103	103.0
Brown, Justin	1	0	32	30	0	0	62	62.0
Whaley,Dom	1	54	1	0	0	0	55	55.0
Clay,Brennan	1	26	10	0	0	0	36	36.0
Bell,Blake	1	26	0	0	0	0	26	26.0
Millard,Trey	1	6	19	0	0	0	25	25.0
Metoyer, Trey	1	0	21	0	0	0	21	21.0
Green, Brannon	1	0	18	0	0	0	18	18.0
Jones,Landry	1	-19	0	0	0	0	-19	-19.0
Total	1	205	222	30	0	0	457	457.0
Opponents	1	207	48	91	66	0	412	412.0

2012 Oklahoma Football Oklahoma Overall Defensive Statistics (as of Sep 03, 2012) All games

			Tackles				Sacks	Pass	defens	e	Fumbles		blkd	
#	Defensive Leaders	gp	ua	а	tot	tfl/yds	no-yds	int-yds	brup	qbh	rcv-yds	ff	kick	saf
1	Jefferson,Tony	1	3	7	10				1					
30	Harris, Javon	1	4	4	8	1.0-4								
21	Wort,Tom	1	1	6	7	1.0-5			1					
98	Ndulue,Chuka	1	2	5	7		0.5-0			2				
11	Washington, R.J.	1	2	4	6					1				
14	Colvin, Aaron	1	1	5	6				1					
97	McFarland, Jama	1		5	5	0.5-2	1.0-2							
7	Nelson,Corey	1		4	4				1	1				
1F	Favors, Rashod	1		4	4	0.5-3	0.5-3			1				
44	Bird,Jaydan	1		3	3									
6	Hurst, Demontre	1	1	2	3				2					
90	King, David	1		3	3	0.5-1				2				
9	Lynn,Gabe	1	1	2	3	1.5-2								
33	Millard,Trey	1		2	2									
2	Wilson, Julian	1	1	1	2									
1H	Harris,Lamar	1	1		1									
23	Everett, Kass	1	1		1							1		
36	Way, Tress	1	1		1									
18	Hunnicutt,Mike	1	1		1									
5	Ibiloye,Joseph	1		1	1									
	Total	1	20	58	78	5-17	2-5		6	7		1		
	Opponents	1	19	76	95	6-26	3-19		5	8		2	2	

2012 Oklahoma Football Oklahoma Team Game-by-Game (as of Sep 03, 2012) All games

TEAM STATISTICS

			Rushin	g		Receivii	ng	-	Pass	sing		- 1	Kic	k Retu	ırns		Pu	nt Ret	urns		tot
Date	Opponent	no.	yds	td lo	nc	. yds	td I	lg	cmp-att-int	yds	td	lg	no.	yds	td	lg	no.	yds	td	lg	off
Sept 1	at UTEP	37	205	1 65	2	1 222	2 6	58	21-36-0	222	2	68	0	0	0	0	3	30	0	26	427
		37	205	1 65	2	1 222	2 6	58	21-36-0	222	2	68	0	0	0	0	3	30	0	26	427
Opponent	S	36	207	0 7	1	7 48	0 1	13	7-26-0	48	0	13	4	66	0	23	5	91	1	27	255

Games played: 1 Avg per rush: 5.5 Avg per catch: 10.6 Pass efficiency: 128.47 Punt ret avg: 10.0 All purpose avg/game: 457.0 Total offense avg/gm: 427.0

		Ta	ckles		Sacks	Fum	ıble	Pass	Defense		Blkd	PAT A	ttempt	s		
Date Opponent	ua	a	total	tfl-yds	no-yds	ff	fr-yds	int-yds	qbh	brup	kick	kick	rush	rcv	saf	pts
Sept 1 at UTEP	20	58	78	5.0-17	2.0-5	1	0-0	0-0	7	6	0	3-3	0	0	0	24
	20	58	78	5.0-17	2.0-5	1	0-0	0-0	7	6	0	3-3	0	0	0	24
Opponents	19	76	95	6.0-26	3.0-19	2	0-0	0-0	8	5	2	1-1	0	0	0	7

				Pun	iting					Field	Goals		Ki	ckoffs		
Date Opponent	no.	yds	avg	long	blkd	tb	fc	50+	i20	md-att	long blkd	no.	yds	avg	tb	ob
Sept 1 at UTEP	8	325	40.6	54	1	1	2	3	3	1-2	38 1	5	324	64.8	1	0
	8	325	40.6	54	1	1	2	3	3	1-2	38 1	5	324	64.8	1	0
Opponents	8	367	45.9	67	0	1	1	3	1	0-3	0 0	2	130	65.0	2	0

2012 Oklahoma Football Oklahoma Opponent Game-by-Game (as of Sep 03, 2012) All games

OPPONENT STATISTICS

			Rushin	g		R	eceivir	ng		Pas	sing			Kic	k Retu	ırns		Pu	nt Ret	urns		tot
Date	Opponent	no.	yds	td I	g	no.	yds	td	lg	cmp-att-int	yds	td	lg	no.	yds	td	lg	no.	yds	td	Ig	off
Sept 1	at UTEP	36	207	0 7	1	7	48	0	13	7-26-0	48	0	13	4	66	0	23	5	91	1	27	255
		36	207	0 7	1	7	48	0	13	7-26-0	48	0	13	4	66	0	23	5	91	1	27	255
Oklahoma	1	37	205	1 6	5	21	222	2	68	21-36-0	222	2	68	0	0	0	0	3	30	0	26	427

Games played: 1 Avg per rush: 5.8 Avg per catch: 6.9 Pass efficiency: 42.43 Kick ret avg: 16.5 Punt ret avg: 18.2 All purpose avg/game: 412.0 Total offense avg/gm: 255.0

		Ta	ckles		Sacks	Fum	nble	Pass	Defense		Blkd	PAT A	lttempt	S		
Date Opponent	ua	a	total	tfl-yds	no-yds	ff	fr-yds	int-yds	qbh	brup	kick	kick	rush	rcv	saf	pts
Sept 1 at UTEP	19	76	95	6.0-26	3.0-19	2	0-0	0-0	8	5	2	1-1	0	0	0	7
	19	76	95	6.0-26	3.0-19	2	0-0	0-0	8	5	2	1-1	0	0	0	7
Oklahoma	20	58	78	5.0-17	2.0-5	1	0-0	0-0	7	6	0	3-3	0	0	0	24

				Pur	iting					Field	Goals		Ki	ckoffs		
Date Opponent	no.	yds	avg	long	blkd	tb	fc	50+	i20	md-att	long blkd	no.	yds	avg	tb	ob
Sept 1 at UTEP	8	367	45.9	67	0	1	1	3	1	0-3	0 0	2	130	65.0	2	0
	8	367	45.9	67	0	1	1	3	1	0-3	0 0	2	130	65.0	2	0
Oklahoma	8	325	40.6	54	1	1	2	3	3	1-2	38 1	5	324	64.8	1	0

INDIVIDUAL GAME HIGHS

Rushes	11	Whaley, Dom at UTEP (Sept 1, 2012)
Yards Rushing	103	Williams, Damie at UTEP (Sept 1, 2012)
TD Rushes	1	Williams, Damie at UTEP (Sept 1, 2012)
Long Rush	65	Williams, Damie at UTEP (Sept 1, 2012)
Pass attempts	36	Jones, Landry at UTEP (Sept 1, 2012)
Pass completions	21	Jones, Landry at UTEP (Sept 1, 2012)
Yards Passing	222	Jones, Landry at UTEP (Sept 1, 2012)
TD Passes	2	Jones,Landry at UTEP (Sept 1, 2012)
Long Pass	68	Jones, Landry at UTEP (Sept 1, 2012)
Receptions	6	Stills, Kenny at UTEP (Sept 1, 2012)
Yards Receiving	121	Stills, Kenny at UTEP (Sept 1, 2012)
TD Receptions	1	Stills, Kenny at UTEP (Sept 1, 2012)
	1	Green, Brannon at UTEP (Sept 1, 2012)
Long Reception	68	Stills, Kenny at UTEP (Sept 1, 2012)
Field Goals	1	Hunnicutt, Mike at UTEP (Sept 1, 2012)
Long Field Goal	38	Hunnicutt, Mike at UTEP (Sept 1, 2012)
Punts	7	Way, Tress at UTEP (Sept 1, 2012)
Punting Avg	46.4	Way, Tress at UTEP (Sept 1, 2012)
Long Punt	54	Way, Tress at UTEP (Sept 1, 2012)
Long Punt Return	26	Brown, Justin at UTEP (Sept 1, 2012)
Tackles	10	Jefferson, Tony at UTEP (Sept 1, 2012)
Sacks	1.0	McFarland, Jama at UTEP (Sept 1, 2012)
Tackles For Loss	1.5	Lynn, Gabe at UTEP (Sept 1, 2012)

TEAM GAME HIGHS

Rushes	37	at UTEP (Sept 1, 2012)
Yards Rushing	205	at UTEP (Sept 1, 2012)
Yards Per Rush	5.5	at UTEP (Sept 1, 2012)
TD Rushes	1	at UTEP (Sept 1, 2012)
Pass attempts	36	at UTEP (Sept 1, 2012)
Pass completions	21	at UTEP (Sept 1, 2012)
Yards Passing	222	at UTEP (Sept 1, 2012)
Yards Per Pass	6.2	at UTEP (Sept 1, 2012)
TD Passes	2	at UTEP (Sept 1, 2012)
Total Plays	73	at UTEP (Sept 1, 2012)
Total Offense	427	at UTEP (Sept 1, 2012)
Yards Per Play	5.8	at UTEP (Sept 1, 2012)
Points	24	at UTEP (Sept 1, 2012)
Sacks By	2	at UTEP (Sept 1, 2012)
First Downs	19	at UTEP (Sept 1, 2012)
Penalties	7	at UTEP (Sept 1, 2012)
Penalty Yards	55	at UTEP (Sept 1, 2012)

OPPONENT INDIVIDUAL GAME HIGHS

Rushes	21	JEFFERY, Nathan, at UTEP (Sept 1, 2012)
Yards Rushing	177	JEFFERY, Nathan, at UTEP (Sept 1, 2012)
Long Rush	71	JEFFERY, Nathan, at UTEP (Sept 1, 2012)
Pass attempts	23	LAMAISON, Nick, at UTEP (Sept 1, 2012)
Pass completions	6	LAMAISON, Nick, at UTEP (Sept 1, 2012)
Yards Passing	39	LAMAISON, Nick, at UTEP (Sept 1, 2012)
Long Pass	13	LAMAISON, Nick, at UTEP (Sept 1, 2012)
Receptions	1	TRAIL, Malcolm, at UTEP (Sept 1, 2012)
	1	HAMILTON, Ian, at UTEP (Sept 1, 2012)
	1	LESLIE, Jordan, at UTEP (Sept 1, 2012)
	1	JEFFERY, Nathan, at UTEP (Sept 1, 2012)
	1	WENRICK, Craig, at UTEP (Sept 1, 2012)
	1	PERRY, Kevin, at UTEP (Sept 1, 2012)
	1	TOMLINSON, Eric, at UTEP (Sept 1, 2012)
Yards Receiving	13	PERRY, Kevin, at UTEP (Sept 1, 2012)
Long Reception	13	PERRY, Kevin, at UTEP (Sept 1, 2012)
Punts	8	CAMPBELL, Ian, at UTEP (Sept 1, 2012)
Punting Avg	45.9	CAMPBELL, Ian, at UTEP (Sept 1, 2012)
Long Punt	67	CAMPBELL, Ian, at UTEP (Sept 1, 2012)
Long Punt Return	27	EDWARDS, M., at UTEP (Sept 1, 2012)
Long Kickoff Return	23	EDWARDS, M., at UTEP (Sept 1, 2012)
Tackles	12	FELY, Josh, at UTEP (Sept 1, 2012)
Sacks	1.0	ROBERTSON, Roy, at UTEP (Sept 1, 2012)
	1.0	LITTLE, DeAndre, at UTEP (Sept 1, 2012)
	1.0	REED, Germard, at UTEP (Sept 1, 2012)
Tackles For Loss	1.0	ROBERTSON, Roy, at UTEP (Sept 1, 2012)
	1.0	ALEXIUS, Aubrey, at UTEP (Sept 1, 2012)
	1.0	LITTLE, DeAndre, at UTEP (Sept 1, 2012)
	1.0	REED, Germard, at UTEP (Sept 1, 2012)

OPPONENT TEAM GAME HIGHS

Rushes	36	at UTEP (Sept 1, 2012)
Yards Rushing	207	at UTEP (Sept 1, 2012)
Yards Per Rush	5.8	at UTEP (Sept 1, 2012)
Pass attempts	26	at UTEP (Sept 1, 2012)
Pass completions	7	at UTEP (Sept 1, 2012)
Yards Passing	48	at UTEP (Sept 1, 2012)
Yards Per Pass	1.8	at UTEP (Sept 1, 2012)
Total Plays	62	at UTEP (Sept 1, 2012)
Total Offense	255	at UTEP (Sept 1, 2012)
Yards Per Play	4.1	at UTEP (Sept 1, 2012)
Points	7	at UTEP (Sept 1, 2012)
Sacks By	3	at UTEP (Sept 1, 2012)
First Downs	13	at UTEP (Sept 1, 2012)
Penalties	6	at UTEP (Sept 1, 2012)
Penalty Yards	53	at UTEP (Sept 1, 2012)

2012 Oklahoma Football Oklahoma Rushing/Receiving Game-by-Game (as of Sep 03, 2012) All games

RUSHING	No-Yds/TD	UTEP
Williams, Damie	10-103/1	10-103/1
Whaley,Dom	11-54/0	11-54/0
Clay, Brennan	6-26/0	6-26/0
Bell, Blake	4-26/0	4-26/0
Stills,Kenny	1-9/0	1-9/0
Millard,Trey	2-6/0	2-6/0
Jones,Landry	319/0	319/0

RECEIVING	No-Yds/TD	UTEP
Stills,Kenny	6-121/1	6-121/1
Brown, Justin	4-32/0	4-32/0
Metoyer, Trey	4-21/0	4-21/0
Millard, Trey	2-19/0	2-19/0
Green, Brannon	1-18/1	1-18/1
Clay,Brennan	1-10/0	1-10/0
Whaley, Dom	3-1/0	3-1/0

2012 Oklahoma Football Oklahoma Passing Game-by-Game (as of Sep 03, 2012) All games

#12 Jones,Landry	Comp	Att	Int	Pct	Yards	TD L	ong	Sacked	Effic
UTEP	21	36	0	58.3	222	2	68	3-19	128.47
TOTALS	21	36	0	58.3	222	2	68	3-19	128.47

2012 Oklahoma Football Oklahoma Total Tackles Game-by-Game (as of Sep 03, 2012) All games

Total Tackles	UA-A	Total	UTEP
Jefferson,Tony	3-7	10	3-7
Harris, Javon	4-4	8	4-4
Ndulue,Chuka	2-5	7	2-5
Wort,Tom	1-6	7	1-6
Washington, R.J.	2-4	6	2-4
Colvin, Aaron	1-5	6	1-5
McFarland,Jama	0-5	5	0-5
Favors, Rashod	0-4	4	0-4
Nelson,Corey	0-4	4	0-4
Hurst, Demontre	1-2	3	1-2
Lynn,Gabe	1-2	3	1-2
King, David	0-3	3	0-3
Birď, Jaydan	0-3	3	0-3
Millard, Trey	0-2	2	0-2
Wilson, Julian	1-1	2	1-1
Ibiloye,Joseph	0-1	1	0-1
Way, Tress	1-0	1	1-0
Hunnicutt, Mike	1-0	1	1-0
Everett, Kass	1-0	1	1-0
Harris,Lamar	1-0	1	1-0

2012 Oklahoma Football Oklahoma Sacks Game-by-Game (as of Sep 03, 2012) All games

SACKS	UA-A	Total	UTEP
McFarland,Jama	0-2	1.0	1.0-2
Favors, Rashod	0-1	0.5	0.5-3
Ndulue,Chuka	0-1	0.5	0.5-0

2012 Oklahoma Football Oklahoma Tackle For Loss Game-by-Game (as of Sep 03, 2012) All games

TACKLES FOR LOSS	UA-A	Total	UTEP
Lynn,Gabe	1-1	1.5	1.5-2
Wort,Tom	1-0	1.0	1.0-5
Harris, Javon	1-0	1.0	1.0-4
King, David	0-1	0.5	0.5-1
McFarland, Jama	0-1	0.5	0.5-2
Favors, Rashod	0-1	0.5	0.5-3

2012 Oklahoma Football Oklahoma Return Stats Game-by-Game (as of Sep 03, 2012) All games

PUNT RETURNS	No-Yds	UTEP
Brown, Justin	3-30	3-30
KICK RETURNS	No-Yds	UTEP
INT. RETURNS	No-Yds	UTEP
FUMBLE RETURNS	No-Yds	UTEP

##	PLAYER	GP-GS	UTEP
77	Anderson, M.	1/-	XXX
10	Bell,Blake	1/-	XXX
44	Bird, Jaydan	1/-	XXX
19	Brown, Justin	1/1	START
24	Clay, Brennan	1/-	XXX
14	Colvin, Aaron	1/1	START
23	Everett, Kass	1/-	XXX
1F	Favors, Rashod	1/-	XXX
22	Finch, Roy	1/-	XXX
25	Franklin, Aaron	1/-	XXX
31	Franklin, Dan	1/-	XXX
45	Gastelum, Caleb	1/-	XXX
82	Green, Brannon	1/-	XXX
30	Harris, Javon	1/1	START
1H	Harris,Lamar	1/-	XXX
18	Hunnicutt,Mike	1/-	XXX
6	Hurst, Demontre	1/1	START
5	Ibiloye, Joseph	1/1	START
64	Ikard,Gabe	1/1	START
68	Irwin, Bronson	1/1	START
1	Jefferson, Tony	1/1	START
69	Johnson, Lane	1/1	START
12	Jones, Landry	1/1	START
54	Kasitati, Nila	1/-	XXX
90	King, David	1/1	START
9	Lynn,Gabe	1/-	XXX
97	McFarland, Jama	1/1	START
88	McNamara, T.	1/-	XXX
17	Metoyer, Trey	1/1	START
33	Millard, Trey	1/1	START
32	Musil, Marshall	1/-	XXX
98	Ndulue,Chuka	1/1	START
13	Neal, Durron	1/-	XXX
7	Nelson, Corey	1/1	START
43	O'Hara, Patrick	1/-	XXX
43	Paulsen, Jesse	1/-	XXX
48	Ripkowski, A.	1/-	XXX
74	Shead, Adam	1/-	START
3	Shepard, S.	1/-	XXX
4	· · · · · · · · · · · · · · · · · · ·	1/-	START
41	Stills, Kenny	1/1	
71	Striker, Eric	1/-	XXX
11	Thompson, Tyrus		XXX
36	Washington,R.J.	1/1	START
	Way, Tress	1/-	XXX
3/V	Whaley,Dom	1/1	START
2W	Williams, Damie	1/-	XXX
79	Williams,Daryl	1/1	START

##	PLAYER	GP-GS	UTEP
2	Wilson, Julian	1/-	XXX
50	Woods, Austin	1/-	XXX
21	Wort,Tom	1/1	START

2012 Oklahoma Football Oklahoma By-Quarter Statistics (as of Sep 03, 2012) All games

3rd-Down Conversions

Date	Opponent		Score	Overall		1st Q	1st Qtr		2nd Qtr		tr	4th Qtr		Overtin	ne
Sept 1, 2012	at UTEP	W	24-7	5-16	31.2	1-4	25.0	1-4	25.0	0-4	0.0	3-4	75.0		
	Oklahoma			5-16	31.2	1-4	25.0	1-4	25.0	0-4	0.0	3-4	75.0	0-0	0.0
	Opponents			3-16	18.8	1-4	25.0	1-5	20.0	0-2	0.0	1-5	20.0	0-0	0.0

4th-Down Conversions

Date	Opponent		Score	Ove	Overall		1st Qtr		2nd Qtr		3rd Qtr		4th Qtr		me
Sept 1, 2012	at UTEP	W	24-7	1-1	100.0	0-0	0.0	0-0	0.0	1-1	100.0	0-0	0.0		
	Oklahoma			1-1	100.0	0-0	0.0	0-0	0.0	1-1	100.0	0-0	0.0	0-0	0.0
	Opponents			0-2	0.0	0-0	0.0	0-1	0.0	0-0	0.0	0-1	0.0	0-0	0.0

Time of Possession

Date	Opponent		Score	Overall	1st Qtr	2nd Qtr	3rd Qtr	4th Qtr	Overtime
Sept 1, 2012	at UTEP	W	24-7	31:37	6:36	6:56	8:49	9:16	
	Oklahoma		Total	31:37	6:36	6:56	8:49	9:16	0:00
			Avg.	31:37	6:36	6:56	8:49	9:16	0:00
	Opponents		Total	28:23	8:24	8:04	6:11	5:44	0:00
			Avg.	28:23	8:24	8:04	6:11	5:44	0:00

2012 Oklahoma Football Oklahoma Red-Zone Results (as of Sep 03, 2012) All games

Oklahoma Inside Opponent Red-Zone

				Times	Times	Total		Rush	Pass	FGs		Failed	to sco	re inside	RZ	
Date	Opponent		Score	In RZ	Scored	Pts	TDs	TDs	TDs	Made	FGA	Down	Int	Fumb	Half	Game
Sept 1, 2012	at UTEP	W	24-7	1	1	7	1	0	1	0	0	0	0	0	0	0
	Totals			1	1	7	1	0	1	0	0	0	0	0	0	0
	1 of 1 (100.0%)															

Opponents Inside Oklahoma Red-Zone

				Times	Times	Total		Rush	Pass	FGs		Failed	to sco	re inside	RZ	
Date	Opponent		Score	In RZ	Scored	Pts	TDs	TDs	TDs	Made	FGA	Down	Int	Fumb	Half	Game
Sept 1, 2012	at UTEP	W	24-7	1	0	0	0	0	0	0	1	0	0	0	0	0
	Totals			1	0	0	0	0	0	0	1	0	0	0	0	0

0 of 1 (0.0%)

Oklahoma (1 - 0 - 0)

Category

Thru: 09/01/2012 - Week 1

TEAM RANKINGS 120 teams ranked in Football Bowl Subdivision 10 teams ranked in the Big 12 Conference

National

Leader

Actual

.00

Oklahoma St.

Actual

.00

Actual

2012 SCHEDULE AND RESULTS

1-0 W-2

Big 12 Conference Record: 0-0	

Sat 09/01/2012	@ UTEP *	24 - 7	W
Sat 09/08/2012	FLORIDA A&M		
Sat 09/22/2012	KANSAS ST.		
Sat 10/06/2012	@ Texas Tech		
Sat 10/13/2012	TEXAS ^		
Sat 10/20/2012	KANSAS		
Sat 10/27/2012	NOTRE DAME		
Sat 11/03/2012	@ Iowa St.		
Sat 11/10/2012	BAYLOR		
Sat 11/17/2012	@ West Virginia		
Sat 11/24/2012	OKLAHOMA ST.		
Sat 12/01/2012	@ TCU		

* Night Game HOME GAME IN CAPS ^ Neutral Site OT Overtime Game

Conf Big 12 Rank Conference Leader National Rank Rushing Offense 38 205.00 Air Force 484.00 6 Oklahoma St. 395.00 Passing Offense 53 222.00 470.00 5 West Virginia 324.00 Syracuse Total Offense 427.00 682.00 Oklahoma St. 682.00 47 Oklahoma St. 8 Scoring Offense 24.00 Oklahoma St. 84.00 Oklahoma St. 84.00 61 8 Rushing Defense 207.00 Illinois -6.00 Texas Tech 13.00 84 8 Pass Efficiency Defense 42.41 Western Ky. 8.42 Oklahoma 42.41 1 Total Defense 23 255.00 Connecticut 59.00 3 Texas Tech 84.00 Scoring Defense 14 7.00 Oklahoma St. .00 Oklahoma St. .00 Net Punting 26.75 Utah 52.50 Texas 52.33 96 Punt Returns 44 10.00 44.33 Northwestern 67.00 6 Kansas St. Kickoff Returns T-97 .00 Southern California 100.00 Oklahoma St. 61.00 6 Turnover Margin T-49 .00 Kent St. Kansas 3.00 6.00 6 Pass Defense 2 48.00 Western Ky. 11.00 Oklahoma 48.00 1 Passing Efficiency 128.43 New Mexico St. 248.73 West Virginia 194.16 62 7 Sacks T-35 2.00 South Fla. 6.00 2 Texas Tech 3.00 Tackles For Loss 5.00 California 12.00 Oklahoma St. 12.00 65

Boston College

Sacks Allowed T=tied at this ranking

PLAYER RANKINGS

83

3.00

Player must have played in 75% of team's games Summary of the top 100 national leaders and top 25 conference leaders 15 categories ranked

Category	Player	National Rank	Actual	National Leader	Actual	Conf Rank	Big 12 Conference Leader	Actual
Rushing	Damien Williams	T-47	104.00	Ellington (Clemson)	231.00	T-9	Hubert (Kansas St.)	152.00
	Dominique Whaley		54.00			T-18		
Passing Efficiency (Min. 15 Att./Game)	Landry Jones	59	128.47	Manley (New Mexico St.)	248.76	8	Brewer (Texas Tech)	206.52
Total Offense	Landry Jones	75	203.00	Nassib (Syracuse)	500.00	5	Smith (West Virginia)	388.00
	Damien Williams		104.00			T-19		
Receptions Per Game	Kenny Stills	T-56	6.00	Jarboe (Arkansas St.)	13.00	T-9	Austin (West Virginia)	10.00
	Trey Metoyer		4.00			T-15		
	Justin Brown		4.00			T-15		
	Dominique Whaley		3.00			T-24		
Receiving Yards Per Game	Kenny Stills	13	121.00	Franklin (New Mexico St.)	236.00	1	Stills (Oklahoma)	121.00
	Justin Brown		32.00			22		
Interceptions				Howard (Ohio St.)	2.00		McDougald (Kansas)	2.00
Punting (Min. 3.6 Punts/Game)	Tress Way	11	46.43	Renfro (Maryland)	53.00	1	Way (Oklahoma)	46.43
Punt Returns (Min. 1.2 Ret./Game)	Justin Brown	T-36	10.00	Mark (Northwestern)	67.00	7	Lockett (Kansas St.)	22.00
Kickoff Returns (Min. 1.2 Ret./Game)				Archer (Kent St.)	77.50		Buie (West Virginia)	12.00
Field Goals	Mike Hunnicutt	T-35	1.00	Parkey (Auburn)	4.00	T-3	Cantele (Kansas St.)	3.00
Scoring	Mike Hunnicutt		6.00	Grice (Arizona St.)	18.00	T-18	Roland (Oklahoma St.)	18.00
	Damien Williams		6.00			T-18		
	Kenny Stills		6.00			T-18		
	Brannon Green		6.00			T-18		
All-Purpose Runners	Kenny Stills	69	130.00	Lee (Southern California)	282.00	5	Hubert (Kansas St.)	176.00
	Damien Williams		104.00			T-14		
Sacks	Jamarkus McFarland	T-20	1.00	Werner (Florida St.)	4.00	T-1	Johnson (Texas Tech)	1.00
	Rashod Favors		.50			T-12		
	Chuka Ndulue		.50			T-12		
Tackles	Tony Jefferson	T-66	10.00	Simon (Western Mich.)	18.00	T-4	Bruce (West Virginia)	16.00
	Javon Harris		8.00			T-7		
	Tom Wort		7.00			T-11		
	Chuka Ndulue		7.00			T-11		
	R.J. Washington		6.00			T-17		
	Aaron Colvin		6.00			T-17		Î
Tackles For Loss	Gabe Lynn	T-83	1.50	Werner (Florida St.)	5.00	T-10	Hyder (Texas Tech)	3.00
	Tom Wort		1.00			T-14		
	Javon Harris		1.00			T-14		