### 7 NATIONAL CHAMPIONSHIPS | 27 BOWL CHAMPIONSHIPS | 43 CONFERENCE CHAMPIONSHIPS | 7 BIG 12 CHAMPIONSHIPS | 33 10-WIN SEASONS

# **OKLAHOMA**

### Oklahoma Football Media Contacts

Pete Moris, Assistant Athletics Director - Communications 0: (405) 325-0096 | E: pmoris@ou.edu Karl Anderson, Assistant Director 0: (405) 325-8571 | E: karl.anderson@ou.edu Jordan Christiansen, Graduate Assistant 0: (405) 325-8413 | E: jordanc@ou.edu

### 153 FIRST-TEAM ALL-AMERICANS | 454 FIRST-TEAM ALL-CONFERENCE SELECTIONS | 5 HEISMAN WINNERS | 64 NATIONAL AWARD RECIPIENTS

### 2012 Oklahoma Schedule

Date		Opponent	Tim	e/Result	TV	
9/1/	12	at UTEP	W	24-7	FSN	
9/8/	/12	FLORIDA A&M	W	69-13	PPV	
9/22	2/12	#15 KANSAS ST.	L	24-19	FOX	
10/6	6/12	at Texas Tech	W	41-20	ABC	
10/1	3/12	vs. #15 Texas <sup>*</sup>	W	63-21	ABC	
10/2	20/12	KANSAS	W	52-7	FSN	
10/2	27/12	<b>#5 NOTRE DAME</b>	L	30-13	ABC	
11/3	/12	at Iowa State	W	35-20	ABC	
11/1	10/12	BAYLOR	2	:30 PM	FSN	
11/1	7/12	at West Virginia		6 p.m.	FOX	
11/2	24/12	OKLAHOMA ST.		TBA	TBA	
12/1	/12	at TCU		TBA	TBA	

\* - Cotton Bowl (Dallas, Texas)

All times Central, home games in all caps

# **FOLLOW THE GAME**

### Television (FSN)

Steve Physioc	olay-by-play
Jayice Pearson	analyst
Laura McKeeman	sideline

Sooner Sports TV - Saturdays

Sooner Sports Gameday 10 a.m. Official pregame show on FS Oklahoma

Sooner Sports Overtime After game Official postgame show on FS Oklahoma

### Radio (Sooner Network)

Flagship: KOKC AM-1520	×Ψ.
Sirius/XM - 117/202	
Internet: SoonerSports.com (sub	scription)
Toby Rowland	play-by-play
Merv Johnson	analyst
Chris Plank	sideline
Dusty Dvoracek/Teddy Lehman	sideline analysts
р	re/postgame hosts

### Twitter

@SoonerSportscom
@SoonerSportsTV




# STAT OF THE WEEK


**10-0** Oklahoma owns a perfect 10-0 record in home games against Baylor. In six home wins vs. Baylor under Stoops, OU has outscored the Bears by a 237-88 margin (39.5 - 14.7 ppg).



Support provided to OU Athletics Communications by STATS, LLC.



The Game At A Glance	
Date:Saturday, Nov. 10, 2012	
Time: 2:30 p.m. CT	
Location: Norman, Okla.	
Venue:Gaylord Family -	
Oklahoma Memorial Stadium	
Surface:Grass	
Capacity: 82,112	
Series: OU leads, 20-1	



### The Oklahoma-Baylor Match-Up

- Oklahoma is coming off a 35-20 victory at Iowa State (11/3), while Baylor posted a 41-14 win vs. Kansas (11/3).
- The victory over Iowa State was the 145th of Bob Stoops' career, tying Bud Wilkinson for second all-time on the OU victory list behind Barry Switzer (157). Along with Bennie Owen (122), OU is the only school boasting four coaches with 100+ wins.
- OU's two losses have come against No. 2 (BCS)/No. 3 (AP) Kansas State (9-0) and No. 4 (BCS)/No. 4 (AP) Notre Dame (9-0), a pair of top-four teams who own a combined 18-0 record.
- The Sooners are currently No. 14 in the AP Poll, No. 13 in the USA Today Coaches' Poll and No. 12 in the BCS standings.
- The Sooners are 20-1 all-time vs. the Bears with that lone blemish coming by a 45-38 margin at Baylor (11/19/11).
- OU ranks 15th in the nation in scoring offense (39.5 ppg), while Baylor ranks 114th in scoring defense (39.1).
- OU's defense is 12th in the NCAA in pass defense (170.0 ypg) and 17th in the nation in total defense (312.9 ypg). The Sooners will face a BU offense that leads the nation in pass offense (392.1) and total offense (581.5 ypg).
- OU is the only Big 12 team that hasn't permitted a 300-yard passer in 2012. QB Seth Doege threw for 203 yards at Texas Tech (10/6), the highest total OU has permitted an opposing passer this season. Baylor QB Nick Florence leads the nation in passing (377.4 ypg). His lone non-300-yard game in 2012 was a 289-yard outing vs. TCU (10/13).
   OU ranks 14th in the NCAA in total offense (488.8 ypg). BU is 120th of 120 FBS teams in total defense (527.3 ypg).

### More Key Stats on Oklahoma vs. Baylor

- The Sooners are 129-9 when leading at the half under Stoops, 11-0 all-time vs. Baylor and 5-0 in 2012.
- OU has won 30 straight games when leading at half. OU owns a 166-58 first-half scoring edge in 2012.
- The Sooners are 45-3 in Big 12 home games under Stoops and are 24-1 in November home games under his tenure, including a streak of 19 consecutive November home victories at Owen Field.
- The Sooners are 79-1 at home under Stoops when scoring 24 points or more. Baylor has permitted 24 points or more in seven of its eight games this season, permiting a season-low 14 points vs. Kansas C11/3).
- OU is 30-0 under Stoops when producing a 100-yard rusher and a 100-yard receiver. RB Brennan Clay registered a career-high 157 rushing yards, while WR Justin Brown posted a career-high 107 receiving yards at ISU (11/3).
- Five different Sooners own a 100-yard receiving game in 2012 (Brown, Kenny Stills, Sterling Shepard, Trey Millard and Sterling Shepard), tying a previous single-season mark set in 2001 and 2008.
- Oklahoma ranks in the FBS top five in both punt return average (4th 16.8) and kick return average (5th 28.8).
- Under Stoops, OU is 33-2 with 28 or more first downs. Baylor is 120th in the country, allowing 28.9 first downs a game.

### OU Dominance vs. Baylor During the Stoops Era, Stats During Big 12 Winning Streak

- The Sooners are 36-0 at home under Stoops when allowing 10 points or less, including a 7-0 mark vs. Baylor.
   In 13 games under Stoops, OU has outscored Baylor 553-200 (42.5 15.4 ppg). OU has outgained Baylor in total yards (493.1 281.4 avg.), passing yards (324.8 187.8 avg.) and rushing yards (168.3 93.6 avg).
- QB Landry Jones is 62-90 for 772 yards with three TDs and two INTs (147.5 rating) in two starts vs. Baylor.
- Jones threw for a season-high 405 yards and four TDs vs. ISU (11/3), his 10th career 400-yard game. He is 126-194 for 1,584 yards with 12 TDs and four INTs (149.8 rating) in Big 12 play in 2012.
- Opposing QBs are 91-173 for 989 yards with two TDs and eight INTs (95.2 rating) over OU's last four conference tilts.
- OU has outscored its last four conference opponents by a 191-68 margin (47.8-17.0 ppg).
- Oklahoma has outgained its last four Big 12 foes in total yardage by an average of 511.8 to 312.0 ypg, while posting a +5 (10 takes/5 gives) turnover differential and holding a 104-73 overall edge in first downs.

### Oklahoma vs. Baylor (11/10/12)

### **QUICK FACTS**

	Oklahoma	Baylor
Location	Norman, OK	Waco, TX
Founded	1890	1845
Enrollment	30,754	15,029
Nickname	Sooners	Bears
Colors	Crimson, Cream	Green, Gold
Conference	Big 12	Big 12
Stadium Capacity	82,112	50,000
All-time Record	827-309-53	545-543-44
Bowls (Record)	45 (27-17-1)	18 (9-9)
Lettermen Ret/Lost	46/19	50/20
2011 Record	10-3	10-3
2011 Conf. Record	6-3	6-3
2011 Conf. Finish	T-3rd	T-3rd
2011 Final AP Ranki	ng 16th	13th

# TEAM COMPARISON (GAMES THROUGH 11/3)

	00	BU
Scoring Offense Per Game	39.5	43.8
Scoring Defense Per Game	17.8	39.1
First Downs Per Game	25.3	28.1
Rushing Yards Per Game	175.1	189.4
Rushing Defense Per Game	142.9	200.6
Passing Yards Per Game	313.6	392.1
Passing Defense Per Game	170.0	326.6
Total Offense Per Game	488.8	581.5
Total Defense Per Game	312.9	527.2
Int. thrown/Opp Int. Thrown	6/9	11/9
Sacks by/Allowed	17/12	10/13
Third Down Off./Def.	50%/39%	40%/58%
Red Zone Off./Def.	93%/78%	83%/85%
Kickoff Return Avg.	28.8	19.9
Punt Return Avg.	16.8	6.9
Fum. Lost/Gained	5/2	6/5
Penalties/Yds per game	5.9/48.4	7.4/62.9
Field Goals	10-11	10-16

# NCAA RANKING COMPARISON

(GAMES THROUGH 11/3)

	00	BU
Scoring Offense	15th	6th
Scoring Defense	17th	114th
First Downs	16th	7th
First Downs Defense	11th	120th
Rushing Yards	49th	39th
Rushing Defense	43rd	97th
Passing Yards	16th	1st
Passing Defense	12th	118th
Total Offense	14th	1st
Total Defense	17th	120th
Sacks	T-58th	104th
Sacks Allowed	T-44th	T-52nd
Turnover Margin	T-56th	84th
Third Down Offense	T-11th	62nd
Third Down Defense	61st	120th
Red Zone Offense	T-4th	T-45th
Red Zone Defense	T-35th	T-87th
Kickoff Return Avg.	5th	82nd
Punt Return Avg.	4th	84th



since 2004 after a loss.

Offense

Defense

via fumble recoveries.

**Special Teams** 

Category

**Rush Yards** 

Receptions

Rec. Yards

Interceptions

Punting Avg.

Punt Ret. Avg.

KO Ret. Avg.

Tackles

Touchdowns

Pass Eff. Rating

**OKLAHOMA** 

Oklahoma bounced back from a loss vs.

Notre Dame (10/27) with a 35-20 win at

Iowa State (11/3). The Sooners improved

Sooners

A balanced offensive attack has been the name of the game

back Damien Williams leads the team and ranks fifth in the

Big 12 with 73.5 rushing yards per game. Senior quarterback

Landry Jones has completed 65 percent of his passes with 16

touchdowns and six interceptions. Junior wide receiver Kenny Stills has been his top target, recording 51 catches for 649 yards

Oklahoma boasts the No. 17 defense in the nation through

seven games, giving up 312.9 vards of offense per contest. In

addition, the 17.8 points per game allowed also ranks 17th in

the country. OU's passing defense sits 12th in the FBS, yielding

just 170.0 yards per game. OU has forced 10 turnovers in the past five games, with eight coming off interceptions and two

Sophomore Michael Hunnicutt has made 10-11 field goals in 2012, while senior punter Tress Way is averaging 42.5 yards per

kick. Justin Brown is third in the nation averaging 17.8 yards

would rank third if he had enough returns to qualify.

per punt return, while Roy Finch's 35.7 average on kick returns

**OKLAHOMA LEADERS** 

Plaver

Dami. Williams

Bell

Jones

Stills

Stills

Jefferson

J. Harris

J. Brown

Way

Finch

and six touchdowns through eight games.

for the Sooners in 2012 as they rank 15th nationally in scoring,

16th in passing yards and 49th in rushing yards. Junior running

# THE TEAMS AT A GLANCE



# BAYLOR Bears

Baylor halted a four-game losing streak with a 41-24 victory over Kansas (11/3). It was the first Big

12 win of the year for the Bears, who are now 4-4 on the season and 1-4 in the conference.

### Offense

No offense is putting up better numbers than Baylor, which is averaging a nation's best 581.5 yards per game. Quarterback Nick Florence leads the country with 377.4 passing vards per game, and he's thrown 25 touchdown passes with 11 interceptions. His top target has been Terrance Williams, who leads the country with 167.5 receiving yards per game.

### Defense

Baylor has the No. 1 offense in the country, but it's defense ranks last in the nation at No. 120. The Bears give up 527.3 yards per game, while no other team is yielding more than 498.4 yards. Baylor ranks 97th in rush defense, 114th in scoring defense and 118th in passing defense. Six of BU's eight opponents this year gained over 500 yards, including West Virginia, which gained 807 yards (9/29).

### Special Teams

Spencer Roth ranks fourth in the Big 12 with an average of 43.8 yards per punt, though he only kicks it away 2.75 times per game. Aaron Jones has made 10-16 field goals this year, though he is 7-10 from less than 40 yards and 3-6 from beyond 40 yards. Baylor ranks 82nd in the nation in kickoff return yards (19.9) and 84th in punt returns (6.9).

### **BAYLOR LEADERS**

Category	Player	Total
Touchdowns	Williams	10
Rush Yards	Martin	468
Pass Eff. Rating	Florence	165.5
Receptions	Williams	71
Rec. Yards	Williams	1340
Tackles	Dixon/Hager	73
Interceptions	Dixon	2
Punting Avg.	Roth	43.8
Punt Ret. Avg.	Norwood	8.3
KO Ret. Avg.	Goodley	20.1

# SPOTLIGHT PLAYERS



**RB Brennan Clav** Making his first start of the season at Iowa State (11/3), running back Brennan Clay set career highs in both rushes (24) and rushing yards (157).



Total

9

588

51

649

68

4

42.5

17.8

35.7

143.9

Taking over for Heismanwinner Robert Griffin III, Nick Florence leads the country with 377.4 passing yards per game and is ninth with a pass efficiency rating of 165.5

# **OU-BU SERIES (20-1)** (STOOPS ERA AT OU, 12-1)

Date	Result	Of Note
09/18/99	W, 41-10	Heupel sets OU records for comp., att., yards
11/04/00	W, 56-7	Sooners build 42-0 halftime lead
10/20/01	W, 33-17	White throws for 343 yards; OU wins 20th straight
11/16/02	W, 49-9	Griffin scores 4 TDs, 3 rushing
11/15/03	W, 41-3	White tosses for 307 yards, 4 TDs
11/20/04	W, 35-0	Peterson runs for 240 yards, 3 TDs
10/22/05	W, 37-30	OU rallies to pull out win in double OT
11/18/06	W, 36-10	Sooners score 23 straight in 3rd to pull away
11/10/07	W, 52-21	Murray scores 4 TDs, including 91-yard KO return
10/04/08	W, 49-17	Sooners lead 28-0 after 1st quarter
10/10/09	W, 33-7	Bradford returns from injury, throws for 389 yds.
11/20/10	W, 53-24	Jones completes 26-39 for 325 yards, 3 TDs
11/19/11	L, 38-45	Baylor records first win ever over OU



### **FANTASTIC FOUR**

Oklahoma is the only program in history to have four coaches with 100 or more wins. Head coach Bob Stoops has joined the Oklahoma coaching legends and is looking now to move up the ranks. Stoops is now tied with Hall of Famer Bud Wilkinson with 145 wins at Oklahoma.

157	. Barry Switzer	1973-88
145	. Bud Wilkinson	1947-63
145	BOB STOOPS	. 1999-pres.

### **ACTIVE WIN LIST**

Head coach Bob Stoops is one of the winningest active head coaches in college football with at least 10 years experience (games at FBS schools only).

### **By Percentage**

.832 (114-23)	. Urban Meyer	. Ohio State
.801 (145-36)	.BOB STOOPS	OKLAHOMA
.777 (115-33)	. Gary Patterson	. TCU
.745 (114-39)	. Mark Richt	. Georgia
.728 (110-41)	. Les Miles	. LSU

### **By Total Wins**

228	. Mack Brown	Texas
213	. Frank Beamer	Virginia Tech
204	. Steve Spurrier	South Carolina
168	. Bill Snyder	Kansas State
162	. Gary Pinkel	Missouri
150	. Nick Saban	Alabama
145	.BOB STOOPS	.OKLAHOMA

### **By Wins Per Year**

10.7	BOB STOOPS	OKLAHOMA
10.4	Urban Meyer	Ohio State
9.9	Gary Patterson	TCU
9.6	Mark Richt	Georgia
9.4	Les Miles	LSU

# **PILING UP WINS FAST**

Taking the head coaching reins for the first time when joining the Sooners in 1999, Bob Stoops won more games through his first 10 seasons than any other coach in the modern era:

George Woodruff, Penn	124	1892-01
BOB STOOPS, OKLAHOMA	109	1999-08
Urban Meyer, multiple	104	2001-10
Paul Johnson, multiple	99	1997-06
Barry Switzer, Oklahoma	98	1973-82

### **COACHING LONGEVITY**

Only three active FBS coaches have been at their schools for more consecutive seasons than Bob Stoops at OU.

Frank Beamer	Virginia Tech	1987
Larry Blakeney	Troy	1991
Mack Brown	Texas	1998
BOB STOOPS	OKLAHOMA	1999
Kirk Ferentz	Iowa	1999



# THE HEAD COACHES

# Bob Stoops Oklahoma

Last season, Oklahoma registered its 10th 10-win season under Stoops. In 2010 Oklahoma won its seventh Big 12 title, all of which have come under the current head coach. Stoops didn't arrive

at OU until the Big 12 was three years old, but already he has coached the program to more than twice as many championships as any other school in the league.

Stoops won a national crown in 2000, just his second season in Norman, and has led the Sooners to a school-record 13 consecutive bowl games, including eight of the BCS variety.

Along the way, he has picked up 17 coach of the year citations, including eight on the national level (only five coaches nationally have won more conference coach of the year awards), and watched five assistant coaches move into Football Bowl Subdivision head coaching positions.

Stoops can claim 145 victories (he reached 100 victories faster than any coach in college football history) and has a 45-21 mark against opponents ranked among the Associated Press top 25.

Two Heisman winners and five Heisman finalists have been characteristic of the talent Stoops and his staff have attracted. The offenses have been among the best in college football history (the 2008 team was the first to score 60 or more points in five straight games en route to scoring an NCAA record 716 points).

The defense has been stingy and is the only program to produce two players who won the Thorpe and Nagurski Awards in the same season.

Stoops has been characterized as a grounded family man, big-game coach, relentless recruiter, strong leader and a person with uncommon perspective.

The son of a coach, Stoops was a four-year starter at lowa. He began his coaching career in 1983 as a volunteer in the Hawkeye program under Hayden Fry, working through the ranks until he became co-defensive coordinator at Kansas State (1991-95). There he played a key role in one of the most impressive turnarounds in college football history while serving on Bill Snyder's staff.

Eventually, he left for Florida and a three-year stint as Steve Spurrier's defensive coordinator. It was with the Gators, and a national championship team in 1996, that the spotlight found Stoops and made him one of the hottest names in the profession.

### **STOOPS SUMMARY**

OU Head Coach 14	th Season, 145-36 (.801)
Big 12 Record	
Bowl Game Record	
Home Record	
Away Record	41-18 (.695)
Neutral Record	25-13 (.658)
vs. Ranked Opponents	45-21 (.682)
vs. Non-Conference Opponents	51-13 (.797)
vs. Baylor	12-1 (.923)
Alma Mater	lowa (1983)



# Art Briles Baylor

Art Briles is in his fifth season as the head coach at Baylor (29-29) and is in his 10th season overall (63-57).

During a historic record-breaking 2011 season, Briles led Baylor to a school-

record 10 wins and its highest final ranking (12th) since 1986, earned the school's first bowl victory in 19 years and coached the first Heisman Trophy winner in program history - quarterback Robert Griffin III.

Briles' accomplishments were recognized when he was named a 2011 Paul "Bear" Bryant Coach of the Year Award finalist. The Bears finished the 2011 season with a 10-3 record, including a memorable 67-56 Alamo Bowl win over Washington, and ranked 12th (coaches) and 13th (AP) nationally.

Briles' transformation of the Baylor football program took a major step in 2010, when he led the Bears to a 7-6 record and the school's first bowl game in 16 years. Baylor's accomplishments earned Briles the 2010 American Football Coaches Association (AFCA) Region 4 Coach of the Year award.

Briles came to Baylor after reviving the University of Houston football program in a five-year stretch from 2003 to 2007.

After inheriting a Houston program that was just two years removed from an 0-11 season, Briles won eight total games from 2000 to 2003, posted a 34-28 record with the Cougars and guided them to four bowl games. He ranks as the program's third-winningest head coach behind College Football Hall of Famer Bill Yeoman (160 wins in 26 seasons) and Clyde Lee (37 victories in seven seasons).

Briles arrived at Houston from Texas Tech, where he spent three years (2000-02) as the Red Raiders' running backs coach.

Prior to moving into the collegiate coaching ranks at Texas Tech, Briles spent 12 seasons (1988-99) as head coach and athletic director at Stephenville [Texas] High School. His Yellowjacket teams won four state championships, capturing back-to-back crowns in 1993 and 1994 and repeating that feat in 1998 and 1999.

Briles and his wife, Jan, have three children: Jancy, a UH graduate who works in the Dallas Cowboys Public Relations office; Kendal, a Cougar letterman and UH graduate who serves as an assistant coach on his father's Baylor staff; and Staley Lebby, a UH graduate. Briles was inducted into the Texas High School Football Hall of Fame in April 2008.

### **BRILES SUMMARY**

Baylor Head Coach	5th Season, 29-29 (.500)
Overall Head Coach	10th Season, 63-57 (.525)
Big 12 Record	14-24 (.368)
Bowl Game Record	1-4 (.200)
vs. OU	1-4 (.200)
Alma Mater	Abilene Christian (1984)



# 

TH	E LAST	TIME V	S. BAYLOR	l L
11.19.11 • Fl	oyd <u>Casey</u>	/ Stad <u>ium (4</u>	40,281) • Waco	, Tex <u>as</u>
		lahoma		38
D	#22 B	aylor		45
WACO, Texas - Robert Griff Williams with eight secon				
The Sooners had overcom run, a 6-yarder with 51 se	e a two-touchdo			
The Bears then went 80 ya finding Williams in the ba	ards in five plays,			
Oklahoma had scored tw fortunate bounce to get e	o quick touchdo			
Griffin's pass over the mid The ball went about 20 ya Wright, who sprinted to a	dle deflected off rds farther down	field, and was grabb		
Score by Quarters 1	2 3 4	Score		
Oklahoma 3 Baylor 3 1	 7 14 14 - 4 14 14 -		(8-2, 5-2) (7-3, 4-3)	
3rd 13:13 OU - Millard, T 11:11 OU - Bell, Blak 06:39 BU - Wright, K 01:15 BU - Najvar, Jo 4th 12:49 BU - Ganaway 05:55 OU - Bell, Blak 00:51 OU - Bell, Blak	e 3 yd run (Hunni vin 69 yd pass fro rey 5 yd run (Hun e 1 yd run (Hunni endall 87 yd pass rdan 13 yd pass fr , T. 11 yd run (Jon e 4 yd run (Hunni e 6 yd run (Hunni e 6 yd run (Hunni	icutt, Mike kick), 11- m Griffin III, R. (Jone nnicutt, Mike kick), 4- icutt, Mike kick), 2-3 from Griffin III, R. (Jon om Griffin III, R. (Jon ese, Aaron kick), 4-7- icutt, Mike kick), 7-7 icutt, Mike kick), 10-	72 4:36 s, Aaron kick), 1-69 0:15 -69 1:47 2 0:41 nes, Aaron kick), 2-84 0:49 s, Aaron kick), 10-85 2:40 4 1:21 5 2:32	0U 17 - BU 17 0U 24 - BU 17 0U 24 - BU 24 0U 24 - BU 24 0U 24 - BU 38 0U 24 - BU 38 0U 31 - BU 38 0U 38 - BU 38
FIRST DOWNS		<b>OU</b>	BU	
RUSHES-YARDS (NET)	-	29 36-158	28 38-131	
PASSING YDS (NET) Passes Comp-Att-Int-TD		447 36-51-1-0	485 22-35-0-4	
TOTAL OFFENSE PLAYS-YAI	RDS 8	87-605	73-616	
Fumble Returns-Yards-TD		0-0-0	0-0-0	
Punt Returns-Yards-TD Kickoff Returns-Yards-TD		4-17-0 7-159-0	2-13-0 4-60-0	
Interception Returns-Yard	s-TD (	0-0-0	1-0-0	
Punts: Number-Avg Fumbles-Lost		5-40.6 2-2	6-40.3 1-0	
Penalties-Yards		2-2 9-90	8-55	
Possession Time	-	34:15	25:45	
Third-Down Conversions		6 of 14	3 of 13	
Fourth-Down Conversions Red-Zone Scores-Chances		1 of 2 5-5	1 of 2 4-5	
Sacks By: Number-Yards		2-13	2-13	
<b>RUSHING:</b> OU - Finch 17-9 Griffin III 18-72; Ganaway			Clay 4-14; Millard 2-8, 1; Jo	nes 5-(-1). BU -
PASSING: OU - Jones 36-5	1-1-447, O. BU - G	riffin III 21-34-0-479	, 4; Monk 1-1-0-6, 0.	
<b>RECEIVING:</b> OU - Reynolds Jackson 2-24; Miller 2-22; I Najvar 1-13, 1; Goodley 1-	Villard 2-18. BU -			
INTERCEPTIONS: OU - No	ne. BU - Morton 1	-0.		
FUMBLES: OU - Franks 2-2	. BU - Griffin III 1-	0.		
SACKS (YDS): OII - Alexan	der 1-7. lefferson	0 5-3. McFarland 0 5	-3 RII - lean-Rantiste 7-13	ł

SACKS (YDS): OU - Alexander 1-7; Jefferson 0.5-3; McFarland 0.5-3. BU - Jean-Baptiste 2-13.

TACKLES (UA-A): OU - Wort 4-5; Nelson 2-7; Harris 5-1; Colvin 4-2; Lewis 4-2; Hurst 4-1; Alexander 3-2; Fleming 3-1; King 3-1; Jefferson 2-2; Proctor 1-1; Reynolds 0-2; Jones 0-2; Winchester 0-2; Washington 1-0; Musil 1-0; McGee 0-1; Lewis 0-1; McFarland 0-1. BU - Holl 9-7; Hicks 8-4; Coffey 4-8; Dixon 6-2; Morton 5-1; Chadwick 2-4; Williams 3-0; Jean-Baptiste 3-0; Lloyd 2-1; Golston 2-0; Johnson 2-0; McAllister 1-1; Parks 1-0; Fuller 1-0; Trahan 1-0; Sampson 1-0; Hager 0-1; Elliott 0-1; Robertson 0-1.

### **OKLAHOMA FBS RANKINGS DURING THE STOOPS ERA** (among teams in FBS since 1999; through games as of 11/3/12)

tillough guilles us of 11/3/12/				
Rank	Category	Total		
No. 1	3rd-Down Defense	31.0%		
No. 2	Turnovers Forced	405		
No. 2	Wins	145		
No. 2	Fewest Losses	36		
No. 2	Winning Percentage	.801		
No. 2	3rd-Down Conversions	1,172		
No. 2	Touchdowns Scored	864		
No. 2	Total Points Scored	6,712		
No. 2	Points Per Game	37.1		
No. 2	Interceptions	247		
No. 2	Safeties Recorded	17		
No. 2	Punt Returns	565		
No. 3	Passing First Downs	2,210		
No. 3	Interception Yards	3,570		
No. 3	Opponent Pass Rating	105.6		
No. 3	Opponent Pass Yards Per Attempt	5.99		

Career Games/Starts		Play	/ers	GP/GS	
Players GP/GS			0L .		17/9
	Landry Jones	48/45	LB	Caleb Gastelum	17/0
DB	Demontre Hurst	48/35	FB	Aaron Ripkowski	16/1
P	Tress Way	48/0	DE	Chuka Ndulue	15/6
LB	Joseph Ibiloye	47/7	QB	Blake Bell	15/0
LB	Jaydan Bird	47/0	RB	Dominique Whaley	13/7
	Justin Brown	45/38	0L	Tyrus Thompson	13/1
DT	Jamarkus McFarland	42/18	QB	Drew Allen	12/0
OL	Tyler Evans	39/28	DE	Geneo Grissom	12/0
DB	Javon Harris	39/16	DB	Joe Powell	9/0
DE	David King	38/16	RB	Damien Williams	8/4
LB	Daniel Franklin	37/0	WR	Sterling Shepard	8/3
OL	Gabe Ikard	35/33	DE	Rashod Favors	8/0
DB	Tony Jefferson	35/29	TE	Brannon Green	8/0
LB	Corey Nelson	35/18	DB	Quentin Hayes	8/0
FB	Trey Millard	35/9	LB	Eric Striker	8/0
DE	R.J. Washington	35/5	WR	Trey Metoyer	7/4
DB	Aaron Colvin	34/21	WR	LaColtan Bester	7/0
	Kenny Stills	33/33	DT	Jordan Phillips	7/0
OL	Austin Woods	33/0	LB	Frank Shannon	7/0
LB	Tom Wort	32/29	DB	Kass Everett	6/0
K	Patrick O'Hara	32/0	0L	Derek Farniok	6/0
	Jalen Saunders	30/16	WR	Durron Neal	6/0
DT	Stacy McGee	30/15	DT	Torrea Peterson	6/0
RB	Roy Finch	29/8	0L	Ty Darlington	5/0
OL	Bronson Irwin	29/8	0L	Nila Kasitati	5/0
0L	Lane Johnson	28/19	LB	P.L. Lindley	5/0
DT	Casey Walker	28/17	DT	Marquis Anderson	4/0
RB	Brennan Clay	28/5	DE	Mike Onuoha	4/0
DB	Gabe Lynn	26/9	DE	Charles Tapper	4/0
DB	Trey Franks	25/6	WR	Derrick Bradley	3/0
DB	Lamar Harris	21/0	DE	Nathan Hughes	3/0
DB	Jesse Paulsen	21/0	DB		3/0
K	Mike Hunnicutt	20/0	TE	Taylor McNamara	2/1
FB	Marshall Musil	20/0	TE	John-Philip Hughes	2/0
WR	Jaz Reynolds	19/6		Seth Carter	1/0
	Julian Wilson	19/1	WR	Don Caudhill	1/0
LB	Aaron Franklin	18/0	К	Nick Hodgson	1/0
OL	Adam Shead	17/13	0L	Jake Reed	1/0
			DL	Damon Wiliams	1/0

# **ACTIVE SOONER STREAKS**

183 - Games in which OU has scored
133 - Televised games
84 - Home sellouts
13 - Seasons in a bowl game
13 - Seasons OU won at least five Big 12 games
10 - Seasons in which at least three OU players drafted
6 - Seasons with OU player first team All-American

# **ALL-TIME WINS**

	TEAM	RECORD	GAMES
1.	Michigan	901-313-36	1,250
2.	Texas	865-332-33	1,230
3.	Notre Dame	862-300-42	1,204
4.	Nebraska	853-351-40	1,244
5.	Ohio State	835-316-53	1,204
6.	OKLAHOMA	827-309-53	1,189
7.	Alabama	823-320-43	1,186
8.	Tennessee	798-351-53	1,203
9.	USC	784-315-54	1,154
10.	Georgia	755-401-54	1,210
10.	deorgia	755 101 51	1/210

# ALL-TIME AP POLL LEADERS

	TEAM	TOTAL WEEKS
1.	Ohio State	797
2.	Michigan	780
3.	OKLAHOMA	729
4.	Notre Dame	724
5.	USC	715
_		

# **POLL POSITION**

In the 217 AP poll weeks since Bob Stoops became head coach ...

Weeks at No. 1	30
Weeks in the top 5	132
Weeks in the top 10	144
Total weeks	190
Longest streak	98
Weeks OU was unranked	28
Weeks OU was unranked in his first season (1999)	15
Weeks unranked in nine seasons prior to Stoops	79

# **OU BY THE NUMBERS**

9,347 - Seats added to stadium in Stoops era	
322 - TV games that showed OU	
135 - Games held double-digit lead in Stoops era	
138 - Wins since 2000	
101 - Weeks ranked No. 1 by AP (leads nation)	
90 - Years played in its current stadium, including 2	2012
64 - National award winners produced by OU	
59 - NFL draft picks under Stoops	
36 - Undefeated home seasons	
37 - Scoring average under Stoops	
33 - All-Americans under Stoops (2.5/year)	
15 - States represented on Oklahoma roster	
5 - OU has played in all five BCS games	

# Sooner Bests vs. Baylor

Individual
Rushing yards240, Adrian Peterson, 2004
Touchdown Rushes4, D. Murray/B. Bell, 2007/2011
Longest Rush
Passing Yards
Touchdown Passes 4, Jason White, 2003
Longest Comp
Receptions12, Ryan Broyles, 2010
Receiving Yards139, Juaquin Iglesias, 2009
Touchdown Receptions2, Brandon Caleb, 2007
All-Purpose Yards243, DeMarco Murray, 2007
Tackles15, Rod Shoate, 1974
Interceptions2, 4x, MR: Reggie Smith, 2006
Sacks 2, C.J. Ah You and Alonzo Dotson, 2006
Team
Most Points Scored 56, 2000
Rushing Yards 480, 1973
Passing Yards
Total Yards 605, 2011
Rushing Defense48, 2006
Passing Defense 25, 2000
Total Defense 94, 2000

# **Ties to the Teams**

**Sooners from Texas:** There are 47 players from the state of Texas on the OU roster, but none are from the city of Waco. Demontre Hurst and Quentin Hayes of Lancaster (83 miles) live closest to Waco.

Fewest Points Allowed ......0, 2004

**Bears from Oklahoma:** CB Tuswani Copeland (Lawton, MacArthur HS);

# **10-Win Seasons**

OU leads the nation with 33 seasons in which the program has won 10 or more games.

	Team	10-Win Seasons
1.	OKLAHOMA	33
2.	Alabama	31
3.	Michigan/Nebraska	26
5.	Southern Cal	24

- Stoops' 10 double-digit win seasons in his first 13 as a head coach are unmatched among active FBS coaches.
- Since Stoops' first season in 1999, only Boise State and Virginia Tech (11) have more 10-win seasons than the Sooners (10).

	Team	<b>10-Win Seasons</b>
1.	Boise State/Virginia Tech	11
3.	OKLAHOMA	10

In the 13 seasons prior to Stoops' arrival, the Sooners registered just two 10-win seasons, doing it in 1986 & 1987 under Barry Switzer.

# **Red Zone Production**

Oklahoma is seventh in the nation with a Red Zone scoring percentage of 92.7 percent. The Sooners have scored on 38 of 41 trips inside the Red Zone.

	Team	Drives	Scores	TD	FG	PCT.
1.	Louisville	39	38	30	8	97.4
2.	Clemson	42	40	31	9	95.2
3.	Alabama	38	36	28	8	94.7
4.	Mississippi	30	28	21	8	93.3
	Wyoming	30	28	23	5	93.3
6.	Florida State	55	51	38	13	92.7
7.	OKLAHOMA	41	38	29	9	92.7

On defense, Oklahoma has allowed teams to score on 14 of 18 trips inside the Red Zone (77.8 percent), tying for 35th in the nation. In addition, those 18 trips are second behind only Alabama (17).

# **Bouncing Back**

- Dating to 2004, the Sooners are 20-0 in games immediately following a regular season loss.
   OU hasn't lost consecutive games in the same season since the final two contests of 2003.
- The Sooners have also never suffered back-toback Big 12 conference losses under Stoops.

# **Half and Half**

- OU is yielding just 7.2 points in the first half and 10.5 points in the second half of games in 2012.
- Teams have scored a total of 16 points against the Sooners in the 3rd quarter this season.
- Oklahoma has outscored its last five opponents, 118-31, in first halves and 166-58 overall this season in the first two quarters. The OU defense has allowed just three touchdowns this season in the first half.
- Oklahoma's 38-point halftime lead (38-0) against Kansas (10/20) was its largest since leading by 41 vs. Idaho State (41-0 on 9/12/09).

# **Notes from Iowa State**

- Following a 35-20 win (11/3), Oklahoma has won 14-straight games vs. Iowa State, including an 8-0 mark under Stoops. OU has won 21-straight games in Ames, having not lost at Jack Trice Stadium since 11/5/60.
- Oklahoma has won four Big 12 games in a row, outscoring opponents 191-68 during the streak.
- After outgaining ISU 593 yards to 290, OU has outgained its last four Big 12 foes by an average of 511.8 312.0 and 2,047 1,248 overall.
- With Justin's Brown's 107 receiving yards, five different Sooners have registered 100-yard receiving games this season, tying a program record. OU also did it in 2001 and 2008.

# SOONERS IN THE RANKINGS

	• • • • • • • • • • • • • • • • • • • •				
Date	Record	AP	Coaches	BCS	Harris
Pre.	0-0	4	4	N/A	N/A
Sept. 3	1-0	5	5	N/A	N/A
Sept. 9	2-0	5	5	N/A	N/A
Sept. 16	2-0	6	5	N/A	N/A
Sept. 23	2-1	16	15	N/A	N/A
Sept. 30	2-1	17	14	N/A	N/A
0ct. 7	3-1	13	10	N/A	13
0ct. 14	4-1	10	7	9	9
0ct. 21	5-1	8	7	8	7
Oct. 28	5-2	14	12	12	12
Nov. 4	6-2	14	13	12	13
Nov. 11					
Nov. 18					
Nov. 25					
Dec. 2					
Final					

# **OKLAHOMA COACHING STAFF**

- During Bob Stoops' tenure at OU, six of his assistant coaches have gone on to become head coaches at other FBS programs.
- Four former Stoops' assistants are now head coaches: Mike Leach (Washington State), Bo Pelini (Nebraska), Kevin Sumlin (Texas A&M) and Kevin Wilson (Indiana).
- This season, Mike Stoops returns to
   Oklahoma as the defensive coordinator,
   while Tim Kish joins the program as
   assistant defensive coordinator.
- Three current assistants played for Oklahoma, including Jackie Shipp (1980-83), Cale Gundy (1990-93) and Josh Heupel (1999-00).
- OU's coaches have a cumulative 63 years on the sidelines in Norman and 192 years experience total.

Bob Stoops (f) Head Coach
Mike Stoops (f)Assoc. HC/Def. Coord./DB
Bobby Jack Wright (f) Asst. HC/ST Coord./DE
Jay Norvell (pb) Co-Off. Coord./WR
Josh Heupel (pb) Co-Off. Coord./QB
Cale Gundy (f) Recruit. Coord./RB
Tim Kish (f) Asst. Def. Coord./LB
Jackie Shipp (f)Defensive Line
James Patton (f) Centers/Offensive Guards
Bruce Kittle (f) Tackles/Tight Ends
(f) - on field, (pb) - in pressbox

# **Must-See TV**

- At the time, Oklahoma's matchup against Notre Dame (10/27), garnered the largest audience for a college football game this season across any network. The game drew 8,627,000 viewers and 5,950,00 households on ABC.
- The game has since been passed by the Alabama-LSU matchup (11/3), which had 10.4 million viewers on CBS.

# **Red River Rout**

- Oklahoma beat Texas for the third year in a row and the ninth time in the last 13 years with a 63-21 win (10/13). In their last three wins, the Sooners have outscored the Longhorns, 146-58.
- Oklahoma's 36 first-half points were the most against Texas since 2003 while the 34-point halftime lead was the largest since leading 42-7 at halftime of the 2000 contest.
- The Sooners had four players with 100 or more allpurpose yards: Damien Williams (177), Trey Millard (164), Brennan Clay (155) and Justin Brown (140).
- Jaydan Bird's safety was the first caused by Oklahoma since a forced fumble exited the back of Baylor's end zone (11/20/10). It was the first defensive safety since Ronnell Lewis sacked the Idaho State QB for two points (9/12/09).

# **Topping Texas Tech**

•

- Oklahoma snapped a three-game losing streak in Lubbock with its 41-20 win over Texas Tech (10/6). It's the team's first win on the road vs. Texas Tech since a 56-25 victory (11/22/03).
- Oklahoma's TD on its opening drive was the first offensive touchdown allowed by Texas Tech in the first quarter this season. Previously, the earliest a TTU opponent scored an offensive TD was 14:48 of the 2nd quarter against Northwestern State (9/1).
- Entering the game, Texas Tech had not allowed more than 14 points in a single contest (49-14 vs. New Mexico, 9/15/12). Oklahoma reached 14 points with 11:08 to go in the second quarter.

# Taking on the Top-Ranked Defense

Texas Tech entered the contest against OU (10/6) with the nation's top-ranked defense, but consider this from OU's 41-20 victory:

- TTU allowed just 43 points in its first four games total and no more than 14 in any contest. OU had 14 points by 11:08 of the 2nd quarter.
- Oklahoma's touchdown on its opening drive was the first offensive touchdown allowed by Texas Tech in the first quarter this season. The earliest a TTU foe had scored an offensive TD was 14:48 of the 2nd quarter against Northwestern State (9/1).
- The Red Raiders had given up 9 second-half points. OU scored 17 in the 3rd quarter alone.

Oklahoma went well beyond Texas Tech's season averages entering the game:

Stat (NCAA Rank)	First Four Games	00
Total Defense (1)	167.5	380
Pass Defense (1)	82.0	259
Pass Eff. Defense (1)	76.4	133.4
Scoring Defense (5)	10.8	41
Rush Defense (12)	85.5	121

# **Conference Domination**

- The Sooners were picked to finish first in the Big 12 preseason media poll.
- Oklahoma has won seven Big 12 Conference titles (2000, 02, 04, 06, 07, 08, 10), twice as many as the next closest program in the league (Texas).
- Since 2000, Oklahoma is 83-19 (.814) in Big 12 play, the best mark in the conference. Texas is next with a 78-25 (.757) record.
- Among BCS-automatic qualifier conference teams, Oklahoma has the best conference winning percentage, with the next-best records at Ohio State of the Big Ten, which has an 80-22 (.784) conference record since 2000, and Texas.

# **About the Offense**

- Under Bob Stoops, OU has produced career leaders in passing, receiving, total offense and all-purpose yards, four top-10 career rushers and season record holders in rushing, passing, total offense and receiving yards.
- Stoops' teams have set 66 offensive school records.
- OU has scored in 183 straight games since 11/7/98.
- Since Stoops' arrival, OU has scored 6,612 points an average of 36.5 per game.
   Oklahoma is the highest-scoring college program
  - Oklahoma is the highest-scoring college program in history. In 1,189 games, the Sooners have scored 32,245 points. Michigan is next at 30,987 points in 1,260 games.

# Lighting Up the Scoreboard

- When the Sooners beat Kansas, 52-7 (10/20), OU improved to 74-1 under Stoops when scoring 40+ points and 40-0 when scoring 50+ points.
- Prior to its win over Kansas, OU defeated Texas, 63-21 (10/13). OU has now scored more than 50 points in back-to-back Big 12 games for the first time since scoring 50-plus in six straight games from Oct. 25, 2008 to Dec. 6, 2008.
- With wins of 69-13 over Florida A&M (9/8) and 63-21 defeat of Texas (10/13), it marks the first time since the 2009 season that OU has scored 60+ points twice in the same season. In 2009, OU beat Idaho State 64-0 (9/12/09) and Texas A&M 65-10 (11/14/09).
- OU is 1 of 6 schools to score 60+ points twice this season, joining North Carolina, Oklahoma State West Virginia, Oregon and Texas A&M.



# 

OKLAHOMA'S RECORD.		
August	2012	Stoops
August September	0-0 2-1	4-0 40-6
October	3-1	46-12
November	1-0	41-10
December	0-0	10-3
January	0-0	4-5
Total	6-2	145-36
In Conference at home	1 1	45.2
on the road	1-1 2-0	45-3 33-14
neutral (includes Big 12 Champ.)	1-0	17-6
Total	4-1	95-23
In Non-Conference		
at home	1-1	34-2
on the road	1-0	9-4
neutral (includes bowls) Total	0-0 2-1	7-7 50-13
Versus Ranked Opponents	Z-1	30-13
at home	0-2	14-2
on the road	0-0	11-7
neutral (includes postseason)	1-0	20-12
Total	1-2	45-21
In Games	0.1	22.10
decided by 7 pts or less decided by 3 pts or less	0-1 0-0	22-18 9-10
decided by 14 points or more	3-1	105-11
decided by 28 points or more	3-0	66-3
Leading at halftime	5-0	129-9
When Scoring		
less than 20 points	0-2	9-17
20+ points	6-0	136-19
30+ points	5-0 4-0	117-6
40+ points 50+ points	4-0 3-0	74-1 40-0
60+ points	2-0	18-0
When Allowing		
10 or fewer points	2-0	57-1
20 or fewer points	5-0	101-6
25+ points	0-1	23-24
With 400+ yards total offense	5-0	98-10
500+ yards total offense	3-0	54-2
600+ yards total offense	2-0	17-1
less than 100 yards rush	1-2	26-18
100+ yards rushing	5-0	119-18
150+ yards rushing	4-0	84-8
200+ yards rushing	3-0	54-1
250+ yards rushing 300+ yards rushing	2-0 2-0	25-0 13-0
100-yard rusher	2-0 4-0	70-6
100-yard rusher/receiver	4-0	30-0
less than 200 yards pass	0-0	32-9
300+ yards passing	4-1	63-12
350+ yards passing	1-1	36-6
400+ yards passing	1-0 0-0	16-2 4-0
450+ yards passing 300-yard passer	0-0 3-1	4-0 55-9
400-yard passer	1-0	12-2
no turnovers	1-0	33-2
When Allowing		
less than 200 total yards	0-0	25-1
less than 300 total yards	4-0	87-4
less than 400 total yards	6-1 0 1	127-17
400+ yards total offense less than 100 yards rush	0-1 4-0	18-19 83-5
100+ yards rush	2-2	62-31
less than 100 yards pass	1-0	26-1
less than 200 yards pass	4-2	82-8
less than 300 yards pass	6-2	133-24
300+ yards pass	0-0	12-12

# **Prolific Passer**

One doesn't need to look far to see where Landry Jones ranks in NCAA and Big 12 annals (pages 12-13), but there are other notes to know about OU's QB:

- With the victory over Texas (10/13), Landry Jones surpassed QB Steve Davis (32 wins, 1973-75) for the most wins in school history. Jones is now 35-10 (.778) as a starter at OU.
- Jones is one of two players in Big 12 history and one of seven in NCAA history with over 100 TDs (109) and over 14,000 passing yards (14,792) in his career.
- Jones threw for with 405 yards on 32-45 passing . at Iowa State (11/3), his 10th career game of 400+ passing yards and first of the season.
- Before Jones, there had only been four 400-yard games in OU program history.
- . It was also his fourth 300-yard passing game of the season and 25th of his career, adding to his OU record.
- Of Jones' 405 yards against Iowa State, 239 came in • the first half. OU is 20-1 all-time when he throws for more than 200 yards before halftime.
- OU is 28-2 (.933) when Jones throws two or more . touchdowns in a game. •
  - Jones is among 16 semifinalists for the Davey O'Brien Award, given to the nation's top quarterback. He joins Matt Barkley (USC), Tajh Boyd (Clemson), Teddy Bridgewater (Louisville), Colby Cameron (Louisiana Tech), Seth Doege (Texas Tech), Nick Florence (Baylor), Collin Klein (Kansas State), EJ Manuel (Florida State), Johnny Manziel (Texas A&M), Marcus Mariota (Oregon), AJ McCarron (Alabama), Braxton Miller (Ohio State), Aaron Murray (Georgia), Denard Robinson (Michigan) and Geno Smith (West Virginia). Along with Barkley, Boyd, Doege and Robinson,
- Jones was a semifinalist for the award last season. • Jones currently ranks fourth in the Big 12 and 14th in the country with 301.8 passing yards per game. He is also fourth in the conference and 23rd in the NCAA with 290.9 yards of total offense per game.

# Stills Has Been Sensational

•

.

- Junior WR Kenny Stills has had an impressive 2012 campaign, leading the team with 649 receiving yards and six touchdowns on 51 catches.
- His 81.1 receiving yards per game rank sixth in the Big 12 and 35th in the NCAA, while his 6.4 receptions per game is 28th in the country and fifth in the conference.
- Going over the 100-yard mark in his first two games of the year, Stills now has five career 100yard receiving games, moving him ahead of Eddie Hinton for fifth all-time at OU.

- Stills' 68-yard touchdown reception in the first guarter against UTEP (9/1) was the longest of his career, surpassing the 58-varder he had vs. Texas Tech (11/13/2010), and the longest pass play for OU since since Jones hit Cameron Kenney for an 86-yard touchdown at Oklahoma State (11/27/10).
- Among active players in the NCAA, Stills ranks No. 10 in receiving yards per game (69.2; min. 25 games), tied for No. 15 in TD receptions (19), tied for No. 16 in receptions (173) and No. 19 in receiving yards (2,284).

# **Saunders Making Quick Impact**

•

- Playing in just four games so far this season after transferring from Fresno State, junior wide receiver Jalen Saunders already ranks fourth on the team in receptions (24) and receiving yards (323). Though his 80.8 yards per game are second behind Stills.
- Against Notre Dame (10/27), Saunders tied an OU record with 15 catches and had 181 yards. 15-Recention Games in Oll History

13-Neteption dames in ou history				
Date	Player	Opp.	Rec./Yds./TD	
10/16/10	Ryan Broyles	lowa State	15/182/1	
10/27/12	<b>Jalen Saunders</b>	Notre Dame	e 15/181/0	

- He also broke the OU record for most receptions in a guarter with eight in the first guarter. The previous record was seven shared by Eddie Hinton (once) and Ryan Broyles (three times).
- Saunders 181 yards was the eighth-highest total by an OU player in school history and the most since Ryan Broyles' school record of 217 yards against Kansas in 2011.
- Saunders transferred to OU after two seasons at Fresno State. He was a first-team All-WAC pick in 2011 after finishing with 1,065 yards and a conference-best 12 TD receptions on 50 catches. His 21.4 yards per catch was second nationally as he caught 10 passes that were 44 yards or longer and recorded 6 TDs of 50 yards or longer.

# **Clay Comes Through**

- With an injury to starting running back Damien Williams, junior running back Brennan Clay got his first start of the season at Iowa State (11/3).
- Clay responded by setting career highs in both rushes (24) and rushing yards (157). It was the first 100-yard game of his career as he broke marks of 15 rushes against Missouri (9/24/11) and 64 rushing yards against Tulsa (9/3/11).
- It was the fifth start of Clay's career and his first since last season against Missouri (9/24/11).

# **Belldozer Returns**

After 13 rushing TDs last year, sophomore QB Blake Bell and the Belldozer package has returned in 2012 with nine rushing scores.

### Offensive/Defensive Notes

# STOOPS' ERA DEFENSIVE TDs

### <u>2012</u>

Javon Harris	

2011	
Jamell Fleming	56-yd FR vs. Texas (10/8)
David King	19-yd FR vs. Texas (10/8)
Demontre Hurst	55-yd INT vs. Texas (10/8)
Tom Wort	.22-yd FR vs. Ball State (10/1)

### 2010

Tony Jefferson.....22-yd INT vs. Connecticut (1/1/11) Jamell Fleming...55-yard INT vs. Connecticut (1/1/11) Ronnell Lewis........12-yard INT at Baylor (11/20)

### 2009

Brian Jackson ......52-yard FR vs. Texas A&M (11/14) Dominique Franks .....85-yard INT at Kansas (10/24) Frank Alexander .. FR in end zone vs. Idaho State (9/12)

### 2008

Dominque Franks.... 39-yard FR at Texas A&M (11/8) Dominque Franks.... 18-yard INT vs. Nebraska (11/1)

### 2007

2007	
Lendy Holmes	. 63-yard INT vs. Texas Tech (11/17)
Curtis Lofton	12-yard FR vs. Missouri (10/13)
Curtis Lofton	45-yard INT vs. Utah State (9/15)
Reggie Smith	
Nic Harris	24-yard INT vs. North Texas (9/1)

### 2006

Marcus Walker .... 33-yd. INT vs. Boise State (1/1/07) Reggie Smith ......... 42-yd. INT vs. Baylor (11/18) Zach Latimer.... 22-yd. INT vs. Middle Tenn. St. (9/23)

### 2005

Chijioke Onyenegecha 63-yd. II	NT vs. Neb. (10/29)
D.J. Wolfe 65-yd. INT	vs. Kansas (10/15)
Clint Ingram 48-yd.	NT vs. Tulsa (9/10)

### <u>2004</u>

Lance Mitchell ..... 28-yd. FR vs. Kansas (10/23)

### 2003

### 2002

Derrick Strait	75-yd. INT vs. Baylor (11/16)
Antonio Perkins	50-yd. INT vs. UTEP (9/14)
Michael Hawkins	45-yd. INT vs. UTEP (9/14)
Eric Bassey	

### 2001

Teddy Lehman 2-yd. INT vs. Texas (10/6)
Roy Williams 18-yd. FR vs. Kansas State (9/29)
Cory Heinecke
Rocky Calmus 14-yd. FR vs. North Carolina (8/25)
Derrick Strait 47-vd. INT vs. North Carolina (8/25)

### 2000

J.T. Thatcher	85-yd. INT vs. Texas Tech (11/18)
Torrance Marshall	41-yd. INT vs. Texas A&M (11/11)
Derrick Strait	32-yd. INT vs. Nebraska (10/28)
Rocky Calmus	
Roy Williams	35-yd. INT vs. UTEP (9/2)
1000	

Mike Woods ...43-yd. INT vs. Oklahoma State (11/27)

- Bell scored four rushing touchdowns against Texas (10/13) and now has six multi-rushing touchdown games in his career.
- Bell is the third player in OU history to score four touchdowns or more in a game twice in his career, joining Steve Owens (5) and Billy Sims (4). Bell also accomplished the feat at Baylor (11/19/11).

# Williams Continues to Wow

- A transfer from Arizona Western, junior running back Damien Williams has made his presence felt in his brief time at Oklahoma.
- Averaging 73.5 rushing yards per game, Williams is fifth in the Big 12.
- He rushed for 167 yards on 22 carries against Texas (10/13), his third career 100-yard game.
- The 167 rushing yards were the most by an OU player since Demarco Murray ran for 208 yards against Utah State (9/4/10).
- Williams' 95-yard touchdown rush against UT was the third run in school history, trailing only Jeff Frazier (North Texas, 11/23/95) and Buck McPhail (Kansas State, 11/3/51) who each recorded 96-yard rushes. It was also the longest rush in Red River Rivalry history, the secondlongest in the FBS this season and the fourthlongest offensive play in OU history.

### Longest Runs in OU History

.

.

Yds.	Player	Opponent
96	Buck McPhail	Kansas State, 1951
	Jeff Frazier	North Texas, 1995
95	Damion Williams	Toyac 2012

- Williams has scored on runs of 65, 89 and 95-yards this year. The only other FBS player with 3 or more rushing TDs of 65+ yards is Northern Illinois' Jordan Lynch, also with three.
- Williams showed an added element to his game against Texas Tech (10/6), catching a career-high 6 passes for 82 yards, including a 38-yard reception, in his first career start.
- After finishing with 10 carries for 103 yards and a touchdown at UTEP (9/1) in his OU debut, Williams gained 156 rushing yards and four touchdowns against Florida A&M (9/8).
- Williams' 156 yards rushing were the most in a home debut in OU history, passing Dominique Whaley's 131 yards vs. Tulsa (9/3/11).
- Williams is the first Sooner to score at least one touchdown in each of the first two games of his career since Ryan Broyles did so against Chattanooga (9/6/08) and Cincinnati (9/13/08).
- Williams is the first Sooner to register 100-yard rushing games in each of the first two games of his OU career since Adrian Peterson rushed for 100 yards against Bowling Green (9/4/04) and 117 against Houston (9/11/04).

 Williams had the first back-to-back 100-yard rushing games for OU since DeMarco Murray did so against Texas (115 yards, 10/2/10) and Iowa State (112 yards, 10/16/10).

# **Millard is the Man**

- Against Texas (10/13), junior fullback Trey Millard had five receptions for 119 yards and a touchdown, easily surpassing his previous career highs of three receptions and 39 receiving yards.
- Millard had a 73-yard reception, the longest pass play by an OU player in Red River Rivalry history, surpassing Buddy Leake's 65-yarder in 1953. It was also the seventh-longest pass play by a Sooner running back in OU history.

# **Shepard Shines in First Season**

- Sterling Shepard started for the first time in his Sooner career against Kansas State (9/22) and set career highs with seven receptions for 108 yards, leading all receivers.
- Shepard became the seventh freshman in OU history to go over 100 yards receiving. OU freshmen have accomplished the feat eight times overall. Ryan Broyles was the previous freshman to do so, gaining 141 yards at Cincinnati (9/6/08).
- Shepard's 108 receiving yards tied him with Mark Clayton (vs. Baylor, 10/20/01) and Tinker Owens (vs. Nebraska, 11/23/72) for fourth-most receiving yards by a freshman.
- Shepard is tied for second on the team with three touchdown receptions and is tied for third with 25 catches and 344 receiving yards.

# **About the Defense**

- Oklahoma has ranked in the top 16 in the nation in total defense eight of the last 11 years.
- OU has forced at least one turnover in 156 of 181 games over the last 14 seasons - 86% of games played in that span.
- The Sooner defense has at least one interception in 73% of its games (133 of 181) under Stoops.
- Oklahoma has 13 shutouts under Bob Stoops.
- Under Stoops, the OU defense has given up an average of just 18.4 points per game.
- The defense has allowed less than 100 rushing yards per game in five of the last 11 seasons.

# **Back to the Future**

- OU associate head coach and defensive coordinator Mike Stoops is back on the coaching staff after guiding the OU'D' from 1999-03.
- In his first stint at OU, four of Stoops' five defenses finished No. 7 or better nationally in scoring defense and top 10 for total defense.

### **SPECIAL TEAMS SCORING PLAYS**

### During the Stoops era ...

 2012

 - Justin Brown 90-yard PR vs. Kansas (10/20) (TD)

 • Roy Finsh 100-yard KOR vs. Kansas (10/20) (TD)

### 2010

Fumble on KOR out of end zone at Baylor (11/20) (safety)
 Corey Nelson blocked punt at Texas A&M (11/6) (safety)
 Javon Harris blocked punt vs. Colorado (10/30) (safety)

### 2009

• R. Broyles 87-yd. PR vs. Oklahoma State (11/28) (TD)

### 2008

Ryan Broyles 68-yard PR vs. Kansas State (10/25) (TD)

### 2007

DeMarco Murray 91-yard KOR vs. Baylor (11/10) (TD)
 DeMarco Murray 81-yard KOR vs. Tulsa (9/20) (TD)

### 2006

Juaquin Iglesias 88-yard KOR vs. Baylor (11/18) (TD)
 Jason Carter blocked punt vs. Missouri (10/28) (safety)
 Reggie Smith 61-yard PR vs. Middle Tenn. (9/23) (TD)

### 2004

Mark Clayton 50-yard PR vs. Oklahoma State (10/30) (TD)
 Antonio Perkins 51-yard PR vs. Houston (9/11) (TD)

### 2003

Antonio Perkins 69-yard PR vs. Missouri (10/18) (TD)
 Mark Bradley 100-yard KOR vs. Iowa State (10/4) (TD)
 Antonio Perkins three PR for TD (74, 84, 65) vs. UCLA (9/20)
 Faked PAT, Matt McCoy rush vs. Fresno State (9/13) (2 pt.)

### 2002

Antonio Perkins 51-yard PR vs. Wash. St. (1/1/03) (TD)
• Will Peoples recovered BP vs. Texas Tech (11/23) (TD)
• Terrance Simms recovered BP vs. Iowa State (10/19) (TD)
• Fake FG, C. Chester 14-pass fr. H M. McCoy vs. MU (10/5) (TD)
Antonio Perkins 82-yard PR vs. UTEP (9/14) (TD)
Antonio Perkins 91-vard PR vs Tulsa (8/30) (TD)

2001

Fake FG, K Tim Duncan 10-run vs. Texas A&M (11/10) (TD)
 Fake P, H. Wall 33-pass fr. A. Savage vs. KSU (9/29) (TD)
 Antwone Savage 88-yard KOR vs. N. Carolina (8/25) (TD)

### 2000

• J.T. Thatcher 60-yard PR vs. Baylor (11/4) (TD) • J.T. Thatcher 66-yard PR vs. Arkansas State (9/9) (TD)

### 1999

Brandon Daniels 89-yd. KOR at Notre Dame (10/2) (TD)
 Fake FG, K T. Duncan 4-pass fr. P. Fletcher vs. Texas (10/9) (TD)
 Jarrail Jackson 70-yard PR vs. Missouri (11/6) (TD)
 J.T. Thatcher 81-yard PR vs. Oklahoma State (11/27) (TD)

- From 2000-03, Stoops' defenses also finished in the top 25 in pass defense and rush defense every season and in pass efficiency defense and turnovers forced twice.
- In addition, Stoops is the only coach to have an athlete win both the Nagurski and Thorpe awards in the same season, doing so twice with Roy Williams in 2001 and Derrick Strait in 2003.

# No Fly Zone

.

.

.

- Oklahoma leads the Big 12 and is 12th in the nation in passing defense, yielding just 170.0 yards per game.
- Only two of OU's eight opponents have passed for 200+ yards this season. The other six have each thrown for 191 yards or less.
- The OU defense held UTEP to just 48 yards passing in the season opener (9/1), the fewest passing yards allowed by the Sooners since Oklahoma State had 47 (11/28/2009).
- OU held lowa State (11/3) to an 85.11 pass efficiency rating. The Sooners were fifth in the nation entering the game in pass efficiency defense with a 96.18 average.
- Under Bob Stoops, the Sooners are 26-1 when limiting teams to 100 yards passing or less and 10-1 when teams pass for 50 yards or less.
   OU is the only Big 12 school to not allow an appropriate or an individual to throw for our 200
- opponent or an individual to throw for over 300 yards in a game this year.

# **Interceptions in Bunches**

- OU went to Texas Tech (10/6) with 1 interception in 2012, but has eight picks in the last five games: 3 vs. TTU, 2 vs. Texas (10/13), 2 vs. Kansas (10/20) and 1 at lowa State (11/3).
- The 3 picks against TTU were the most by OU since it had 3 vs. Texas A&M (11/5/2011).
- Defensive tackle Jamarkus McFarland got the hot-streak started by intercepting the first pass of his career in the first quarter against TTU.
- Aaron Colvin intercepted the first pass of his career in the second quarter against the Red Raiders and picked off another pass against UT.
  - Tony Jefferson added his first interception of the season against the Longhorns at the end of the first half and then picked up another in the fourth quarter at Iowa State. He now has eight for his career.

# Harris the Ball-Hawk

• Javon Harris has three of the eight Oklahoma interceptions over the last five games.

- After returning a pick 46 yards for his first defensive touchdown against Texas Tech (10/6), Harris matched a career high with two interceptions against Kansas (10/20). Harris also had two INTs against Florida State (9/17/11).
- Harris is tied for ninth in the NCAA with four interceptions and has seven career interceptions.

# Jefferson Strong in the Secondary

• With a team-high 68 tackles through eight games, junior safety Tony Jefferson is on pace for the second-most tackles by a defensive back in OU history. With an average of 8.5 stops per game, Jefferson is on pace to finish with 111.

Tackles in a	a Season by OU Defens	ive Backs
Tackles	Player	Year
120	Rodney Rideau	1999
107	Roy Williams	2001
105	Gana Joseph	1998
105	Gana Joseph	1996
102	Jonathan Nelson	2010

- Jefferson totaled 14 tackles against Kansas State (9/22), the most tackles by a Sooner since defensive back Quinton Carter had 17 tackles vs. Texas Tech (11/13/10).
- Jefferson (14) and Javon Harris (career-high 12) became the first OU DBs to both have doubledigit tackle totals in the same game since Jemell Fleming and Jonathan Nelson accomplished the feat against Texas A&M (11/6/10).
- Jefferson is sixth in the Big 12 with 8.5 tackles per game.

# Defensive TDs at 43 in Stoops Era

- With a defensive touchdown at Texas Tech (10/6/12), Oklahoma now has 43 in Bob Stoops' 13+ seasons.
- Thirteen of those TDs came via a fumble return.
- The defense has scored at least one touchdown in all of Stoops' 14 seasons.

# **About the Special Teams**

Oklahoma's special teams under Bob Stoops ...

- There have been 29 special teams touchdowns.
   Those 29 have come via five different kinds of plays -- punt returns, fake field goals, blocked punts, kickoff returns and a fake punt. Special teams also owns four safeties in that span.
- Oklahoma has returned eight kickoffs and 17 punts for touchdowns.
- Oklahoma has blocked 28 kicks.

# **Many Happy Returns**

Information on returns during the Stoops era ...

 Kickoff Returns --114 returns of 25 yards or more with eight touchdowns.



### Special Teams Notes



**COLLEGE GAMEDAY RETURNS TO OU** The appearance from ESPN's *College GameDay* on Oct. 27 marked the 28th time the show has been on site for Oklahoma games since 1995. Only Florida (34) and Ohio State (30) have been featured more times nationally than OU. The Sooners have posted a 19-9 record in those games which traditionally involve matchups between highly-ranked teams.

### **TOTAL GAMEDAY APPEARANCES**

	TEAM	APPEARANCES
1.	Florida	34
2.	Ohio State	30
3.	OKLAHOMA	28
4.	Florida State	24
5.	Alabama	23
	Michigan	23

### **BIG 12 STANDINGS**

TEAM	BIG 12	PCT.	OVERALL	PCT.
Kansas State	6-0	1.000	9-0	1.000
OKLAHOMA	4-1	.800	6-2	.750
Texas	4-2	.667	7-2	.778
Oklahoma State	3-2	.600	5-3	.625
Texas Tech	3-3	.500	6-3	.667
TCU	3-3	.500	6-3	.667
West Virginia	2-3	.400	5-3	.625
lowa State	2-4	.333	5-4	.556
Baylor	1-4	.200	4-4	.500
Kansas	0-6	.000	1-8	.111

### This Week in the Big 12 (All time Central)

Iowa State at #19 Texas (LHN)	11 a.m.
Kansas at #25 Texas Tech (FSN)	11 a.m.
West Virginia at Oklahoma St. (ABC/ESPN2)	2:30 p.m.
Baylor at #14 Oklahoma (FSN)	2:30 p.m.
#3 Kansas State at TCU (FOX)	6 p.m.

- Punt Returns -- 73 returns of 15 or more yards with 17 touchdowns.
- Interception Returns -- 94 returns of 10 or more yards with 25 touchdowns.
- Fumble Returns -- 9 returns of 15 or more yards with 12 touchdowns.

# **Very Special Teams**

- Oklahoma ranks fourth in the NCAA in punt returns (16.8) and fifth in kick returns (28.8).
- OU is one of two schools to rank in the top five of both categories:

Rank	Team	PR Avg.
1.	Boston College	25.00
2.	Kansas State	24.90
3.	Northwestern	21.00
4.	Oklahoma	16.83
5.	TCU	16.42
Rank	Team	KR Avg.
<b>Rank</b> 1.	<b>Team</b> Utah	<b>KR Avg.</b> 35.33
		5
1.	Utah	35.33
1. 2.	Utah Rutgers	35.33 30.56

- The 28.8 average on kick returns would sit second all-time at OU, behind the single-season record of 31.6 average set in 1980.
- The 16.8 average on punt returns is currently fourthbest in school history behind the 20.6 average in 1948, 19.2 average in 1966 and 16.9 mark in 1952.

# **Historic Night for Special Teams**

- Against Kansas (10/20), OU scored on a punt return and a kickoff return in the same game for the first time in school history.
- Justin Brown returned a punt 90 yards for a score, while Roy Finch had a 100-yard kickoff return TD.
- Brown's 90-yard punt return was the fifthlongest in OU history and the longest since
   Antonio Perkins' 91-yard return vs. Tulsa (8/30/02).
   It also marks the third-longest in the FBS this year.
- The last Sooner to return a punt for a touchdown was Ryan Broyles vs. Oklahoma State (11/28/09), who went 87 yards.
- Finch's kickoff return touchdown was the 15th in school history and tied for the longest with Buster Rhymes (vs. Kansas State, 1980) and (Mark Bradley vs. lowa State, 2003).
- The last kickoff return for a touchdown before Finch's was DeMarco Murray, who had a 91-yarder against Baylor (11/10/07).
- Finch's return was the fourth 100-yard play in school history (three kick returns, one interception return).

- The returns marked the first time the Sooners registered two plays of 90+ yards in the same game in team history.
- With 108 kickoff return yards and 112 punt return yards, OU recorded 100 or more yards in both return categories for the second time in school history. The only other time was vs. Pittsburgh (10/4/52) when the Sooners had 115 punt return yards and 102 kickoff return yards.

# Way Good at Punter

- Tress Way is third among active punters in the FBS with 230 career punts and 10,049 yards.
- Way also ranks No. 9 among active punters in the NCAA with a 43.7 yards per punt average.
- His career average currently ranks No. 1 in OU history with a season left to play, just ahead of Jeff Ferguson (1998-01) at 42.5 ypp.
- This season, Way ranks 29th in the NCAA with an average of 42.5 yards per punt.
- Way had a 71-yard punt in the first quarter at Texas Tech (10/6). It was a season long and ties as the third-longest of his career. Way now has four career punts of 70+ yards.

# Hunnicutt Through the Uprights

- Michael Hunnicutt has made 10-of-11 field goals in 2012 with a long of 42 against Texas Tech (10/6). His 90.9 conversion percentage leads the Big 12 and ranks sixth in the nation.
- After missing a 44-yarder to start the year, he has made his last 10 successfully.
- Hunnicutt has made two field goals in four games this year, giving him seven multi-field goal games in his career. He is now 31-of-35 in his career overall.

# What Can Brown Do For You?

- Senior wide receiver Justin Brown ranks third in the NCAA, averaging 17.8 yards per punt return.
- Brown set a career-high with 108 punt return yards against Kansas (10/20), including the first touchdown in his career. It still stands as the ninthhighest total in the FBS this season.
- It's the second time Brown eclipsed the 100-yard mark this year. He also returned three punts for a 102 yards against Florida A&M (9/8), which made him the first player since Ryan Broyles had 209 yards vs. Oklahoma State (11/28/09) to go over the 100-yard mark.
- Brown is the only player in the NCAA this year with multiple 100+ yard punt return games.
- As a receiver, Brown set career highs with seven receptions for 107 yards at Iowa State (11/3).
   Previously, he had six receptions three times and 106 yards vs. Michigan State (11/27/10).



**Best Program of the BCS Era** 

The Sept. 17, 2012, "Franchise Issue" of *ESPN The Magazine* sought to find the best program in the BCS era. Sooners fans will be pleased with the results as Oklahoma was chosen as the No. 1 team.



# Top 5 Progams of the BCS Era

- 1. OKLAHOMA
- 2. Ohio State
- 3. Alabama
- 4. LSU
- 5. Texas

*ESPN the Magazine* created three major categories of FBS success (on-field success, off-field success, traditions of success), then split them into nine factors (see below). Oklahoma ranked near the top in almost every category:

- Strength of Schedule (No. 1) Average strength of schedule since 2003.
- Stadium Edge (No. 2) SportsNation poll results for game-day experience; home win percentage; differential between home and road win percentages.
- Title Track (No. 2) National titles [since 1936, emphasizing BCS era]; BCS bowl bids and wins; league titles; years in final AP Top 25 poll and AP top 10.
- Head Coach (No. 3) Tenure [CFB and NFL]; winning percentage; average turnover margin and average penalties per game [all since 2001].
- Player Success (No. 7) NFL draft picks [weighted by round]; Heisman winners [all].
- Recruiting (No. 10) Total ESPN 150 signees [since 2007].
- Football Revenue (No. 12) 2010 figures, per U.S. Department of Education.
- Academics (No. 33) US News and World Report ranking in 2012; Academic Progress Rate in 2010-11.
- NCAA Violations (Grade: B) Grade based on severity of sanctions since 1998.



- ne record stands at 827-309-
- Oklahoma's all-time record stands at 827-309-53 (.718) in 117 seasons.
- Since WWII, OU leads the nation with 583 victories.
- The Sooners have captured seven national championships (1950, 1955, 1956, 1974, 1975, 1985, 2000).
- OU has 45 bowl appearances (No. 7 nationally) with 27 bowl victories (No. 4 nationally) and an all-time record of 27-17-1 (.611).
- OU has 43 conference championships, including seven Big 12 titles overall (no other school has more than three).
- Oklahoma is the only program in FBS history to have four coaches with 100 or more wins.
- With a 69-13 win over Florida A&M (9/8/12), Oklahoma became the first program in college football history to break the 32,000-mark in all-time points scored. No program has scored more points than OU.
- OU has 153 All-Americans and 73 consensus All-Americans, including NCAA career receptions leader Ryan Broyles in 2011.
- Under Stoops, OU has had 33 All-Americans, including 23 consensus. Of the 33 players, 15 were on offense, 16 on defense and two on special teams spanning 14 different positions.
- Oklahoma boasts five Heisman winners.
   Sooners have also won the Bednarik (1), Butkus (4), Camp (4), Lombardi (3), Maxwell (2), Nagurski (2), O'Brien (3), Outland (5), Tatupu (1), Thorpe (3) and Unitas (1).

# THE PROGRAM

• Sooner teams have gone undefeated 14 times in program history, the latest being in 2000.

11

- Oklahoma's 47-game win streak from 1953-57
   is still the NCAA D-I record.
- Oklahoma has had 102 Academic All-Big 12 honorees under Stoops.
- The Sooners have gone 79-5 at home in Stoops' 14 seasons. In all, Oklahoma has won 81 percent of its home games since Gaylord Family – Oklahoma Memorial opened in 1923.
- Oklahoma has played in front of 84 consecutive home sellouts every game of Stoops' tenure.
- Including the seven Sooners picked in the 2012 NFL Draft, OU has had 357 players picked alltime in the draft.
- Oklahoma has 42 first-round picks, including three No. 1 overall selections.
- In 2010, Sooners were chosen with three of the first four picks in the draft, with QB Sam Bradford at No. 1, DT Gerald McCoy at No. 3 and OT Trent Williams at No. 4.
- Bob Stoops' career average of 10.7 wins per year is tops among active FBS head coaches with at least 10 years of experience.
- Stoops is the only active head coach on the FBS level to have reached a bowl game in each of his first 13 seasons. Georgia's Mark Richt (11) comes in second.
- Of the 13 bowls, eight have been BCS bowl games and four have been for the BCS title.

# **GAYLORD FAMILY** -**OKLAHOMA MEMORIAL STADIUM**

Field Name	Owen Field
Field	Natural Grass
Official Capacity	82,112
Capacity Rank (nation)	15th
Capacity Rank (Big 12)	2nd
First Year	1923
OU's Record at Stadium	362-81-15 (.807)
Record Under Stoops	
Most Consecutive Wins	
Sellout Streak	

# **SCORING MARGIN AT HOME**

Year	00	Opp.	Margin
2012	. 38.2	.18.5	.+19.7
2011	. 42.0	.20.0	.+22.0
2010	. 40.8	.13.7	.+27.1
2009	. 46.0	.7.8	.+38.2
2008	. 52.7	. 19.7	.+33.0
2007	. <b>52.9</b>	. 13.0	.+ <b>39.9</b>
2006	. 35.3	. 12.2	.+23.1
2005	. 33.2	.21.2	.+12.0
2004	. 38.8	. 11.7	.+27.1
2003	. 50.3	. 11.4	.+38.9
2002	. 45.3	. 11.7	.+33.6
2001	. 35.9	. 16.7	.+19.2
2000	. 39.0	. 13.0	.+26.0
1999	. 44.4	.4.6	.+39.8

# **14-2 AT HOME AGAINST RANKED** FOES UNDER STOOPS

Prior to a 24-19 loss to No. 15 Kansas State (9/22), Oklahoma had won 14 straight games against ranked teams at home, a streak that began in head coach Bob Stoops' first season. OU had outscored its opponents by an average score of 43-16 entering the matchup against the Wildcats.

10/27/12#5 Notre Dame 9/22/12#15 Kansas State	L	19-24
9/11/10#17 Florida State 11/28/09#11 Oklahoma State		
11/22/08#2 Texas Tech		
10/18/08#16 Kansas	W	45-31
9/27/08#24 TCU	W	35-10
10/13/07#11 Missouri	W	41-31
11/1/03#14 Oklahoma State	W	52-9
10/18/03#24 Missouri	W	34-13
11/23/02#24 Texas Tech	W	60-15
11/2/02#13 Colorado	W	27-11
10/19/02#9 Iowa State	W	49-3
9/29/01#11 Kansas State	W	38-37
10/28/00#1 Nebraska	W	31-14
10/23/99#13 Texas A&M	W	51-6

# **TOP TEN CROWDS**

Attn.	Opponent (Result)	Date
86,031	.Notre Dame (L, 30-13)	10/27/12
85,709	. Texas A&M (W, 41-25)	11/5/11
85,646	. Texas Tech (W, 65-21)	11/24/08
85,630	. Florida State (W, 47-17)	9/11/10
85,606	. Oklahoma State (W, 27-0).	11/28/09
85,547	. Missouri (W, 38-28)	9/24/11
85,357	. Miami (W, 51-13)	9/8/07
85,313	. Texas Tech (W, 34-24)	11/4/06
85,276	. Kansas State (L, 24-19)	9/22/12
85,241	. Kansas (W, 45-31)	10/18/08

# **GAYLORD FAMILY – OKLAHOMA MEMORIAL STADIUM**

### **Home Dominance Under Stoops** Records

- The Sooners are 79-5 on Owen Field under Stoops.
- OU is 68-5 when ranked and 11-0 when unranked at home.
- Oklahoma is 34-2 in non-conference games at home under Stoops and 45-3 in Big 12 games.
- OU is 48-0 under Stoops when scoring 40 points or more at home and 36-0 at home when allowing 10 points or fewer.

### Streaks

- Oklahoma has wins over top 10 teams including No. 1 Nebraska (2000), No. 2 Texas Tech (2008) and No. 9 Iowa State (2002) during that time.
- From 2005-11, Oklahoma won 39 straight home • games, a stadium record.
- The streak was the fifth-longest home win streak in the modern football era. OU has been sold out at home for every game of the Stooops era, a school-record of 84 consecutive games.
- Under Stoops, OU won its first 17 home games stretching almost over his first three seasons from 1999-01.
- The Sooners also had a 19-game streak under Stoops from 2002-04.

### **Margin of Victory**

- The Sooners have posted 10 shutouts against incoming opponents, including three against Big 12 foes.
- Oklahoma's biggest wins are a 77-0 defeat of Texas A&M (11/8/03) and a 68-0 win over UTEP (9/14/02).
- OU's average margin of victory at home has been 22 points or higher each of the past six seasons and 11 of 13 seasons under Stoops.
- OU's five losses at home in the last 14 seasons have come by a combined 35 points, an average of 7.0 points per game.
- Only one game has gone into overtime, a 37-30 OU win vs. Baylor (10/22/05).

# **Attendance Lately**

- In 2011, Oklahoma ranked No. 13 nationally in average attendance at 85,161.
- OU's average attendance last season was 103.7% of Memorial Stadium's official capacity.
- Only Oregon, TCU, Nebraska and Texas A&M had higher percentages over capacity.
- In 2011, OU's win over Texas A&M drew the highest attendance in stadium history at 85,709.

# Record-Setting Attendance

- Oklahoma has drawn 6,368,331 fans for Bob Stoops' 84 home games (started in 1999) and all have been sold out.
- The current string of sellouts is the longest in school history, eclipsing a mark of 69 from 1971-84.
- A school-record 86,031 fans witnessed Oklahoma's home game against Notre Dame (10/27), the largest crowd ever to witness a sporting event in the state of Oklahoma.
- In 2011, Oklahoma fans set a record for average . season attendance at 85,161.
- OU has exceeded the seating capacity of 82,112 at Gaylord Family - Oklahoma Memorial Stadium in 51 straight games.
- The top nine seasons for home attendance at Oklahoma have been during Stoops' tenure as head coach.
- Of the top 10 crowds at Gaylord Family Oklahoma Memorial Stadium, all have come in the past six years.

# Home Winning Percentage

Since the start of the 1999 season, Bob Stoops' first season at OU, Oklahoma is second nationally in home winning percentage at .940, holding a record of 79-5 over that span.

	Team	Record	Win %
1.	Boise State	83-3	.965
2.	OKLAHOMA	79-5	.940
3.	TCU	69-10	.873
4.	Ohio State	85-13	.867
5.	Virginia Tech	78-12	.867







### **Record Watch**

### **CAREER RECORD WATCH**

nee	ceptions		
1.	Ryan Broyles	2008-11	349
2.	Mark Clayton	2001-04	221
3.	Juaquin Iglesias	2005-08	202
4.	<b>KENNY STILLS</b>	2010-pres.	173
Re	ceiving Yards		
1.	Ryan Broyles	2008-11	4,586
2.	Mark Clayton	2001-04	3,241
3.	Juaquin Iglesias	2005-08	2,861
4.	Malcolm Kelly	2005-07	2,285
5.	<b>KENNY STILLS</b>	2010-pres.	2,284
Τοι	Ichdown Reception	IS	
1.	Ryan Broyles	2008-11	45
2.	Mark Clayton	2001-04	31
3.	Jermaine Gresham	2006-08	26
4.	Malcolm Kelly	2005-07	21
5.	Juaquin Iglesias	2005-08	19
	KENNY STILLS	2010-pres.	19
Net	t Punting Average		
Ne 1.	TRESS WAY	2009-pres.	43.7
		<b>2009-pres.</b> 1998-01	<b>43.7</b> 42.5
<b>1.</b> 2.	TRESS WAY	1998-01	
<b>1.</b> 2.	<b>TRESS WAY</b> Jeff Ferguson	1998-01	42.5 14.0
<b>1.</b> 2. Sac	TRESS WAY Jeff Ferguson :ks by a Linebacker Rocky Calmus Rufus Alexander	1998-01	42.5
<b>1.</b> 2. <b>Sac</b> 1.	TRESS WAY Jeff Ferguson Ks by a Linebacker Rocky Calmus Rufus Alexander 5 players	1998-01 1998-01 2002-06 multiple	42.5 14.0
<b>1.</b> 2. <b>Sac</b> 1. 5.	TRESS WAY Jeff Ferguson :ks by a Linebacker Rocky Calmus Rufus Alexander	1998-01 1998-01 2002-06 multiple <b>2010-pres.</b>	42.5 14.0 10.5 7.0 <b>7.0</b>
<ol> <li>1.</li> <li>2.</li> <li>Sac</li> <li>1.</li> <li>5.</li> <li>6.</li> </ol>	TRESS WAY Jeff Ferguson Ks by a Linebacker Rocky Calmus Rufus Alexander 5 players	1998-01 1998-01 2002-06 multiple	42.5 14.0 10.5 7.0
<ol> <li>1.</li> <li>2.</li> <li>Sac</li> <li>1.</li> <li>5.</li> <li>6.</li> <li>12.</li> </ol>	TRESS WAY Jeff Ferguson Cks by a Linebacker Rocky Calmus Rufus Alexander 5 players TOM WORT	1998-01 1998-01 2002-06 multiple <b>2010-pres.</b>	42.5 14.0 10.5 7.0 <b>7.0</b>
<ol> <li>1.</li> <li>2.</li> <li>Sac</li> <li>1.</li> <li>5.</li> <li>6.</li> <li>12.</li> <li>Pas</li> <li>1.</li> </ol>	TRESS WAY Jeff Ferguson ks by a Linebacker Rocky Calmus Rufus Alexander 5 players TOM WORT COREY NELSON ss Deflections Derrick Strait	1998-01 1998-01 2002-06 multiple <b>2010-pres.</b>	42.5 14.0 10.5 7.0 <b>7.0</b> <b>6.5</b>
<ol> <li>1.</li> <li>2.</li> <li>Sac</li> <li>1.</li> <li>5.</li> <li>6.</li> <li>12.</li> <li>Pas</li> </ol>	TRESS WAY Jeff Ferguson Ks by a Linebacker Rocky Calmus Rufus Alexander 5 players TOM WORT COREY NELSON SS Deflections Derrick Strait Roy Williams	1998-01 1998-01 2002-06 multiple <b>2010-pres.</b> <b>2010-pres.</b>	42.5 14.0 10.5 7.0 <b>7.0</b> <b>6.5</b>
<ol> <li>1.</li> <li>2.</li> <li>Sac</li> <li>1.</li> <li>5.</li> <li>6.</li> <li>12.</li> <li>Pas</li> <li>1.</li> </ol>	TRESS WAY Jeff Ferguson Ks by a Linebacker Rocky Calmus Rufus Alexander 5 players TOM WORT COREY NELSON SS Deflections Derrick Strait Roy Williams Mike Woods	1998-01 2002-06 multiple <b>2010-pres.</b> <b>2010-pres.</b> 2000-03 1999-01 1996-99	42.5 14.0 10.5 7.0 <b>7.0</b> <b>6.5</b> 55 44 37
<ol> <li>1.</li> <li>2.</li> <li>Sac</li> <li>1.</li> <li>5.</li> <li>6.</li> <li>12.</li> <li>Pas</li> <li>1.</li> <li>2.</li> </ol>	TRESS WAY Jeff Ferguson Ks by a Linebacker Rocky Calmus Rufus Alexander 5 players TOM WORT COREY NELSON SS Deflections Derrick Strait Roy Williams	1998-01 2002-06 multiple <b>2010-pres.</b> <b>2010-pres.</b> <b>2000</b> -03 1999-01 1996-99 1992-95	42.5 14.0 10.5 7.0 <b>7.0</b> <b>6.5</b> 55 44



### **Climbing the NCAA Career Records** Going into his senior season, Landry Jones is already ranked in the top 20 on multiple NCAA career lists and could move up the ranks quickly: **Passing Yards** 1. Case Keenum, Houston 2007-11 19,217 Timmy Chang, Hawaii 2000-04 17,072 2. 3. Graham Harrell, Texas Tech 2005-08 15,793 4. Ty Detmer, BYU 1988-91 15,031 5. LANDRY JONES, OKLAHOMA 2009-pres. 14,792 **Passing Yards Per Game** Tim Rattay, Louisiana Tech 1997-99 1. 386.2 8. Chris Vargas, Nevada 1992-93 318.0 9. Mike Perez, San Jose State 1986-87 309.7 10. Doug Gaynor, Long Beach St. 1984-85 308.8 11. Brandon Weeden, Okla. St. 2008-11 308.7 12. LANDRY JONES, OKLAHOMA 2009-pres. 308.2 **Touchdown Passes** 1. Case Keenum, Houston 155 2007-11 Ty Detmer, BYU 1988-91 121 5. 6. Timmy Chang, Hawaii 2000-04 117 7. Tim Rattay, Louisiana Tech 1997-99 115 8. Danny Wuerffel, Florida 1993-96 114 Colt McCoy, Texas 9. 2006-09 112 10. Russell Wilson, NC St./Wisc. 2008-11 109 LANDRY JONES, OKLAHOMA 2009-pres. 109 **Total Offense** Case Keenum, Houston 1. 2007-11 20,114 2. Timmy Chang, Hawaii 2000-04 16,910 3. Dan LeFevour, Central Mich. 2006-09 15,853 4. Graham Harrell, Texas Tech 2005-08 15,599 5. Colt McCoy, Texas 2006-09 14,824 6. Colt Brennan, Hawaii 2005-07 14,740 7. Ty Detmer, BYU 1988-91 14,665 2008-11 14,534 8. Kellen Moore, Boise State 9. LANDRY JONES, OKLAHOMA 2009-pres. 14,441 **Total Offense Per Game** Colt Brennan, Hawaii 387.9 2005-07 1.

Doug Gaynor, Long Beach St. 1984-85 305.0 14. Brandon Weeden, Okla. St. 2008-11 303.7 15. 16. LANDRY JONES, OKLAHOMA 2009-pres. 300.8



# This Record's Already Taken

After three years, Jones holds multiple OU records and will look to add to his total this year.

### Career

Passing Yards, Passing Attempts, Passing Completions, 300-Yard Games, 400-Yard Games, Touchdown Passes, Total Offense, Starts

### Season

4.

LANDRY JONES

Passing Attempts, Pass Completions, 400-Yard Games



### **OKLAHOMA CAREER RECORDS**

Wir	Wins by a Quarterback								
1.	LANDRY JONES	2009-pres.	35						
2.	Steve Davis	1973-75	32						
Pas	sing Yards								
1.	LANDRY JONES	2009-pres.	14,792						
2.	Sam Bradford	2007-09	8,403						
Tou	ichdown Passes								
1.	LANDRY JONES	2009-pres.	109						
2.	Sam Bradford	2007-09	88						
Pas	s Completions								
Pas 1.	s Completions	2009-pres.	1,222						
	-	<b>2009-pres.</b> 1999-00	<b>1,222</b> 654						
<b>1.</b> 2.	LANDRY JONES	-							
<b>1.</b> 2.	LANDRY JONES Josh Heupel	-							
1. 2. Pas	LANDRY JONES Josh Heupel	1999-00	654						
<ol> <li>1.</li> <li>2.</li> <li>Pass</li> <li>1.</li> <li>2.</li> </ol>	LANDRY JONES Josh Heupel s Attempts LANDRY JONES Josh Heupel	1999-00 <b>2009-pres.</b> 1999-00	654 <b>1,938</b>						
<ol> <li>Pas</li> <li>Pas</li> <li>2.</li> <li>Pas</li> </ol>	LANDRY JONES Josh Heupel ss Attempts LANDRY JONES Josh Heupel ss Completion Perce	1999-00 <b>2009-pres.</b> 1999-00 entage	654 <b>1,938</b> 1,025						
<ol> <li>Pass</li> <li>Pass</li> <li>2.</li> <li>Pass</li> <li>1.</li> </ol>	LANDRY JONES Josh Heupel ss Attempts LANDRY JONES Josh Heupel ss Completion Perco Sam Bradford	1999-00 <b>2009-pres.</b> 1999-00	654 <b>1,938</b>						
<ol> <li>Pass</li> <li>Pass</li> <li>2.</li> <li>Pass</li> <li>1.</li> </ol>	LANDRY JONES Josh Heupel ss Attempts LANDRY JONES Josh Heupel ss Completion Perce	1999-00 <b>2009-pres.</b> 1999-00 entage	654 <b>1,938</b> 1,025						

Landry Jones is among 30 NCAA FBS studentathletes who were selected as candidates for the 2012 Senior CLASS Award® in collegiate football. To be eligible, a student-athlete must be an NCAA Division I FBS senior and have notable achievements in four areas of excellence - community, classroom, character and competition.

2009-pres.

.631

Ten names will be placed on the official ballot. Ballots will be distributed through a nationwide voting system to media, coaches and fans.



### Team Notes



### SOONERS IN SI

For the 32nd time, *Sports Illustrated* featured the Sooners by putting senior QB Landry Jones on one of five regional covers for its college football preview issue. The magazine tabbed Jones as one of its Heisman hopefuls in the issue.

*SI* also named junior offensive lineman Gabe Ikard and junior defensive back Tony Jefferson to its preseason second-team All-America squad.

Ikard was named to the Outland Trophy watch list earlier this year. Playing at left guard and center, Ikard earned third team All-America accolades from the Associated Press and Yahoo! in addition to receiving first-team All-Big 12 honors and second-team Academic All-America recognition.

Jefferson, who has also been named to the Bednarik, Camp, Nagurski and Thorpe watch lists, led the Sooners with four interceptions and was third on the squad with 74 tackles in 2011 to earn honorable mention All-Big 12.

# WATCH THESE GUYS

Sooners on preseason award watch lists ...

AFCA Good Works	Jones
Bednarik Award	Hurst, Jefferson
Biletnikoff Award	Stills
Butkus Award	Wort
Camp Award	Jefferson, Jones, Stills
Groza Award	Hunnicutt
Hendricks Award	Washington
Lombardi Award	Habern, Ikard, Nelson
Manning Award	Jones
Maxwell Award	Jones, Stills, Whaley
Nagurski Award	Hurst, Jefferson, Wort
O'Brien Award	Jones
Outland Trophy	Habern, Ikard
Rimington Trophy	Habern
Thorpe Award	Jefferson

# Climbing the Big 12 Career Records

In addition to the NCAA records (page 12), Landry Jones is also climbing his way up the Big 12 record book and ranks in the top three in several categories:

# Plays

1.	, Brad Smith, Missouri	2002-05	2,283
2.	Kliff Kingsbury, Texas Tech	1999-02	2,156
3.	Graham Harrell, Texas Tech	2005-08	2,124
4.	Colt McCoy, Texas	2,092	
5.	LANDRY JONES, OKLAHOMA	2,009	
Tot	al Offense		
1.	Graham Harrell, Texas Tech	2005-08	15,611
2.		2006-09	14,824
3.	LANDRY JONES, OKLAHOMA	2009-pres.	14,441
Pas	sing Yards		
1.	-	2005-08	15,793
2.			,
Dag	sing Attempts	•	-
газ 1.	<b>,</b>	2005-08	2,011
1. <b>2.</b>	, , , , , , , , , , , , , , , , , , , ,		
		2009-pres.	1,950
	sing Completions		
1			
1.		2005-08	1,403
1. 2.	Kliff Kingsbury, Texas Tech	1999-02	1,231
	Kliff Kingsbury, Texas Tech	1999-02	1,231
2. 3.	Kliff Kingsbury, Texas Tech	1999-02	1,231
2. 3.	Kliff Kingsbury, Texas Tech LANDRY JONES, OKLAHOMA ssing Touchdowns	1999-02	1,231
2. 3. Pas	Kliff Kingsbury, Texas Tech LANDRY JONES, OKLAHOMA ssing Touchdowns Graham Harrell, Texas Tech	1999-02 2009-pres.	1,231 <b>1,222</b>
2. 3. Pas 1.	Kliff Kingsbury, Texas Tech LANDRY JONES, OKLAHOMA ssing Touchdowns Graham Harrell, Texas Tech Colt McCoy, Texas	1999-02 <b>2009-pres.</b> 2005-08 2006-09	1,231 <b>1,222</b> 134
2. 3. Pas 1. 2.	Kliff Kingsbury, Texas Tech LANDRY JONES, OKLAHOMA ssing Touchdowns Graham Harrell, Texas Tech Colt McCoy, Texas	1999-02 <b>2009-pres.</b> 2005-08 2006-09	1,231 <b>1,222</b> 134 112
2. 3. Pas 1. 2.	Kliff Kingsbury, Texas Tech LANDRY JONES, OKLAHOMA ssing Touchdowns Graham Harrell, Texas Tech Colt McCoy, Texas	1999-02 <b>2009-pres.</b> 2005-08 2006-09	1,231 <b>1,222</b> 134 112

# SOONERS IN THE NFL

The 2012 NFL season opened with 24 former Sooners on active rosters, injured reserve (IR), practice squad (PS) and the Physically Unable to Perform List (PUP).

DE Frank Alexander	-	Carolina
DE Jeremy Beal	-	Denver (IR)
QB Sam Bradford	-	St. Louis
OT Cory Brandon	-	Chicago (PS)
OT Jammal Brown	-	Washington (PUP)
WR Ryan Broyles	-	Detroit
FS Quinton Carter	-	Denver
OG Chris Chester	-	Washington
LB Keenan Clayton	-	Oakland
DE Auston English	-	Cleveland (IR)
CB Jamell Fleming	-	Arizona
TE Jermaine Gresham	-	Cincinnati
TE James Hanna	-	Dallas
PK Garrett Hartley	-	New Orleans
OG Davin Joseph	-	Tampa Bay (IR)
DE Ronnell Lewis	-	Detroit
LB Travis Lewis	-	Detroit
OT Phil Loadholt	-	Minnesota
LB Curtis Lofton	-	New Orleans
DT Gerald McCoy	-	Tampa Bay
RB DeMarco Murray	-	Dallas (pictured)
<b>RB</b> Adrian Peterson	-	Minnesota
OT Donald Stephenson	-	Kansas City
OT Trent Williams	-	Washington
		-

# **Sooner Sports TV**

•

•

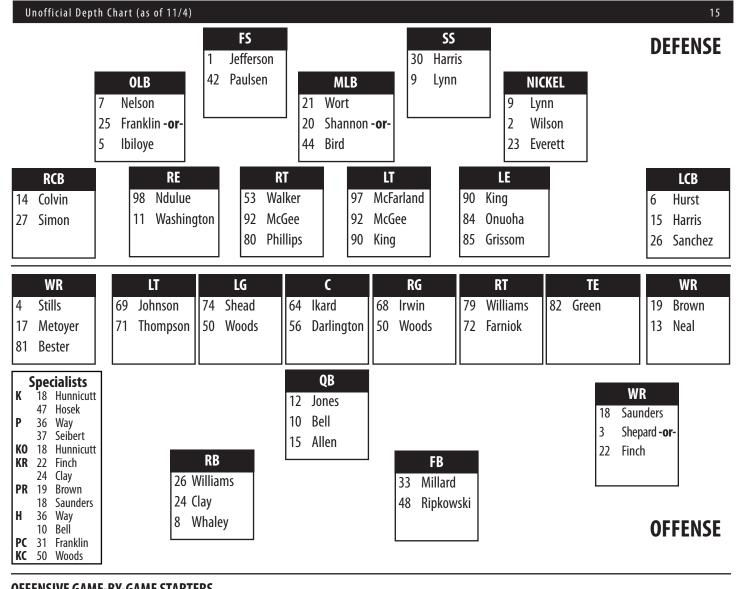
- Oklahoma and FOX Sports have agreed to a 10-year multimedia programming partnership featuring "Sooner Sports TV powered by FOX Sports." This multi-platform network that provides for immediate and wide distribution of at least 1,000 hours of Sooner sports programming annually on a variety of FOX Sports outlets
- "Sooner Sports TV powered by FOX Sports" has an immediate distribution reach of approximately 9 million TV homes in Oklahoma, Texas, Arkansas and Louisiana with potential for future growth." OU Director of Athletics Joe Castiglione: "This really gives us the best of all possible worlds. We'll have substantial OU branding and programming along with immediate and full distribution for fans throughout Oklahoma, Texas, our region through a variety of FOX platforms. The exciting part is it also gives us a chance to grow along with our media partner. We really thought this approach would serve our fans the best way possible."



# **OU Football on Sooner Sports TV**

Date	Time	Program	Channel
11/5	Noon	FB Press Conference	FSOK/FCS
	3 p.m.	OU Review: FB at Iowa State	FSOK
11/6	10 p.m.	Sooner Sports Talk (delay)	FSOK/FCS
	11 p.m.	Sooner Sports Pad	FSOK
11/8	7 p.m.	Coach's Corner	FSOK
11/10	10 a.m.	Sooner Sports Game Day	FSOK/FCS
	10 p.m.	Sooner Sports Overtime	FSOK/FCS
11/11	7 p.m.	Sooner FB w/ Bob Stoops	FSSW
FSOK -	Fox Spor	ts Oklahoma; FCS - Fox College Sp	oorts;
FSSW	- Fox Spo	rts Southwest	





OFFER	OFFENSIVE GAME-BY-GAME STARTERS											
Date	Game	QB	RB	FB/TE/WR	WR/FB	WR	WR	LT	LG	C	RG	RT
9/1	at UTEP	Jones	Whaley	Millard (FB)	Metoyer (WR)	J. Brown	Stills	L. Johnson	Shead	Ikard	Irwin	Dar. Williams
9/8	Florida A&M	Jones	Whaley	McNamara (TE)	Metoyer (WR)	J. Brown	Stills	L. Johnson	Shead	Ikard	Irwin	Dar. Williams
<u>9/22</u>	Kansas State	Jones	Whaley	Shepard (WR)	Metoyer (WR)	J. Brown	Stills	L. Johnson	Shead	Ikard	Irwin	Dar. Williams
10/6	at Texas Tech	Jones	Dami. Williams	Millard (FB)	Metoyer (WR)	J. Brown	Stills	L. Johnson	Shead	Ikard	Irwin	Dar. Williams
10/13	vs. Texas	Jones	Dami. Williams	Millard (FB)	Ripkowski (FB)	J. Brown	Stills	L. Johnson	Shead	Ikard	Irwin	Dar. Williams
10/20	Kansas	Jones	Dami. Williams	Shepard (WR)	Saunders (WR)	J. Brown	Stills	L. Johnson	Shead	Ikard	Irwin	Dar. Williams
10/27	Notre Dame	Jones	Dami. Williams	Shepard (WR)	Saunders (WR)	J. Brown	Stills	L. Johnson	Shead	Ikard	Irwin	Dar. Williams
11/3	at Iowa State	Jones	Clay	Millard (FB)	Saunders (WR)	J. Brown	Stills	Thompson	Shead	Ikard	Irwin	Dar. Williams
<u>11/10</u>	Baylor											
<u>11/17</u>	at West Virginia											
11/24	Oklahoma St.											
12/1	at TCU											

### **DEFENSIVE GAME-BY-GAME STARTERS**

Date	Game	DE	DT	DT	DE	OLB/DB	MLB	<b>OLB/NICKEL</b>	CB	SS	FS	CB
9/1	at UTEP	Ndulue	McFarland	King	Washington	Co. Nelson (OLB)	Wort	Ibiloye (OLB)	Hurst	J. Harris	Jefferson	Colvin
9/8	Florida A&M	Ndulue	McFarland	King	Washington	Co. Nelson (OLB)	Wort	Lynn (N)	Hurst	J. Harris	Jefferson	Colvin
9/22	Kansas State	King	McFarland	Walker	Ndulue	Co. Nelson (OLB)	Wort	Lynn (N)	Hurst	J. Harris	Jefferson	Colvin
10/6	at Texas Tech	King	McFarland	Washington	Ndulue	Wilson (DB)	Wort	Lynn (N)	Hurst	J. Harris	Jefferson	Colvin
10/13	vs. Texas	King	McFarland	Walker	Ndulue	Co. Nelson (OLB)	Wort	Lynn (N)	Hurst	J. Harris	Jefferson	Colvin
10/20	Kansas	King	McFarland	Walker	Washington	Co. Nelson (OLB)	Wort	Lynn (N)	Hurst	J. Harris	Jefferson	Colvin
10/27	Notre Dame	King	McFarland	Walker	Washington	Co. Nelson (OLB)	Wort	Lynn (N)	Hurst	J. Harris	Jefferson	Colvin
11/3	at Iowa State	King	McFarland	Walker	Ndulue	Co. Nelson (OLB)	Wort	Lynn (N)	Hurst	J. Harris	Jefferson	Colvin
<u>11/10</u>	Baylor							-				
<u>11/17</u>	at West Virginia											
<u>11/24</u>	Oklahoma St.											
12/1	at TCU											

# QUARTERBACKS

### **#12 LANDRY JONES**

- Named to Walter Camp, Manning and Maxwell Award watch lists, is a finalist for the Senior CLASS Award and is a semifinalist for the Davey O'Brien Award.
- Owns a 35-10 (.778) record as a starter, becoming the winningest QB in OU history vs. Texas (10/13).
- OU is 28-2 (.933) when he throws two or more TDs.
- All-time career leader at 0U in pass yards (14,793), pass yards per game (314.7), pass attempts (1,937), pass completions (1,222), 300-yard games (25), 400yard games (10), TD passes (109), total offense (14,441) and total offense per game (307.3).
- One of two players in Big 12 history and one of seven in NCAA history to have 100 TD passes and 14,000 passing yards in his career.
- Second in Big 12 history in career passing yards behind Texas Tech's Graham Harrell (15,793).
- Top 25 in NCAA history in career pass yards, pass yards per game, TD passes, total offense, total offense per game.

### **#10 BLAKE BELL**

- Scored four rushing TDs vs. Texas (10/13), becoming the third player in OU history to have two or more games with four or more rushing TDs.
- Scored two rushing TDs at Texas Tech (10/6).
- Had one rushing TD vs. KSU (9/22) and Notre Dame (10/27).
- Set career passing highs vs. Florida A&M (9/8), going 4 for 5 for 61 yards, including a 28-yard long.
- Set OU record last year for most rushing TDs by a freshman quarterback with 13.

### **#15 DREW ALLEN**

- Played against Florida A&M (9/8).
- Against Tulsa (9/3/11) had four completions for 24 yards.
- Has played in 11 career games, totaling 160 yards on 18 for 30 passing.

### RUNNING BACKS

### #26 DAMIEN WILLIAMS

- Ranks No. 5 in the Big 12 averaging 73.5 rushing ypg.
- Rushed for a career-high 167 yards vs. Texas (10/13), including a 95-yard TD, the third-longest in OU history.
- Recorded a career-high 82 rec. yards on six catches, adding 48 yards on 14 carries at Texas Tech (10/6).
- Rushed for a team-high 156 yards on 10 carries (15.6 avg) with four TDs vs. Florida A&M (9/8).
- His 156 rushing yards were the most by a Sooner in his home debut in program history and his back-to-back 100-yard rushing games were the first by a Sooner to start his career since Adrian Peterson in 2004.
- Rushed for a team-high 103 yards on 10 carries in his OU debut, including a 65-yard run for a TD at UTEP (9/1).

### **#24 BRENNAN CLAY**

- Set career highs with 24 rushes for 157 yards in a starting role at ISU (11/3), adding an 18-yard TD run.
- Had a career-long 41-yard rush vs. Kansas (10/20).
   Buch ad for 50 yards and a TD vs. Tayas (10/12).
- Rushed for 59 yards and a TD vs. Texas (10/13).
  Scored two TDs and had 62 yards vs. Florida A&M (9/8).
- Scored two LDS and had 62 yards vs. Fiorida A&M (9/8).
   Had 89 yards on four kickoff returns, including a career-
- long 44-yard return vs. Notre Dame (10/27).

### **#12 DOMINIQUE WHALEY**

- Named to Maxwell Award watch list.
- Former walk-on earned a scholarship in 2012 after being a Burlsworth Trophy finalist in 2011.
- Registered a season-high 63 yards on 10 carries and a TD vs. Florida A&M (9/8).
- Played in six games in 2011 before suffering a broken

left ankle on the first play at Kansas State (10/29/11).
2011 All Big-12 honorable mention, rushing for teamhigh 627 yards on 113 carries, 9 TDs.

# FULLBACKS

### #33 TREY MILLARD

SR

**SO** 

JR

JR

JR

SR

- 2011 All-Big 12 First Team, Academic All-District.
- Had a career-high 119 receiving yards, including a 73-yard reception and a 24-yard TD, adding 45 rush yards vs. Texas (10/13).
- Had two catches for 36 yards and a TD vs. Kansas (10/20).

### #48 AARON RIPKOWSKI

• Has played in 16 games in his career.

# **WIDE RECEIVERS**

### #4 KENNY STILLS

- Ranks fifth in the Big 12 with 6.4 receptions per game and sixth with 81.1 receiving ypg.
- Had six catches for 92 yards with two TDs at ISU (11/3).
- Had seven catches for 43 yards and a TD along with a
- 13-yard rush at Texas Tech (10/6).
- Posted a career-high 10 receptions for 120 yards and a TD vs. Florida A&M (9/8).
- Had a team-high 121 receiving yards (104 in the first half) on six receptions, including a career-high 68-yard TD catch at UTEP (9/1).
- Ranks No. 4 in the OU career record books in and receptions (173) and No. 5 in receiving yards (2,284), 100-yard receiving games (5) and receiving TDs (19).
- Registered a career-high 135 receiving yards and tied a career high with two TDs vs. Texas Tech (10/22/11).

### **#19 JUSTIN BROWN**

- Ranks first in the Big 12 and third in the country averaging 17.8 yards per punt return.
- Had career highs with seven receptions and 107 yards at ISU (11/3), adding one TD.
- Had a 90-yard punt return for a TD vs. Kansas (10/20), the fifth-longest PR in OU history and the longest by a Sooner since Antonio Perkins' 91-yard return (8/30/02), finishing with four returns for 108 yards.
- Had five catches for 73 yards and a TD vs. Texas (10/13), adding a 44-yard punt return.
- Scored his first TD as a Sooner and fourth career TD on a 13-yard catch at Texas Tech (10/6).
- Had a season-high six recs. for 48 yards vs. Kansas State (9/22).
- Had 55 yards on two catches and 102 yards on three punt returns vs. Florida A&M (9/8).
- Became the 11th player in program history to record three plays of 40 yards or more in a single game (46-yard reception, 43-yard punt return, a career-long 62-yard punt return) vs. Florida A&M (9/8).

### **#18 JALEN SAUNDERS**

- Fresno State transfer set career highs of 15 receptions for 181 yards vs. Notre Dame (10/27), surpassing his previous highs of eight receptions and 174 yards.
- His 15 receptions tied an OU record first set by WR Ryan Broyles at Iowa State (10/16/10).
- Also tied an OU record for receptions in a quarter with eight in the first quarter.
- Caught two passes for 54 yards, including a 32-yard long, vs. Texas (10/13) in his Sooner debut.
- Had three catches for 38 yards vs. Kansas (10/20).

### #17 TREY METOYER

- Set a career best with 39 yards on three catches vs. Kansas State (9/22).
- Caught his first career TD on an 18-yard pass vs. Florida A&M (9/8), finishing with three catches for 30 yards.

### **#3 STERLING SHEPARD**

JR

**SO** 

JR

SR

JR

.

FR

Had five receptions for 77 yards and a TD at ISU (11/3).

15

FR

JR

FR

JR

JR

JR

SR

**SO** 

**SO** 

**SO** 

JR

- Set career highs in his first career start vs. Kansas State (9/22) with 108 yards on seven receptions along with his first career TD.
- Became the seventh freshman in OU history to go over 100 yards receiving and the first since Ryan Broyles gained 141 yards at Cincinnati (9/6/08).
- Caught a 9-yard TD vs. Kansas (10/20), finishing with three catches for 46 yards.
- Wears the same jersey number (#3) as his late father, Derrick, who lettered at WR for OU from 1983-86.

### **#81 LACOLTAN BESTER**

Caught a six-yard pass vs. Florida A&M (9/8).

### #13 DURRON NEAL

 First catch of his career was a 13-yard reception at Texas Tech (10/6), finishing with two receptions for 38 yards.

# **TIGHT ENDS**

- **#82 BRANNON GREEN**
- Caught an 18-yard TD pass at UTEP (9/1) for the first reception of his OU career.
- Attended Fort Scott CC the last two years.

# **OFFENSIVE LINE**

### #64 GABE IKARD

- Has started at center in every game in 2012.
- 2012 Sports Illustrated Preseason All-American in addition to being named to Outland Trophy, Lombardi Award watch lists.
- 2011 All-Big 12 First Team, Academic All-America Second Team.
- Has started 15 games at center (7 in 2011, 8 in 2012) and 15 games at left guard in his career (12 in 2010, 6 in 2011).

### #68 BRONSON IRWIN

- Made his first start at right guard at UTEP (9/1) and has started at that position every game this season.
- Has seen action in 30 career games, including all 13 in 2011 and every game in 2012.

### #69 LANE JOHNSON

**#74 ADAM SHEAD** 

**#79 DARYL WILLIAMS** 

**#71 TYRUS THOMPSON** 

**#50 AUSTIN WOODS** 

Has started in every game but one this season at left tackle in addition to seeing time at right tackle.
Played in 20 career games over the past two seasons.

Has started at left guard in every game this season and

Has started at right tackle in every game this season in

Played in nine games at right tackle as a redshirt in 2011.

Started at left tackle at ISU (11/3) and has played in

Played in five games as a redshirt freshman in 2011.

Finished chemotheraphy on Oct. 1 after being treated

throughout the summer and fall after being diagnosed

Backup left guard and starting deep snapper.

with Hodgkin's lymphoma this past spring.

has 17 games played (12 starts) in his career.

addition to seeing time at right guard.

every game this season at that position.

# **DEFENSIVE ENDS**

### **#90 DAVID KING**

- Versatile lineman started at right DT in first two games. Started at left DE in last five games.
- Can play any spot on the defensive front if called upon.
- Played in 13 games (five starts) in 2011 with 31 tackles, four TFLs, 2.0 sacks.
- Has played in 49 career games with 16 starts and 60 total tackles.

### **#98 CHUKA NDULUE**

- Had six tackles and 1.0 sack vs. Kansas (10/20). Had a career-high 1.0 sack and added two tackles vs.
- Florida A&M (9/8). Made his first career start at UTEP (9/1) at left DE, totaling a career-best seven tackles and 0.5 sacks.

### **#11 R.J. WASHINGTON**

- Named to Hendricks Award watch list.
- Started at right DT, posting five tackles and a TFL at Texas Tech (10/6).
- Made his first career start at right DE at UTEP (9/1), producing a career-high six tackles.
- Played in 33 career games, including all 13 in 2011.

### **#84 MIKE ONUOHA**

Backup at left DE played in first career game vs. Florida A&M (9/8), totaling one tackle.

### **#85 GENEO GRISSOM**

- Has played in seven games this season, working at tight end in six contests.
- Saw first action of the season at DE, recording one tackle at ISU (11/3).

# **DEFENSIVE TACKLES**

### **#53 CASEY WALKER**

- Returned a fumble 45 yards vs. Kansas (10/20), the fourth-longest fumble return by an OU DL.
- Started at right DT vs. Texas (10/13) with two tackles and 1.0 TFL.
- Has 37 tackles, 4.0 TFL, 1.0 sack and two FF in 27 career games with 16 starts.

### **#97 JAMARKUS MCFARLAND**

- Had first INT of his career in a start at Texas Tech (10/6).
- Left DT registered first 2.0 career sacks and three total tackles vs. Florida A&M (9/8).
- Started at left DT at UTEP (9/1) and vs. Kansas State (9/22), recording five tackles in each game.
- Has played in 44 games with 18 starts in his career.

### **#92 STACY MCGEE**

- Saw first duty vs. Notre Dame (10/27), totaling one tackle.
- Has played in 30 career games with 14 starts.

### **#80 JORDAN PHILLIPS**

Had a career-high four tackles vs. Kansas (10/20) and at Iowa State (11/3).

# LINEBACKERS

### **#7 COREY NELSON**

- Named to Lombardi Award watch list.
- Had 2.0 TFL, one PBU and a QBH vs. Texas (10/13).
- Had six tackles and a sack at Texas Tech (10/6).
- 2011 All-Big 12 honorable mention and Academic All-Big 12 has 107 tackles, 14.5 TFL, 7.0 sacks, and six PBU in his career.

### #21 TOM WORT

- Nagurski Trophy and Butkus Award watch list honoree.
- Has started every game in 2012 at MLB, posting a season-high seven tackles at UTEP (9/1).

- Had seven tackles, 2.0 TFL, 1.0 sack and a FF vs. Kansas (10/20)
- Forced a fumble vs. Texas (10/13). •
- 2011 All-Big 12 honorable mention has 173 tackles, . 15.5 TFL, 10.0 sacks and two INTs in his career.
- **#44 JAYDAN BIRD**

SR

**SO** 

SR

FR

**SO** 

SR

SR

SR

FR

JR

JR

Had five tackles vs. Kansas (10/20).

### **#25 AARON FRANKLIN**

- **SO** Led team with career-high six tackles vs. Florida A&M (9/8), adding 1.0 TFL.
- Had five tackles vs. Kansas (10/20).

### **#5 JOSEPH IBILOYE**

- Started at OLB at UTEP (9/1) when the team opened in a three-LB set, totaling one tackle.
- Backup at middle linebacker after redshirting in 2011.

### **#20 FRANK SHANNON**

- Had a career-high six tackles and 1.0 sack at Texas Tech (10/6).
- Backup at middle linebacker played in his first career game vs. Florida A&M (9/8), racking up three tackles.

# **CORNERBACKS**

### **#14 AARON COLVIN**

- Has started all eight games at right CB.
- Ranks fourth in the Big 12 with 1.12 passes defended per game.
- Had 10 tackles vs. Notre Dame (10/27).
- Had an INT vs. Texas (10/13), his second in as many games. Notched six tackles and an INT at Texas Tech (10/6) and had a PBU that led to a 46-yard INT return by S Javon Harris.

### **#6 DEMONTRE HURST**

- Named to Bednarik Award, Nagurski Trophy watch lists.
- Had seven tackles, 1.0 sack and two PBU vs. Notre Dame (10/27).
- Had four tackles and a fumble recovery vs. Texas (10/13). Recorded a season-high five tackles vs. Kansas State .
- (9/22), including two on special teams coverage.
- . Had three tackles and two PBUs at UTEP (9/1) and three tackles vs. Florida A&M (9/8).
- Has 144 tackles, 10.0 TFL, 28 PBUs and two INTs in his career.

### **#15 LAMAR HARRIS**

- Has 11 tackles in 2012, including four vs. Kansas (10/20).
- . Has played in 20 career games.

### **#27 GARY SIMON**

Backup at right corner recorded his first career tackle at Texas Tech (10/6).

# SAFETIES

### **#30 JAVON HARRIS**

- Second on the team with 40 tackles (23 solo).
- Has started all eight games at SS.
- Tied a career high with two INTs vs. Kansas (10/20), adding four tackles.
- Returned an INT for a 46-yard TD at Texas Tech (10/6).
- Had a career-high 12 tackles vs. Kansas State (9/22). . Started at strong safety vs. Florida A&M (9/8),
- intercepting his first pass of the season.
- At UTEP (9/1), had eight tackles and 1 TFL.

### **#1 TONY JEFFERSON**

- 2012 Sports Illustrated Preseason All-American along with being named to the Bednarik, Nagurski, Thorpe and Walter Camp Award watch lists.
- Has started all eight games at FS.
- Leads the team with 68 total tackles (44 solo), including .

SOONERSPORTS.COM

four games with double-digit tackles.

Had a team-high 11 tackles vs. Kansas (10/20) and vs. Notre Dame (10/27).

16

JR

SR

50

SR

SR

JR

JR

SR

JR

- Had a team-high seven tackles with 2.0 TFL and an INT vs. Texas (10/13).
- Had a career-high 14 tackles vs. Kansas State (9/22).
- Totaled a team-high 10 tackles and a PBU at UTEP (9/6). JR

### **GABE LYNN #9**

SR

SR

FR

JR

SR

SR

FR

SR

JR

Had 1.5 TFL at UTEP (9/1). Played in 10 games with two starts in 2011, totaling 22 tackles, two TFLs and two PBUs.

### **#2 JULIAN WILSON**

**#23 KASS EVERETT** 

**#42 JESSE PAULSEN** 

Florida A&M (9/8).

**#18 MICHAEL HUNNICUTT** 

**#36 TRESS WAY** 

#43 PATRICK O'HARA

**#22 ROY FINCH** 

**#24 BRENNAN CLAY** 

**#19 JUSTIN BROWN** 

43-yard effort.

**#18 JALEN SAUNDERS** 

Had 1.0 TFL vs. Kansas (10/20).

first career game vs. Florida A&M (9/8).

- **SO** Started at Texas Tech (10/6), totaling six tackles and 1 TFL.
- Had three tackles vs. Kansas (10/20).
- Backup at nickelback had two tackles vs. Kansas State (9/22).

First-year transfer out of Pierce College (Calif.) played in

Backup at FS had three tackles vs. Texas (10/13) and vs.

SPECIALISTS

First in the Big 12 with a 90.9 (10-11) FG percentage

Kicked a career-high nine PATs vs. Florida A&M (9/8).

this season and is fourth among kickers averaging 9.2 ppg.

Scored 13 points on two FGs and seven PATs vs. Texas (10/13).

Kicked a season-long 71-yard punt at Texas Tech (10/6),

Had punts of 54, 52 and 50 yards at UTEP (9/1).

ahead of Jeff Ferguson (1998-01) at 42.5 ypp.

Kickoff specialist has 10 touchbacks in five games.

Had a 100-yard kickoff return for a TD vs. Kansas

and was the fourth 100-yard play in OU history.

100-yard return tied for the longest in school history

Had three kickoff returns for 87 yards, including a 39-

Had two kickoff returns for 69 yards vs. Kansas State

Had a career-long 42-yard kickoff return, finishing with

(10/20), the first kick return TD of his career.

yard long vs. Florida A&M (9/8).

(9/22), including a 36-yard long.

96 yards on three returns vs. Texas (10/13).

averaging 17.8 yards per punt return.

the fifth-longest PR in OU history.

Ranks first in the Big 12 and third in the country

Had 102 total punt return vards vs. Florida A&M

Had a 44-yard punt return vs. Texas (10/12).

and 32 kick returns for 743 yards in his career.

(9/8), including a career-long 62-yard return and a

Had an 8.1-yard avg. in three seasons returning at Penn St.

Fresno State transfer has six punt returns for 69 yards

Had a 90-yard punt return for a TD vs. Kansas (10/20),

**RETURN MEN** 

Ranks No. 3 among active punters in the NCAA with

9,928 total punt yards and No. 11 with a 43.7 average.

Career average currently ranks No. 1 in OU history just

the fourth 70-yard punt of his career.

1	Lifference Trans	F 11	212	00	ID	Chule Vister Calif (Easthelia UC)		7	Hanak Eria	Г 10	150	V		
1	Jefferson, Tony Wilson, Julian	5-11 6-2	212 191	DB DB	JR SO	Chula Vista, Calif. (Eastlake HS) Moore, Okla. (Southmoore HS)	4		Hosek, Eric Ripkowski, Aaron	5-10 6-1	150 260	K FB	RS FR SO	Sherman, Texas (Sherman HS) Dayton, Texas (Dayton HS)
3	Shepard, Sterling	0-2 5-10	188	WR	FR	Oklahoma City, Okla. (Heritage Hall HS)	4		Driskill, David	6-1	200	DE	50 S0	Oklahoma City, Okla. (Casady HS)
4	Stills, Kenny	6-1	190	WR	JR	Encinitas, Calif. (La Costa Canyon HS)	5		Woods, Austin	6-4	293	OL	JR	Rockwall, Texas (Rockwall-Heath HS)
5	Ibiloye, Joseph	6-3	218	LB	SR	Garland, Texas (South Garland HS)	5		Thompson, Kaleb	5-11	200	LB	FR	Moore, Okla. (Southmoore HS)
6	Hurst, Demontre	5-10	183	DB	SR	Lancaster, Texas (Lancaster HS)		2	Hughes, John-Philip	6-4	250	0L	RS FR	Tulsa, Okla. (Edison HS)
7	Nelson, Corey	6-1	219	LB	JR	Dallas, Texas (Skyline HS)	5		Walker, Casey	6-2	309	DT	SR	Garland, Texas (Garland HS)
8	Powell, Joe	6-0	173	DB	JR	Dallas, Texas (Skyline HS)	5	4	Kasitati, Nila	6-4	309	0L	RS FR	Euless, Texas (Trinity HS)
8	Whaley, Dominique	5-11	204	RB	SR	Lawton, Okla. (Langston)	5	6	Darlington, Ty	6-3	266	0L	FR	Apopka, Fla. (Apopka HS)
9	Knight, Trevor	6-1	197	QB	FR	San Antonio, Texas (Reagan HS)	5	8	Pounds, Paul	6-2	220	DE	FR	El Paso, Texas (Coronado HS)
9	Lynn, Gabe	6-0	199	DB	JR	Tulsa, Okla. (Jenks HS)	5	9	Hughes, Nathan	6-6	248	0L	RS FR	Spring, Texas (Klein Oak HS)
10	Bell, Blake	6-6	254	QB	SO	Wichita, Kan. (Bishop Carroll HS)	6	2	Colling, Kyle	6-5	275	0L	SO	Arcade, N.Y. (Pioneer HS)
10	Favors, Rashod	6-1	250	DE	SO	Fort Worth, Texas (Dunbar HS)	6	4	Ikard, Gabe	6-3	288	0L	JR	Oklahoma City, Okla. (Bishop McGuinness HS)
11	Thompson, Kendal	6-1	184	QB	RS FR	Oklahoma City, Okla. (Southmoore HS)	6		Hollis, Robert	6-4	333	0L	RS FR	Tulsa, Okla. (Edison HS)
11	Washington, R.J.	6-3	256	DE	SR	Fort Worth, Texas (Keller Fossil Ridge HS)	6		Irwin, Bronson	6-5	307	0L	JR	Mustang, Okla. (Mustang HS)
12	Jones, Landry	6-4	218	QB	SR	Artesia, N.M. (Artesia HS)	6		Johnson, Lane	6-7	303	0L	SR	Groveton, Texas (Kilgore College)
13	Anderson, Tyler	6-2	210	LB	FR	Magnolia, Texas (Magnolia West HS)	7		Thompson, Tyrus	6-5	303	0L	S0	Pflugerville, Texas (Pflugerville HS)
13	Neal, Durron	5-11	201	WR	FR	St. Louis, Mo. (De Smet Jesuit HS)	7		Farniok, Derek	6-9	319	0L	RS FR	Sioux Falls, S.D. (Washington HS)
14	Colvin, Aaron	6-0	181	DB	JR	Owasso, Okla. (Owasso HS)	7		Hartsook, Dylan	6-4	275	0L	FR	Midwest City, Okla. (Choctaw HS)
15	Allen, Drew	6-5	226	QB	JR	San Antonio, Texas (Alamo Heights HS)	7		Shead, Adam	6-4	307	0L	SO CD	Cedar Hill, Texas (Cedar Hill HS)
15	Harris, Lamar Reynolds, Jaz	6-1 6-2	186	DB WR	SR JR	Gilmer, Texas (Gilmer HS)	7		Evans, Tyler Read, Jake	6-5	315 300	OL OL	SR JR	Strafford, Mo. (Strafford HS)
16	<i>,</i>	6-2	198			Houston, Texas (Eisenhower HS) Whitehouse, Texas (Hargrave Academy)	7		Reed, Jake Anderson, Marquis	6-4	300 265	DT	RS FR	Ardmore, Okla. (Ardmore HS) Cibolo, Texas (Byron M. Steele HS)
17	Metoyer, Trey Hunnicutt, Michael	6-1 6-0	190 173	WR K	FR SO	Richardson, Texas (Pearce HS)	7		Marrs, Kyle	6-3 6-5	320	0L	FR	San Antonio, Texas (Brandeis HS)
18	Saunders, Jalen	0-0 5-9	1/5	WR	JR	Elk Grove, Calif. (Fresno State)	7		Williams, Daryl	6-6	299	0L 0L	SO	Lake Dallas, Texas (Lake Dallas HS)
19	Brown, Justin	6-3	209	WR	SR	Wilmington, Del. (Penn State)	8		Phillips, Jordan	6-6	318	DT	RS FR	Towanda, Kan. (Circle HS)
20	Shannon, Frank	6-1	230	LB	RS FR	Dallas, Texas (Skyline HS)	8		Woods, Derrick	6-1	185	WR	FR	Inglewood, Calif. (Inglewood HS)
21	Brown, Austin	6-5	204	WR	RS FR	Buffalo, S.D. (Sioux Falls)	8		Bester, Lacoltan	6-3	205	WR	JR	Scooba, Miss. (East Mississippi CC)
21	Wort, Tom	6-0	237	LB	JR	New Braunfels, Texas (New Braunfels HS)	8		Grant, Sam	6-7	234	TE	FR	North Royalton, Ohio (St. Edward HS)
22	Finch, Roy	5-7	175	RB	JR	Niceville, Fla. (Niceville HS)	8		Green, Brannon	6-2	250	TE	JR	Altamont, Kan. (Fort Scott CC)
22	Johnson, Cortez	6-2	191	DB	SO	New Orleans, La. (Arizona)	8	4	Caudill, Don	6-1	194	WR	JR	Muldrow, Okla. (Muldrow HS)
23	Everett, Kass	5-10	180	DB	JR	Philadelphia, Pa. (Pierce College)	8	4	Onuoha, Mike	6-5	235	DE	FR	Edmond, Okla. (Santa Fe HS)
23	Williams, Danzel	5-8	189	RB	RS FR	Arlington, Texas (James Martin HS)	8	5	Grissom, Geneo	6-4	247	DE	SO	Hutchinson, Kan. (Hutchinson HS)
24	Clay, Brennan	5-11	201	RB	JR	San Diego, Calif. (Scripps Ranch HS)	8	6	Kitchens, Brandon	5-11	161	WR	FR	Jenks, Okla. (Jenks HS)
24	Franks, Trey	5-10	184	DB	JR	Orange, Texas (West Organe-Stark HS)	8	7	Bradley, Derrick	5-8	173	WR	SR	Houston, Texas (Alief Elsik HS)
25	Franklin, Aaron	6-1	212	LB	SO	Marshall, Texas (Marshall HS)	8		McNamara, Taylor	6-5	238	TE	FR	San Diego, Calif. (Westview HS)
25	Smith, David	5-10	193	RB	FR	Midlothian, III. (Bremen HS)	8		Buck, Chase	6-3	231	TE	JR	Edmond, Okla. (Derr Creek HS)
26	Sanchez, Zack	5-11	170	DB	FR	Keller, Texas (Central HS)	8		Knight, Connor	6-4	212	TE	FR	San Antonio, Texas (Reagan HS)
26	Williams, Damien	6-0	208	RB	JR	San Diego, Calif. (Arizona Western)		0	King, David	6-5	286	DE	SR	Houston, Texas (Strake Jesuit Prep)
27	Carter, Seth	5-9	177	WR	S0	Wichita Falls, Texas (Rider HS)	9		Tapper, Charles	6-4	265	DE	FR	Baltimore, Md. (City College HS)
27	Simon, Gary	6-1	180	DB	FR	St. Petersburg, Fla. (Gibbs HS)	9		McGee, Stacy Wada, Jordan	6-4	299	DT	SR	Muskogee, Okla. (Muskogee HS)
28	Ross, Alex Rothun Crant	6-1 5-11	204	RB WR	FR FR	Jenks, Okla. (Jenks HS) Boudett Taxas (Boudett HS)	9		Wade, Jordan Peterson, Torrea	6-4 6-3	290 277	DT DT	FR SO	Round Rock, Texas (Stony Point HS)
29 29	Bothun, Grant Hayes, Quentin	5-11 6-0	183 181	DB	гк 50	Rowlett, Texas (Rowlett HS) Lancaster, Texas (Lancaster HS)	9		Williams, Damon	0-3 6-3	305	DT	50 S0	San Antonio, Texas (East Central HS) Irving, Texas (Nimitz HS)
30	Hayes, Quentin Harris, Javon	6-0 5-11	206	DB	SR	Lawton, Okla. (MacArthur HS)		15 16	Tate, Mitch	0-5 6-4	238	DE	RS FR	Bartlesville, Okla. (Bartlesville HS)
31	Franklin, Daniel	6-2	200	LB	SR	Mount Airy, Ga. (Habersham Central HS)	9		McFarland, Jamarkus	6-2	238	DT	SR	Lufkin, Texas (Lufkin HS)
32	Musil, Marshall	6-2	241	FB	JR	La Crosse, Kan. (La Crosse HS)	9		Ndulue, Chuka	6-3	256	DE	SO	Dallas, Texas (Dallas Jesuit Prep)
33	Millard, Trey	6-2	256	FB	JR	Columbia, Mo. (Rock Bridge HS)	9		Nelson, Chaz	6-2	239	DE	JR	Columbus, Ohio (Garden City CC)
34	Brooks, Daniel	5-8	163	RB	FR	Port Lavaca, Texas (Calhoun HS)			· · · · <b>,</b> · · ·					
36	Ossom, Joel	5-9	235	FB	SR	Denton, Texas (Ryan HS)	l r							
36	Way, Tress	6-1	215	Р	SR	Tulsa, Okla. (Union HS)		0	KLAHOMA COA	CHIN	G ST	AFF		
37	Booker, Chris	5-7	165	WR	RS-FR	Hempstead, Texas (Waller HS)								Used Coash
37	Seibert, Dylan	6-3	215	Р	RS FR	Tulsa, Okla. (Booker T. Washington HS)								Head Coach
38	Steed, Jack	6-5	200	К	FR	Katy, Texas (Cinco Ranch HS)	Mike Stoops Associate Head Coach/Defensive Coord./DB Bobby Jack Wright Assistant Head Coach/Special Teams Coord./DE							
38	Young, Brandon	5-10	173	DB	SO	Frisco, Texas (Frisco HS)								
39	Hodgson, Nick	6-2	189	К	SO	N. Richland Hills, Texas (N. Richland Hills HS)	Jay Norvell							
40	Lindley, P.L.	6-2	240	LB	RS FR	Round Rock, Texas (Stony Point HS)	Josh Heupel							
41	Striker, Eric	6-0	198	LB	FR	Seffner, Fla. (Armwood HS)	Cale Gundy Recruiting Coordinator/RB Tim Kish Assistant Defensive Coordinator/LB							
42	Paulsen, Jesse	6-0	193	DB	SR	Albuquerque, N.M. (New Mexico)								
43	O'Hara, Patrick	6-0	192	K	SR	Topeka, Kan. (Washburn)								Defensive Line
44	Bird, Jaydan	6-2	236	LB	SR	Wichita, Kan. (Conway Springs HS)								Centers/Offensive Guards
45	Gastelum, Caleb	6-1	196 107	LB	SO ED	Claremore, Okla. (Home School)		BLI	uce Kittië					Tackles/Tight Ends

Numerical Roster

46

Doughtie, Eric

6-0 197 DB

FR

Sugarland, Texas (Ft. Bend Christian Acad.)

							Г							
15	Allen, Drew	6-5	226	QB	JR	San Antonio, Texas (Alamo Heights HS)		33	Millard, Trey	6-2	256	FB	JR	Columbia, Mo. (Rock Bridge HS)
77	Anderson, Marquis	6-3	265	DT	RS FR	Cibolo, Texas (Byron M. Steele HS)		32	Musil, Marshall	6-2	241	FB	JR	La Crosse, Kan. (La Crosse HS)
13	Anderson, Tyler	6-2	210	LB	FR	Magnolia, Texas (Magnolia West HS)		98	Ndulue, Chuka	6-3	256	DE	SO	Dallas, Texas (Dallas Jesuit Prep)
10	Bell, Blake	6-6	254	QB	SO	Wichita, Kan. (Bishop Carroll HS)		13	Neal, Durron	5-11	201	WR	FR	St. Louis, Mo. (De Smet Jesuit HS)
81	Bester, Lacoltan	6-3	205	WR	JR	Scooba, Miss. (East Mississippi CC)		99	Nelson, Chaz	6-2	239	DE	JR	Columbus, Ohio (Garden City CC)
44	Bird, Jaydan	6-2	236	LB	SR	Wichita, Kan. (Conway Springs HS)		7	Nelson, Corey	6-1	219	LB	JR	Dallas, Texas (Skyline HS)
37	Booker, Chris	5-7	165	WR	FR	Hempstead, Texas (Waller HS)		43	O'Hara, Patrick	6-0	192	К	SR	Topeka, Kan. (Washburn)
29	Bothun, Grant	5-11	183	WR	FR	Rowlett, Texas (Rowlett HS)		84	Onuoha, Mike	6-5	235	DE	FR	Edmond, Okla. (Santa Fe HS)
87	Bradley, Derrick	5-8	173	WR	SR	Houston, Texas (Alief Elsik HS)		36	Ossom, Joel	5-9	235	FB	SR	Denton, Texas (Ryan HS)
34	Brooks, Daniel	5-8	163	RB	FR	Port Lavaca, Texas (Calhoun HS)		42	Paulsen, Jesse	6-0	193	DB	SR	Albuquerque, N.M. (New Mexico)
21	Brown, Austin	6-5	204	WR	RS FR	Buffalo, Wyo. (Sioux Falls)		94	Peterson, Torrea	6-3	277	DT	SO	San Antonio, Texas (East Central HS)
19	Brown, Justin	6-3	209	WR	SR	Wilmington, Del. (Penn State)		80	Phillips, Jordan	6-6	318	DT	RS FR	Towanda, Kan. (Circle HS)
89	Buck, Chase	6-3	231	TE	JR	Edmond, Okla. (Derr Creek HS)		8	Powell, Joe	6-0	173	DB	JR	Dallas, Texas (Skyline HS)
27	Carter, Seth	5-9	177	WR	SO	Wichita Falls, Texas (Rider HS)		58	Pounds, Paul	6-2	220	DE	FR	El Paso, Texas (Coronado HS)
84	Caudill, Don	6-1	194	WR	JR	Muldrow, Okla. (Muldrow HS)		76	Reed, Jake	6-4	300	0L	JR	Ardmore, Okla. (Ardmore HS)
24	Clay, Brennan	5-11	201	RB	JR	San Diego, Calif. (Scripps Ranch HS)		16	Reynolds, Jaz	6-2	198	WR	JR	Houston, Texas (Eisenhower HS)
62	Colling, Kyle	6-4	275	0L	S0	Arcade, N.Y. (Pioneer HS)		48	Ripkowski, Aaron	6-1	260	FB	SO	Dayton, Texas (Dayton HS)
14	Colvin, Aaron	6-0	181	DB	JR	Owasso, Okla. (Owasso HS)		28	Ross, Alex	6-1	204	RB	FR	Jenks, Okla. (Jenks HS)
56	Darlington, Ty	6-3	266		FR	Apopka, Fla. (Apopka HS)		26	Sanchez, Zack	5-11	170	DB	FR	Keller, Texas (Central HS)
46	Doughtie, Eric	6-0	197	DB	FR	Sugarland, Texas (Ft. Bend Christian Acad.)		18	Saunders, Jalen	5-9	160	WR	JR	Elk Grove, Calif. (Fresno State)
49	Driskill, David	6-1	239	DE	S0	Oklahoma City, Okla. (Casady HS)		37	Seibert, Dylan	6-3	215	Р	RS FR	Tulsa, Okla. (Booker T. Washington HS)
75	Evans, Tyler	6-5	315	0L	SR	Strafford, Mo. (Strafford HS)		20	Shannon, Frank	6-1	230	LB	RS FR	Dallas, Texas (Skyline HS)
23	Everett, Kass	5-10	180	DB	JR	Philadelphia, Pa. (Pierce College)		74	Shead, Adam	6-4	307	0L	S0	Cedar Hill, Texas (Cedar Hill HS)
72	Farniok, Derek	6-9	319	0L	RS FR	Sioux Falls, S.D. (Washington HS)		3	Shepard, Sterling	5-10	188	WR	FR	Oklahoma City, Okla. (Heritage Hall HS)
10	Favors, Rashod	6-1	250	DE	S0	Fort Worth, Texas (Dunbar HS)		27	Simon, Gary	6-1	180	DB	FR	St. Petersburg, Fla. (Gibbs HS)
22	Finch, Roy	5-7	175	RB	JR	Niceville, Fla. (Niceville HS)		25	Smith, David	5-10	193	RB	FR	Midlothian, III. (Bremen HS)
25	Franklin, Aaron	6-1	212		SO CD	Marshall, Texas (Marshall HS)		38	Steed, Jack	6-5	200	K	FR	Katy, Texas (Cinco Ranch HS)
31	Franklin, Daniel	6-2	224	LB	SR	Mount Airy, Ga. (Habersham Central HS)		4	Stills, Kenny	6-1	190	WR	JR	Encinitas, Calif. (La Costa Canyon HS)
24	Franks, Trey	5-10	184	DB	JR	Orange, Texas (West Organe-Stark HS)		41	Striker, Eric	6-0	198	LB	FR	Seffner, Fla. (Armwood HS)
45	Gastelum, Caleb	6-1	196	LB	SO FD	Claremore, Okla. (Home School)		91 06	Tapper, Charles	6-4	265	DE	FR	Baltimore, Md. (City College HS)
81	Grant, Sam	6-7	234	TE	FR	North Royalton, Ohio (St. Edward HS)		96 51	Tate, Mitch	6-4	238	DE	RS FR	Bartlesville, Okla. (Bartlesville HS)
82	Green, Brannon	6-2	250	te De	JR	Altamont, Kan. (Fort Scott CC)		51	Thompson, Kaleb	5-11	200	LB	FR	Moore, Okla. (Southmoore HS)
85	Grissom, Geneo Harris, Javon	6-4 5-11	247 206	DE	SO SR	Hutchinson, Kan. (Hutchinson HS)		11 71	Thompson, Kendal	6-1	184	QB	RS FR	Oklahoma City, Okla. (Southmoore HS)
30 15	Harris, Javon Harris, Lamar	6-1	186	DB	SR	Lawton, Okla. (MacArthur HS) Gilmer, Texas (Gilmer HS)		71	Thompson, Tyrus	6-5	303	0L DT	SO ED	Pflugerville, Texas (Pflugerville HS)
73	Hartsook, Dylan	6-4	275	0L	FR	Midwest City, Okla. (Choctaw HS)		93 52	Wade, Jordan Walker, Casey	6-4	290	DT	FR	Round Rock, Texas (Stony Point HS)
29	Hayes, Quentin	6-0	181	DB	SO	Lancaster, Texas (Lancaster HS)		53	Walker, Casey Washington, P. J	6-2	309	DT DE	SR	Garland, Texas (Garland HS)
39	Hodgson, Nick	6-2	189		SO	N. Richland Hills, Texas (N. Richland Hills HS)		11 36	Washington, R.J. Way, Tress	6-3 6-1	256 215	P	SR SR	Fort Worth, Texas (Keller Fossil Ridge HS) Tulsa, Okla. (Union HS)
67	Hollis, Robert	6-4	333		RS FR	Tulsa, Okla. (Edison HS)		8				RB	SR	Lawton, Okla. (Langston)
47	Hosek, Eric	5-10	150		RS FR	Sherman, Texas (Sherman HS)		o 26	Whaley, Dominique Williams, Damien	6-0	204	RB	JR	San Diego, Calif. (Arizona Western)
52	Hughes, John-Philip	6-4	250		RS FR	Tulsa, Okla. (Edison HS)		20 95	Williams, Damon	6-3	305	DT	SO	Irving, Texas (Nimitz HS)
59	Hughes, Nathan	6-6	230		RS FR	Spring, Texas (Klein Oak HS)		23	Williams, Danzel	5-8	189	RB	RS FR	Arlington, Texas (James Martin HS)
18	Hunnicutt, Michael	6-0	173	K	SO	Richardson, Texas (Pearce HS)		25 79	Williams, Daryl	6-6	299	OL	SO	Lake Dallas, Texas (Lake Dallas HS)
6	Hurst, Demontre	5-10	183		SR	Lancaster, Texas (Lancaster HS)		2	Wilson, Julian	6-2	191	DB	50 S0	Moore, Okla. (Southmoore HS)
5	Ibiloye, Joseph	6-3	218		SR	Garland, Texas (South Garland HS)		2 50	Woods, Austin	6-4	293	OL	JR	Rockwall, Texas (Rockwall-Heath HS)
64	lkard, Gabe	6-3	210		JR	Oklahoma City, Okla. (Bishop McGuinness HS)		80	Woods, Austin Woods, Derrick	0-4 6-1	185	WR	FR	Inglewood, Calif. (Inglewood HS)
68	Irwin, Bronson	6-5	307	0L 0L	JR	Mustang, Okla. (Mustang HS)		21	Wort, Tom	6-0	237	LB	JR	New Braunfels, Texas (New Braunfels HS)
1	Jefferson, Tony	5-11	212		JR	Chula Vista, Calif. (Eastlake HS)		38	Young, Brandon	5-10	173	DB	SO	Frisco, Texas (Frisco HS)
22	Johnson, Cortez	6-2	191		SO	New Orleans, La. (Arizona)		50	.oung, brundon	5 10	175	50	50	
69	Johnson, Lane	6-7	303	OL	SR	Groveton, Texas (Kilgore College)			//					
12	Jones, Landry	6-4	218		SR	Artesia, N.M. (Artesia HS)								
54	Kasitati, Nila	6-4	309	0L	RS FR	Euless, Texas (Trinity HS)		"	RONUNCIATION	GUI	DF			
90	King, David	6-5	286		SR	Houston, Texas (Strake Jesuit Prep)			Doughtie		D	aw-tee		rey Metoyer muh-TWY-er
86	Kitchens, Brandon	5-11	161	WR	FR	Jenks, Okla. (Jenks HS)	Kass Everett Kaas			rey Milliard MILL-erd				
89	Knight, Connor	6-4	212		FR	San Antonio, Texas (Reagan HS)		Derek Farniok FAR-nee-			<u> </u>	Marshal Musil MUE-sill		
9	Knight, Trevor	6-1	197	QB	FR	San Antonio, Texas (Reagan HS)		Caleb Gastelum		_	Gas-te		_ 7	Durron Neal der-RON
40	Lindley, P.L.	6-2	240		RS FR	Round Rock, Texas (Stony Point HS)		Geneo Grissom				Gee-no	<u> </u>	huke Ndulue Choo-kuh En-doo-loo-ay
9	Lynn, Gabe	6-0	199		JR	Tulsa, Okla. (Jenks HS)		Javon Harris			JH-vor	<u> </u>	Aike Onuoha oh-NO-hah	
78	Marrs, Kyle	6-5	320		FR	San Antonio, Texas (Brandeis HS)					0-sed	<u> </u>	orrea Peterson Torrie-ah	
97	McFarland, Jamarkus		288	DT	SR	Lufkin, Texas (Lufkin HS)		Demontre Hurst DUH-mon-tra						
92	McGee, Stacy	6-4	299	DT	SR	Muskogee, Okla. (Muskogee HS)		Joseph Ibiloye eee-buh-loy-yay Dylan Seibert			dam Shead Shed			
88	McNamara, Taylor	6-5	238		FR	San Diego, Calif. (Westview HS)			e Ikard Kasitati NEE	lub kel		E-curo	<u> </u>	51100 51100
17	Metoyer, Trey	6-1	190		FR	Whitehouse, Texas (Hargrave Academy)			a Kasitati NEE	-luh kal	rolli-l.		-	

Alphabetical Roster

SOONERSPORTS.COM

### Career Bests

### **#15 QB DREW ALLEN**

Completions	
Attempts	
Yards	
Rushes	3, Iowa State (10/16/10)
Rushing yards	18, Iowa State (10/16/10)
Rushing touchdowns	1, vs. Iowa State (10/16/10)

### **#77 DT MARQUIS ANDERSON**

Tackles	
TFL	.1.0, 2x, MR: vs. Texas (10/13/12)
Sacks	1.0, Florida A&M (9/8/12)

### **#10 QB BLAKE BELL**

Completions	4, Florida A&M (9/8/12)
Attempts	.5, 2x, MR: Kansas (10/20/12)
Passing yards	61, Florida A&M (9/8/12)
Long pass	28, Florida A&M (9/8/12)
Rushes	12, vs. Texas A&M (11/5/11)
Rushing yards	51, vs. Iowa (12/31/11)
Rushing touchdowns	4, 2x, MR: vs. Texas (10/13/12)
Long rush	8, at Oklahoma State (12/3/11)

### #81 WR LACOLTAN BESTER

Receptions	1, 3x, MR: vs. Texas (10/13/12)
Receiving yards	13, vs. Texas (10/13/12)
Long reception	13, vs. Texas (10/13/12)

### #44 LB JAYDAN BIRD

Tackles	6, vs. Texas (10/8/11)
TFL	2.0, vs. Texas (10/8/11)
Sacks	1.0, vs. Texas (10/8/11)
PBU	1, Texas A&M (11/5/11)
Fumbles forced	. 1, vs. Florida State (9/11/10)

### **#19 WR JUSTIN BROWN**

Receptions	7, at Iowa State (11/3/12)
Receiving yards	. 107, at Iowa State (11/3/12)
Long reception	69, vs. Houston (1/2/12)
Receiving touchdowns . 1, 6	ix, MR: at Iowa State (11/3/12)
Punt returns	5, 2x, MR: vs. Texas (10/13/12)
Punt return yards	108, Kansas (10/20/12)
Punt return touchdowns	1, Kansas (10/20/12)
Long punt return	

### #24 RB BRENNAN CLAY

Rushes	. 24, at Iowa State (11/3/12)
Rushing yards	157, at Iowa State (11/3/12)
Rushing touchdowns	2, Florida A&M (9/8/12)
Long rush	41, Kansas (10/20/12)
Receptions4,	2x, MR: at Baylor (11/19/11)
Receiving yards	41, vs. Tulsa (9/3/11)
Long reception	
Kickoff returns 3,	2x, MR: vs. Texas (10/13/12)
Kickoff return yards	96, vs. Texas (10/13/12)
Long kickoff return	. 44, Notre Dame (10/27/12)

### **#14 DB AARON COLVIN**

Tackles	. 13, vs. Texas Tech (10/22/11)
TFL 2.0, 2>	x, MR: vs. Texas A&M (11/5/11)
Fumbles forced	. 1, vs. Florida State (9/11/10)
Fumbles recovered	1, 2x, MR: Iowa St. (11/26/11)
PBU	3, Florida A&M (9/8/12)
Interceptions	1, 2x, MR: vs. Texas (10/13/12)

### #23 DB KASS EVERETT

Tackles	.1, 2x, MR: Kansas (10/20/12)
TFL	1.0, Kansas (10/20/12)
Fumbles forced	1, at UTEP (9/1/12)

### **#10 DE RASHOD FAVORS**

Tackles	ansas (9/20/12)
---------	-----------------

 TFL
 1.0, 2x, MR: Kansas (10/20/12)

 Sacks
 1.0, 2x, MR: Kansas (10/20/12)

### #22 RB ROY FINCH

Rushes	
Rushing yards	
Long rush	
Rush touchdowns 1, 6x, MR: Florida A&M (9/8/12)	
Receptions	
Receiving yards 69, at Kansas State (10/29/11)	
Long reception 47, Ball State (10/1/11)	
Kickoff returns4, Texas Tech (10/22/11)	
Kickoff return yards 112, Kansas (10/20/12)	
Long kickoff return 100, Kansas (10/20/12)	
Kickoff return touchdowns1, Kansas (10/20/12)	

### **#25 LB AARON FRANKLIN**

Tackles	6, Florida A&M (9/8/12)
TFL	1.0, Florida A&M (9/8/12)
Sacks	1.0, Florida A&M (9/8/12)
QBH	1, Notre Dame (10/27/12)

### **#82 TE BRANNON GREEN**

Receptions1, 3x, MR: Kai	nsas State (9/8/12)
Receiving yards 18, 2x, MR: Flo	rida A&M (9/8/12)
Long reception 18, 2x, MR: Flo	rida A&M (9/8/12)
Receiving touchdowns	

### **#30 DB JAVON HARRIS**

Tackles	12, Kansas State (9/22/12)
TFL	
Interceptions	2, 2x, MR: Kansas (10/20/12)
Interception return TDs	1, at Texas Tech (10/6/12)
QBH	1, Iowa State (11/26/11)
Fumbles forced	1, 3x, MR: at Kansas (10/15/11)
PBU	1, 5x, MR: Kansas (10/20/12)

### #15 DB LAMAR HARRIS

### <u>#18 K MICHAEL HUNNICUTT</u>

Field goals made	4, 2x, MR: Iowa State (11/26/11)
Long field goal	. 53, at Kansas State (10/29/11)
PATs made	

### **#6 DB DEMONTRE HURST**

Tackles	8, at Oklahoma State (11/27/10)
TFL	
Sacks	1.0, 2x, MR: Notre Dame (10/27/12)
Interceptions	1, 2x, MR: vs. Texas (10/8/11)
PBU	
Fumbles forced	1, 4x, MR: Tulsa (9/3/11)

### #5 LB JOSEPH IBILOYE

Tackles	6, vs. Texas A&M (11/5/11)
TFL1	, at Oklahoma State (12/3/11)
PBU	1, 3x, MR: Ball State (10/1/11)
OBH	2, vs. Nebraska (12/4/10)

### **#1 DB TONY JEFFERSON**

Tackles	14, Kansas State (9/22/12)
TFL	3, at Florida State (9/17/11)
Sacks1	, 6x, MR: Iowa State (11/26/11)
Interceptions	3, vs. Ball State (10/1/11)
PBU	3, vs. Florida State (9/11/10)
QBH1, 3>	x, MR: at Florida State (9/17/11)
Forced fumbles	. 1, at Kansas State (10/29/11)

### #12 QB LANDRY JONES

Completions	
Attempts	62, at Oklahoma State (11/27/10)
Yards	505*, at Kansas State (10/29/11)

Touchdowns	6*, Tulsa (9/19/09)
Interceptions	5*, at Nebraska (11/7/09)
Long pass	.86, at Oklahoma State (11/27/10)
Rushes	11, at Texas A&M (11/6/10)
Rushing yards	11, 3x, MR: Missouri (9/24/11)
Long rush	

### **#90 DE DAVID KING**

Tackles	4, 5x, MR: Kansas State (9/22/12)
TFL	1.5, at Baylor (11/19/11)
Sacks	1, 4x, MR: vs. Texas (10/13/12)
PBU	1, 2x, MR: Texas Tech (10/22/11)
QBH	. 2, 2x, MR: Notre Dame (10/27/12)
Fumbles forced	1, vs. Utah State (9/4/10)
Fumbles recovered	1, vs. Texas (10/8/11)

### <u>#40 LB P.L. LINDLEY</u>

Tackles	2, 2x, MR: Kansas (10/20/12)
QBH1,	2x, MR: at Texas Tech (10/6/12)

### <u>#9 DB GABE LYNN</u>

Tackles	7, Texas Tech (10/22/11)
TFL	
PBU	1, 2x, MR: Texas Tech (10/22/11)
QBH	1, Notre Dame (10/27/12)

### **#97 DT JAMARKUS MCFARLAND**

Tackles	5, 3x, MR: Kansas State (9/22/12)
TFL	2, 3x, MR: Florida A&M (9/8/12)
Sacks	
Interceptions	
PBU	1, 2x, MR: vs. Texas (10/8/11)
QBH	1, 2x, MR: Florida A&M (9/8/12)

### **#92 DT STACY MCGEE**

Tackles	
TFL	2.0, at Cincinnati (9/25/10)
Sacks	1.0, 2x, MR: at Iowa State (12/3/12)
QBH	1, 4x, MR: at Iowa State (11/3/12)

### **#17 WR TREY METOYER**

Receptions	4, at UTEP (9/1/12)
Receiving yards	
Long reception	27, Kansas State (9/22/12)
Receiving touchdowns	1, Florida A&M (9/8/12)

### #33 FB TREY MILLARD

Rushes	5, 2x, MR: at Oklahoma State (12/3/11)
Rushing yards	61, at Kansas State (10/29/11)
Long rush	61, at Kansas State (10/29/11)
Rushing touchdowr	ns1, 5x, MR: at Baylor (11/19/11)
Receptions	5, vs. Texas (10/13/12)
Receiving yards	
Long reception	
Rec. touchdowns	
Tackles	5, at Kansas (10/15/11)

### #32 FB MARSHALL MUSIL

Rushes	2, Texas Tech (11/13/10)
Rushing yards	11, Texas Tech (11/13/10)
Long rush	7, Texas Tech (11/13/10)
Receptions	1, Florida A&M (9/8/12)
Receiving yards	12, Florida A&M (9/8/12)

### **#98 DE CHUKA NDULUE**

Tackles	
TFL	. 1, 4x, MR: at Iowa State (11/3/12)
	. 1, 3x, MR: at Iowa State (11/3/12)
QBH	2, at UTEP (9/1/12)
Forced fumbles	1, Notre Dame (10/27/12)

### Career Bests/Special Teams Tackles

### <u>#13 WR DURRON NEAL #4 WR KENNY STILLS</u>

Receptions	. 2, 2x, MR: at Iowa State (11/3/12)
Receiving yards	
Long reception	

### **#7 LB COREY NELSON**

Tackles	. 9, 2x, MR: Notre Dame (10/27/12)
TFL	
Sacks	
PBU	1, 6x, MR: vs. Texas (10/13/12)
QBH	

### **#84 DE MIKE ONUOHA**

Tackles	2, Kansas (10/20/12)
QBH	1, vs. Texas (10/13/12)

### #42 DB JESSE PAULSEN

### **#94 DT TORREA PETERSON**

Tackles	1, 3x, MR: vs. Texas (10/8/11)
TFL	1.0, vs. Texas (10/8/11)

### #80 DT JORDAN PHILLIPS

<b>T</b> 11	
lackles	4, 2x, MR: at Iowa State (11/3/12)

### **#8 DB JOE POWELL**

### **#18 WR JALEN SAUNDERS**

Receptions	15, Notre Dame (10/27/12)
Receiving yards	181, Notre Dame (10/27/12)
Long reception	88, at San Diego State (12/3/11)
Touchdowns 2, 3x, MR:	at New Mexico State (11/12/11)

### **#20 LB FRANK SHANNON**

Rushes	1, at UTEP (9/1/12)
Rushing yards	19, at UTEP (9/1/12)
Tackles	6, at Texas Tech (10/6/12)
TFL	1.0, at Texas Tech (10/6/12)
Sacks	1.0, at Texas Tech (10/6/12)

### **#3 WR STERLING SHEPARD**

Receptions	7, Kansas State (9/22/12)
Receiving yards	.108, Kansas State (9/22/12)
Long reception	31, Kansas (10/20/12)
Receiving touchdowns . 1, 3x	, MR: at Iowa State (11/3/12)

### #27 DB GARY SIMON

Receptions 10, Florida A&M	(9/8/12)
Receiving yards 135, vs. Texas Tech (10	)/22/11)
Long reception	(9/1/12)
Receiving touchdowns . 2, 3x, MR: at Iowa State (1	1/3/12)
Rushes	0/6/12)
Rushing yards13, at Texas Tech (1	0/6/12)
Punt returns	/19/11)
Punt return yards17, at Baylor (11	/19/11)

### #41 LB ERIC STRIKER

### <u>#91 DE CHARLES TAPPER</u>

### **#53 DT CASEY WALKER**

Tackles	
TFL	
Sacks	1.0, vs. Texas (10/8/11)
Fumbles recovered	1, Kansas (10/20/12)
Fumble return yards	
Fumbles forced 1, 2	2x, MR: at Kansas State (10/29/11)
PBU	1, 2x, MR: at Baylor (11/19/11)
QBH	1, 4x, MR: Notre Dame (10/27/12)

		QBH
<u>#11 DE R.J. WASHI</u>	NGTON	
Tackles	6, at UTEP (9/1/12)	* Indicates school record.
TFL		
Sacks		
PBU	2, at Kansas (10/15/11)	
QBH		

### #36 P TRESS WAY

Punts	9, Texas A&M (11/5/11)
Punt Yards	398, Texas A&M (11/5/11)
Punt Average	, Oklahoma State (11/28/09)
Long Punt	85, Utah State (9/4/10)

### #8 RB DOMINIQUE WHALEY

Rushes	
Rushing yards	165, at Kansas (10/15/11)
Long rush	64, vs. Texas (10/8/11)
Rushing touchdowns	54, Tulsa (9/3/11)
Receptions	5, Missouri (9/24/11)
Receiving yards	82, Missouri (9/24/11)
Long reception	24, Missouri (9/24/11)
Kickoff returns	2, at Kansas (10/15/11)
Kickoff return yards .	35, at Kansas (10/15/11)

**SPECIAL TEAMS TACKLES** 

### #26 RB DAMIEN WILLIAMS

22, vs. Texas (10/13/12)
167, vs. Texas (10/13/12)
95, vs. Texas (10/13/12)
4, Florida A&M (9/8/12)
6, Texas Tech (10/6/12)
82, Texas Tech (10/6/12)

### **#95 DT DAMON WILLIAMS**

### #2 DB JULIAN WILSON

Tackles	6, at Texas Tech (10/6/12)
TFL	. 1.0, at Texas Tech (10/6/12)
QBH	1, Notre Dame (10/27/12)

### #21 LB TOM WORT

Tackles	11, vs. Iowa State (11/26/11)
TFL	2.5, at Florida State (9/17/11)
Sacks	. 2.0, at Kansas State (10/29/11)
Interceptions	1, 2x, MR: vs. Iowa (12/30/11)
Fumble recoveries	1, Ball State (10/1/11)
Fumble return yards	22, Ball State (10/1/11)
Fumbles forced	1, 2x, MR: Kansas (10/20/12)
PBU	1, 3x, MR: at UTEP (9/1/12)
QBH	

Player	Total	UA/A	UTEP	FAMU	KSU	TT	UT	KU	UND	ISU	BAY	WVU	OKST	TCU
Bird, Jaydan	8	5-3	0-1	2-1	-	-	0-1	2-0	1-0	-				
Franklin, Aaron	6	5-1	-	1-1	-	3-0	-	1-0	-	-				
Millard, Trey	4	1-3	0-2	1-1	-	-	-	-	-	-				
Harris, Lamar	4	4-0	1-0	-	-	-	1-0	1-0	1-0	-				
Hurst, Demontre	4	2-2	0-1	-	1-1	-	-	1-0	-	-				
Harris, Javon	3	1-2	-	1-1	-	-	0-1	-	-	-				
Paulsen, Jesse	3	3-0	-	1-0	-	-	-	-	1-0	1-0				
Bester, Lacoltan	2	1-1	-	-	-	-	1-0	-	0-1	-				
Colvin, Aaron	2	1-1	-	-	-	-	-	1-0	0-1	-				
Hunnicutt, Michael	2	2-0	1-0	-	-	-	1-0	-	-	-				
Jefferson, Tony	2	0-2	0-2	-	-	-	-	-	-	-				
O'Hara, Patrick	2	1-1	-	-	0-1	-	-	-	-	1-0				
Shannon, Frank	2	2-0	-	-	-	-	-	1-0	-	1-0				
Wilson, Julian	2	1-1	0-1	-	-	-	1-0	-	-	-				
Wilson, Julian	2	1-1	-	-	-	-	-	1-1	-	-				
Way, Tress	1	1-0	1-0	-	-	-	-	-	-	-				
Wort, Tom	1	0-1	-	-	-	-	-	0-1	-	-				

### Scoring Summaries

	ing Summaries	-					
Okla	ahoma						
Qtr.	Opp.	Time	Scoring Play	Conversion	Play-Yards	TOP	Score
1	at UTEP	5:06	Kenny Stills 68 yd pass from Landry Jones	Hunnicutt kick	3-67	0:54	7-7
3	at UTEP	10:05	Mike Hunnicutt 38 yd field goal	Hummeute Kick	13-54	4:55	10-7
4	at UTEP	10:32	Brannon Green 18 yd pass from Landry Jones	Hunnicutt kick	7-41	3:01	17-7
4	at UTEP	2:55	Damien Williams 65 yd run	Hunnicutt kick	2-69	0:59	24-7
1	Florida A&M	7:05	Damien Williams 3 yd run	Hunnicutt kick	5-67	1:18	7-0
1	Florida A&M	5:17	Damien Williams 4 yd run	Hunnicutt kick	1-4	0:05	14-0
2	Florida A&M	9:20 5:59	Damien Williams 15 yd run Kappy Stille 16 yd pass from Landry Jones	Hunnicutt kick	7-75 3-8	1:32 1:15	21-3 28-10
2	Florida A&M Florida A&M	0:36	Kenny Stills 16 yd pass from Landry Jones Trey Metoyer 18 yd pass from Landry Jones	Hunnicutt kick Hunnicutt kick	5-0 11-87	3:43	35-10
3	Florida A&M	12:11	Brennan Clay 3 yd run	Hunnicutt kick	8-67	2:43	42-10
3	Florida A&M	10:34	Damien Williams 89 yd run	Hunnicutt kick	1-89	0:11	49-10
3	Florida A&M	6:49	Brennan Clay 10 yd run	Hunnicutt kick	6-74	2:36	56-10
4	Florida A&M	13:52	Dominique Whaley 4 yd run	Hunnicutt kick failed	8-54	3:10	62-13
4	Florida A&M	5:59	Roy Finch 15 yd run	Hunnicutt kick	8-71	4:40	69-13
1	Kansas State	6:16	Mike Hunnicutt 28 yd field goal		15-80	3:09	3-0
23	Kansas State Kansas State	0:35 5:00	Mike Hunnicutt 34 yd field goal Blake Bell 3 yd run	Hunnicutt kick	9-58 11-88	1:53 3:46	6-10 10-13
4	Kansas State	4:09	Sterling Shepard 10 yd pass from Landry Jones	Pass failed	10-65	3:14	19-24
1	Texas Tech	10:59	Justin Brown 13 yd pass from Landy Jones	Hunnicutt kick	12-75	4:01	7-0
2	Texas Tech	11:08	Blake Bell 1 yd run	Hunnicutt kick	9-66	3:14	14-10
2	Texas Tech	3:27	Kenny Stills 13 yd pass from Landry Jones	Hunnicutt kick	8-75	3:31	21-13
2	Texas Tech	0:31	Mike Hunnicutt 33 yd field goal		6-25	1:07	24-13
3	Texas Tech	9:13	Blake Bell 1 yd run	Hunnicutt kick	6-54	3:08	31-13
3	Texas Tech	8:40	Javon Harris 46 yd interception return	Hunnicutt kick	-	-	38-13
3	Texas Tech	0:47	Mike Hunnicutt 42 yd field goal	Hunnicutt kick blocked	10-32	5:59	41-13
1	Texas Texas	8:48 4:09	Blake Bell 8 yd run Damien Williams 95 yd run	Hunnicutt kick blocked Hunnicutt kick	14-75 2-95	6:12 0:20	6-0 13-2
2	Texas	12:39	Blake Bell 1 yd run	Hunnicutt kick	11-62	4:42	20-2
2	Texas	9:41	Blake Bell 1 yd run	Hunnicutt kick	4-77	1:48	27-2
2	Texas	6:28	Team safety		-	-	29-2
2	Texas	3:28	Blake Bell Í yd run	Hunnicutt kick	8-47	2:53	36-2
3	Texas	7:42	Mike Hunnicutt 36 yd field goal		10-49	4:55	39-8
3	Texas	1:25	Trey Millard 25 yd pass from Landry Jones	Hunnicutt kick	6-79	2:31	46-8
4	Texas	14:02	Mike Hunnicutt 32 yd field goal		5-24	1:10	49-8
4	Texas	6:41	Justin Brown 14 yd pass from Landry Jones	Hunnicutt kick	7-56	3:02	56-8
4	Texas Kansas	2:15 7:41	Brennan Clay 1 yd run Mike Hunnicutt 37 yd field goal	Hunnicutt kick	6-56 8-53	2:22 2:56	63-15 3-0
1	Kansas	3:49	Kenny Stills 44 yd pass from Landry Jones	Hunnicutt kick	4-87	1:04	10-0
2	Kansas	12:29	Blake Bell 1 yd run	Hunnicutt kick	7-28	3:22	17-0
2	Kansas	10:04	Justin Brown 90 yd punt return	Hunnicutt kick	-	-	24-0
2	Kansas	5:12	Damien Williams 4 yd run	Hunnicutt kick	8-47	2:41	31-0
2	Kansas	1:12	Sterling Shepard 9 yd pass from Landry Jones	Hunnicutt kick	7-76	1:19	38-0
3	Kansas	14:47	Roy Finch 100 yd kickoff return	Hunnicutt kick	-	-	45-0
3	Kansas	9:53	Trey Millard 25 yd pass from Landry Jones	Hunnicutt kick	6-86	2:49	52-0
1	Notre Dame	7:12	Mike Hunnicutt 28 yd field goal		9-71	3:04	3-0
24	Notre Dame	0:43 9:10	Mike Hunnicutt 30 yd field goal	Hunnicutt kick	14-66 7-52	5:07 2:45	6-10 13-13
2	Notre Dame at Iowa State	10:00	Blake Bell 1 yd run Sterling Shepard 20 yd pass from Landry Jones	Hunnicutt kick Hunnicutt kick	12-90	2:45 4:40	7-0
2	at Iowa State	0:14	Kenny Stills 21 yd pass from Landry Jones	Hunnicutt kick	4-75	0:50	14-6
3	at Iowa State	8:52	Justin Brown 20 yd pass from Landry Jones	Hunnicutt kick	14-75	6:08	21-6
3	at Iowa State	2:04	Brennan Clay 18 yd run	Hunnicutt kick	8-68	3:39	28-13
4	at Iowa State	10:59	Kenny Stills 31 yd pass from Landry Jones	Hunnicutt kick	4-54	1:48	35-13
			, , , , ,				
Opp	onent						
Qtr.	Opp.	Time	Scoring Play	Conversion	Play-Yards	TOP	Score
1	at UTEP	9:00	Nathan Jeffery 24 yd blocked punt return	Warren kick	-	-	7-0
2	Florida A&M	10:52	Chase Varnadore 41 yd field goal		4-6	1:30	3-14
2	Florida A&M	4:26	Travis Harvey 75 yd pass from Damien Fleming	Varnadore kick	3-78	1:28	10-28
3	Florida A&M Kansas State	2:10 12:20	Chase Varnadore 46 yd field goal Jarell Childs 1 yd fumble return	Cantele kick	8-51	4:34	13-56 7-3
2	Kansas State	2:28	Anthony Cantele 23 yd field goal	Cantele KICK	- 13-88	6:59	10-3
4	Kansas State	13:16	Collin Klein 5 yd run	Cantele kick	7-38	3:04	17-13
4	Kansas State	7:27	John Hubert 9 yd run	Cantele kick	8-77	4:32	24-13
1	Texas Tech	7:11	Kenny Williams 7 yd run	Bustin kick	9-71	3:48	7-7
2	Texas Tech	14:22	Ryan Bustin 35 yd field goal		13-78	4:56	7-10
2	Texas Tech	6:58	Ryan Bustin 43 yd field goal		9-54	4:10	13-14
4	Texas Tech	0:56	SaDale Foster 3 yd run	Bustin kick	10-86	4:29	20-41
1	Texas	8:48	Quandre Diggs PAT return	5 111611	-	-	6-2
3	Texas	12:43	Carring Byndom 28 yd interception return	Fera kick failed	-	-	36-8
4	Texas Texas	4:43 0:00	Mike Davis 44 yd pass from Case McCoy John Harris 19 yd pass from Case McCoy	Jordan kick	4-75 9-74	1:57 2:10	56-15 63-21
4	Kansas	3:11	John Harris 19 ya pass from Case McCoy James Sims 1 yd run	Prolago kick	9-74 19-80	10:22	52-7
1	Notre Dame	6:24	Cierre Wood 62 yd run	Brindza kick	2-67	0:41	7-3
2	Notre Dame	5:58	Kyle Brindza 34 yd field goal		13-64	5:46	10-3
4	Notre Dame	13:57	Kyle Brindza 44 yd field goal		13-70	5:44	13-6
4	Notre Dame	5:05	Everett Golson 1 yd run	Brindza kick	7-73	4:00	20-13
4	Notre Dame	3:22	Kyle Brindza 46 yd field goal	<b>.</b>	5-16	1:05	23-13
4	Notre Dame	1:36	Theo Riddick 15 yd run	Brindza kick	3-20	0:55	30-13
2	at Iowa State	4:10	Edwin Arceo 27 yd field goal		4-6	0:56	7-3
23	at lowa State at lowa State	1:04 5:49	Edwin Arceo 51 yd field goal Jarvis West 19 yd run	Arceo kick	7-16 6-65	2:12 3:03	7-6 21-13
4	at lowa State	6:32	Shontrelle Johnson 2 yd run	Arceo kick	15-75	4:27	35-20
· ·		0.02					

# **BIG YARDAGE GAMES**

# **OKLAHOMA**

### **100-Yard Receivers**

	Date	Opponent	Player	Rec.	Yds.	Avg.	Long
1.	9/1	at UTEP	Kenny Stills	6	121	20.2	68t
2.	9/8	Florida A&M	Kenny Stills	10	120	12.0	23
3.	9/22	Kansas State	Sterling Shepard	7	108	15.4	24
4.	10/13	vs. Texas	Trey Millard	5	119	23.8	73
5.	10/27	Notre Dame	Jalen Saunders	15	181	12.1	35
6.	11/3	at Iowa State	Justin Brown	7	107		40
			100-Yard Rushe	rs			
	Date	Opponent	Player	Att.	Yds.	Avg.	Long
1.	9/1	at UTEP	Damien Williams	10	103	10.3	65t
2.	9/8	Florida A&M	Damien Williams	10	156	15.6	89t
3.	10/13	vs. Texas	Damien Williams	22	167	7.6	95t
4.	11/3	at Iowa State	Brennan Clay	24	157	6.5	18t
			300-Yard Passer	Ś			
	Date	Opponent	Player	Att.	Comp.	Yds.	Long
1.	10/13	vs. Texas	Landry Jones	37	21	321	73
2.	10/20	Kansas	Landry Jones	29	20	300	44t
3.	10/27	Notre Dame	Landry Jones	51	35	356	35
			Landry Jones			405	40

OPPONE	T		
100-Yard Recei	ivers		
Diawar	Dec	Vda	

100-Yard Rushers	Date	Opponent	Player	Rec.	Yds.	Avg.	Long
DateOpponentPlayerAtt.Yds.Avg.Long9/1at UTEPNathan Jeffery211778.4719/22Kansas StateJohn Hubert231305.73610/20KansasJames Sims281023.614300-Yard Passers	9/8	Florida A&M	Travis Harvey	4	118	29.5	75t
9/1       at UTEP       Nathan Jeffery       21       177       8.4       71         9/22       Kansas State       John Hubert       23       130       5.7       36         10/20       Kansas       James Sims       28       102       3.6       14			100-Yard Rushe	ers			
9/22 Kansas State John Hubert 23 130 5.7 36 10/20 Kansas James Sims 28 102 3.6 14 300-Yard Passers	Date	Opponent	Player	Att.	Yds.	Avg.	Long
10/20 Kansas James Sims 28 102 3.6 14 300-Yard Passers	9/1	at UTEP	Nathan Jeffery	21	177	8.4	71
300-Yard Passers	9/22	Kansas State	John Hubert	23	130	5.7	36
	10/20	Kansas	James Sims	28	102	3.6	14
	Date	opponent	riayei	<u>nll.</u>	comp.	105.	LONG

# **GOAL-TO-GO SITUATIONS**

	GA	ME-BY-GAME			SUMMARY	1
Date	Opponent	Offense	Defense			
9/1	at UTEP	None	None	Totals	Offense	<b>Defense</b>
9/8	Florida A&M	TD - Run TD - Run	None	Goal-to-Go Situations	24	6
		TD - Pass		Scores	22	6
		TD - Run TD - Run				
		TD - Run TD - Run		Total Points	126	36
9/22	Kansas State	Field Goal	TD - Run	Touchdowns	20	6
		Fumble	TD - Run	Field Goals	2	0
		TD - Run TD - Pass		Fumbles	1	0
10/6	at Texas Tech	TD - Run	TD - Run	Interceptions	0	0
10/13	vs. Texas	TD - Run TD - Run	None	Missed Field Goals	0	0
		TD - Run		Lost on Downs	0	0
		TD - Run TD - Run		End of Half/Game	1	0
		TD - Pass		Ran Out Clock	0	0
/		TD - Run			0	0
10/20	Kansas	TD - Run TD - Run	TD - Run			
		TD - Pass				
10/27	Notre Dame	Field Goal	TD - Rush			
		TD - Rush				
		End of Game				
11/3	at Iowa State	None	TD - Rush			

# **TURNOVER CHART**

# **OKLAHOMA TAKEAWAYS**

Date	Opponent	Takeaway	Qtr.	Yd-Line	Result
9/8	Florida A&M	J. Harris - INT	1st	FAMU49	Punt
10/6	at Texas Tech	J. McFarland - INT	1st	TTU14	Fumble
10/6	at Texas Tech	A. Colvin - INT	2nd	TTU47	FG
10/6	at Texas Tech	J. Harris - INT	3rd	TTU46	TD
10/13	vs. Texas	A. Colvin - INT	2nd	0U15	Punt
10/13	vs. Texas	T. Jefferson - INT	2nd	0U4	Halftime
10/13	vs. Texas	D. Hurst - FUM	3rd	0U36	TD
10/20	Kansas	C. Walker - FUM	1st	0U27	TD
10/20	Kansas	J. Harris - INT	2nd	0U38	TD
10/20	Kansas	J. Harris - INT	4th	0U49	Punt
11/3	at Iowa State	T. Jefferson - INT	4th	0U17	End of Game

# **OKLAHOMA GIVEAWAYS**

Date	Opponent	Giveaway	Qtr.	Yd-Line	Result
9/8	Florida A&M	Jones - INT	2nd	FAMU35	Punt
9/8	Florida A&M	Whaley - Fumble	2nd	0U30	FG
9/22	Kansas State	Jones - Fumble	2nd	0U1	TD
9/22	Kansas State	Bell - Fumble	2nd	KSU6	FG
9/22	Kansas State	Jones - INT	3rd	0U38	TD
10/13	vs. Texas	Jones - INT	3rd	0U28	TD
10/27	Notre Dame	Jones - INT	4th	0U45	FG
11/3	at Iowa State	Jones - INT	2nd	ISU38	FG
11/3	at Iowa State	Jones - INT	2nd	0U49	FG

SPECIAL TEAMS											
Date	Opponent	Takeaway	Qtr.	Yd-Line	Result	<b>Date</b> 10/20	<b>Opponent</b> Kansas	<b>Giveaway</b> Brown - Fumble	<b>Qtr.</b> 1st	<b>Yd-Line</b> 0U11	<b>Result</b> Fumble

	TURNOVER SUMMARY												
Date	Opponent	Takeaways	Points Off	Giveaways	Points Off	TO Margin	Points Off Margin						
9/1	at UTEP	0	0	0	0	0	0						
9/8	Florida A&M	1	0	2	3	-1	-3						
9/22	Kansas State	0	0	3	17	-3	-17						
10/6	at Texas Tech	3	10	0	0	+3	+10						
10/13	vs. Texas	3	7	1	7	0	0						
10/20	Kansas	3	14	1	0	+3	+14						
10/27	Notre Dame	0	0	1	3	-1	-3						
11/3	at Iowa State	1	0	2	6	-1	-6						
11/10	Baylor												
11/17	at West Virginia												
11/24	Oklahoma State												
12/1	at TCU												
	Totals	11	31	10	36	0	-5						



# **BIG PLAY SUMMARY**

# RUSHES (10+ YARDS)

### OFFENSE

	Date	Opponent	Oklahoma Player	Yards
1.	9/1	at UTEP	Dominique Whaley	18
2.	9/1	at UTEP	Damien Williams	12
3.	9/1	at UTEP	Damien Williams	65t
4.	9/1	at UTEP	Blake Bell	19
5.	9/8	Florida A&M	Dominique Whaley	13
6.	9/8	Florida A&M	Damien Williams	15t
7.	9/8	Florida A&M	Damien Williams	12
8.	9/8	Florida A&M	Brennan Clay	12
9.	9/8	Florida A&M	Brennan Clay	18
10.	9/8	Florida A&M	Damien Williams	89t
11.	9/8	Florida A&M	Trey Millard	15
12.	9/8	Florida A&M	Trey Millard	15
13.	9/8	Florida A&M	Damien Williams	18
14.	9/8	Florida A&M	Brennan Clay	10t
15.	9/8	Florida A&M	Dominique Whaley	11
16.	9/8	Florida A&M	Dominique Whaley	14
17.	9/8	Florida A&M	Blake Bell	10
18.	9/8	Florida A&M	Roy Finch	11
19.	9/8	Florida A&M	Roy Finch	15t
20.	9/8	Florida A&M	Roy Finch	17
21.	9/22	Kansas State	Dominique Whaley	10
22.	9/22	Kansas State	Roy Finch	11
23.	9/22	Kansas State	Dominique Whaley	10
24.	9/22	Kansas State	Brennan Clay	11
25.	10/6	at Texas Tech	Kenny Stills	13
26.	10/6	at Texas Tech	Dominique Whaley	18
27.	10/6	at Texas Tech	Trev Millard	11
28.	10/6	at Texas Tech	Damien Williams	12
29.	10/13	vs. Texas	Trey Millard	10
30.	10/13	vs. Texas	Damien Williams	95t
31.	10/13	vs. Texas	Trev Millard	15
32.	10/13	vs. Texas	Damien Williams	10
33.	10/13	vs. Texas	Brennan Clav	12
34.	10/13	vs. Texas	Dominique Whaley	11
35.	10/13	vs. Texas	Damien Williams	15
36.	10/13	vs. Texas	Dominique Whaley	18
37.	10/13	vs. Texas	Trey Millard	20
38.	10/13	vs. Texas	Dominique Whaley	10
39.	10/13	vs. Texas	Brennan Clay	21
40.	10/13	vs. Texas	Brennan Clay	24
41.	10/20	Kansas	Brennan Clay	41
42.	10/20	Kansas	Damien Williams	10
42. 43.	10/20	Kansas	Damien Williams	10
45. 44.	10/20	at Iowa State	Sterling Shepard	17
44. 45.	11/3	at Iowa State	Brennan Clay	13
45. 46.	11/3	at Iowa State	Brennan Clay	12
40. 47.	11/3	at Iowa State	Brennan Clay	12 18t
47. 48.	11/3	at Iowa State	Brennan Clay	181
40. 49.	11/3	at Iowa State	Brennan Clay	13
47.	11/3	al IUWa Sidle	Dieilian Cidy	51

Date	Opponent	Opponent Player	Yards
9/1	at UTEP	Nathan Jeffery	14
9/1	at UTEP	Nathan Jeffrey	14
9/1	at UTEP	Carson Meger	10
9/1	at UTEP	Nathan Jeffrey	20
9/1	at UTEP	Nathan Jeffrey	71
9/1	at UTEP	Nathan Jeffrey	12
9/8	Florida A&M	James Owens	14
9/8	Florida A&M	Eddie Rocker	16
9/8	Florida A&M	Eddie Rocker	10
9/8	Florida A&M	James Owens	12
9/22	Kansas State	Collin Klein	13
9/22	Kansas State	John Hubert	10
9/22	Kansas State	John Hubert	36
9/22	Kansas State	Collin Klein	17
9/22	Kansas State	John Hubert	11
10/6	at Texas Tech	Eric Stephens	13
10/6	at Texas Tech	SaDale Foster	14
10/13	vs. Texas	David Ash	15
10/13	vs. Texas	Daje Johnson	29
10/20	Kansas	James Sims	14
10/20	Kansas	Tony Pierson	12
10/20	Kansas	Tony Pierson	11
10/20	Kansas	James Sims	12
10/27	Notre Dame	Cierre Wood	62t
10/27	Notre Dame	Everett Golson	11
10/27	Notre Dame	Everett Golson	16
10/27	Notre Dame	Theo Riddick	10
10/27	Notre Dame	Theo Riddick	15t
11/3	at Iowa State	Shontrelle Johnson	19
11/3	at Iowa State	Steele Jantz	13
11/3	at Iowa State	James White	20
11/3	at Iowa State	Jarvis West	19t
11/3	at Iowa State	Steele Jantz	15

DEFENSE



# **BIG PLAY SUMMARY**

# PASS PLAYS (20+ YARDS)

### OFFENSE

	_			
	Date	Opponent	Oklahoma Players	Yards
1.	9/1	at UTEP	Landry Jones to Kenny Stills	68t
2.	9/8	Florida A&M	Landry Jones to Kenny Stills	23
3.	9/8	Florida A&M	Landry Jones to Justin Brown	51
4.	9/8	Florida A&M	Landry Jones to Kenny Stills	22
5.	9/8	Florida A&M	Landry Jones to Kenny Stills	22
6.	9/8	Florida A&M	Blake Bell to Sterling Shepard	28
7.	9/22	Kansas State	Landry Jones to Sterling Shepard	24
8.	9/22	Kansas State	Landry Jones to Sterling Shepard	21
9.	9/22	Kansas State	Landry Jones to Trey Metoyer	27
10.	10/6	at Texas Tech	Landry Jones to Durron Neal	25
11.	10/6	at Texas Tech	Landry Jones to Damien Williams	38
12.	10/13	vs. Texas	Landry Jones to Trey Millard	73
13.	10/13	vs. Texas	Landry Jones to Justin Brown	28
14.	10/13	vs. Texas	Landry Jones to Jalen Saunders	32
15.	10/13	vs. Texas	Landry Jones to Jalen Saunders	22
16.	10/13	vs. Texas	Landry Jones to Trey Millard	25
17.	10/20	Kansas	Landry Jones to Jalen Saunders	28
18.	10/20	Kansas	Landry Jones to Kenny Stills	44t
19.	10/20	Kansas	Landry Jones to Sterling Shepard	31
20.	10/20	Kansas	Landry Jones to Justin Brown	39
21.	10/20	Kansas	Landry Jones to Trey Millard	25t
22.	10/27	Notre Dame	Landry Jones to Damien Williams	21
23.	10/27	Notre Dame	Landry Jones to Jalen Saunders	35
24.	10/27	Notre Dame	Landry Jones to Kenny Stills	33
25.	11/3	at Iowa State	Landry Jones to Sterling Shepard	20t
26.	11/3	at Iowa State	Landry Jones to Justin Brown	40
27.	11/3	at Iowa State	Landry Jones to Kenny Stills	21t
28.	11/3	at Iowa State	Landry Jones to Justin Brown	20t
29.	11/3	at Iowa State	Landry Jones to Sterling Shepard	26
30.	11/3	at Iowa State	Landry Jones to Kenny Stills	31t

Date	Opponent	Opponent Players	Yards
9/8	Florida A&M	Damien Fleming to Travis Harvey	26
9/8	Florida A&M	Damien Fleming to Travis Harvey	75t
9/22	Kansas State	Collin Klein to Chris Harper	21
9/22	Kansas State	Collin Klein to Travis Tannahill	21
9/22	Kansas State	Collin Klein to Tramaine Thompson	26
10/6	at Texas Tech	Seth Doege to Darrin Moore	35
10/6	at Texas Tech	Seth Doege to SaDale Foster	22
10/6	at Texas Tech	Michael Brewer to Javon Bell	36
10/6	at Texas Tech	Michael Brewer to Darrin Moore	25
10/13	vs. Texas	David Ash to Mike Davis	31
10/13	vs. Texas	Case McCoy to Mike Davis	44t
10/20	Kansas	Michael Cummings to James Sims	51
10/27	Notre Dame	Everett Golson to DaVaris Daniels	22
10/27	Notre Dame	Everett Golson to Chris Brown	50
11/3	at Iowa State	Steele Jantz to Josh Lenz	25
11/3	at Iowa State	Steele Jantz to Shontrelle Johnson	28
11/3	at Iowa State	Steele Jantz to Quenton Bundrage	23

DEFENSE

# INDIVIDUAL

Rushed 30 times OU: 30, Dominique Whaley at Kansas (10/15/11) Opp.: 32, Jordan Todman, Connecticut (1/1/11) Rushed 40 times OU: 55, Steve Owens at Oklahoma State (11/29/69) Opp.: 40, Ricky Williams, Texas (10/11/97) **Rushed 50 times** OU: 55, Steve Owens at Oklahoma State (11/29/69) **Opp.: Under research Rushed for 100 yards** OU: 157, Brennan Clay, at Iowa State (11/3/12) Opp.: 102, James Sims, Kansas (10/20/12) Rushed for 200 yards OU: 208, DeMarco Murray vs. Utah State (9/4/10) Opp.: 213, Brad Smith, Missouri (10/5/02) **Rushed for 250 yards** OU: 291, De'Mond Parker vs. Texas (10/11/97) **Opp.:** Never Two 100-yard rushers OU: 122, Chris Brown and 114, Mossis Madu vs. Missouri (12/6/08) Opp.: 151, Joseph Randle and 119, Jeremy Smith, Oklahoma State (12/3/11) Three 100-yard rushers OU: 122, Kenyon Rasheed, 110, Ike Lewis and 107, Dewell Brewster vs. Pittsburgh (9/15/90) **Opp.:** Under research Quarterback rushed for 100 yards OU: 117, Jason White at Kansas (10/13/01) Opp.: 103, James Franklin, Missouri (9/24/11) Had a 70-yard run from scrimmage OU: 95, Damien Williams, vs. Texas, (10/13/12) Opp.: 71, Nathan Jeffery at UTEP (9/1/12) **Rushed for three touchdowns** OU: 4, Blake Bell, vs. Texas (10/13/12) Opp.: 3, Ell Roberson, Kansas State (9/29/01) **Rushed for four touchdowns** OU: 4, Blake Bell, vs. Texas (10/13/12) **Opp.:** Under research **Rushed for five touchdowns** OU: 5, DeMarco Murray vs. North Texas (9/1/07) **Opp.: Under research Rushed for six touchdowns** OU: 6, Quentin Griffin vs. Texas (10/7/00) **Opp.:** Under research Passed for 300 yards OU: 405, Landry Jones, at Iowa State (11/3/12) Opp.: 479, Robert Griffin III, Baylor (11/19/11) Passed for 400 yards OU: 405, Landry Jones, at Iowa State (11/3/12) Opp.: 479, Robert Griffin III, Baylor (11/19/11) Passed for 500 yards OU: 505, Landry Jones at Kansas State (10/29/11) **Opp.:** Under research Attempted 40 passes OU: 45, Landry Jones, at Iowa State (11/3/12) Opp.: 44, James Vandenberg, Iowa (12/30/11) Attempted 50 passes OU: 51, Landry Jones, Notre Dame (10/27/12) Opp.: 64, Ryan Tannehill, Texas A&M (11/5/11) Attempted 60 passes OU: 62, Landry Jones at Oklahoma State (11/27/10) Opp.: 64, Ryan Tannehill, Texas A&M (11/5/11)

Threw three touchdown passes OU: 4, Landry Jones, at Iowa State (11/3/12) Opp.: 4, Robert Griffin III, Baylor (11/19/11) Threw four touchdown passes OU: 4, Landry Jones, at Iowa State (11/3/12) Opp.: 4, Robert Griffin III, Baylor (11/19/11) Threw five touchdown passes OU: 5, Landry Jones at Kansas State (10/29/11) Opp.: 5, Matt Leinart, USC (1/4/05) Threw six touchdown passes OU: 6, Landry Jones vs. Tulsa (9/19/09) Opp.: Under research Non-quarterback touchdown pass OU: 17, Mark Bradley to Mark Clayton vs. Oklahoma State (11/1/03) Opp.: 5, Rex Burkhead to Kyler Reed, Nebraska (12/4/10) Caught 10 passes OU: 15, Jalen Saunders, Notre Dame (10/27/12) Opp.: 10, Justin Blackmon, Oklahoma State (12/3/11) Had 100 yards receiving OU: 107, Justin Brown, at Iowa State (11/3/12) Opp.: 118, Travis Harvey, Florida A&M (9/8/12) Had 150 yards receiving OU: 181, Jalen Saunders, Notre Dame (10/27/12) Opp.: 208, Kendall Wright, Baylor (11/19/2011) Had 200 yards receiving OU: 217, Ryan Broyles at Kansas (10/15/11) Opp.: 208, Kendall Wright, Baylor (11/19/11) Had a 70-yard pass completion OU: 73, Landry Jones to Trey Millard vs. Texas (10/13/12) Opp.: 75, Damien Fleming to Travis Harvey, Florida A&M (9/8/12) Caught two touchdown passes OU: 2, Kenny Stills, at Iowa State, (11/3/12) Opp.: 3, Alex Torres, Texas Tech (10/22/11) Caught three touchdown passes OU: 3, Ryan Broyles vs. Missouri (9/24/11) Opp.: 3, Alex Torres, Texas Tech (10/22/11) Caught four touchdown passes OU: 4, Jermaine Gresham vs. Texas A&M (11/3/07) **Opp.: Under research Two 100-yard receivers** OU: 171, Ryan Broyles and 101, Kenny Stills at Kansas State (10/29/11) Opp.: 176, Ernie Pierce and 145, Brandon Banks, Kansas State (10/25/08) 100-yard rusher and 100-yard receiver OU: 157 (rush), Brennan Clay, 107 (rec.), Brennan Clay, at Iowa State (11/3/12) Opp.: 133 (rush), Henry Josey, 103 (rush), James Franklin and 119 (rec.), T.J. Moe, Missouri (9/24/11) Returned a punt for a touchdown OU: 90, Justin Brown, Kansas (10/20/12) Opp.: 80, Jeremy Bloom, Colorado (12/7/02) Returned a kickoff for a touchdown OU: 100, Roy Finch, Kansas (10/20/12) Opp.: 100, Fozzy Whittaker, Texas (10/8/11) **Returned an interception for a touchdown** OU: 46, Javon Harris vs. Texas Tech (10/6/12) Opp.: 28, Carring Byndom vs. Texas (10/13/12) Returned a fumble for a touchdown OU: 56, Jamell Fleming and 19, David King vs. Texas (10/8/11) Opp.: 1, Jarell Childs, Kansas State (9/22/12) Returned a blocked field goal for a touchdown OU: 48, Darryl Bright vs. Texas Tech (11/21/98) **Opp.:** Under research

Returned a blocked punt for a touchdown OU: 0, Will Peoples vs. Texas Tech (11/23/02) Opp.: 24, Nathan Jeffery at UTEP (9/1/12) Had 10 tackles OU: 11, Tony Jefferson & 10, Aaron Colvin, Notre Dame (10/27/12) Opp.: 3 players, at Iowa State (11/3/12) Had 15 tackles OU: 17, Quinton Carter vs. Texas Tech (11/13/10) Opp.: 17, Jeremiah George at Iowa State (11/3/12) Had 20 tackles OU: 22, Rocky Calmus at Colorado (10/30/99) Opp.: Under research **Blocked** a punt OU: Corey Nelson vs. Texas A&M (11/6/10) Opp.: Richard Spencer at UTEP (9/1/12) **Blocked a field goal** OU: Brodney Pool vs. Oregon (9/18/04) Opp.: Horace Miller at UTEP (9/1/12) Blocked an extra point attempt OU: Adrian Taylor vs. Kansas State (10/31/09) Opp.: Chris Whaley vs. Texas (10/13/12) **Recorded** a safety OU: Team vs. Texas (10/13/12) (Tackled runner) Opp.: Team, Texas A&M (11/6/10) (Bad snap thru end zone) **Kicked three field goals** OU: 4, Michael Hunnicutt vs. Iowa State (11/26/11) Opp.: 3, Kyle Brindza, Notre Dame (10/27/12) Had 50-yard field goal OU: 53, Michael Hunnicutt at Kansas State (10/29/11) Opp.: 54, Anthony Cantele, Kansas State (10/29/11) Had a 70-yard punt OU: 71, Tress Way, Texas Tech (10/6/12) Opp.: 73, Mike Brandtner, Iowa State (10/14/06) **Converted a two-point PAT** OU: Paul Thompson to Juaquin Iglesias vs. Boise State (1/1/07) Opp.: Ryan Tannehill to Malcome Kennedy, Texas A&M (11/5/11) TEAM **Scored 40 points** OU: 52-7, Kansas (10/20/12) Opp.: 44-10, Oklahoma State (12/3/11) **Scored 50 points** OU: 52-7, Kansas (10/20/12) Opp.: 55-19, USC (1/4/05) **Scored 60 points** OU: 63-21, vs. Texas (10/13/12) Opp.: 69-7, Nebraska (11/1/97) **Scored 70 points** 0U: 79 vs. North Texas (9/1/07) Opp.: 73-21, Nebraska (11/2/96) Posted a shutout

OU: 52-0 vs. Iowa State (10/16/10) Opp.: 29-0, at Texas A&M (11/7/98) Rushed for 200 yards

OU: 343, vs. Texas (10/13/12) Opp.: 213, Kansas State (9/22/12) Rushed for 300 yards

OU: 343, vs. Texas (10/13/12) Opp.: 351, Air Force (9/18/10) **Rushed for 400 yards** 

OU: 411 vs. Louisville (9/27/97) Opp.: 409, Nebraska (11/1/97) **Rushed for 500 yards OU: Under research Opp.: Under research** Rushed for 600 yards OU: 768 vs. Kansas State (10/15/88) **Opp.: Under research Rushed for 700 yards** OU: 768 vs. Kansas State (10/15/88) Opp.: Under research Rushed for less than 100 yards OU: 15, Notre Dame (10/27/12) Opp.: 99, at Iowa State (11/3/12) **Rushed for five touchdowns** OU: 6, vs. Texas (10/13/12) Opp.: 5, Texas A&M (11/15/97) **Rushed for six touchdowns** OU: 6, vs. Texas (10/13/12) Opp.: 8, Nebraska (11/1/97) **Rushed for seven touchdowns** OU: 8, Florida A&M (9/8/12) Opp.: 8, Nebraska (11/1/97) **Rushed for eight touchdowns** OU: 8, Florida A&M (9/8/12) Opp.: 8, Nebraska (11/1/97) Passed for 300 yards OU: 405, at Iowa State (11/3/12) Opp.: 485, Baylor (11/19/11) Passed for 400 yards OU: 405, at Iowa State (11/3/12) Opp.: 485, Baylor (11/19/11) Passed for 500 yards OU: 520 at Kansas State (10/29/11) **Opp.: Under research** Passed for less than 100 yards 0U: 77 at Oklahoma State (11/25/06) Opp.: 48 at UTEP (9/1/12) Passed for five touchdowns OU: 5 at Kansas State (10/29/11) Opp.: 5, USC, (1/4/05) Passed for six touchdowns OU: 6 vs. Miami (9/8/07) **Opp.: Under research** Gained 500 yards total offense OU: 593, at Iowa State (11/3/12) Opp.: 616, Baylor (11/19/11) Gained 600 yards total offense OU: 677, vs. Texas (10/13/12) Opp.: 616, Baylor (11/19/11) Gained 700 yards total offense OU: 829 vs. Kansas State (10/15/88) **Opp.: Under research** Gained 800 yards total offense OU: 829 vs. Kansas State (10/15/88) **Opp.: Under research** Held under 100 total yards **OU: Under research** Opp.: 44, Idaho State (9/12/09) Held under 200 total yards OU: 183 vs. Iowa State (10/16/10) Opp.: 171, Texas (10/8/05) **Gained 30 first downs** OU: 34, at Iowa State (11/3/12) Opp.: 32, Texas Tech (11/21/09)

# 9.1.12 • Sun Bowl (51,500) • El Paso, Texas



EL PASO, Texas -- Riding its defense all night and scoring a pair of touchdowns in the fourth quarter, No. 4 Oklahoma survived a scare by slogging out a 24-7 win over Texas-El Paso on Saturday night. Oklahoma labored from the start of its opener, unable to generate much of a running game or get

anything going downfield.

Tied at halftime and up just 10-7 after three quarters, the Sooners finally created a gap from the gritty Miners by stuffing UTEP on a fake punt to set up an 18-yard touchdown pass to Brannon Green midway through the fourth quarter.

They finally sealed it in the closing minutes, when Damien Williams burst through the right side and ran to the left pylon for a 65-yard touchdown run.

Jones threw for 222 yards and a pair of touchdowns on 21 of 36 passing while Williams had 103 yards on 10 carries, giving the Sooners a respectable 204 yards on the ground with his big run late. Nathan Jeffery ran for 177 yards and returned a blocked punt 24 yards for a touchdown for UTEP,

which also blocked a field goal to remain tied with Oklahoma at the half.

Score by Quarters	1	2	3	4		Score	
Oklahoma	7	0	3	14	-	24	Record: (1-0)
UTEP	7	0	0	0	-	7	Record: (0-1)

Scoring Summary

1st 09:00 UTEP - Jeffery, Nathan 24 yd blocked punt return (Warren, Dakota kick)

05:06 OU - Stills, Kenny 68 yd pass from Jones, Landry (Hunnicutt, Mike kick), 3-67 0:54

3rd 10:05 OU - Hunnicutt, Mike 38 yd field goal, 13-54 4:55

4th 10:32 OU - Green, Brannon 18 yd pass from Jones, Landry (Hunnicutt, Mike kick), 7-41 3:01 02:55 OU - Williams, Damien 65 yd run (Hunnicutt, Mike kick), 2-69 0:59

FIRST DOWNS	<b>UTEP</b> 19	<b>OU</b> 12
RUSHES-YARDS (NET)	37-205	36-207
PASSING YDS (NET)	222	48
Passes Att-Comp-Int	36-21-0	26-7-0
TOTAL OFFENSE PLAYS-YARDS	73-427	62-255
Fumble Returns-Yards	0-0	0-0
Punt Returns-Yards	3-30	5-66
Kickoff Returns-Yards	0-0	4-66
Interception Returns-Yards	0-0	0-0
Punts (Number-Avg)	8-40.6	8-45.9
Fumbles-Lost	3-0	2-0
Penalties-Yards	7-55	6-28
Possession Time	31:37	28:23
Third-Down Conversions	5 of 16	3 of 16
Fourth-Down Conversions	1 of 1	0 of 2
Red-Zone Scores-Chances	1-1	0-1
Sacks By: Number-Yards	2-5	3-19

RUSHING: Oklahoma-Williams, Damie 10-103; Whaley,Dom 11-54; Clay,Brennan 6-26; Shannon, Frank 1-19; Stills,Kenny 1-9; Bell,Blake 3-7; Millard,Trey 2-6; Jones,Landry 3-minus 19. UTEP-JEFFERY, Nathan 21-177; WILLIAMS, Xay 5-16; MEGER, Carson 1-10; DOWELL, L. 3-7; GOLDEN, Autrey 1-3; BELL, Josh 1-3; LESLIE, Jordan 1-minus 4; LAMAISON, Nick 3-minus 5.

PASSING: Oklahoma-Jones,Landry 21-36-0-222. UTEP-LAMAISON, Nick 6-23-0-39; MEGER, Carson 1-3-0-9.

RECEIVING: Oklahoma-Stills,Kenny 6-121; Brown, Justin 4-32; Metoyer, Trey 4-21; Whaley,Dom 3-1; Millard,Trey 2-19; Green, Brannon 1-18; Clay,Brennan 1-10. UTEP-PERRY, Kevin 1-13; TOMLINSON, Eric 1-11; TRAIL, Malcolm 1-9; WENRICK, Craig 1-7; LESLIE, Jordan 1-6; HAMILTON, Ian 1-4; JEFFERY, Nathan 1-minus 2.

### INTERCEPTIONS: Oklahoma-None. UTEP-None.

FUMBLES: Oklahoma-Brown, Justin 1-0; Metoyer, Trey 1-0; Whaley, Dom 1-0. UTEP-WILLIAMS, Xay 1-0; EDWARDS, M. 1-0.

SACKS (UA-A): Oklahoma-Ndulue, Chuka 0-1; King, David 1-0; Favors, Rashod 1-0. UTEP-LITTLE, DeAndre 1-0; REED, Germard 1-0; ROBERTSON, Roy 1-0.

TACKLES (UA-A): Oklahoma-Jefferson, Tony 8-2; Harris, Javon 5-3; Ndulue, Chuka 6-1; Wort, Tom 4-3; Colvin, Aaron 4-2; Washington, R.J. 3-3; Favors, Rashod 3-1; Nelson, Corey 2-2; King, David 1-3; Hurst, Demontre 2-1; Lynn, Gabe 2-1; Bird, Jaydan 2-1; McFarland, Jama 1-2; Millard, Trey 1-1; Wilson, Julian 1-1; Harris, Lamar 1-0; Way, Tress 1-0; Hunnicutt, Mike 1-0; Everett, Kass 1-0; Ibiloye, Joseph 0-1. UTEP-FELY, Josh 4-8; GRAYSON, D. 4-5; ALEXIUS, Aubrey 4-3; BAGLEY, Marcus 3-4; ROPATI, A.J. 4-2; SHARP, Gage 5-0; THOMAS, Drew 4-1; SPENCER, R. 4-1; REED, Germard 4-1; LITTLE, DeAndre 3-1; PUENTE, Anthony 2-2; WOODARD, Darren 3-0; MORGAN, Derrick 3-0; DAVIDSON, James 2-1; MARK, Terr'l 1-2; WATKINS, Greg 2-0; ROBERTSON, Roy 1-1; MUNOZ, Ruben 0-2; CORDOVA, Justin 0-2; MILLER, Wesley 1-0; HUHN, Shane 1-0; JAMES, Adrian 1-0; JEFFERY, Nathan 1-0; CAMPBELL, Ian 0-1; MILLER, Horace 0-1.

### 9.8.12 • Gaylord Family - Oklahoma Mem. Stadium (84,852) • Norman, Okla.

	FLORIDA A&M	13
	#5 OKLAHOMA	69

NORMAN, Okla. -- Running back Damien Williams ran for 156 yards and four touchdowns in a recordsetting Owen Field debut, Kenny Stills added 120 yards receiving and a score, and No. 5 Oklahoma beat Florida A&M 69-13 on Saturday night.

Williams' rushing total was the most for a player in his first game at the Sooners' home field, and he became only the fourth player at the school to eclipse 100 yards rushing in each of his first two games. Williams surpassed the record set just last year by Dominique Whaley in his Owen Field debut,

running for 136 yards in last season's opener against Tulsa.

He had the clinching 65-yard touchdown run in the fourth quarter of last week at UTEP, and one-upped that by dashing 89 yards untouched for a score in the third quarter. That tied for the seventhlongest run in Oklahoma history.

Score by Quarters	1	2	3	4		Score	
Florida A&M	0	10	3	0	-	13	Record: (0-2)
Oklahoma	14	21	21	13	-	69	Record: (2-0)

Scoring Summary

- 1st 07:05 OU Williams, Damien 3 yd run (Hunnicutt, Mike kick), 5-67 1:18 05:17 OU - Williams, Damien 4 yd run (Hunnicutt, Mike kick), 1-4 0:05
- 2nd 10:52 FAMU VARNADORE, Chase 41 yd field goal, 4-6 1:30
  09:20 OU Williams, Damien 15 yd run (Hunnicutt, Mike kick), 7-75 1:32
  05:59 OU Stills, Kenny 16 yd pass from Jones, Landry (Hunnicutt, Mike kick), 3-8 1:15
  04:26 FAMU HARVEY, Travis 75 yd pass from FLEMING, Damien (VARNADORE, Chase kick), 3-78 1:28
  00:36 OU Metoyer, Trey 18 yd pass from Jones, Landry (Hunnicutt, Mike kick), 11-87 3:43
- 3rd
   12:11 OU Clay, Brennan 3 yd run (Hunnicutt, Mike kick), 8-67 2:43

   10:34 OU Williams, Damien 89 yd run (Hunnicutt, Mike kick), 1-89 0:11

   06:49 OU Clay, Brennan 10 yd run (Hunnicutt, Mike kick), 6-74 2:36

   02:10 FAMU VARNADORE, Chase 46 yd field goal, 8-51 4:34
- 4th 13:52 0U Whaley,Dom 4 yd run (Hunnicutt,Mike kick failed), 8-54 3:10 05:59 0U - Finch,Roy 15 yd run (Hunnicutt,Mike kick), 8-71 4:40

	FAMU	00
FIRST DOWNS	9	33
RUSHES-YARDS (NET)	28-61	41-349
PASSING YDS (NET)	174	313
Passes Att-Comp-Int	28-17-1	33-23-1
TOTAL OFFENSE PLAYS-YARDS	56-235	74-662
Fumble Returns-Yards	0-0	0-0
Punt Returns-Yards	14	3-102
Kickoff Returns-Yards	7-132	3-87
Interception Returns-Yards	11	1-1
Punts (Number-Avg)	10-36.0	2-38.5
Fumbles-Lost	0-0	1-1
Penalties-Yards	6-50	8-80
Possession Time	31:23	28:37
Third-Down Conversions	3 of 16	7 of 10
Fourth-Down Conversions	0 of 0	0 of 0
Red-Zone Scores-Chances	0-0	9-9
Sacks By: Number-Yards	3-24	5-22

RUSHING: FLORIDA A&M-OWENS, James 6-35; ROCKER, Eddie 8-34; STANLEY, JORDON 4-7; WILLIAMS, Lee 2-2; TEAM 1-minus 2; BASS, Tyler 2-minus 2; FLEMING, Damien 5-minus 13. OKLAHOMA-Williams, Damie 10-156; Whaley, Dom 10-63; Clay, Brennan 8-62; Finch, Roy 5-50; Millard, Trey 2-30; Bell, Blake 5-minus 2; Jones, Landry 1-minus 10.

PASSING: FLORIDA A&M-FLEMING, Damien 11-21-1-133; BASS, Tyler 6-7-0-41. OKLAHOMA-Jones, Landry 19-28-1-252; Bell, Blake 4-5-0-61.

RECEIVING: FLORIDA A&M-FELIX, Admasen 5-19; HARVEY, Travis 4-118; ETHERIDGE, Micha 2-19; OWENS, James 2-8; WILLIAMS, Anthon 2-4; ROCKER, Eddie 1-7; MORRIS, Michael 1-minus 1. OKLAHOMA-Stills, Kenny 10-120; Shepard, S. 3-48; Metoyer, Trey 3-30; Brown, Justin 2-55; Green, Brannon 1-18; Whaley, Dom 1-13; Musil, Marshall 1-12; Clay, Brennan 1-11; Bester, L. 1-6.

INTERCEPTIONS: FLORIDA A&M-ROBERTS, Devan 1-minus 1. OKLAHOMA-Harris, Javon 1-1.

FUMBLES: FLORIDA A&M-None. OKLAHOMA-Whaley, Dom 1-1.

SACKS (UA-A): FLORIDA A&M-MAYES, Frances 1-0; SCOTT, Padric 1-0; JACKSON, Bobby 1-0. OKLAHOMA-McFarland, Jama 2-0; Ndulue, Chuka 1-0; Franklin, Aaron 1-0; Anderson, M. 1-0.

TACKLES (UA-A): FLORIDA A&M-PILLOW, Jonathan 10-3; DENMARK, Brandon 1-5. OKLAHOMA-Franklin, Aaron 5-1; Wort, Tom 3-2; Harris, Javon 3-1; Hurst, Demontre 3-0; Anderson, M. 3-0; Phillips, J. 3-0; Paulsen, Jesse 3-0; Nelson, Corey 2-1; McFarland, Jama 2-1; Bird, Jaydan 2-1; Shannon, Frank 1-2; Washington, R.J. 0-3; Colvin, Aaron 1-1; Millard, Trey 1-1; Harris, Lamar 1-1; Ndulue, Chuka 1-1; Simon, Gary 1-0; King, David 1-0; Stills, Kenny 1-0; Lynn, Gabe 1-0; Favors, Rashod 0-1; Jefferson, Tony 0-1; Wilson, Julian 0-1; Onuoha, Mike 0-1.



### 9.22.12 • Gaylord Family - Oklahoma Mem. Stadium (85,276) • Norman, Okla.



NORMAN, Okla. --- John Hubert ran for 130 yards and a touchdown, Jarell Childs scooped up a fumble and returned it for a score and No. 15 Kansas State beat No. 6 Oklahoma 24-19.

Oklahoma held a 3-0 lead with the ball in the second quarter when a one-yard fumble return by Kansas State's Jarell Childs put the Wildcats ahead, 7-3. OU appeared poised to retake the lead, but fumbled on the Kansas State one-yard line, setting up a K-State field goal. In total, three Oklahoma turnovers led to 17 Kansas State points.

Sooner quarterback Blake Bell put Oklahoma back on top 13-10 with five minutes remaining in the third quarter on a three-yard run for a touchdown, but 14-unanswered points by K-State were enough to hold on for the win.

Collin Klein picked up 228 yards of total offense and ran for the go-ahead touchdown early in the fourth quarter in a solid performance.

Landry Jones threw for 298 yards and a late touchdown to get Oklahoma (2-1, 0-1 Big 12) within five but Kansas State (4-0, 1-0) was able to run out the clock to pull out the victory.

Score by Quarters	1	2	3	4		Score	
Kansas State	0	10	0	14	-	24	Record: (4-0, 1-0)
Oklahoma	3	3	7	6	-	19	Record: (2-1, 0-1)

Scoring Summary

- 1st 06:16 OU Hunnicutt, Mike 28 yd field goal, 15-80 5:35
- 2nd 12:20 KSU Childs, Jarell 1 yd fumble recovery (Cantele, A. kick)
  - 02:28 KSU Cantele, A. 23 yd field goal, 13-88 6:59
  - 00:35 OU Hunnicutt, Mike 34 yd field goal, 9-58 1:53
- 3rd
   05:00 OU Bell,Blake 3 yd run (Hunnicutt,Mike kick), 11-88 3:46

   4th
   13:16 KSU Klein, Collin 5 yd run (Cantele, A. kick), 7-38 3:04

   07:27 KSU Hubert, John 9 yd run (Cantele, A. kick), 8-77 4:32
  - 04:09 OU Shepard, S. 10 yd pass from Jones,Landry (Jones,Landry pass failed), 10-65 3:14

	OU	KSU	
FIRST DOWNS	19	24	
RUSHES-YARDS (NET)	44-213	27-88	
PASSING YDS (NET)	149	298	
Passes Att-Comp-Int	21-13-0	43-28-1	
TOTAL OFFENSE PLAYS-YARDS	65-362	70-386	
Fumble Returns-Yards	1-1	0-0	
Punt Returns-Yards	0-0	0-0	
Kickoff Returns-Yards	2-50	3-82	
Interception Returns-Yards	1-0	0-0	
Punts (Number-Avg)	5-37.0	3-37.7	
Fumbles-Lost	0-0	3-2	
Penalties-Yards	3-24	4-25	
Possession Time	34:47	25:13	
Third-Down Conversions	7 of 14	4 of 10	
Fourth-Down Conversions	1 of 1	0 of 0	
Red-Zone Scores-Chances	3-3	4-5	
Sacks By: Number-Yards	1-11	0-0	

RUSHING: Kansas State-Hubert, John 23-130; Klein, Collin 17-79; Thompson, T. 1-5; Lockett, Tyler 1-3; TEAM 2-minus 4. OKLAHOMA-Whaley,Dom 9-51; Williams, Damie 10-34; Clay,Brennan 2-15; Finch,Roy 1-11; Millard,Trey 1-minus 1; Bell,Blake 2-minus 2; Jones,Landry 2-minus 20.

PASSING: Kansas State-Klein, Collin 13-21-0-149. OKLAHOMA-Jones, Landry 28-43-1-298.

RECEIVING: Kansas State-Lockett, Tyler 4-37; Thompson, T. 3-49; Tannahill, T. 2-34; Harper, Chris 2-23; Hubert, John 1-5; Wilson, Braden 1-1. OKLAHOMA-Shepard, S. 7-108; Stills, Kenny 6-60; Brown, Justin 6-48; Metoyer, Trey 3-39; Williams, Damie 2-19; Millard, Trey 2-1; Clay, Brennan 1-14; Green, Brannon 1-9.

INTERCEPTIONS: Kansas State-Zimmerman, Ty 1-0. OKLAHOMA-None.

FUMBLES: Kansas State-None. OKLAHOMA-Jones,Landry 2-1; Bell,Blake 1-1.

SACKS (UA-A): Kansas State-Tuggle, Justin 1-0. OKLAHOMA-None.

TACKLES (UA-A): Kansas State-Brown, Arthur 3-5; Chapman, Allen 5-2; Milo, Jarard 4-2; Evans, Randall 4-2; Malone, Nigel 3-3; Childs, Jarell 2-3; Davis, Adam 2-2; Mueller, Ryan 3-0; Zimmerman, Ty 2-1; Lutui, Vai 2-0; Tuggle, Justin 1-1; Walker, Tre 1-1; Williams, M. 1-0; Truman, J. 1-0; Britz, Travis 1-0; Boyd, Javonta 1-0; Burns, Morgan 1-0; Barnett, Dante 0-1; Cantele, A. 0-1; Sua, John 0-1. OKLAHOMA-Jefferson, Tony 8-6; Harris, Javon 7-5; Colvin, Aaron 5-1; Hurst, Demontre 4-1; McFarland, Jama 3-2; Nelson, Corey 3-1; King, David 2-2; Wort, Tom 1-3; Ndulue, Chuka 1-3; Lynn, Gabe 3-0; Washington, R.J. 1-1; Franklin, Aaron 1-1; Walker, Casey 0-2; Wilson, Julian 0-2; Stills, Kenny 1-0; O'Hara, Patrick 0-1.

### 10.6.12 • Jones AT&T Stadium (60,800) • Lubbock, Texas

#17 OKLAHOMA	41
TEXAS TECH	20

LUBBOCK, Texas -- Landry Jones passed for two touchdowns, Blake Bell ran for two more and No. 17 Oklahoma beat Texas Tech 41-20, avenging a home loss to the Red Raiders last season.

Both of Jones' touchdown passes went for 13 yards -- one each to Justin Brown and Kenny Stills. Bell, in at quarterback, scored his touchdowns from a yard out.

Javon Harris put the game out of reach midway through the third quarter when he returned an interception 46 yards for a TD to put the Sooners (3-1, 1-1) up 38-13.

The Red Raiders had their worst defensive performance this year, giving up 380 total yards after coming in ranked No. 1 in the nation.

The win was sweet for the Sooners, who lost 41-38 to the Red Raiders last season -- a defeat that broke Oklahoma's 39-game win streak in Norman. It was the first time the Sooners won in Lubbock since 2003.

It also upped the Sooners' record to 19-0 in games following a loss going back to 2004. They lost at home 24-19 to Kansas State (9/22). OU has never lost back-to-back Big 12 games under head coach Bob Stoops.

Score by Quarters	1	2	3	4		Score	
Oklahoma Texas Tech	'	17 6	17 0	0 7	-	41 20	Record: (3-1, 1-1) Record: (4-1, 1-1)

Scoring Summary

5

- 1st 10:59 OU Brown, Justin 13 yd pass from Jones, Landry (Hunnicutt, Mike kick), 12-75 4:01 07:11 TTU - Williams, Kenny 7 yd run (Bustin, Ryan kick), 9-71 3:48
- 2nd 14:22 TTU Bustin, Ryan 35 yd field goal, 13-78 4:56 11:08 OU - Bell,Blake 1 yd run (Hunnicutt,Mike kick), 9-66 3:14 06:58 TTU - Bustin, Ryan 43 yd field goal, 9-54 4:10 03:27 OU - Stills,Kenny 13 yd pass from Jones,Landry (Hunnicutt,Mike kick), 8-75 3:31 00:31 OU - Hunnicutt,Mike 33 yd field goal, 6-25 1:07
- 3rd 09:13 OU Bell,Blake 1 yd run (Hunnicutt,Mike kick), 6-54 3:08 08:40 OU - Harris,Javon 46 yd interception return (Hunnicutt,Mike kick) 00:47 OU - Hunnicutt,Mike 42 yd field goal, 10-32 5:59
- 4th 00:56 TTU Foster, SaDale 3 yd run (Bustin, Ryan kick), 10-86 4:29

	OU	TTU
FIRST DOWNS	22	21
RUSHES-YARDS (NET)	29-121	32-89
PASSING YDS (NET)	259	271
Passes Att-Comp-Int	40-25-0	41-26-3
TOTAL OFFENSE PLAYS-YARDS	69-380	73-360
Fumble Returns-Yards	0-0	0-0
Punt Returns-Yards	13	0-0
Kickoff Returns-Yards	2-28	3-63
Interception Returns-Yards	3-65	0-0
Punts (Number-Avg)	4-45.2	4-41.0
Fumbles-Lost	2-1	1-0
Penalties-Yards	5-42	4-33
Possession Time	29:38	30:22
Third-Down Conversions	8 of 14	9 of 15
Fourth-Down Conversions	0 of 0	0 of 1
Red-Zone Scores-Chances	6-6	3-3
Sacks By: Number-Yards	2-18	0-0

RUSHING: Oklahoma-Williams, Damie 14-48; Whaley,Dom 2-22; Millard,Trey 4-19; Bell,Blake 7-17; Stills,Kenny 1-13; Clay,Brennan 1-2. Texas Tech-Foster, SaDale 11-44; Stephens, Eric 11-39; Williams, Kenny 7-24; Ward, Eric 1-0; Doege, Seth 2-minus 18.

PASSING: Oklahoma-Jones, Landry 25-40-0-259. TTU-Doege, Seth 22-36-3-203; Brewer, Michael 4-5-0-68.

RECEIVING: Oklahoma-Stills,Kenny 7-43; Williams, Damie 6-82; Shepard, S. 4-41; Brown, Justin 3-19; Neal, Durron 2-38; Millard,Trey 2-26; Bester, L. 1-10. Texas Tech-Moore, Darrin 5-80; Bell, Javon 3-55; Amaro, Jace 3-29; Foster, SaDale 3-26; Ward, Eric 3-20; Stephens, Eric 3-6; Williams, Tyson 2-15; Ontiveros, Omar 1-19; Williams, Kenny 1-10; Marquez, Brad 1-7; Torres, Alex 1-4.

INTERCEPTIONS: Oklahoma-Harris, Javon 1-46; McFarland, Jama 1-13; Colvin, Aaron 1-6. TTU-None.

FUMBLES: Oklahoma-Shepard, S. 1-0; McFarland, Jama 1-1. Texas Tech-Ontiveros, Omar 1-0.

SACKS (UA-A): Oklahoma-Shannon, Frank 1-0; Nelson, Corey 1-0. Texas Tech-None.

TACKLES (UA-A): Oklahoma-Nelson, Corey 6-0; Colvin, Aaron 6-0; Shannon, Frank 5-1; Wilson, Julian 5-1; Washington, R.J. 5-0; Jefferson, Tony 4-1; Nulue, Chuka 4-0; Franklin, Aaron 3-1; Hurst, Demontre 3-0; Lynn, Gabe 2-1; Harris, Javon 2-0; Lindley, PL. 2-0; Harris, Lamar 1-0; Paulsen, Jesse 1-0; Anderson, M. 1-0; Simon, Gary 1-0; Walker, Casey 1-0; Finch, Roy 1-0; Wort, Tom 1-0; Ibiloye, Joseph 0-1. Texas Tech-Johnson, D. J. 9-1; Davis, Cody 9-0; Douglas, Corne. 7-0; Smith, Will 1-2; Wesley, Dennell 2-0; Bullitt, Terr. 2-0; Porter, Tre' 2-0; Hyder, Kerry 2-0; Phillips, Jav. 2-0; Neboh, Eugene 2-0; Simmons, Delvon 1-1; Awe, Micah 1-0.





DALLAS, Texas (AP) -- Damien Williams broke off a 95-yard touchdown run for the longest rush in Red River Rivalry history, Blake Bell powered his way in for four TDs and No. 13 Oklahoma beat No. 15 Texas 63-21 for its third straight victory in the series.

Landry Jones threw for 321 yards and two touchdowns, and fullback Trey Millard had a career-best 119 yards receiving as the Sooners (4-1, 2-1 Big 12) added another rout to Bob Stoops' impressive rivalry resume.

Oklahoma ended up with a 677-289 advantage in total yardage, with 343 yards on the ground. Williams and Millard delivered the back-breaking plays. After Texas' second of four straight threeand-outs to start the game, Williams zipped through a hole on the right side of the line and got a smashing block from receiver Kenny Stills against Quandre Diggs to clear the way for the longest run in the rivalry's 107 games. Millard then went hurdling over safety Mykkele Thompson to turn a short pass into a 73-yard gain and set up Bell's third score as the Sooners reeled off 23 straight points in the second quarter.

Score by Quarters	1	2	3	4		Score	
Texas	2	0	6	13	-	21	Record: (4-2, 1-2)
Oklahoma	13	23	10	17	-	63	Record: (4-1, 2-1)

Scoring Summary

- 1st 08:48 OU Bell,Blake 8 yd run (Hunnicutt,Mike kick blockd), 14-75 6:12 08:48 UT - Diggs, Quandre PAT return
- 04:09 OU Williams, Damie 95 yd run (Hunnicutt, Mike kick), 2-95 0:20
- 2nd 12:39 OU Bell,Blake 1 yd run (Hunnicutt,Mike kick), 11-62 4:42
- 09:41 OU Bell,Blake 1 yd run (Hunnicutt,Mike kick), 4-77 1:48
  - 06:28 OU team safety
- 03:28 OU Bell,Blake 1 yd run (Hunnicutt,Mike kick), 8-47 2:53
- 3rd 12:43 UT Byndom, Carring 28 yd interception return (Fera, Anthony kick failed) 07:42 0U - Hunnicutt, Mike 36 yd field goal, 10-49 4:55
- 01:25 OU Millard, Trey 25 yd pass from Jones, Landry (Hunnicutt, Mike kick), 6-79 2:31 4th 14:02 OU - Hunnicutt, Mike 32 yd field goal, 5-24 1:10
  - 06:41 OU Brown, Justin 14 yd pass from Jones,Landry (Hunnicutt,Mike kick), 7-56 3:02 04:43 UT - Davis, Mike 44 yd pass from McCoy, Case (Jordan, Nick kick), 4-75 1:57 02:15 OU - Clay,Brennan 1 yd run (Hunnicutt,Mike kick), 6-56 2:22
  - 00:00 UT Harris, John 19 yd pass from McCoy, Case, 9-74 2:10

	UT	OU
FIRST DOWNS	13	30
RUSHES-YARDS (NET)	23-74	51-343
PASSING YDS (NET)	215	334
Passes Att-Comp-Int	37-18-2	39-22-1
TOTAL OFFENSE PLAYS-YARDS	60-289	90-677
Fumble Returns-Yards	0-0	0-0
Punt Returns-Yards	0-0	5-67
Kickoff Returns-Yards	6-125	3-96
Interception Returns-Yards	1-28	2-14
Punts (Number-Avg)	8-49.6	4-38.5
Fumbles-Lost	1-1	1-0
Penalties-Yards	5-37	8-60
Possession Time	22:58	37:02
Third-Down Conversions	4 of 13	11 of 18
Fourth-Down Conversions	0 of 1	1 of 1
Red-Zone Scores-Chances	1-1	8-8
Sacks By: Number-Yards	1-10	1-5

RUSHING: Texas-Johnson, Daje 4-41. Oklahoma-Williams, Damie 22-167; Clay,Brennan 8-59; Whaley, Dom 6-51; Millard,Trey 3-45; Bell,Blake 11-31; Jones,Landry 1-minus 10.

**PASSING:** Texas-Ash, David 13-29-2-113; McCoy, Case 5-8-0-102. Oklahoma-Jones,Landry 21-37-1-321; Bell,Blake 1-2-0-13.

RECEIVING: Texas-Davis, Mike 5-89. Oklahoma-Millard, Trey 5-119; Brown, Justin 5-73; Stills, Kenny 3-37; Saunders, Jalen 2-54; Metoyer, Trey 2-14; Shepard, S. 2-9; Bester, L. 1-13; Williams, Damien 1-10; Finch, Roy 1-5.

INTERCEPTIONS: Texas-Byndom, Carring 1-28. Oklahoma-Jefferson, Tony 1-14; Colvin, Aaron 1-0.

FUMBLES: Texas-Ash, David 1-1. Oklahoma-Millard, Trey 1-0.

SACKS (UA-A): Texas-Moore, Brandon 1-0. Oklahoma-King, David 1-0.

TACKLES (UA-A): Texas-Thompson, Mykke 5-7. Oklahoma-Jefferson, Tony 5-2; Hurst, Demontre 1-3; Harris, Javon 1-3; Paulsen, Jesse 2-1; McFarland, Jama 2-1; Lynn, Gabe 2-1; Bird, Jaydan 1-2; Wort, Tom 2-0; Harris, Lamar 2-0; Wilson, Julian 2-0; Nelson, Corey 2-0; Walker, Casey 1-1; Franklin, Aaron 1-1; Hunnicutt, Mike 1-0; Shannon, Frank 1-0; Anderson, M. 1-0; Onuoha, Mike 1-0; Bester, Lacoltan 1-0; Ndulue, Chuka 1-0; Favors, Rashod 1-0; King, David 1-0; Washington, R.J. 0-1.

### 10.20.12 • Gaylord Family - Oklahoma Mem. Stadium (84,532) • Norman, Okla.

KA #1	KANSAS	7
	#10 OKLAHOMA	52

NORMAN, Okla. (AP) -- Landry Jones threw for 291 yards and three touchdowns and No. 10 Oklahoma scored on a kickoff return and a punt return in the same game for the first time in school history while clobbering Kansas 52-7.

Justin Brown made up for a lost fumble on his previous punt return by running his next chance back 90 yards and diving at the pylon for the score. Roy Finch then opened the second half with a 100-yard runback to stretch the lead to 45-0. The Brown-Finch combo marked the first time the Sooners (5-1, 3-1 Big 12) have had two plays at least 90 yards long in the same game.

Brown and Finch helped that total with their unique double dip. Brown provided the Sooners' first punt-return score since Ryan Broyles did it in 2009, and it had been an even longer drought on kickoff returns -- since DeMarco Murray's score against Baylor in 2007.

Jones and the first-team offense scored on their first six possessions -- settling for Michael Hunnicutt's 37-yard field goal on their first drive and then scoring touchdowns on the next five.

Score by Quarters	1	2	3	4		Score	
Kansas	0	0	0	7	-	7	Record: (1-6, 0-4)
Oklahoma	10	28	14	0	-	52	Record: (5-1, 3-1)

Scoring Summary

1st 07:41 OU - Hunnicutt, Mike 37 yd field goal, 8-53 2:50

03:49 0U - Stills,Kenny 44 yd pass from Jones,Landry (Hunnicutt,Mike kick), 4-87 0:58 2nd 12:29 0U - Bell,Blake 1 yd run (Hunnicutt,Mike kick), 7-28 3:17

10:04 OU - Brown, Justin 90 yd punt return (Hunnicutt, Mike kick)

05:12 OU - Williams, Damie 4 yd run (Hunnicutt, Mike kick), 8-47 2:36

01:12 OU - Shepard, S. 9 yd pass from Jones, Landry (Hunnicutt, Mike kick), 7-76 1:13

3rd 14:47 0U - Finch,Roy 100 yd kickoff return (Hunnicutt,Mike kick) 09:53 0U - Millard,Trey 25 yd pass from Jones,Landry (Hunnicutt,Mike kick), 6-86 2:43

4th 03:11 KU - Sims, James 1 yd run (Prolago, Nick kick), 19-80 10:22

	KU	00
FIRST DOWNS	20	18
RUSHES-YARDS (NET)	58-185	18-93
PASSING YDS (NET)	124	313
Passes Att-Comp-Int	28-13-2	34-22-0
TOTAL OFFENSE PLAYS-YARDS	86-309	52-406
Fumble Returns-Yards	0-0	1-45
Punt Returns-Yards	1-12	5-108
Kickoff Returns-Yards	8-130	2-112
Interception Returns-Yards	0-0	2-15
Punts (Number-Avg)	7-46.3	4-46.8
Fumbles-Lost	1-1	1-1
Penalties-Yards	4-36	3-15
Possession Time	40:11	19:49
Third-Down Conversions	12 of 24	5 of 10
Fourth-Down Conversions	0 of 0	0 of 0
Red-Zone Scores-Chances	1-3	4-4
Sacks By: Number-Yards	1-16	3-21

RUSHING: Kansas-Sims, James 28-102; Pierson, Tony 14-67; Cummings, Micha 12-21; Cox, Taylor 3-11; Crist, Dayne 1-minus 16. Oklahoma-Clay, Brennan 4-47; Williams, Damie 8-44; Millard, Trey 2-10; Bell, Blake 3-8; Jones, Landry 1-minus 16.

PASSING: Kansas-Cummings, Micha 10-21-2-111; Crist, Dayne 3-6-0-13; Cox, Taylor 0-1-0-0. Oklahoma-Jones, Landry 20-29-0-300; Bell, Blake 2-5-0-13.

RECEIVING: Kansas-Bourbon, Brando 3-21; Pick, Kale 3-18; Sims, James 2-56; Parmalee, Tre' 2-7; Omigie, Chris 1-9; Mundine, Jimmay 1-9; Turzilli, Andre 1-4. Oklahoma-Stills, Kenny 6-90; Brown, Justin 4-72; Shepard, S. 3-46; Saunders, Jalen 3-34; Millard, Trey 2-36; Williams, Damie 2-22; Clay, Brennan 1-9; Metoyer, Trey 1-4.

INTERCEPTIONS: Kansas-None. Oklahoma-Harris, Javon 2-15.

FUMBLES: Kansas-Crist, Dayne 1-1. Oklahoma-Brown, Justin 1-1.

SACKS (UA-A): Kansas-Goodman, Ben 1-0. Oklahoma-Favors, Rashod 1-0; Ndulue, Chuka 1-0; Wort, Tom 1-0.

TACKLES (UA-A): Kansas-McDougald, Brad 7-1; Heeney, Ben 3-2; Smith, Lubbock 1-3; Tharp, Huldon 1-3; Love, Jake 0-4; Patmon, Tyler 3-0; Brown, Greg 2-1; Williams, Josh 0-2; Agostinho, Keba 1-0; Pick, Kale 1-0; Sizemore, Nick 1-0; Carnes, Justin 1-0; Goodman, Ben 1-0; Ragone, Mike 1-0; Bourbon, Brando 1-0; Bakare, Tunde 1-0; Williams, John 0-1; Willis, Darius 0-1; Miles, Schyler 0-1; McDonald, Antho 0-1. Oklahoma-Jefferson, Tony 7-4; Wort, Tom 2-5; Walker, Casey 3-3; Striker, Fric 3-3; Ndulue, Chuka 3-3; Franklin, Aaron 4-1; Harris, Lamar 3-2; Washington, R.J. 2-3; Bird, Jaydan 2-3; Favors, Rashod 3-1; Hurst, Demontre 3-1; Colvin, Aaron 3-1; Harris, Javon 2-2; Phillips, J. 2-2; Shannon, Frank 2-2; Nelson, Corey 0-4; Wilson, Julian 2-1; McFarland, Jama 1-2; King, David 0-3; Lindley, P.L. 1-1; Williams, Damon 1-1; Onuoha, Mike 0-2; Tapper, Charles 0-2; Lynn, Gabe 1-0; Everett, Kass 1-0; Paulsen, Jesse 0-1; Ibiloye, Joseph 0-1.



# 10.27.12 • Gaylord Family - Oklahoma Mem. Stadium (86,031) • Norman, Okla.

<b>#5 NOTRE DAME</b>	30
#8 OKLAHOMA	13

NORMAN, Okla. (AP) -- Everett Golson threw for 177 yards and plunged in for the decisive 1-yard touchdown in the fourth quarter, Manti Te'o registered a late interception and No. 5 Notre Dame beat No. 8 Oklahoma 30-13 to remain undefeated.

Landry Jones threw for 356 yards for the Sooners (5-2), who were still clinging to hope they could get back in the national title race before the loss. Saunders tied a single-game school record with 15 receptions, registering a career-high 181 yards.

Te'o and the second-ranked Irish defense frequently gave up underneath passes but prevented them from turning into big gains, making the Sooners snap the ball over and over while the Irish waited for a mistake that would snuff out the drive. Oklahoma's first two red zone possessions ended with field goals, and the Sooners turned to backup quarterback Blake Bell and their "Belldozer" short-yardage run package to finally punch one in and tie it at 13 with 9:10 remaining.

An Owen Field record crowd of 86,031, the most fans to ever witness a sporting event in Oklahoma state history, responded to the university's request to "stripe the stadium," with a candy-cane look of alternating red and white sections -- appropriately so with a cold snap running through Norman.

Score by Quarters	1	2	3	4		Score	
Notre Dame	7	3	0	20	-	30	Record: (8-0)
Oklahoma	3	3	0	7	-	13	Record: (5-2, 3-1)

Scoring Summary

- 07:12 OU Hunnicutt, Mike 28 yd field goal, 9-71 3:04 1st
- 06:24 ND WOOD, C. 62 yd run (BRINDZA kick), 2-67 0:41
- 05:58 ND BRINDZA 34 yd field goal, 13-64 5:46 2nd 00:43 OU - Hunnicutt, Mike 30 yd field goal, 14-66 5:07
- 4th
- 13:57 ND BRINDZA 44 yd field goal, 13-70 5:44 09:10 OU - Bell, Blake 1 yd run (Hunnicutt, Mike kick), 7-52 2:45 05:05 ND - GOLSON 1 yd run (BRINDZA kick), 7-73 4:00 03:22 ND - BRINDZA 46 yd field goal, 5-16 1:05
  - 01:36 ND RIDDICK 15 yd run (BRINDZA kick), 3-20 0:55

	ND	00
FIRST DOWNS	18	22
RUSHES-YARDS (NET)	39-215	24-15
PASSING YDS (NET)	188	364
Passes Att-Comp-Int	27-14-0	52-36-1
TOTAL OFFENSE PLAYS-YARDS	66-403	76-379
Fumble Returns-Yards	0-0	0-0
Punt Returns-Yards	0-0	0-0
Kickoff Returns-Yards	4-77	4-89
Interception Returns-Yards	1-0	0-0
Punts (Number-Avg)	4-40.8	6-42.0
Fumbles-Lost	1-0	1-0
Penalties-Yards	1-5	5-39
Possession Time	32:28	27:32
Third-Down Conversions	7 of 15	4 of 14
Fourth-Down Conversions	0 of 0	1 of 2
Red-Zone Scores-Chances	3-4	3-4
Sacks By: Number-Yards	2-16	1-2

RUSHING: Notre Dame-RIDDICK 19-74; WOOD, C. 7-74; GOLSON 11-64; TOMA 1-5; TEAM 1-minus 2. Oklahoma-Williams, Damie 13-29; Millard, Trey 3-11; Bell, Blake 4-6; Clay, Brennan 1-4; Jones, Landry 2-minus 16; team 1-minus 19.

PASSING: Notre Dame-GOLSON 13-25-0-177; REES 1-1-0-11; GOODMAN 0-1-0-0. Oklahoma-Jones,Landry 35-51-1-356; Bell,Blake 1-1-0-8.

RECEIVING: Notre Dame-JONES, TJ 5-55; EIFERT 3-22; DANIELS 2-36; TOMA 2-13; BROWN, C. 1-50; RID-DICK 1-12. Oklahoma-Saunders, Jalen 15-181; Stills, Kenny 7-86; Williams, Damie 5-38; Brown, Justin 4-48; Millard, Trey 2-8; Clay, Brennan 2-minus 12; Shepard, S. 1-15.

INTERCEPTIONS: Notre Dame-TE'0 1-0. Oklahoma-None.

FUMBLES: Notre Dame-TOMA 1-0. Oklahoma-Williams, Damie 1-0.

SACKS (UA-A): Notre Dame-SHEMBO 1-0; TE'O 1-0. Oklahoma-Hurst, Demontre 1-0.

TACKLES (UA-A): Notre Dame-TE'O 6-5; RUSSELL 6-3; JACKSON 7-1; FOX 3-2; SPOND 2-3; CALABRESE 2-3; FARLEY 1-4; NIX 1-3; SHEMBO 2-1; LEWIS-MOORE 2-1; WILLIAMS, Ish. 1-2; MOTTA 2-0; MOORE 0-2; SPRINGMANN 0-2; MCDANIEL 1-0; OKWARA 1-0; TUITT 1-0; BARATTI 1-0; SCHWENKE 0-1; SCHMIDT, J. 0-1. Oklahoma-Jefferson, Tony 9-2; Colvin, Aaron 6-4; Nelson, Corey 3-6; Hurst, Demontre 6-1; Wort, Tom 3-3; Walker, Casey 0-4; Lynn, Gabe 2-1; King, David 1-2; Washington, R.J. 1-2; Harris, Javon 2-0; Ndulue, Chuka 1-1; Harris, Lamar 1-0; Bird, Jaydan 1-0; Paulsen, Jesse 1-0; McGee, Stacy 0-1; Bester, L. 0-1.

### 11.3.12 • Jack Trice Stadium (56,585) • Ames, Iowa

ATTE	#14 OKLAHOMA	35
S	IOWA STATE	20

AMES, Iowa (AP) -- Landry Jones threw for 405 yards and a season-high four touchdowns and No. 14 Oklahoma beat Iowa State 35-20, moving coach Bob Stoops into a second-place tie with Bud Wilkinson on the Sooners' career win list.

Stoops posted his 145th victory with Oklahoma. He is 12 wins shy of tying Barry Switzer for the most in school history.

Brennan Clay, starting in place of an injured Damien Williams, ran for a career-best 157 yards as the Sooners bounced back from a loss to Notre Dame. Oklahoma (6-2, 4-1 Big 12) has won 20 straight following a defeat in the regular season.

Jones' 20-yard TD pass to Jalen Saunders to open the second half put the Sooners up 21-6. Oklahoma racked up 593 yards of offense, and put it away when Jones' 31-yard TD pass to Kenny Stills made it 35-13 with 10:59 left.

Score by Quarters	1	2	3	4		Score	
Oklahoma	0	14	14	7	-	35	Record: (6-2, 4-1)
lowa State	0	6	7	7	-	20	Record: (5-4, 2-4)

Scoring Summary

- 2nd 10:00 OU Shepard, S. 20 yd pass from Jones, Landry (Hunnicutt, Mike kick), 12-90 4:40 04:10 ISU - Arceo, Edwin 27 yd field goal, 4-6 0:56
- 01:04 ISU Arceo, Edwin 51 yd field goal, 7-16 2:12
- 00:14 OU Stills, Kenny 21 yd pass from Jones, Landry (Hunnicutt, Mike kick), 4-75 0:50 3rd 08:52 OU - Brown, Justin 20 yd pass from Jones, Landry (Hunnicutt, Mike kick), 14-75 6:08 05:49 ISU - West, Jarvis 19 yd run (Arceo, Edwin kick), 6-65 3:03 02:04 OU - Clay, Brennan 18 yd run (Hunnicutt, Mike kick), 8-68 3:39
- 4th 10:59 OU Stills, Kenny 31 yd pass from Jones, Landry (Hunnicutt, Mike kick), 4-54 1:48 06:32 ISU - Johnson, S. 2 yd run (Arceo, Edwin kick), 15-75 4:27

	00	ISU
FIRST DOWNS	34	19
RUSHES-YARDS (NET)	40-188	24-99
PASSING YDS (NET)	405	191
Passes Att-Comp-Int	45-32-2	40-20-1
TOTAL OFFENSE PLAYS-YARDS	85-593	64-290
Fumble Returns-Yards	0-0	0-0
Punt Returns-Yards	11	0-0
Kickoff Returns-Yards	2-54	3-56
Interception Returns-Yards	1-0	2-47
Punts (Number-Avg)	3-40.3	6-41.5
Fumbles-Lost	2-0	0-0
Penalties-Yards	7-71	2-10
Possession Time	36:11	23:49
Third-Down Conversions	9 of 14	5 of 14
Fourth-Down Conversions	1 of 2	1 of 1
Red-Zone Scores-Chances	3-4	3-3
Sacks By: Number-Yards	3-23	0-0

RUSHING: Oklahoma-Clay, Brennan 24-157; Shepard, S. 1-13; Millard, Trey 3-8; Williams, Damie 3-7; Jones, Landry 1-5; Bell, Blake 5-4; Whaley, Dom 1-2; team 2-minus 8. Iowa State-Johnson, S. 7-28; White, James 4-27; Jantz, Steele 11-21; West, Jarvis 1-19; Woody, Jeff 1-4.

PASSING: Oklahoma-Jones, Landry 32-45-2-405. Iowa State-Jantz, Steele 20-40-1-191.

RECEIVING: Oklahoma-Brown, Justin 7-107; Stills, Kenny 6-92; Shepard, S. 5-77; Saunders, Jalen 4-54; Millard, Trey 3-26; Neal, Durron 2-24; Clay, Brennan 2-12; Metoyer, Trey 2-12; Finch, Roy 1-1. Iowa State-Bundrage, Q. 4-44; Gary, Albert 4-32; West, Jarvis 4-21; Young, Chris 3-33; Johnson, S. 2-33; Lenz, Josh 1-25; Horne, Aaron 1-4; Woody, Jeff 1-minus 1.

INTERCEPTIONS: Oklahoma-Jefferson, Tony 1-0. Iowa State-Givens, Durrell 2-47.

FUMBLES: Oklahoma-Brown, Justin 1-0; team 1-0. lowa State-None.

SACKS (UA-A): Oklahoma-McFarland, J. 1-0; Ndulue, Chuka 1-0; McGee, Stacy 1-0. Iowa State-None.

TACKLES (UA-A): Oklahoma-Jefferson, Tony 8-1; Lynn, Gabe 5-0; Hurst, Demontre 5-0; Washington 3-1; Harris, Javon 2-2; Phillips, J. 1-3; Nelson, Corey 1-3; Wort, Tom 1-3; Ndulue, Chuka 1-2; Shannon, Frank 2-0; Wilson, Julian 2-0; McGee, Stacy 1-1; O'Hara, Patrick 1-0; King, David 1-0; McFarland, J. 1-0; Paulsen, Jesse 1-0; Saunders, Jalen 1-0. Iowa State-George, J. 13-4; Stokes, Cliff 11-4; Givens, Durrell 9-1; Washington, J. 5-3; Klein, A.J. 5-1; Laing, Cleyon 3-2; Broomfield, D. 2-1; Reeves, Jeremy 1-1; McDonough, Jake 1-1; Durbin, Ben 1-0; Nelson, Rony 1-0; Hawley, Jace 1-0; Irving, David 1-0; Arceo, Edwin 1-0; Young, Chris 1-0; Miller, Jevohn 0-1; Scott, Willie 0-1; Jensen, Brandon 0-1; Morgan, C.J. 0-1.



### **BIG 12 TELECONFERENCE**

This call is available to media only each Monday. To receive the media dial-in number, please email Joni Lehmann at joni@big12sports.com. Here is the order of participants ...

9:50 a.m. – Mack Brown, Texas 10:00 a.m. – Charlie Weis, Kansas **10:10 a.m. – Bob Stoops, Oklahoma** 10:20 a.m. – Mike Gundy, Oklahoma State 10:30 a.m. – Bill Snyder, Kansas State 10:40 a.m. – Dana Holgorsen, West Virginia 10:50 a.m. – Tommy Tuberville, Texas Tech 11:00 a.m. – Art Briles, Baylor 11:10 a.m. – Paul Rhoads, Iowa State 11:20 a.m. – Gary Patterson, TCU

The call will be available live and archived on www. Big12Sports.com. A replay will also be provided for 48 hours, beginning at 4 p.m. CT on Mondays at 866-243-0021.



### **BIG 12 MEDIA PRESEASON POLL**

1. Oklahoma (32)	396
2. West Virginia (7)	. 339
3. Texas	. 291
4. Oklahoma State	. 267
5. TCU (1)	. 260
6. Kansas State (1)	. 257
7. Baylor	. 162
8. Iowa State	. 121
9. Texas Tech	. 116
10. Kansas	46

### **BIG 12 NEWS AND NOTES**

- 20% of Big 12 touchdown drives have been scored in less than a minute (74 of 371).
- Big 12 teams have scored on 81 percent of trips inside the red zone (201 of 248).
- Big 12 offenses have produced 32 plays of 60plus yards, 15 of 70-plus and seven of 80-plus.
- The Big 12's passing rating of 147.25 leads all FBS leagues.
- The Big 12 leads the nation, averaging 461.7 yards and 32.6 points per game.
- Big 12 special teams units lead the nation in yards per punt return (12.95) and yards per kick return (22.94).
- The Big 12 has seven of the top 17 teams in scoring offense.
- Four Big 12 teams are ranked in this week's BCS Top 25 Standings.

# **COVERING THE SOONERS**

# CREDENTIALS

Requests for credentials are accepted online. To receive the link to the web site, e-mail Karl Anderson at karl.anderson@ou.edu. Requests must be submitted by a sports director/editor at least eight days prior to the contest. Media must show government issued photo identification upon entering the stadium. If the name on the credential and the photo ID do not match, the credential is void.

### FOR MEDIA ONLY

The University of Oklahoma Communicatoins office has opened a media-only website to assist in covering Sooner sports. The site is valuable for reporters, but also to desk personnel needing stock photographs or similar support. For information on accessing the site, contact Karl Anderson.

### PRACTICE

All practice sessions are closed to media and public unless otherwise posted.

On days when post-practice interviews are conducted, media should gather outside the practice site 10-15 minutes before the workout is complete. Members of the athletics communications staff will escort media into the practice facility at the appropriate time.

### **ON THE INTERNET - SOONERSPORTS.COM**

- Live audio of Bob Stoops' Monday media conference (Live air at 12:05 p.m.).
- Live/archived audio of Sooner Sports Talk with Bob Stoops (Tuesday nights starting at 7 p.m. CT).
- Live/archived audio of Coaches' Corner radio show (Thursday nights, starting at 7 p.m. CT).
  - Live in-game stats, blog and audio from the Sooner Radio Network.
  - Live/archived video of Bob Stoops' postgame press conference.
  - Archived full-game video and Bob Stoops' review TV show (Taped on Sunday each week).
  - Roster, schedules, media guides, game notes, depth chart and more at Sooner Gameday Central.

### DAILY MEDIA AVAILABILITY (SUBJECT TO CHANGE)

**Monday** - Bob Stoops participates on the Big 12's weekly teleconference at 10:10 a.m. A weekly media luncheon will begin at 11:30 a.m. at the east-side stadium club on the third floor. Select players will be available at media tables at approximately 11:15 a.m. Coach Stoops' comments at the podium will begin at 12:05 p.m. QB Landry Jones will follow Coach Stoops at the podium. Defensive coaches and players are available following practice at approximately 5:40 p.m. Please wait at the SW corner of the stadium to be escorted to the Adrian Peterson Team Meeting Room for interviews.\*\*

**Tuesday** - Offensive players and coaches will be available for post-practice interviews at approximately 5:40 p.m. Please wait at the SW corner of the stadium to be escorted to the Adrian Peterson Team Meeting Room for interviews.\*\*

**Wednesday** - Head coach Bob Stoops will be available for a five-minute, off-camera media briefing immediately following practice at approximately 5:40 p.m. Media wishing to utilize this opportunity should advise Pete Moris on Wednesdays if they have a need to participate.

Thursday, Friday - No availability

**Saturday** - Postgame availability only. Members of the OU Athletics Communications staff will escort media representatives to the appropriate postgame interview areas with five minutes remaining in the game. The Oklahoma locker room, home or away, is closed to the media at all times. Coach Stoops and several Sooner players will be brought to a designated interview area; for home games that area is the Adrian Peterson Team Meeting Room.

\*Coaches and players available at the luncheon will be unavailable the remainder of the week.

\*\*Some players may have evening classes and will not available. Coach Stoops' radio show is Tuesday evenings and he may not be available after practice that evening.

The communications office extends a special thank you to **Mike Brooks**. The Blanchard, Okla., resident possesses what is likely the most comprehensive statistical database on OU football. His assistance and tireless research on game day and numerous other research projects is greatly appreciated.

# 2012 Oklahoma Football Oklahoma Combined Team Statistics (as of Nov 03, 2012) All games

Date Sep 1, 2012 Sep 08, 2012 * Sep 22, 2012 * Oct 06, 2012 * Oct 13, 2012 * Oct 20, 2012 Oct 27, 2012 * Nov 03, 2012	Opponent at UTEP FLORIDA A&M #15 KANSAS ST at #24 Texas Tev vs #15 Texas KANSAS #5 NOTRE DAM at Iowa State	ch	W W L W W L W	Score 24-7 69-13 19-24 41-20 63-21 52-7 13-30 35-20	Att. 40137 84852 85276 60800 92500 84532 86031 56585
Rushing Williams, Damie Clay, Brennan Whaley, Dom Millard, Trey Bell, Blake Finch, Roy Stills, Kenny Shepard, S. team Jones, Landry Total Opponents	gp         att           8         90           8         54           6         39           8         20           8         41           8         6           8         2           8         1           4         3           8         11           8         267           8         284	gainloss611233797243012911082061022013002759215711701287144	net av 588 6. 372 6. 243 6. 128 6. 128 6. 88 2. 61 10. 22 11. 13 13. -27 -9. -87 -7. 1401 5. 1143 4.	5     7     9       9     4     0       2     1     1       4     0     2       1     9     1       2     1     1       0     0     1       0     0     1       0     0     1       0     0     1       0     0     1       0     0     1       0     0     1       0     0     1       0     0     2       2     22     1	lg avg/g 95 73.5 41 46.5 18 40.5 20 16.0 19 11.0 17 7.6 13 2.8 13 1.6 0 -6.8 5 -10.9 95 175.1 71 142.9
Passing Jones, Landry Bell, Blake Total Opponents	gp effi 8 143.8 8 122.9 8 143.0 8 94.4	8 201-309-0 2 8-13-0 3 209-322-0	6 65.0 61.5 6 64.9	yds to 2414 16 95 0 2509 16 1360 3	5 73 301.8 ) 28 11.9
Receiving Stills, Kenny Brown, Justin Shepard, S. Saunders, Jalen Millard, Trey Williams, Damie Metoyer, Trey Clay, Brennan Neal, Durron Whaley, Dom Green, Brannon Bester, L. Finch, Roy Musil, Marshall Total Opponents	gp         no.           8         51           8         35           8         25           4         24           8         18           8         16           7         15           8         8           6         4           8         3           8         3           8         2           2         1           8         209           8         128	yds         avg           649         12.7           454         13.0           344         13.8           323         13.5           235         13.1           172         10.8           120         8.00           44         5.5           62         15.5           14         3.5           45         15.0           29         9.7           6         3.0           12         12.0           2509         12.0           1360         10.6	6 6 3 4 3 3 0 3 2 7 0 3 1 2 0 1 0 2 0 1 1 1 0 1 0 1 16 7	g         avg/g           8         81.1           6         56.8           11         43.0           15         80.8           33         29.4           48         21.5           77         17.1           4         5.5           5         10.3           3         2.3           8         5.6           3         3.6           5         0.8           2         6.0           3         313.6           5         170.0	
Field Goals Hunnicutt, Mike	fg p 10-11 9	oct. 01-19 20 0.9 0-0 2	)-29 30-39 ?-2 7-7	40-49 1-2	50-99 lg blk 0-0 42 1
Scoring Hunnicutt, Mike Bell, Blake Williams, Damie Stills, Kenny Brown, Justin Clay, Brennan Shepard, S. Finch, Roy Millard, Trey Green, Brannon Metoyer, Trey Harris, Javon Whaley, Dom team Jones, Landry Total Opponents	td fg - 10-1 9 - 7 - 6 - 4 - 4 - 3 - 2 - 1	1 38-40 - - - - - - - - - - - - - - - - - -	PAT rush rcv   		xp saf pts - 68 54 42 - 24 - 24 - 24 - 18 - 12 - 12 - 12 - 6 - 6 - 6 - 6 - 6 - 6 - 1 2 - 0 - 1 316 1 - 142
Score by Quarte Oklahoma Opponents	r <u>s 1st</u> 57 23	2nd         3rd           109         86           35         16		<u>⊤ Tota</u> 0 310 0 142	6

Record: All games Conference Non-Conference	Overall 6-2 4-1 2-1	Hom 2-2 1-1 1-1	2	way 3-0 2-0 1-0	Neutral 1-0 1-0 0-0
Team Statistics FIRST DOWNS Rushing			0 20 7		OPP 131 53
Passing			12		66
Penalty				4	12
RUSHING YARDAGE			140		1143
Rushing Attempts			26	-	284
Average Per Rush			5.		4.0
Average Per Game			175.		142.9
TDs Rushing			2	2	10
PASSING YARDAGE			250	9	1360
Comp-Att-Int			209-322-	6	128-248-9
Average Per Pass			7.	8	5.5
Average Per Catch			12		10.6
Average Per Game			313.	6	170.0
TDs Passing			-	6	3
TOTAL OFFENSE			391		2503
Average Per Play			6.		4.7
Average Per Game			488.		312.9
KICK RETURNS: #-Y			19-54		37-699
PUNT RETURNS: #-			18-30		7-74
INT RETURNS: #-Yar	ds		9-9	-	6-74
FUMBLES-LOST			14-		6-2
PENALTIES-Yards			47-38		31-223
PUNTS-AVG	0.11/0		34-41		52-42.5
TIME OF POSSESSI		<u>;</u>	29:2		30:33
3RD-DOWN Convers			53/10		50/127
4TH-DOWN Conversi	ons		4/	6	2/6
Interceptions	no.	yds		lg	
Harris, Javon	4	62 1		46	
Jefferson, Tony	2	14	7.0 0	14	
Colvin, Aaron	2 1	6	3.0 0	6	
McFarland, J.	I	13 1	3.0 0	13	
Punting	no.	yds avo	g lg tb	fc i2	0 50+ blk
Way, Tress	33 1	, ,			5 6 1
team	1	0 0.0			0 0 0
team	1	0 0.0	0 0	U	0 0 0
Punt Returns	no.	yds	avg td	lg	
Brown, Justin	17	2	7.8 1	90	
Saunders, Jalen	1		0.0 0	0	
Total	18		6.8 1	90	
Opponents	7		0.6 1	26	
Kick Returns	no.	yds	avg td	lg	
Clay, Brennan	12		26.8 0	44	
Finch, Roy	6	214 3	35.7 1	100	
Millard, Trey	1	13 1	3.0 0	13	
Total	19	548 2	28.8 1	100	
Opponents	37	699 1	8.9 0	34	
All Purpose g			pr kr		total avg/g
Williams, Damie 8		172	0 0	0	760 95.0
Brown, Justin 8			03 0	0	757 94.6
Clay, Brennan 8		44	0 321	0	737 92.1
Total 8			03 548		1856 607.0
Opponents 8	1143	1360	74 699	74 3	3350 418.8
Total Offense	g		ush pas		
Jones, Landry	8		-87 241		
Williams, Damie	8			0 58	
Clay, Brennan	8			0 37	
Total	8		401 250		
Opponents	8	532 1	143 136	0 250	3 312.9

# 2012 Oklahoma Football Oklahoma Overall Team Statistics (as of Nov 03, 2012) All games

Team Statistics	OU	OPP
SCORING	316	142
Points Per Game	39.5	17.8
FIRST DOWNS	202	131
Rushing	71	53
Passing	127	66
Penalty	4	12
RUSHING YARDAGE	1401	1143
Yards gained rushing	1571	1287
Yards lost rushing	170	144
Rushing Attempts	267	284
Average Per Rush	5.2	4.0
Average Per Game	175.1	142.9
TDs Rushing	22	142.9
PASSING YARDAGE	2509	1360
Comp-Att-Int	209-322-6	128-248-9
Average Per Pass	7.8	5.5
Average Per Catch	12.0	10.6
Average Per Game	313.6	170.0
TDs Passing	16	3
TOTAL OFFENSE	3910	2503
Total Plays	589	532
Average Per Play	6.6	4.7
Average Per Game	488.8	312.9
KICK RETURNS: #-Yards	19-548	37-699
PUNT RETURNS: #-Yards	18-303	7-74
INT RETURNS: #-Yards	9-95	6-74
KICK RETURN AVERAGE	28.8	18.9
PUNT RETURN AVERAGE	16.8	10.6
INT RETURN AVERAGE	10.6	12.3
FUMBLES-LOST	14-5	6-2
PENALTIES-Yards	47-387	31-223
Average Per Game	48.4	27.9
PUNTS-Yards	34-1401	52-2209
Average Per Punt	41.2	42.5
Net punt average	37.3	35.9
KICKOFFS-Yards	59-3678	33-2044
Average Per Kick	62.3	61.9
Net kick average	52.2	34.7
TIME OF POSSESSION/Game	29:27	30:33
3RD-DOWN Conversions	53/106	50/127
3rd-Down Pct	50%	39%
4TH-DOWN Conversions	4/6	2/6
4th-Down Pct	67%	33%
SACKS BY-Yards	17-96	12-105
MISC YARDS	0	24
TOUCHDOWNS SCORED	41	16
FIELD GOALS-ATTEMPTS	10-11	10-15
ON-SIDE KICKS	0-0	0-1
RED-ZONE SCORES		(14-18) 78%
RED-ZONE SCORES RED-ZONE TOUCHDOWNS	(38-41) 93% (29-41) 71%	(10-18) 56%
PAT-ATTEMPTS	(38-40) 95%	
		(14-15) 93%
ATTENDANCE	340691	157522
Games/Avg Per Game	4/85173	3/52507
Neutral Site Games		1/92500
Score by Quarters 1st 2nd 3rd 4th OT Total		
Oklahoma 57 109 86 64 0 316		
Opponents 23 35 16 68 0 142		

### 2012 Oklahoma Football Oklahoma Overall Individual Statistics (as of Nov 03, 2012) All games

Rushing	gp	att	gain	loss	net	avg	td	lg	avg	/g
Williams, Damie	8	90	611	23	588	6.5	7	95	73	.5
Clay, Brennan	8	54	379	7	372	6.9	4	41	46	.5
Whaley, Dom	6	39	243	0	243	6.2	1	18	40	.5
Millard, Trey	8	20	129	1	128	6.4	0	20	16	.0
Bell, Blake	8	41	108	20	88	2.1	9	19	11	.0
Finch, Roy	8	6	61	0	61	10.2	1	17	7.	.6
Stills, Kenny	8	2	22	0	22	11.0	0	13	2	.8
Shepard, S.	8	1	13	0	13	13.0	0	13	1	.6
team	4	3	0	27	-27	-9.0	0	0	-6	.8
Jones, Landry	8	11	5	92	-87	-7.9	0	5	-10	.9
Total	8	267	1571	170	1401	5.2	22	95	175	.1
Opponents	8	284	1287	144	1143	4.0	10	71	142	.9
Passing	gp	eff	ic com	p-att-ir	nt p	oct	yds	td	lg	avg/g
Jones, Landry	8	143.8	38 201	-309-6	65	.0 2	414	16	73	301.8
Bell, Blake	8	122.9	92 8	-13-0	61	.5	95	0	28	11.9
Total	8	143.0	)3 209	9-322-6	64		509	16		313.6
Opponents	8	94.4	11 128	8-248-9	9 51	.6 1	360	3	75	170.0
Receiving	gp	no.	yds	avg	td	lg	avg	/g		
Stills, Kenny	8	51	649	12.7	6	68	81	.1		
Brown, Justin	8	35	454	13.0	3	46	56	.8		
Shepard, S.	8	25	344	13.8	3	31	43	.0		
Saunders, Jalen	4	24	323	13.5	0	35	80	.8		
Millard, Trey	8	18	235	13.1	2	73	29			
Williams, Damie	8	16	172	10.8	0	38	21	.5		
Metoyer, Trey	7	15	120	8.0	1	27	17	.1		
Clay, Brennan	8	8	44	5.5	0	14	5	.5		
Neal, Durron	6	4	62	15.5	0	25	10	.3		
Whaley, Dom	6	4	14	3.5	0	13	2	.3		
Green, Brannon	8	3	45	15.0	1	18	5	.6		
Bester, L.	8	3	29	9.7	0	13	3	.6		
Finch, Roy	8	2	6	3.0	0	5	0	.8		
Musil, Marshall	2	1	12	12.0	0	12		.0		
Total	8	209	2509	12.0	16	73	313	.6		
Opponents	8	128	1360	10.6	3	75	170	.0		

Punt Returns	no.	yds	avg	td	lg
Brown, Justin	17	303	17.8	1	90
Saunders, Jalen	1	0	0.0	0	0
Total	18	303	16.8	1	90
Opponents	7	74	10.6	1	26
Interceptions	no.	yds	avg	td	lg
Harris, Javon	4	62	15.5	1	46
Jefferson, Tony	2	14	7.0	0	14
Colvin, Aaron	2	6	3.0	0	6
McFarland, J.	1	13	13.0	0	13
Total	9	95	10.6	1	46
Opponents	6	74	12.3	1	47
Kick Returns	no.	yds	avg	td	lg
Clay, Brennan	12	321	26.8	0	44
Finch, Roy	6	214	35.7	1	100
Millard, Trey	1	13	13.0	0	13
Total	19	548	28.8	1	100
Opponents	37	699	18.9	0	34
Fumble Returns	no.	yds	avg	td	lg
Walker, Casey	1	45	45.0	0	45
Total	1	45	45.0	0	45
Opponents	1	1	1.0	1	1

#### 2012 Oklahoma Football Oklahoma Overall Individual Statistics (as of Nov 03, 2012) All games

				PAT				
Scoring	td	fg	kick	rush	rcv pass	dxp	saf	pts
Hunnicutt, Mike	-	10-11	38-40	-		-	-	68
Bell, Blake	9	-	-	-		-	-	54
Williams, Damie	7	-	-	-		-	-	42
Stills, Kenny	6	-	-	-		-	-	36
Brown, Justin	4	-	-	-		-	-	24
Clay, Brennan	4	-	-	-		-	-	24
Shepard, S.	3	-	-	-		-	-	18
Finch, Roy	2	-	-	-		-	-	12
Millard, Trey	2	-	-	-		-	-	12
Whaley, Dom	1	-	-	-		-	-	6
Harris, Javon	1	-	-	-		-	-	6
Metoyer, Trey	1	-	-	-		-	-	6
Green, Brannon	1	-	-	-		-	-	6
team	-	-	-	-		-	1	2
Jones, Landry	-	-	-	-	- 0-1	-	-	0
Total	41	10-11	38-40	-	- 0-1	-	1	316
Opponents	16	10-15	14-15	-		1	-	142

Total Offense	~	nlava	ruch	nacc	total	ovala
	g	plays	rush	pass	total	avg/g
Jones, Landry	8	320	-87	2414	2327	290.9
Williams, Damie	8	90	588	0	588	73.5
Clay, Brennan	8	54	372	0	372	46.5
Whaley, Dom	6	39	243	0	243	40.5
Bell, Blake	8	54	88	95	183	22.9
Millard, Trey	8	20	128	0	128	16.0
Finch, Roy	8	6	61	0	61	7.6
Stills, Kenny	8	2	22	0	22	2.8
Shepard, S.	8	1	13	0	13	1.6
team	4	3	-27	0	-27	-6.8
Total	8	589	1401	2509	3910	488.8
Opponents	8	532	1143	1360	2503	312.9
Whaley, Dom Bell, Blake Millard, Trey Finch, Roy Stills, Kenny Shepard, S. team Total	6 8 8 8 8 8 8 4 8	39 54 20 6 2 1 3 589	243 88 128 61 22 13 -27 1401	0 95 0 0 0 0 0 2509	243 183 128 61 22 13 -27 3910	40. 22. 16. 7. 2. 1. -6.

Field Goals	fg	pct.	01-19	20-29	30-39	40-49	50-99	lg	blk
Hunnicutt, Mike	10-11	90.9	0-0	2-2	7-7	1-2	0-0	42	1
FG Sequence	Oklahoi	ma			Орро	nents			
UTEP	44,(38)				45,31	,41			
FLORIDA A&M	-				(41),(	46)			
Kansas State	(28),(34	4)			(23)				
Texas Tech	(33),(42	2)			(35),(	43)			
Texas	(36),(32	2)			-				
Kansas	(37)				30				
Notre Dame	(28),(30	))			(34),3	5,(44),	(46)		
Iowa State	-				(27),(	51)			

Punting	no.	yds	avg	lg	tb	fc	i20	50+	blk
Way, Tress	33	1401	42.5	71	3	9	15	6	1
team	1	0	0.0	0	0	0	0	0	0
Total	34	1401	41.2	71	3	9	15	6	1
Opponents	52	2209	42.5	67	2	18	15	10	0
Kickoffs	no.	yds	avg	tb	ob	retr	n r	net y	ydln
O'Hara, Patrick	31	1959	63.2	13	1				
Hunnicutt, Mike	24	1492	62.2	8	0				
Way, Tress	2	99	49.5	0	0				
Hodgson, Nick	2	128	64.0	0	0				
Total	59	3678	62.3	21	1	18.9	9 41	.6	23
Opponents	33	2044	61.9	14	0	28.8	3 3 4	.7	30

Numbers in (parentheses) indicate field goal was made.

#### 2012 Oklahoma Football Oklahoma Overall Individual Statistics (as of Nov 03, 2012) All games

All Purpose	g	rush	rcv	pr	kr	ir	total	avg/g
Williams, Damie	8	588	172	0	0	0	760	95.0
Brown, Justin	8	0	454	303	0	0	757	94.6
Clay, Brennan	8	372	44	0	321	0	737	92.1
Stills, Kenny	8	22	649	0	0	0	671	83.9
Millard, Trey	8	128	235	0	13	0	376	47.0
Shepard, S.	8	13	344	0	0	0	357	44.6
Saunders, Jalen	4	0	323	0	0	0	323	80.8
Finch, Roy	8	61	6	0	214	0	281	35.1
Whaley, Dom	6	243	14	0	0	0	257	42.8
Metoyer, Trey	7	0	120	0	0	0	120	17.1
Bell, Blake	8	88	0	0	0	0	88	11.0
Neal, Durron	6	0	62	0	0	0	62	10.3
Harris, Javon	8	0	0	0	0	62	62	7.8
Green, Brannon	8	0	45	0	0	0	45	5.6
Bester, L.	8	0	29	0	0	0	29	3.6
Jefferson, Tony	8	0	0	0	0	14	14	1.8
McFarland, J.	8	0	0	0	0	13	13	1.6
Musil, Marshall	2	0	12	0	0	0	12	6.0
Colvin, Aaron	8	0	0	0	0	6	6	0.8
team	4	-27	0	0	0	0	-27	-6.8
Jones, Landry	8	-87	0	0	0	0	-87	-10.9
Total	8	1401	2509	303	548	95	4856	607.0
Opponents	8	1143	1360	74	699	74	3350	418.8

# 2012 Oklahoma Football Oklahoma Overall Defensive Statistics (as of Nov 03, 2012) All games

			Ta	ickles		Sacks	Pass of	defens	se	Fumble	s .	blkd	
# Defensive Leaders	gp	ua	а	tot	tfl/yds	no-yds	int-yds	brup	qbh	rcv-yds	ff	kick	saf
1 Jefferson, Tony	8	44	24	68	2.0-3		2-14	2					
30 Harris, Javon	8	23	17	40	1.0-4		4-62	2					
21 Wort, Tom	8	14	22	36	3.5-19	1.0-11		1	2		2		
7 Nelson, Corey	8	17	19	36	3.5-13	1.0-8		2	2				
6 Hurst, Demontre	8	26	8	34	1.0-2	1.0-2		4		1-0			
14 Colvin, Aaron	8	22	12	34	0.5-1		2-6	7					
98 Ndulue, Chuka	8	14	15	29	4.5-9	3.5-8			4		1		
11 Washington	8	14	15	29	1.5-6			1	3				
9 Lynn, Gabe	8	17	5	22	1.5-2				1				
25 Franklin, Aaron	8	14	5	19	1.0-8	1.0-8			1				
97 McFarland, J.	8	8	10	18	5.0-27	3.0-23	1-13		1				
2 Wilson, Julian	8	12	6	18	1.0-2				1				
90 King, David	8	7	10	17	1.5-6	2.0-5			5				
20 Shannon, Frank	7	11	5	16	2.0-11	1.0-10							
44 Bird, Jaydan	8	6	9	15	0.5-1								
53 Walker, Casey	6	5	10	15	1.5-5				2	1-45			
1H Harris, Lamar	8	9	3	12									
80 Phillips, J.	7	6	5	11									
42 Paulsen, Jesse	8	8	2	10									
1F Favors, Rashod	6	4	6	10	1.5-11	1.5-11			1				
41 Striker, Eric	8	3	3	6									
77 Anderson, M.	4	5		5	2.0-5	1.0-4							
40 Lindley, P.L.	5	3	1	4					2				
33 Millard, Trey	8	1	3	4									
84 Onuoha, Mike	4	1	3	4					1				
5 Ibiloye, Joseph	8		3	3									
92 McGee, Stacy	2	1	2	3	1.0-6	1.0-6			1				
23 Everett, Kass	6	2		2	1.0-2						1		
95 Williams, Damon	1	1	1	2									
91 Tapper, Charles	5		2	2									
43 O'Hara, Patrick	5	1	1	2									
81 Bester, L.	8	1	1	2									
4 Stills, Kenny	8	2		2									
18 Hunnicutt, Mike	8	2		2							·		
27 Simon, Gary	3	2		2									
36 Way, Tress	8	1		1									
1A Saunders, Jalen	4	1		1									
22 Finch, Roy	8	1		1							į		
TM team	4							•					1
Total	8	309	228	537	37-143	17-96	9-95	. 19	27	2-45	. 4		1
Opponents	8	313		578	38-167	12-105	6-74	33	13		8	3	
0000000	9	010	200	0.0	22 10/		5 / 1	50		0.	5	Ũ	•

# 2012 Oklahoma Football Oklahoma Team Game-by-Game (as of Nov 03, 2012) All games

#### TEAM STATISTICS

			г	luching	I	Docoluing		I	Doc	cina		Kic	k Retur	nc	l D	unt Re	turne	I	tot
Date	Opponent		no.	ushing yds td	lg no.	Receiving yds to	i lo	n cmn	-att-int	ssing yds	td Ig	no.		td lo	1	uni Re yds		Iq	tot off
	at UTEP		37	205 1		222 2			1-36-0	222	2 68	0	<u>yus</u> 0	0 (	4			26	427
	FLORIDA A&M		41	349 8			2 46		3-33-1	313	2 46	3	87	0 39	~ ~				662
	KANSAS STATE		27		11 28	299 1			8-43-1	299	1 27	3	82	0 30				02	386
	at Texas Tech		29		18 25		2 38		5-40-0	259	2 38	2	28	0 1		-3		0	380
	vs Texas		51	343 6			2 73		2-39-1	334	2 73	3	96	0 42			0		677
	KANSAS		18	93 2			3 44		2-34-0	313	3 44	2	112	1 100					406
	NOTRE DAME		24	15 1			) 35		6-52-1	364	0 35	4	89	0 44				0	379
	at Iowa State		40	188 1			40		2-45-2	405	4 40	2	54	0 30		-1	0	-	593
Oklahoma				1401 22		2509 16			-322-6		16 73	19	548	1 100					3910
Oklanoma				1143 10			3 75		-248-9	1360	3 75		699	0 34					2503
			204	1145 10	71 120	1500 0	, ,,	1 120	2407	1300	5 75	57	077	0 5	rj /	77		20	2000
Games play	ved·8																		
Avg per rus	,																		
Avg per cat																			
	ency: 143.03																		
Kick ret avg																			
Punt ret avo																			
	avg/game: 607.0																		
	se avg/gm: 488.8																		
rotar offeria	se avg/gill. 100.0		Т	ackles	1	Sacks		Fumble	- I	Pass	Defens	ρ	Blkc	I P	AT Atte	mnts			
Date Op	ponent	ua	а	total	tfl-yds	no-yds			r-yds	int-yds		brup			kick ru		rcv	saf	pts
	UTEP	21	56	77	5.0-17	2.0-5		1	0-0	0-0		6		_	3-3	0	0	0	24
	ORIDA A&M	38	20	58	6.0-23	5.0-22		0	0-0	1-1	2	3			-10	0	0	Ũ	69
	NSAS STATE	39	32	71	2.0-2	0.0-0		0	0-0	0-0		2			1-1	0	0	0	19
	Texas Tech	54	6	60	5.0-27	2.0-18		0	0-0	3-65		2			5-5	0	0	Ő	41
	Texas	32	16	48	7.0-18	1.0-5		1	1-0	2-14		1			7-8	0	0	1	63
	NSAS	51	54	105	6.0-28	3.0-21			1-45	2-15		1	0	)	7-7	0	0	0	52
	DTRE DAME	37	28	65	2.0-4	1.0-2		1	0-0	0-0		2			1-1	0	0	0	13
Nov 03 at I		37	16	53	4.0-24	3.0-23		0	0-0	1-0		2			5-5	0	0	0	35
Oklahoma		309	228	537	37.0-143	17.0-96			2-45	9-95		19			-40	0	0	1	316
		313	265	578	38.5-167			8	5-1	6-74	13	33			-15	0	0	0	142
					Pur	nting					Fie	d Goa	ls			Kick	offs		
Date Op	ponent	no.	yds	s avq		blkd	tb	fc	50+	i20	md-at	t lon	ig blkc	n no	. yo		avg	tb	ob
	UTEP	8	325		<u>u</u>	1	1	2	3	4	1-2		8 1				64.8	1	0
Sep 08 FL	ORIDA A&M	2	77	38.5	45	0	0	0	0	2	0-0		0 0	) 1 <sup>.</sup>	69	8	63.5	4	0
	NSAS STATE	3	113			0	0	0	0	0	2-2		4 0				61.6	3	0
	Texas Tech	4	181	45.2	71	0	0	3	1	2	2-2		2 (		3 51	1	63.9	5	0
	Texas	4	154			0	0	0	0	1	2-2		6 (				62.7	5	0
	NSAS	4	178			0	1	0	1	0	1-		7 (				62.7	1	0
	DTRE DAME	6	252			0	0	4	1	5	2-2		0 0				59.0	0	0
Nov 03 at I		3	121			0	1	0	0	1	0-0		0 0				57.8	2	1
Oklahoma		34	1401			1	3	9	6	15	10-1		2 1				62.3	21	1
Charlonia		51	2200			0	2	10	10	15	10 1		1 (				/1 0	11	0

 71
 1
 3
 9
 6

 67
 0
 2
 18
 10

52

2209

42.5

15 15

10-15 51 0 33 2044

61.9 14 0

#### 2012 Oklahoma Football Oklahoma Opponent Game-by-Game (as of Nov 03, 2012) All games

#### **OPPONENT STATISTICS**

			ushing		Receiving				sing			k Retu		.		Retur		tot
Date Opponent		no.	yds td		yds to			-att-int	yds	td lg	no.	yds	td			/	d lg	off
Sept 1 at UTEP		36	207 0		48 0			7-26-0	48	0 13	4	66		23			1 26	255
Sep 08 FLORIDA A&M		28	61 0		174 1			7-28-1	174	1 75	7	132		24	1		0 0	235
Sep 22 KANSAS STATE		44	213 2		149 0			3-21-0	149	0 26	2	50		28	0	-	0 0	362
Oct 06 at Texas Tech		32		14 26		36		6-41-3	271	0 36	3	63		29	0		0 0	360
Oct 13 vs Texas		23	74 0		215 2			8-37-2	215	2 44	6	125		34	0		0 0	289
Oct 20 KANSAS		58		14 13		51		3-28-2	124	0 51	8	130		28	1		0 12	309
Oct 27 NOTRE DAME		39	215 3		188 0			4-27-0	188	0 50	4	77		21	0		0 0	403
Nov 03 at Iowa State		24		20 20		28		0-40-1	191	0 28	3	56	0		0		00	290
Opponents			143 10	-	1360 3			-248-9	1360	3 75	37	699		34			1 26	2503
		267 1	401 22	95 209	2509 16	73	209	-322-6	2509	16 73	19	548	11	00	18 3	303	1 90	3910
Games played: 8 Avg per rush: 4.0 Avg per catch: 10.6 Pass efficiency: 94.41 Kick ret avg: 18.9 Punt ret avg: 10.6 All purpose avg/game: 418.8 Total offense avg/gm: 312.9	1	Та	ckles		Sacks		Fumble	- I	Dass	s Defens	0	Bik	d	PAT A	Attem	nts	I	
Date Opponent	ua	a	total	tfl-yds	no-yds			r-yds	int-yds		brup				rush		saf	pts
Sept 1 at UTEP	19	76	95	6.0-26	3.0-19	_	2	0-0	0-0		5		2	1-1	0		0	7
Sep 08 FLORIDA A&M	43	23	66	5.0-28	3.0-24		1	1-0	11	0	4		0	1-1	0	•	0	13
Sep 22 KANSAS STATE	37	26	63	4.0-23	2.0-20		2	2-1	1-0		2		0	3-3	0		0	24
Oct 06 at Texas Tech	51	4	55	7.0-16	0.0-0		1	1-0	0-0		7		0	2-2	0	-	0	20
Oct 13 vs Texas	43	58	101	6.5-22	1.0-10		1	0-0	1-28		3		1	1-2	0		0	21
Oct 20 KANSAS	25	22	47	2.0-18	1.0-16	_	0	1-0	0-0		4		0	1-1	0	-	0	7
Oct 27 NOTRE DAME	39	34	73	7.0-32	2.0-16		1	0-0	1-0		3		0	3-3	0		0	30
Nov 03 at Iowa State	56	22	78	1.0-2	0.0-0	_	0	0-0	2-47		5		0	2-2	0	-		20
Opponents	313	265	578	38.5-167	12.0-105		8	5-1	6-74		33		-	14-15	0		0	142
opponente	309	228	537	37.0-143	17.0-96		-	2-45	9-95		19		-	38-40	0	-	-	316
	1 007	220	007			1	•	2 10	, ,0	27	.,		~	00 10	Ū	Ū		010
				Pun	ting					Fiel	d Goa	ls			Ki	ickoff	3	
Date Opponent	no.	yds	avg	long	blkd	tb	fc	50+	i20	md-at		0	_	no.	yds	av		
Sept 1 at UTEP	8	367	45.9	67	0	1	1	3	1	0-3			0		130	65.		
Sep 08 FLORIDA A&M	10	360	36.0	45	0	0	4	0	0	2-2			0		245	61.		
Sep 22 KANSAS STATE	5	185	37.0		0	0	3	0	5	1-1			0		302	60.		
Oct 06 at Texas Tech	4	164	41.0	47	0	0	3	0	0	2-2			0		304	60.		
Oct 13 vs Texas	8	397	49.6	65	0	0	2	3	2	0-0		-	0		257	64.		
Oct 20 KANSAS	7	324	46.3	60	0	0	1	3	3	0-1			0		114	57.		
	1	162	10 0	51	Δ	Δ	2	1	1	2/		16		7	115	62	6 2	0

Opponents

Oct 27 NOTRE DAME Nov 03 at Iowa State

40.8

41.5

42.5

41.2

3-4

2-2

10-15

10-11

59 3678

63.6

61.8

61.9

62.3

#### INDIVIDUAL GAME HIGHS

Rushes	24	Clay, Brennan at Iowa State (Nov 03, 2012)
Yards Rushing	167	Williams, Damie vs Texas (Oct 13, 2012)
TD Rushes	4	Williams, Damie vs FLORIDA A&M (Sep 08, 2012)
	4	Bell, Blake vs Texas (Oct 13, 2012)
Long Rush	95	Williams, Damie vs Texas (Oct 13, 2012)
Pass attempts	51	Jones, Landry vs Notre Dame (Oct 27, 2012)
Pass completions	35	Jones, Landry vs Notre Dame (Oct 27, 2012)
Yards Passing	405	Jones, Landry at Iowa State (Nov 03, 2012)
TD Passes	4	Jones, Landry at Iowa State (Nov 03, 2012)
Long Pass	73	Jones, Landry vs Texas (Oct 13, 2012)
Receptions	15	Saunders, Jalen vs Notre Dame (Oct 27, 2012)
Yards Receiving	181	Saunders, Jalen vs Notre Dame (Oct 27, 2012)
TD Receptions	2	Stills, Kenny at Iowa State (Nov 03, 2012)
Long Reception	73	Millard, Trey vs Texas (Oct 13, 2012)
Field Goals	2	Hunnicutt, Mike vs Kansas State (Sep 22, 2012)
	2	Hunnicutt, Mike at Texas Tech (Oct 06, 2012)
	2	Hunnicutt, Mike vs Texas (Oct 13, 2012)
	2	Hunnicutt, Mike vs Notre Dame (Oct 27, 2012)
Long Field Goal	42	Hunnicutt, Mike at Texas Tech (Oct 06, 2012)
Punts	7	Way, Tress at UTEP (Sept 1, 2012)
Punting Avg	46.4	Way, Tress at UTEP (Sept 1, 2012)
Long Punt	71	Way, Tress at Texas Tech (Oct 06, 2012)
Punts inside 20	5	Way, Tress vs Notre Dame (Oct 27, 2012)
Long Punt Return	90	Brown, Justin vs Kansas (Oct 20, 2012)
Long Kickoff Return	100	Finch, Roy vs Kansas (Oct 20, 2012)
Tackles	14	Jefferson, Tony vs Kansas State (Sep 22, 2012)
Sacks	2.0	McFarland, J. vs FLORIDA A&M (Sep 08, 2012)
Tackles For Loss	2.0	McFarland, J. vs FLORIDA A&M (Sep 08, 2012)
	2.0	Nelson, Corey vs Texas (Oct 13, 2012)
	2.0	Wort, Tom vs Kansas (Oct 20, 2012)
Interceptions	2	Harris, Javon vs Kansas (Oct 20, 2012)

#### TEAM GAME HIGHS

	1	
Rushes	51	vs Texas (Oct 13, 2012)
Yards Rushing	349	vs FLORIDA A&M (Sep 08, 2012)
Yards Per Rush	8.5	vs FLORIDA A&M (Sep 08, 2012)
TD Rushes	8	vs FLORIDA A&M (Sep 08, 2012)
Pass attempts	52	vs Notre Dame (Oct 27, 2012)
Pass completions	36	vs Notre Dame (Oct 27, 2012)
Yards Passing	405	at Iowa State (Nov 03, 2012)
Yards Per Pass	9.5	vs FLORIDA A&M (Sep 08, 2012)
TD Passes	4	at Iowa State (Nov 03, 2012)
Total Plays	90	vs Texas (Oct 13, 2012)
Total Offense	677	vs Texas (Oct 13, 2012)
Yards Per Play	8.9	vs FLORIDA A&M (Sep 08, 2012)
Points	69	vs FLORIDA A&M (Sep 08, 2012)
Sacks By	5	vs FLORIDA A&M (Sep 08, 2012)
First Downs	34	at Iowa State (Nov 03, 2012)
Penalties	8	vs FLORIDA A&M (Sep 08, 2012)
	8	vs Texas (Oct 13, 2012)
Penalty Yards	80	vs FLORIDA A&M (Sep 08, 2012)
Turnovers	3	vs Kansas State (Sep 22, 2012)
Interceptions By	3	at Texas Tech (Oct 06, 2012)
Punts	8	at UTEP (Sept 1, 2012)
Punting Avg	45.2	at Texas Tech (Oct 06, 2012)
Long Punt	71	at Texas Tech (Oct 06, 2012)
Punts inside 20	5	vs Notre Dame (Oct 27, 2012)
Long Punt Return	90	vs Kansas (Oct 20, 2012)

#### OPPONENT INDIVIDUAL GAME HIGHS

Rushes	28	Sims, James, vs Kansas (Oct 20, 2012)
Yards Rushing	177	JEFFERY, Nathan, at UTEP (Sept 1, 2012)
TD Rushes		
ID RUSHES	1	Klein, Collin, vs Kansas State (Sep 22, 2012)
		Hubert, John, vs Kansas State (Sep 22, 2012)
	1	Foster, SaDale, at Texas Tech (Oct 06, 2012)
	1	Williams, Kenny, at Texas Tech (Oct 06, 2012)
	1	Sims, James, vs Kansas (Oct 20, 2012)
	1	GOLSON, vs Notre Dame (Oct 27, 2012)
	1	RIDDICK, vs Notre Dame (Oct 27, 2012)
	1	WOOD, C., vs Notre Dame (Oct 27, 2012)
	1	West, Jarvis, at Iowa State (Nov 03, 2012)
	1	Johnson, S., at Iowa State (Nov 03, 2012)
Long Rush	71	JEFFERY, Nathan, at UTEP (Sept 1, 2012)
Pass attempts	40	Jantz, Steele, at Iowa State (Nov 03, 2012)
Pass completions	22	Doege, Seth, at Texas Tech (Oct 06, 2012)
Yards Passing	203	Doege, Seth, at Texas Tech (Oct 06, 2012)
TD Passes	2	McCoy, Case, vs Texas (Oct 13, 2012)
Long Pass	75	FLEMING, Damien, vs FLORIDA A&M (Sep 08, 2012)
Receptions	5	FELIX, Admasen, vs FLORIDA A&M (Sep 08, 2012)
	5	Moore, Darrin, at Texas Tech (Oct 06, 2012)
	5	Davis, Mike, vs Texas (Oct 13, 2012)
	5	JONES, TJ, vs Notre Dame (Oct 27, 2012)
Yards Receiving	118	HARVEY,Travis, vs FLORIDA A&M (Sep 08, 2012)
TD Receptions	1	HARVEY,Travis, vs FLORIDA A&M (Sep 08, 2012)
	1	Davis, Mike, vs Texas (Oct 13, 2012)
	1	Harris, John, vs Texas (Oct 13, 2012)
Long Reception	75	HARVEY,Travis, vs FLORIDA A&M (Sep 08, 2012)
Field Goals	3	BRINDZA, vs Notre Dame (Oct 27, 2012)
Long Field Goal	51	Arceo, Edwin, at Iowa State (Nov 03, 2012)
Punts	10	HOLDREN,Branden, vs FLORIDA A&M (Sep 08, 2012)
Punting Avg	49.6	King, Alex, vs Texas (Oct 13, 2012)
Long Punt	67	CAMPBELL, Ian, at UTEP (Sept 1, 2012)
Punts inside 20	5	Doerr, Ryan, vs Kansas State (Sep 22, 2012)
Long Punt Return	26	EDWARDS, M., at UTEP (Sept 1, 2012)
Long Kickoff Return	34	Goodwin, Marqui, vs Texas (Oct 13, 2012)
Tackles	17	George, J., at Iowa State (Nov 03, 2012)
Sacks	1.0	ROBERTSON, Roy, at UTEP (Sept 1, 2012)
	1.0	LITTLE, DeAndre, at UTEP (Sept 1, 2012)
	1.0	REED, Germard, at UTEP (Sept 1, 2012)
	1.0	JACKSON,Bobby, vs FLORIDA A&M (Sep 08, 2012)
	1.0	MAYES, Frances, vs FLORIDA A&M (Sep 08, 2012)
	1.0	SCOTT,Padric, vs FLORIDA A&M (Sep 08, 2012)
	1.0	Tuggle, Justin, vs Kansas State (Sep 22, 2012)
	1.0	Boyd, Javonta, vs Kansas State (Sep 22, 2012)
	1.0	Moore, Brandon, vs Texas (Oct 13, 2012)
	1.0	Goodman, Ben, vs Kansas (Oct 20, 2012)
	1.0	TE'O, vs Notre Dame (Oct 27, 2012)
	1.0	SHEMBO, vs Notre Dame (Oct 27, 2012)
Tackles For Loss	3.0	Douglas, Corne., at Texas Tech (Oct 06, 2012)
Interceptions	2	Givens, Durrell, at Iowa State (Nov 03, 2012)

#### OPPONENT TEAM GAME HIGHS

Rushes	58	vs Kansas (Oct 20, 2012)
Yards Rushing	215	vs Notre Dame (Oct 27, 2012)
Yards Per Rush	5.8	at UTEP (Sept 1, 2012)
TD Rushes	3	vs Notre Dame (Oct 27, 2012)
Pass attempts	41	at Texas Tech (Oct 06, 2012)
Pass completions	26	at Texas Tech (Oct 06, 2012)
Yards Passing	271	at Texas Tech (Oct 06, 2012)
Yards Per Pass	7.1	vs Kansas State (Sep 22, 2012)
TD Passes	2	vs Texas (Oct 13, 2012)
Total Plays	86	vs Kansas (Oct 20, 2012)
Total Offense	403	vs Notre Dame (Oct 27, 2012)
Yards Per Play	6.1	vs Notre Dame (Oct 27, 2012)
Points	30	vs Notre Dame (Oct 27, 2012)
Sacks By	3	at UTEP (Sept 1, 2012)
	3	vs FLORIDA A&M (Sep 08, 2012)
First Downs	21	at Texas Tech (Oct 06, 2012)
Penalties	6	at UTEP (Sept 1, 2012)
	6	vs FLORIDA A&M (Sep 08, 2012)
Penalty Yards	50	vs FLORIDA A&M (Sep 08, 2012)
Turnovers	3	at Texas Tech (Oct 06, 2012)
	3	vs Texas (Oct 13, 2012)
	3	vs Kansas (Oct 20, 2012)
Interceptions By	2	at Iowa State (Nov 03, 2012)
Punts	10	vs FLORIDA A&M (Sep 08, 2012)
Punting Avg	49.6	vs Texas (Oct 13, 2012)
Long Punt	67	at UTEP (Sept 1, 2012)
Punts inside 20	5	vs Kansas State (Sep 22, 2012)
Long Punt Return	26	at UTEP (Sept 1, 2012)

# 2012 Oklahoma Football Oklahoma Rushing/Receiving Game-by-Game (as of Nov 03, 2012) All games

RUSHING	No-Yds/TD	UTEP	FAMU	KSU	TTU	UT	KU	ND	ISU
Williams, Damie RB	90-588/7	10-103/1	10-156/4	10-34/0	14-48/0	22-167/1	8-44/1	13-29/0	3-7/0
Clay, Brennan RB	54-372/4	6-26/0	8-62/2	2-15/0	1-2/0	8-59/1	4-47/0	1-4/0	24-157/1
Whaley, Dom RB	39-243/1	11-54/0	10-63/1	9-51/0	2-22/0	6-51/0	DNP	DNP	1-2/0
Millard, Trey FB	20-128/0	2-6/0	2-30/0	11/0	4-19/0	3-45/0	2-10/0	3-11/0	3-8/0
Bell, Blake QB	41-88/9	4-26/0	52/0	22/1	7-17/2	11-31/4	3-8/1	4-6/1	5-4/0
Finch, Roy RB	6-61/1	-	5-50/1	1-11/0	-	-	-	-	-
Stills, Kenny WR	2-22/0	1-9/0	-	-	1-13/0	-	-	-	-
Shepard, S. WR	1-13/0	-	-	-	-	-	-	-	1-13/0
team	327/0	-	DNP	DNP	DNP	-	DNP	119/0	28/0
Jones, Landry QB	1187/0	319/0	110/0	221/0	-	110/0	116/0	216/0	1-5/0

RECEIVING	No-Yds/TD	UTEP	FAMU	KSU	TTU	UT	KU	ND	ISU
Stills, Kenny WR	51-649/6	6-121/1	10-120/1	6-60/0	7-43/1	3-37/0	6-90/1	7-86/0	6-92/2
Brown, Justin WR	35-454/3	4-32/0	2-55/0	6-48/0	3-19/1	5-73/1	4-72/0	4-48/0	7-107/1
Shepard, S. WR	25-344/3	-	3-48/0	7-108/1	4-41/0	2-9/0	3-46/1	1-15/0	5-77/1
Saunders, Jalen WR	24-323/0	DNP	DNP	DNP	DNP	2-54/0	3-34/0	15-181/0	4-54/0
Millard, Trey FB	18-235/2	2-19/0	-	2-1/0	2-26/0	5-119/1	2-36/1	2-8/0	3-26/0
Williams, Damie RB	16-172/0	-	-	2-20/0	6-82/0	1-10/0	2-22/0	5-38/0	-
Metoyer, Trey WR	15-120/1	4-21/0	3-30/1	3-39/0	-	2-14/0	1-4/0	DNP	2-12/0
Neal, Durron WR	4-62/0	-	-	DNP	2-38/0	-	-	DNP	2-24/0
Green, Brannon TE	3-45/1	1-18/1	1-18/0	1-9/0	-	-	-	-	-
Clay, Brennan RB	8-44/0	1-10/0	1-11/0	1-14/0	-	-	1-9/0	212/0	2-12/0
Bester, L. WR	3-29/0	-	1-6/0	-	1-10/0	1-13/0	-	-	-
Whaley, Dom RB	4-14/0	3-1/0	1-13/0	-	-	-	DNP	DNP	-
Musil, Marshall FB	1-12/0	-	1-12/0	DNP	DNP	DNP	DNP	DNP	DNP
Finch, Roy RB	2-6/0	-	-	-	-	1-5/0	-	-	1-1/0

# 2012 Oklahoma Football Oklahoma Passing Game-by-Game (as of Nov 03, 2012) All games

#12 Jones, Landry	Comp	Att	Int	Pct	Yards	TD	Long	Sacked	Effic
UTEP	21	36	0	58.3	222	2	68	3-19	128.47
FLORIDA A&M	19	28	1	67.9	252	2	46	1-10	159.89
Kansas State	28	43	1	65.1	299	1	27	2-20	126.55
Texas Tech	25	40	0	62.5	259	2	38	0-0	133.39
Texas	21	37	1	56.8	321	2	73	1-10	142.06
Kansas	20	29	0	69.0	300	3	44	1-16	190.00
Notre Dame	35	51	1	68.6	356	0	35	2-16	123.34
Iowa State	32	45	2	71.1	405	4	40	0-0	167.16
TOTALS	201	309	6	65.0	2414	16	73	10-91	143.88
#10 Bell, Blake	Comp	Att	Int	Pct	Yards	TD	Long	Sacked	Effic
FLORIDA A&M	4	5	0	80.0	61	0	28	2-14	182.48
Texas	1	2	0	50.0	13	0	13	0-0	104.60
Kansas	2	5	0	40.0	13	0	9	0-0	61.84
Notre Dame	1	1	0	100.0	8	0	8	0-0	167.20
TOTALS	8	13	0	61.5	95	0	28	2-14	122.92

# 2012 Oklahoma Football Oklahoma Total Tackles Game-by-Game (as of Nov 03, 2012) All games

Total Tackles	UA-A	Total	UTEP	FAMU	KSU	TTU	UT	KU	ND	ISU
Jefferson, Tony DB	44-24	68	3-7	0-1	8-6	4-1	5-2	7-4	9-2	8-1
Harris, Javon ĎB	23-17	40	4-4	3-1	7-5	2-0	1-3	2-2	2-0	2-2
Nelson, Corey LB	17-19	36	0-4	2-1	3-1	6-0	2-0	0-4	3-6	1-3
Wort, Tom LB	14-22	36	1-6	3-2	1-3	1-0	2-0	2-5	3-3	1-3
Colvin, Aaron DB	22-12	34	1-5	1-1	5-1	6-0	-	3-1	6-4	-
Hurst, Demontre DB	26-8	34	1-2	3-0	4-1	3-0	1-3	3-1	6-1	5-0
Ndulue, Chuka DE	14-15	29	2-5	1-1	1-3	4-0	1-0	3-3	1-1	1-2
Washington	14-15	29	2-4	0-3	1-1	5-0	0-1	2-3	1-2	3-1
Lynn, Gabe LB	17-5	22	1-2	1-0	3-0	2-1	2-1	1-0	2-1	5-0
Franklin, Aaron LB	14-5	19	-	5-1	1-1	3-1	1-1	4-1	-	-
McFarland, J. DT	8-10	18	0-3	2-1	2-3	-	2-1	1-2	-	1-0
Wilson, Julian DB	12-6	18	1-1	0-1	0-2	5-1	2-0	2-1	-	2-0
King, David DE	7-10	17	1-3	1-0	2-2	-	1-0	0-3	1-2	1-0
Shannon, Frank LB	11-5	16	-	1-2	DNP	5-1	1-0	2-2	-	2-0
Walker, Casey DT	5-10	15	DNP	DNP	0-2	1-0	1-1	3-3	0-4	-
Bird, Jaydan LB	6-9	15	0-3	2-1	-	-	1-2	2-3	1-0	-
Harris, Lamar DB	9-3	12	1-0	1-1	-	1-0	2-0	3-2	1-0	-
Phillips, J.	6-5	11	-	3-0	-	-	-	2-2	DNP	1-3
Favors, Rashod DE	4-6	10	0-4	0-1	-	-	1-0	3-1	DNP	DNP
Paulsen, Jesse LB	8-2	10	-	3-0	-	1-0	2-1	0-1	1-0	1-0
Striker, Eric LB	3-3	6	-	-	-	-	-	3-3	-	-
Anderson, M.	5-0	5	-	3-0	DNP	1-0	1-0	DNP	DNP	DNP
Lindley, P.L. LB	3-1	4	DNP	-	DNP	2-0	-	1-1	-	DNP
Onuoha, Mike DE	1-3	4	DNP	0-1	DNP	-	1-0	0-2	DNP	DNP
Millard, Trey	1-3	4	0-2	1-1	-	-	-	-	-	-
McGee, Stacy DT	1-2	3	DNP	DNP	DNP	DNP	DNP	DNP	0-1	1-1
Ibiloye, Joseph LB	0-3	3	0-1	-	-	0-1	-	0-1	-	-
Stills, Kenny	2-0	2	-	1-0	1-0	-	-	-	-	-
Hunnicutt, Mike	2-0	2	1-0	-	-	-	1-0	-	-	-
Tapper, Charles DE	0-2	2	-	-	DNP	-	-	0-2	DNP	DNP
Simon, Gary DB	2-0	2	DNP	1-0	DNP	1-0	-	DNP	DNP	DNP
Bester, L.	1-1	2	-	-	-	-	1-0	-	0-1	-
O'Hara,Patrick	1-1	2	-	-	0-1	-	DNP	DNP	DNP	1-0
Williams, Damon DT	1-1	2	DNP	DNP	DNP	DNP	DNP	1-1	DNP	DNP
Everett, Kass DB	2-0	2	1-0	-	DNP	-	-	1-0	DNP	
Way, Tress P	1-0	1	1-0	-	-	-	-	-	-	-
Finch, Roy	1-0	1	-	-	-	1-0	-	-		-
Saunders, Jalen	1-0	1	DNP	DNP	DNP	DNP	-	-	-	1-0

# 2012 Oklahoma Football Oklahoma Sacks Game-by-Game (as of Nov 03, 2012) All games

SACKS	UA-A	Total	UTEP	FAMU	KSU	TTU	UT	KU	ND	ISU
Ndulue, Chuka DE	3-1	3.5	0.5-2	1.0-1	-	-	-	1.0-2	-	1.0-3
McFarland, J. DT	3-0	3.0	-	2.0-9	-	-	-	-	-	1.0-14
King, David DE	2-0	2.0	1.0-0	-	-	-	1.0-5	-	-	-
Favors, Rashod DE	1-1	1.5	0.5-3	-	-	-	-	1.0-8	DNP	DNP
Shannon, Frank LB	1-0	1.0	-	-	DNP	1.0-10	-	-	-	-
Anderson, M.	1-0	1.0	-	1.0-4	DNP	-	-	DNP	DNP	DNP
Franklin, Aaron LB	1-0	1.0	-	1.0-8	-	-	-	-	-	-
Wort, Tom LB	1-0	1.0	-	-	-	-	-	1.0-11	-	-
Hurst, Demontre DB	1-0	1.0	-	-	-	-	-	-	1.0-2	-
McGee, Stacy DT	1-0	1.0	DNP	DNP	DNP	DNP	DNP	DNP	-	1.0-6
Nelson, Corey LB	1-0	1.0	-	-	-	1.0-8	-	-	-	-

# 2012 Oklahoma Football Oklahoma Tackle For Loss Game-by-Game (as of Nov 03, 2012) All games

TACKLES FOR LOSS	UA-A	Total	UTEP	FAMU	KSU	TTU	UT	KU	ND	ISU
McFarland, J. DT	5-0	5.0	-	2.0-9	1.0-1	-	-	1.0-3	-	1.0-14
Ndulue, Chuka DE	4-1	4.5	0.5-2	1.0-1	-	1.0-1	-	1.0-2	-	1.0-3
Nelson, Corey LB	3-1	3.5	-	-	0.5-1	1.0-8	2.0-4	-	-	-
Wort, Tom LB	3-1	3.5	1.0-5	0.5-1	-	-	-	2.0-13	-	-
Shannon, Frank LB	2-0	2.0	-	-	DNP	1.0-10	-	-	-	1.0-1
Anderson, M.	2-0	2.0	-	1.0-4	DNP	-	1.0-1	DNP	DNP	DNP
Jefferson, Tony DB	1-2	2.0	-	-	0.5-0	-	1.5-3	-	-	-
Lynn, Gabe LB	1-1	1.5	1.5-2	-	-	-	-	-	-	-
Favors, Rashod DE	1-1	1.5	0.5-3	-	-	-	-	1.0-8	DNP	DNP
Walker, Casey DT	1-1	1.5	DNP	DNP	-	-	1.0-4	-	0.5-1	-
Washington	1-1	1.5	-	0.5-0	-	1.0-6	-	-	-	-
King, David DE	1-1	1.5	0.5-1	-	-	-	1.0-5	-	-	-
McGee, Stacy DT	1-0	1.0	DNP	DNP	DNP	DNP	DNP	DNP	-	1.0-6
Hurst, Demontre DB	1-0	1.0	-	-	-	-	-	-	1.0-2	-
Wilson, Julian DB	1-0	1.0	-	-	-	1.0-2	-	-	-	-
Harris, Javon DB	1-0	1.0	1.0-4	-	-	-	-	-	-	-
Franklin, Aaron LB	1-0	1.0	-	1.0-8	-	-	-	-	-	-
Everett, Kass DB	1-0	1.0	-	-	DNP	-	-	1.0-2	DNP	-
Colvin, Aaron DB	0-1	0.5	-	-	-	-	-	-	0.5-1	-
Bird, Jaydan LB	0-1	0.5	-	-	-	-	0.5-1	-	-	-

# 2012 Oklahoma Football Oklahoma Return Stats Game-by-Game (as of Nov 03, 2012) All games

PUNT RETURNS	No-Yds	UTEP	FAMU	KSU	TTU	UT	KU	ND	ISU
Brown, Justin	17-303	3-30	3-102	-	13	5-67	4-108	-	11
Saunders, Jalen	1-0	DNP	DNP	DNP	DNP	-	1-0	-	-
KICK RETURNS	No-Yds	UTEP	FAMU	KSU	TTU	UT	KU	ND	ISU
Clay, Brennan	12-321	-	-	2-69	1-13	3-96	-	4-89	2-54
Finch, Roy	6-214	-	3-87	-	1-15	-	2-112	-	-
Millard, Trey	1-13	-	-	1-13	-	-	-	-	-
INT. RETURNS	No-Yds	UTEP	FAMU	KSU	TTU	UT	KU	ND	ISU
Harris, Javon	4-62	-	1-1	-	1-46	-	2-15	-	-
Colvin, Aaron	2-6	-	-	-	1-6	1-0	-	-	-
Jefferson, Tony	2-14	-	-	-	-	1-14	-		1-0
McFarland, J.	1-13	-	-	-	1-13	-	-	-	-
FUMBLE RETURNS	No-Yds	UTEP	FAMU	KSU	TTU	UT	KU	ND	ISU

TOMBLE REPORTO	110 100	0121	174400	1.00	110	01	1.0	110	
Walker, Casey	1-45	DNP	DNP	-	-	-	1-45	-	

# 2012 Oklahoma Football Oklahoma Games Played (as of Nov 05, 2012) All games

##	PLAYER	GP-GS	UTEP	FAMU	KSU	TTU	UT	KU	ND	ISU
15	Allen, Drew	2/-		XXX				XXX		
77	Anderson, M.	4/-	XXX	XXX		XXX	XXX			
10	Bell, Blake	8/-	XXX	XXX	XXX	XXX	XXX	XXX	XXX	XXX
1B	Bester, L.	8/-	XXX	XXX	XXX	XXX	XXX	XXX	XXX	XXX
44	Bird, Jaydan	8/-	XXX	XXX	XXX	XXX	XXX	XXX	XXX	XXX
87	Bradley, D.	1/-		XXX						
19	Brown, Justin	8/8	START	START	START	START	START	START	START	START
2E	Carter, Seth	1/-		XXX						
8D	Caudill, Don	1/-		XXX						
24	Clay, Brennan	8/1	XXX	XXX	XXX	XXX	XXX	XXX	XXX	START
14	Colvin, Aaron	8/8	START	START	START	START	START	START	START	START
56	Darlington, Ty	5/-		XXX		XXX	XXX	XXX		XXX
23	Everett, Kass	6/-	XXX	XXX		XXX	XXX	XXX		XXX
72	Farniok, Derek	6/-		XXX		XXX	XXX	XXX	XXX	XXX
1F	Favors, Rashod	7/-	XXX	XXX	XXX	XXX	XXX	XXX		XXX
22	Finch, Roy	8/-	XXX	XXX	XXX	XXX	XXX	XXX	XXX	XXX
25	Franklin, Aaron	8/-	XXX	XXX	XXX	XXX	XXX	XXX	XXX	XXX
31	Franklin, Dan	8/-	XXX	XXX	XXX	XXX	XXX	XXX	XXX	XXX
45	Gastelum, Caleb	4/-	XXX	XXX					XXX	XXX
82	Green, Brannon	8/-	XXX	XXX	XXX	XXX	XXX	XXX	XXX	XXX
85	Grissom, Geneo	7/-		XXX	XXX	XXX	XXX	XXX	XXX	XXX
30	Harris, Javon	8/8	START	START	START	START	START	START	START	START
1H	Harris, Lamar	8/-	XXX	XXX	XXX	XXX	XXX	XXX	XXX	XXX
39	Hodgson, Nick	1/-						XXX		7////
52	Hughes, JP	2/-		XXX			XXX			
59	Hughes, Nathan	3/-		XXX			XXX		XXX	
18	Hunnicutt, Mike	8/-	XXX	XXX	XXX	XXX	XXX	XXX	XXX	 XXX
6	Hurst, Demontre	8/8	START	START	START	START	START	START	START	START
5	Ibiloye, Joseph	8/1	START	XXX	XXX	XXX	XXX	XXX	XXX	XXX
64	Ikard, Gabe	8/8	START	START	START	START	START	START	START	START
68	Irwin, Bronson	8/8	START	START	START	START	START	START	START	START
		8/8	START	START	START	START	START	START	START	START
1	Jefferson, Tony	8/7	START	START		START	START			
69 12	Johnson, Lane	8/8	START	START	START START	START	START	START START	START START	XXX
12	Jones, Landry									START
54	Kasitati, Nila King Dovid	4/-	XXX	XXX	XXX START	XXX	 CTADT		CTADT	CTADT
90	King, David	8/8 5/-	START	START		START	START	START	START	START
40	Lindley, P.L.			XXX		XXX	XXX	XXX	XXX	 СТАРТ
9	Lynn, Gabe	8/7	XXX	START	START	START	START	START	START	START
97	McFarland, J.	8/8	START	START	START	START	START	START	START	START
92	McGee, Stacy	2/-							XXX	XXX
88	McNamara, T.	2/1	XXX	START						
17	Metoyer, Trey	7/4	START	START	START	START	XXX	XXX		XXX
33	Millard, Trey	8/4	START	XXX	XXX	START	START	XXX	XXX	START
32	Musil, Marshall	2/-	XXX	XXX						
98	Ndulue, Chuka	8/6	START	START	START	START	START	XXX	XXX	START
13	Neal, Durron Nelson, Corey	6/- 8/7	XXX START	XXX		XXX	XXX	XXX		XXX
7		0/7	CTADT	START	START	XXX	START	START	START	START

# 2012 Oklahoma Football Oklahoma Games Played (as of Nov 05, 2012) All games

##	PLAYER	GP-GS	UTEP	FAMU	KSU	TTU	UT	KU	ND	ISU
43	O'Hara,Patrick	5/-	XXX	XXX	XXX	XXX				XXX
84	Onuoha, Mike	4/-		XXX		XXX	XXX	XXX		
42	Paulsen, Jesse	8/-	XXX							
94	Peterson, T.	1/-						XXX		
80	Phillips, J.	7/-	XXX	XXX	XXX	XXX	XXX	XXX		XXX
76	Reed, Jake	1/-						XXX		
48	Ripkowski, A.	7/1	XXX	XXX	XXX	XXX	START	XXX		XXX
1A	Saunders, Jalen	4/3					XXX	START	START	START
20	Shannon, Frank	7/-	XXX	XXX		XXX	XXX	XXX	XXX	XXX
74	Shead, Adam	8/8	START							
3	Shepard, S.	8/3	XXX	XXX	START	XXX	XXX	START	START	XXX
27	Simon, Gary	3/-		XXX		XXX	XXX			
4	Stills, Kenny	8/8	START							
41	Striker, Eric	8/-	XXX							
91	Tapper, Charles	5/-	XXX	XXX		XXX	XXX	XXX		
71	Thompson, Tyrus	8/1	XXX	START						
53	Walker, Casey	6/5			START	XXX	START	START	START	START
11	Washington	8/5	START	START	XXX	START	XXX	START	START	XXX
36	Way, Tress	8/-	XXX							
8	Whaley, Dom	6/3	START	START	START	XXX	XXX			XXX
2W	Williams, Damie	8/4	XXX	XXX	XXX	START	START	START	START	XXX
95	Williams, Damon	1/-						XXX		
79	Williams, Daryl	8/8	START							
2	Wilson, Julian	8/1	XXX	XXX	XXX	START	XXX	XXX	XXX	XXX
50	Woods, Austin	8/-	XXX							
21	Wort, Tom	8/8	START							

# 2012 Oklahoma Football Oklahoma By-Quarter Statistics (as of Nov 03, 2012) All games

#### 3rd-Down Conversions

Date	Opponent		Score	Overa	all	1st Q	!tr	2nd (	Qtr	3rd C	2tr	4th C	Ωtr	Overtin	ne
Sept 1, 2012	at UTEP	W	24-7	5-16	31.2	1-4	25.0	1-4	25.0	0-4	0.0	3-4	75.0		
Sep 08, 2012	FLORIDA A&M	W	69-13	7-10	70.0	0-2	0.0	4-5	80.0	1-1	100.0	2-2	100.0		
Sep 22, 2012	KANSAS STATE	L	19-24	4-10	40.0	1-3	33.3	1-3	33.3	0-1	0.0	2-3	66.7		
Oct 06, 2012	at Texas Tech	W	41-20	8-14	57.1	3-4	75.0	2-3	66.7	2-3	66.7	1-4	25.0		
Oct 13, 2012	vs Texas	W	63-21	11-18	61.1	2-4	50.0	5-6	83.3	2-5	40.0	2-3	66.7		
Oct 20, 2012	KANSAS	W	52-7	5-10	50.0	0-1	0.0	4-4	100.0	1-3	33.3	0-2	0.0		
Oct 27, 2012	NOTRE DAME	L	13-30	4-14	28.6	2-6	33.3	0-2	0.0	0-1	0.0	2-5	40.0		
Nov 03, 2012	at Iowa State	W	35-20	9-14	64.3	3-5	60.0	2-2	100.0	3-4	75.0	1-3	33.3		
	Oklahoma			53-106	50.0	12-29	41.4	19-29	65.5	9-22	40.9	13-26	50.0	0-0	0.0
	Opponents			50-127	39.4	8-29	27.6	12-33	36.4	8-27	29.6	22-38	57.9	0-0	0.0

#### 4th-Down Conversions

Date	Opponent		Score	Over	all	1st C	2tr	2nd Q	tr	3rd (	2tr	4th Q	tr	Overtir	ne
Sept 1, 2012	at UTEP	W	24-7	1-1	100.0	0-0	0.0	0-0	0.0	1-1	100.0	0-0	0.0		
Sep 08, 2012	FLORIDA A&M	W	69-13	0-0	0.0	0-0	0.0	0-0	0.0	0-0	0.0	0-0	0.0		
Sep 22, 2012	KANSAS STATE	L	19-24	0-0	0.0	0-0	0.0	0-0	0.0	0-0	0.0	0-0	0.0		
Oct 06, 2012	at Texas Tech	W	41-20	0-0	0.0	0-0	0.0	0-0	0.0	0-0	0.0	0-0	0.0		
Oct 13, 2012	vs Texas	W	63-21	1-1	100.0	1-1	100.0	0-0	0.0	0-0	0.0	0-0	0.0		
Oct 20, 2012	KANSAS	W	52-7	0-0	0.0	0-0	0.0	0-0	0.0	0-0	0.0	0-0	0.0		
Oct 27, 2012	NOTRE DAME	L	13-30	1-2	50.0	0-0	0.0	0-0	0.0	0-0	0.0	1-2	50.0		
Nov 03, 2012	at Iowa State	W	35-20	1-2	50.0	0-1	0.0	0-0	0.0	1-1	100.0	0-0	0.0		
	Oklahoma			4-6	66.7	1-2	50.0	0-0	0.0	2-2	100.0	1-2	50.0	0-0	0.0
	Opponents			2-6	33.3	0-0	0.0	0-1	0.0	1-2	50.0	1-3	33.3	0-0	0.0
	Орронсніз			2-0	55.5	0-0	0.0	0-1	0.0	1-2	30.0	1-5	55.5	0-0	0.0

#### Time of Possession

Date	Opponent		Score	Overall	1st Qtr	2nd Qtr	3rd Qtr	4th Qtr	Overtime
Sept 1, 2012	at UTEP	W	24-7	31:37	6:36	6:56	8:49	9:16	
Sep 08, 2012	FLORIDA A&M	W	69-13	28:37	4:46	7:42	7:46	8:23	
Sep 22, 2012	KANSAS STATE	L	19-24	25:13	7:32	5:44	7:22	4:35	
Oct 06, 2012	at Texas Tech	W	41-20	29:38	5:07	7:52	9:07	7:32	
Oct 13, 2012	vs Texas	W	63-21	37:02	10:22	10:44	9:28	6:28	
Oct 20, 2012	KANSAS	W	52-7	19:49	4:34	6:20	5:54	3:01	
Oct 27, 2012	NOTRE DAME	L	13-30	27:32	10:06	7:23	3:25	6:38	
Nov 03, 2012	at Iowa State	W	35-20	36:11	9:11	8:32	10:54	7:34	
	Oklahoma		Total	235:39	58:14	61:13	62:45	53:27	0:00
			Avg.	29:27	7:16	7:39	7:50	6:40	0:00
	Opponents		Total	244:21	61:46	58:47	57:15	66:33	0:00
			Avg.	30:32	7:43	7:20	7:09	8:19	0:00

#### 2012 Oklahoma Football Oklahoma Red-Zone Results (as of Nov 03, 2012) All games

#### Oklahoma Inside Opponent Red-Zone

				Times	Times	Total		Rush	Pass	FGs		Failed	to sco	re inside	RZ	
Date	Opponent		Score	In RZ	Scored	Pts	TDs	TDs	TDs	Made	FGA	Down	Int	Fumb	Half	Game
Sept 1, 2012	at UTEP	W	24-7	1	1	7	1	0	1	0	0	0	0	0	0	0
Sep 08, 2012	FLORIDA A&M	W	69-13	9	9	62	9	7	2	0	0	0	0	0	0	0
Sep 22, 2012	KANSAS STATE	L	19-24	5	4	19	2	1	1	2	0	0	0	1	0	0
Oct 06, 2012	at Texas Tech	W	41-20	6	6	34	4	2	2	2	0	0	0	0	0	0
Oct 13, 2012	vs Texas	W	63-21	8	8	47	6	5	1	2	0	0	0	0	0	0
Oct 20, 2012	KANSAS	W	52-7	4	4	24	3	2	1	1	0	0	0	0	0	0
Oct 27, 2012	NOTRE DAME	L	13-30	4	3	13	1	1	0	2	0	0	0	0	1	0
Nov 03, 2012	at Iowa State	W	35-20	4	3	21	3	1	2	0	0	1	0	0	0	0
	Totals			41	38	227	29	19	10	9	0	1	0	1	1	0
			•													

38 of 41 (92.7%)

#### Opponents Inside Oklahoma Red-Zone

				Times	Times	Total		Rush	Pass	FGs		Failed	to sco	re inside	e RZ	
Date	Opponent		Score	In RZ	Scored	Pts	TDs	TDs	TDs	Made	FGA	Down	Int	Fumb	Half	Game
Sept 1, 2012	at UTEP	W	24-7	1	0	0	0	0	0	0	1	0	0	0	0	0
Sep 08, 2012	FLORIDA A&M	W	69-13	0	0	0	0	0	0	0	0	0	0	0	0	0
Sep 22, 2012	KANSAS STATE	L	19-24	3	3	17	2	2	0	1	0	0	0	0	0	0
Oct 06, 2012	at Texas Tech	W	41-20	3	3	17	2	2	0	1	0	0	0	0	0	0
Oct 13, 2012	vs Texas	W	63-21	1	1	6	1	0	1	0	0	0	0	0	0	0
Oct 20, 2012	KANSAS	W	52-7	3	1	7	1	1	0	0	1	0	0	1	0	0
Oct 27, 2012	NOTRE DAME	L	13-30	4	3	17	2	2	0	1	1	0	0	0	0	0
Nov 03, 2012	at Iowa State	W	35-20	3	3	17	2	2	0	1	0	0	0	0	0	0
	Totals			18	14	81	10	9	1	4	3	0	0	1	0	0
	14 of 18 (77.8%)		•													

#### Oklahoma (6 - 2 - 0)

Thru: 11/03/2012 - Week 10

#### 2012 SCHEDULE AND RESULTS 6-2 W-1

# TEAM RANKINGS 120 teams ranked in Football Bowl Subdivision 10 teams ranked in the Big 12 Conference

Big 12 Conference Record: 4-1										
Sat 09/01/2012	@ UTEP *	24 - 7	W							
Sat 09/08/2012	FLORIDA A&M	69 - 13	W							
Sat 09/22/2012	KANSAS ST.	19 - 24	L							
Sat 10/06/2012	@ Texas Tech	41 - 20	W							
Sat 10/13/2012	TEXAS ^	63 - 21	W							
Sat 10/20/2012	KANSAS	52 - 7	W							
Sat 10/27/2012	NOTRE DAME	13 - 30	L							
Sat 11/03/2012	@ Iowa St.	35 - 20	W							
Sat 11/10/2012	BAYLOR									
Sat 11/17/2012	@ West Virginia									
Sat 11/24/2012	OKLAHOMA ST.									
Sat 12/01/2012	@ TCU									
HOME GAME I	N CAPS * Night Ga	me ^ N	eutral Site							

OT Overtime Game

Category	National Rank	Actual	National Leader	Actual	Conf Rank	Big 12 Conference Leader	Actua
Rushing Offense	49	175.13	Army	375.44	6	Kansas St.	224.5
Passing Offense	16	313.63	Baylor	392.13	5	Baylor	392.1
Total Offense	14	488.75	Baylor	581.50	4	Baylor	581.5
Scoring Offense	15	39.50	Oregon	54.33	6	Kansas St.	44.33
Rushing Defense	43	142.88	Stanford	57.78	7	TCU	96.56
Pass Efficiency Defense	4	94.40	Florida	87.43	1	Oklahoma	94.40
Total Defense	17	312.88	Florida St.	227.11	1	Oklahoma	312.8
Scoring Defense	17	17.75	Alabama	9.11	1	Oklahoma	17.75
Net Punting	55	37.26	Louisiana Tech	44.32	7	Oklahoma St.	41.56
Punt Returns	4	16.83	Boston College	25.00	2	Kansas St.	24.90
Kickoff Returns	5	28.84	Utah	35.33	2	Kansas St.	30.04
Turnover Margin	56	.00	Kansas St.	2.22	6	Kansas St.	2.22
Pass Defense	12	170.00	Michigan	145.44	1	Oklahoma	170.0
Passing Efficiency	39	143.02	Alabama	175.85	8	Kansas St.	171.7
Sacks	58	2.00	Stanford	4.33	5	West Virginia	2.38
Tackles For Loss	102	4.63	Stanford	9.22	9	Texas	7.67
Sacks Allowed	44	1.50	Air Force	.00	5	Oklahoma St.	.50

# PLAYER RANKINGS Player must have played in 75% of team's games Summary of the top 100 national leaders and top 25 conference leaders 15 categories ranked

Category	Player	National Rank	Actual	National Leader	Actual	Conf Rank	Big 12 Conference Leader	Actual
Rushing	Damien Williams	T-77	73.50	Jefferson (Nevada)	149.00	5	Randle (Oklahoma St.)	116.75
	Brennan Clay		46.50			14		
	Dominique Whaley		40.50	(R)		20	Conference Leader           Randle (Oklahoma St.)           Randle (Oklahoma St.)           Klein (Kansas St.)           Florence (Baylor)           Austin (West Virginia)           Williams (Baylor)           Verrett (TCU)           Brown (Oklahoma)           Lockett (Kansas St.)           Sharp (Oklahoma St.)           Okafor (Texas)	
Passing Efficiency (Min. 15 Att./Game)	Landry Jones	38	143.88	Klein (Kansas St.)	174.39	7	Klein (Kansas St.)	174.39
Total Offense	Landry Jones	23	290.88	Florence (Baylor)	412.25	4	Florence (Baylor)	412.25
	Damien Williams		73.50			14		
	Brennan Clay		46.50			23		
Receptions Per Game	Kenny Stills	28	6.38	Austin (West Virginia)	10.62	5	Austin (West Virginia)	10.62
	Justin Brown		4.38			12		
	Sterling Shepard		3.12			22		
Receiving Yards Per Game	Kenny Stills	35	81.12	Williams (Baylor)	167.50	6	Williams (Baylor)	167.50
	Justin Brown		56.75			17		
	Sterling Shepard		43.00			22		
Interceptions	Javon Harris	T-7	.50	Poyer (Oregon St.)	.71	2	Verrett (TCU)	.56
	Tony Jefferson	T-83	.25			T-12		
	Aaron Colvin	T-83	.25			T-12		
Punting (Min. 3.6 Punts/Game)	Tress Way	T-29	42.45	Allen (Louisiana Tech)	48.79	3	Perry (TCU)	45.89
Punt Returns (Min. 1.2 Ret./Game)	Justin Brown	3	17.82	Bernard (North Carolina)	20.75	1	Brown (Oklahoma)	17.82
Kickoff Returns (Min. 1.2 Ret./Game)	Brennan Clay	25	26.75	Archer (Kent St.)	42.08	3	Lockett (Kansas St.)	34.50
Field Goals	Mike Hunnicutt	T-40	1.25	Sharp (Oklahoma St.)	2.25	T-5	Sharp (Oklahoma St.)	2.25
Scoring	Mike Hunnicutt	41	8.50	Barner (Oregon)	13.33	10	Sharp (Oklahoma St.)	11.75
	Blake Bell		6.75			T-15		
	Damien Williams		5.25			19		
	Kenny Stills		4.50			T-21		
All-Purpose Runners	Damien Williams		95.00	Lee (Southern California)	223.00	8	Austin (West Virginia)	201.88
	Justin Brown		94.62			9		
	Brennan Clay		92.12			10		
	Kenny Stills		83.88			17		
Sacks	Chuka Ndulue		.44	Smith (Western Ky.)	1.44	8	Okafor (Texas)	.89
	Jamarkus McFarland		.38			T-9		
	Rashod Favors		.25			T-18		
Tackles	Tony Jefferson	63	8.50	Molls (Toledo)	12.89	6	Knott (Iowa St.)	9.88
Tackles For Loss	Jamarkus McFarland		.63	Jones (Georgia)	2.14	T-18	Francis (West Virginia)	1.75

T=tied at this ranking