# OKLAHOMA

### **Oklahoma Football Media Contacts**

Pete Moris, Assistant Athletics Director - Communications
0: (405) 325-0096 | E: pmoris@ou.edu
Karl Anderson, Assistant Director
0: (405) 325-8571 | E: karl.anderson@ou.edu

0: (405) 325-8571 | E: karl.anderson@ou.edu **Jordan Christiansen, Graduate Assistant** 0: (405) 325-8413 | E: jordanc@ou.edu

# 153 FIRST-TEAM ALL-AMERICANS | 454 FIRST-TEAM ALL-CONFERENCE SELECTIONS | 5 HEISMAN WINNERS | 64 NATIONAL AWARD RECIPIENTS

### 2012 Oklahoma Schedule

ZUIZ UKI	anoma Scheau	IC			
Date	Opponent	Tim	e/Result	TV	
9/1/12	at UTEP	W	24-7	FSN	
9/8/12	FLORIDA A&M	W	69-13	PPV	
9/22/12	#15 KANSAS ST.	L	24-19	FOX	
10/6/12	at Texas Tech	W	41-20	ABC	
10/13/12	vs. #15 Texas*	W	63-21	ABC	
10/20/12	KANSAS	W	52-7	FSN	
10/27/12	<b>#5 NOTRE DAME</b>	L	30-13	ABC	
11/3/12	at Iowa State	W	35-20	ABC	
11/10/12	BAYLOR	W	42-34	FSN	
11/17/12	at West Virginia		6 PM	FOX	
11/24/12	OKLAHOMA ST.	2:3	30 P.M.	TBA	
12/1/12	at TCU		TBA	TBA	

\* - Cotton Bowl (Dallas, Texas)
All times Central, home games in all caps

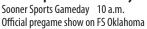
# **FOLLOW THE GAME**

# Television (FOX)



Craig Bolerjack	play-by-play
Joel Klatt	analyst
Petros Papadakis	sideline

# Sooner Sports TV - Saturdays





Sooner Sports Overtime After game Official postgame show on FS Oklahoma

### Radio (Sooner Network)

Flagship: KOKC AM-1520
Sirius/XM - 128/197 (WVU radio)
Internet: SoonerSports.com (subscription)
Toby Rowland play-by-play
Merv Johnson analyst
Chris Planksideline
Dusty Dvoracek/Teddy Lehman sideline analysts
pre/postgame hosts

# **National Radio (Sports USA)**

		,
John Ahlers.	 	. play-by-play
Gary Rarnett		analyst

# **Twitter**

@SoonerSportscom @OU\_Football @SoonerSportsTV @OUontheAir



# **STAT OF THE WEEK**

23-0

OU has won 23 consecutive games when holding foes to 21 points or less dating back to a 65-10 win vs. Texas A&M (11/14/09). WVU has lost four of its last five games when being held to 21 points or less.



Support provided to OU Athletics Communications by STATS, LLC.



No. 13 Oklahoma (7-2, 5-1 Big 12) **SOONERS** 

# The Game At A Glance



# Oklahoma, West Virginia Tangle For First Time in Big 12 Play

- Oklahoma is coming off a 42-34 victory vs. Baylor (11/10), while West Virginia suffered a 55-34 loss at Oklahoma State (11/10). The Sooners have won five straight Big 12 games, while WVU has lost four consecutive conference contests.
- OU's win vs. Baylor was the 146th of Bob Stoops' career, passing Bud Wilkinson for second on the OU victory list behind Barry Switzer (157). Along with Bennie Owen (122), OU is the only school to have four coaches with 100+ wins.
- The Sooners are making their initial trek to Morgantown for the first regular season meeting between the two squads since 1982. The Mountaineers claimed a 48-28 win in the Fiesta Bowl (1/2/08) in their last contest against OU.
- OU's two losses this year have come against a pair of squads ranked in the top three in the BCS standings and the AP
  Poll who own a combined 20-0 record BCS No. 1 (AP No. 2) Kansas State (10-0) and BCS/AP No. 3 Notre Dame (10-0).
- The Sooners are currently No. 13 in the AP Poll, No. 12 in the USA Today Coaches' Poll and No. 12 in the BCS.

# Key Stats on the Oklahoma-West Virginia Match-Up

- OU leads the Big 12 and ranks eighth in the nation in pass defense (170.2 ypg) and holds the No. 24 scoring defense (19.6) in the country. WVU ranks fifth in the nation in passing (347.6 ypg) and 11th in scoring offense (40.0 ppg).
- OU also leads the Big 12 in pass defense efficiency (92.7) and opp. first downs (17.3 per game).
- OU ranks 13th in the nation in scoring offense (39.8 ppg), while West Virginia ranks 117th in scoring defense (41.4).
- OU leads the Big 12 and is fifth in the NCAA in Red Zone scoring efficiency at 93.3% (42 of 45) while WVU is tied for 85th in the nation in Red Zone defensive efficiency at 84.8% (39 of 46).
- OU is the only Big 12 team that hasn't permitted a 300-yard QB in 2012. WVU QB Geno Smith enters this week's game ranked third in the nation in passing (337.9 ypg). Last week, Baylor entered its contest vs. OU leading the nation in passing (392.1 ypg) and was held to a season-low 172 passing yards by the Sooners.
- Oklahoma ranks in the FBS top eight in both kickoff return avg. (5th 28.6) and punt return avg. (8th 15.4).
- Oklahoma has averaged 46.6 ppg in its seven wins and has won 37 of its last 39 games when scoring 30 points or more. WVU has allowed an average of 51.0 ppg in its first six Big 12 contests in 2012.
- The Sooners have won 30 of their last 32 contests when holding opponents to 30 points or less.
- No player has caught more than six passes in a single contest vs. the OU defense this season. Mountaineers WR Tavon Austin (10.7) leads the NCAA in receptions per game, while WR Stedman Bailey (8.3 per game) ranks fifth.

# Oklahoma Seeks to Extend Five-Game Big 12 Winning Streak

- OU is seeking to win six straight Big 12 games in the same season since posting a seven-game streak in 2008.
- OU has outscored its last five conference opponents by a 233-102 margin (46.6 19.2 ppg).
- Oklahoma has outgained its last five Big 12 foes in total yardage by an average of 503.2 to 334.4 ypg.
- The Sooners have averaged 197.2 rushing ypg over their last five Big 12 games and have accumulated 24 rushing TDs on the season. WVU has permitted 164.7 rushing ypg and 16 rushing TDs in conference play.
- QB Landry Jones is 151-230 for 1,861 yards with 14 TDs and five INTs (149.4 rating) in Big 12 play in 2012.
- Oklahoma is 29-2 (.935) when Jones throws two or more TDs, including all seven of OU's wins in 2012.
- OU has won 31 straight games when leading at half, including a 6-0 mark in 2012. The Sooners have outscored their
  opponents by a 194-75 margin in the first half this season.
- OU is 30-0 in games under Stoops when producing a 100-yard rusher and a 100-yard receiver.
- Oklahoma is sixth in the nation in third-down offense at 52.1% (62-119) and will face a WVU defense that ranks 102nd in the FBS in third-down defense at 46.5% (60-129).

# **QUICK FACTS**

	Oklahoma	West Virginia
Location	Norman, OK	Morgantown, WV
Founded	1890	1867
Enrollment	30,754	29,617
Nickname	Sooners	Mountaineers
Colors	Crimson, Cream	Gold, Blue
Conference	Big 12	Big 12
Stadium Capacity	82,112	60,000
All-time Record	828-309-53	706-461-45
Bowls (Record)	45 (27-17-1)	31 (14-17)
Lettermen Ret/Lost	46/19	38/18
2011 Record	10-3	10-3
2011 Conf. Record	6-3	5-2
2011 Conf. Finish	T-3rd	T-1st (Big East)
2011 Final AP Rankii	na 16th	17th

# TEAM COMPARISON (GAMES THROUGH 11/10)

	OU	WVU
Scoring Offense Per Game	39.8	40.0
Scoring Defense Per Game	19.6	41.4
First Downs Per Game	25.6	25.2
Rushing Yards Per Game	176.0	132.7
Rushing Defense Per Game	155.0	134.6
Passing Yards Per Game	309.6	347.6
Passing Defense Per Game	170.2	345.2
Total Offense Per Game	485.6	480.2
Total Defense Per Game	325.2	479.8
Int. thrown/Opp Int. Thrown	7/9	4/7
Sacks by/Allowed	20/13	21/16
Third Down Off./Def.	52%/41%	44%/47%
Red Zone Off./Def.	93%/83%	80%/85%
Kickoff Return Avg.	28.6	21.4
Punt Return Avg.	15.4	8.8
Fum. Lost/Gained	6/2	5/7
Penalties/Yds per game	6.0/48.3	4.7/42.0
Field Goals	10-11	6-12

# NCAA RANKING COMPARISON (GAMES THROUGH 11/10)

	OU	WVU
Scoring Offense	13th	11th
Scoring Defense	24th	117th
First Downs	13th	14th
First Downs Defense	T-18th	95th
Rushing Yards	T-46th	93rd
Rushing Defense	61st	31st
Passing Yards	15th	5th
Passing Defense	8th	120th
Total Offense	16th	18th
Total Defense	20th	110th
Sacks	49th	39th
Sacks Allowed	37th	T-55th
Turnover Margin	T-75th	T-35th
Third Down Offense	6th	40th
Third Down Defense	74th	102nd
Red Zone Offense	T-5th	T-67th
Red Zone Defense	T-64th	T-85th
Kickoff Return Avg.	5th	67th
Punt Return Avg.	8th	57th

# THE TEAMS AT A GLANCE



# **OKLAHOMA**Sooners

Oklahoma has won five straight Big 12 games following a 42-34 home win over Baylor (11/10). The Sooners improve to

7-2 on the season and 5-1 in the Big 12 with the win.

### **Offense**

A balanced offensive attack has been the name of the game for the Sooners in 2012 as they rank 13th nationally in scoring, 15th in passing yards and 46th in rushing yards. Junior running back Damien Williams leads the team and ranks third in the Big 12 with 76.3 rushing yards per game. Senior quarterback Landry Jones has completed 66 percent of his passes with 18 touchdowns and seven interceptions. Junior wide receiver Kenny Stills has been his top target, recording 54 catches for 682 yards and six touchdowns through nine games.

### Defense

Oklahoma boasts the No. 20 defense in the nation through seven games, giving up 325.2 yards of offense per contest. In addition, the 19.6 points per game allowed ranks 24th in the country. OU's passing defense sits eighth in the FBS, yielding just 170.2 yards per game. OU has forced 10 turnovers in the past six games, with eight coming off interceptions and two via fumble recoveries.

# **Special Teams**

Sophomore Michael Hunnicutt has made 10-11 field goals in 2012, while senior punter Tress Way is averaging 42.7 yards per kick. Justin Brown is fifth in the nation averaging 16.2 yards per punt return. Brennan Clay ranks 18th with a 27.8 average on kick returns, while Roy Finch would rank third at 35.7 if he had enough returns to qualify.

# WEST VIRGINIA Mountaineers

After opening the season 5-0 and reaching as high as No. 5 in the AP poll, West Virginia has lost four in a

row to sit 5-4 overall and 2-4 in the Big 12. Most recently, WVU fell at Oklahoma State, 55-34 (11/10).

### **Offense**

The strength of West Virginia's No. 18 offense lies in its passing game. The Mountaineers rank fifth in the country with an average of 347.6 passing yards per game. Geno Smith ranks third in the country in passing yards per game (337.8) and sixth in total offense (347.1). The wide receiver duo of Tavon Austin and Stedman Bailey rivals any in the nation. Austin leads the country with 10.7 catches per game, while Bailey is third with 117.2 receiving yards per game.

### **Defense**

In contrast to its No. 18 offense, West Virginia's defense ranks 110th in the country. While the run defense is strong with a No. 31 ranking (134.6 yards per game), WVU's passing defense is last in the country at No. 120 (345.2 yards per game). The Mountaineers rank 117th in scoring defense, as well. They have given up at least 34 points in all but two games this year, and are yielding 49.5 points per game in their current losing streak.

### **Special Teams**

Tyler Bitancurt (41.3) and Corey Smith (42.6) have each punted at least 10 times for WVU this year, while Bitancurt has made only 6-12 field goals. Tavon Austin is the primary return man, ranking ninth in the country with a 30.3 average on kick returns and scoring one touchdown. He averages 8.8 yards per punt.

# **OKLAHOMA LEADERS**

Category	Player	Total
Touchdowns	Bell	10
Rush Yards	Dami. Williams	687
Pass Eff. Rating	Jones	144.2
Receptions	Stills	54
Rec. Yards	Stills	682
Tackles	Jefferson	79
Interceptions	J. Harris	4
Punting Avg.	Way	42.7
Punt Ret. Avg.	J. Brown	16.2
KO Ret. Avg.	Finch	35.7

# **WEST VIRGINIA LEADERS**

Category	Player	Total
Touchdowns	Bailey	16
Rush Yards	Buie	646
Pass Eff. Rating	G. Smith	159.2
Receptions	Austin	96
Rec. Yards	Bailey	1055
Tackles	Bruce	80
Interceptions	Seven players tied	1
Punting Avg.	C. Smith	42.6
Punt Ret. Avg.	Austin	8.8
KO Ret. Avg.	Austin	30.3

# SPOTLIGHT PLAYERS



**DB Javon Harris**Javon Harris set a c

Javon Harris set a career high and tied an OU season high with 14 tackles against Baylor (11/10). It was his third career double-digit tackle game.



**QB Geno Smith** 

Geno Smith, who was interception-free for the first six games of the year, ranks fourth in the country with 31 touchdown passes on the season.

# OU-WVU SERIES (2-2) (STOOPS ERA AT OU, 0-1)

 Date
 Result
 Of Note

 09/27/58
 W, 47-14
 OU wins season opener; goes on to take Big 7 title

 09/16/78
 W, 52-10
 Sooners win home opener en route to Orange Bowl

 09/11/82
 L, 27-41
 WVU QB Jeff Hostetler throws for 4TDs, 321 yards

 01/02/08
 L, 28-48
 WVU runs for 349 yards in Fiesta Bowl win



# **FANTASTIC FOUR**

Oklahoma is the only program in history to have four coaches with 100 or more wins. Head coach Bob Stoops has joined the Oklahoma coaching legends and is looking now to move up the ranks. Stoops is now alone in second place with 146 wins at Oklahoma, passing Hall of Famer Bud Wilkinson.

157	Barry Switzer	1973-88
146	BOB STOOPS	1999-pres
145	Bud Wilkinson	1947-63
122	Bennie Owen	1905-26

# **ACTIVE WIN LIST**

Head coach Bob Stoops is one of the winningest active head coaches in college football with at least 10 years experience (games at FBS schools only).

# **By Percentage**

.832 (114-23)	Urban Meyer	Ohio State
.802 (146-36)	BOB STOOPS	OKLAHOMA
.772 (115-34)	Gary Patterson	TCU
.747 (115-39)	Mark Richt	Georgia
.730 (111-41)	Les Miles	ISU

# **By Total Wins**

229	Mack Brown	.Texas
213	Frank Beamer	.Virginia Tech
205	Steve Spurrier	.South Carolina
169	Bill Snyder	.Kansas State
163	Gary Pinkel	.Missouri
150	Nick Saban	.Alabama
146	.BOB STOOPS	OKLAHOMA

### By Wins Per Year

10.7	.BOB STOOPS	<b>OKLAHOM</b>
10.4	Urban Meyer	Ohio State
9.9	Gary Patterson	TCU
9.6	Mark Richt	Georgia
9.4	Les Miles	LSU

# **PILING UP WINS FAST**

Taking the head coaching reins for the first time when joining the Sooners in 1999, Bob Stoops won more games through his first 10 seasons than any other coach in the modern era:

George Woodruff, Penn	124	1892-01
BOB STOOPS, OKLAHOMA	109	1999-08
Urban Meyer, multiple	104	2001-10
Paul Johnson, multiple	99	1997-06
Barry Switzer, Oklahoma	98	1973-82

# **COACHING LONGEVITY**

Only three active FBS coaches have been at their schools for more consecutive seasons than Bob Stoops at OU.

Frank Beamer	Virginia Tech	1987
Larry Blakeney	Troy	1991
Mack Brown	Texas	1998
BOB STOOPS	OKLAHOMA	1999
Kirk Ferentz	lowa	1999

# THE HEAD COACHES



# **Bob Stoops** Oklahoma

Last season, Oklahoma registered its 10th 10-win season under Stoops. In 2010 Oklahoma won its seventh Big 12 title, all of which have come under the current head coach. Stoops didn't arrive

at OU until the Big 12 was three years old, but already he has coached the program to more than twice as many championships as any other school in the league.

Stoops won a national crown in 2000, just his second season in Norman, and has led the Sooners to a school-record 13 consecutive bowl games, including eight of the BCS variety.

Along the way, he has picked up 17 coach of the year citations, including eight on the national level (only five coaches nationally have won more conference coach of the year awards), and watched five assistant coaches move into Football Bowl Subdivision head coaching positions.

Stoops can claim 146 victories (he reached 100 victories faster than any coach in college football history) and has a 45-21 mark against opponents ranked among the Associated Press top 25.

Two Heisman winners and five Heisman finalists have been characteristic of the talent Stoops and his staff have attracted. The offenses have been among the best in college football history (the 2008 team was the first to score 60 or more points in five straight games en route to scoring an NCAA record 716 points)

The defense has been stingy and is the only program to produce two players who won the Thorpe and Nagurski Awards in the same season.

Stoops has been characterized as a grounded family man, big-game coach, relentless recruiter, strong leader and a person with uncommon perspective.

The son of a coach, Stoops was a four-year starter at lowa. He began his coaching career in 1983 as a volunteer in the Hawkeye program under Hayden Fry, working through the ranks until he became co-defensive coordinator at Kansas State (1991-95). There he played a key role in one of the most impressive turnarounds in college football history while serving on Bill Snyder's staff.

Eventually, he left for Florida and a three-year stint as Steve Spurrier's defensive coordinator. It was with the Gators, and a national championship team in 1996, that the spotlight found Stoops and made him one of the hottest names in the profession.



# Dana Holgorsen West Virginia

Dana Holgorsen is in his second season as a head coach at the collegiate level (15-7), with both coming at the helm of West Virginia.

In his first season in 2011, the Mountaineer program finished with an overall record of 10-3, earned its sixth BIG EAST Conference championship since 2003 and seventh overall and was awarded the league's BCS Bowl bid for the third time. Holgorsen became the only West Virginia head coach to either win a conference championship or win 10 games in his first season.

The first-year head coach of the year honoree by the Football Writers Association of America was one of seven first-year head coaches to lead his program to a BCS Bowl game, was one of three to win the game and the only first-year WVU head coach to win a BCS Bowl game.

The Mountaineers' 10 wins in 2011 tied for the fourth-most wins by a first-year head coach among NCAA I-A coaches. Holgorsen also became the fourth West Virginia head coach to lead his squad to a bowl appearance and earn a win in the game in his first year as a head coach.

WVU finished No. 6 nationally in passing offense, No. 13 in scoring offense and No. 15 in total offense. The Mountaineer offense ranked No. 67 in total offense in 2010, the year before Holgorsen arrived, and he took it to No. 15 in 2011.

Before coming to Morgantown, Holgorsen spent the 2010 season as the offensive coordinator at Oklahoma State. He was a finalist for the 2010 Broyles Award, given to the nation's top assistant football coach, and also named the rivals.com Offensive Coordinator of the Year.

Prior to OSU, Holgorsen was the offensive coordinator and quarterbacks coach at Houston. During his two-year tenure with the Cougars, his offenses once again put up explosive numbers, accounting for 563 yards of total offense per game, passing for 433.7 yards per game and totaling more than 42.2 points per game.

Before his two-year stint with the Cougars, Holgorsen was a member of the coaching staff at Texas Tech from 2000-07, serving as the inside receivers coach from 2000-04, before being elevated to co-offensive coordinator in 2005 and offensive coordinator in 2006-07.

# **STOOPS SUMMARY**

OU Head Coach	. 14th Season, 146-36 (.802)
Big 12 Record	96-23 (.807)
Bowl Game Record	7-6 (.538)
Home Record	80-5 (.941)
Away Record	41-18 (.695)
Neutral Record	25-13 (.658)
vs. Ranked Opponents	45-21 (.682)
vs. Non-Conference Oppon	ents 51-13 (.797)
vs. West Virginia	0-1 (.000)
Alma Mater	lowa (1983)

# **HOLGORSEN SUMMARY**

West Virginia Head Coach	2nd Season, 15-7 (.682)
Overall Head Coach	2nd Season, 15-7 (.682)
Big 12 Record	2-4 (.333)
Bowl Game Record	1-0 (1.000)
vs. 0U	0-0 ()
Alma Mater	Iowa Wesleyan (1993)

The Last Meeting

# THE LAST TIME VS. WEST VIRGINIA

# 1.2.08 • University of Phoenix Stadium (70,016) • Glendale, Ariz.

#9 West Virginia	48
#4 Oklahoma	28

GLENDALE, Ariz. - Patrick White ran for 150 yards and threw for 176 and two touchdowns in a 48-28 victory over Oklahoma in the Fiesta Bowl.

The Mountaineers had White, a relentless defense and a rushing attack that raced for 349 yards, most allowed by Oklahoma in a bowl game. The Mountaineers turned in an emotional effort, overcoming the loss of star tailback Steve Slaton to a first-quarter leg injury. Noel Devine replaced Slaton and ran for 108 yards and two touchdowns -- a 17-yarder and a 65-yarder that clinched the game in the fourth quarter.

Meanwhile, West Virginia's fourth-rated defense limited the potent Sooners to well below their scoring average of 43.4 points per game, third in the nation. The Mountaineers harassed Oklahoma quarterback Sam Bradford, sacking the nation's top-rated passer three times and intercepting him in the end zone. Bradford completed 21 of 33 passes for 242 yards and two touchdowns.

Score by Quarters	1	2	3	4	S	core	
West Virginia	6	14	14	14	-	48	Record: (11-2)
Oklahoma	0	6	9	13	_	28	Record: (11-3)

Scol	ring	Su	mı	ma	ry	1
1st	05:	40	W	VU	-	٨

Scoring Summary	
1st 05:40 WVU - McAfee, Pat 38 yd field goal, 4-1 1:19	WVU 3 - 0U 0
00:02 WVU - McAfee, Pat 42 yd field goal, 11-55 4:11	WVU 6 - 0U 0
2nd 07:46 OU - Hartley, Garret 37 yd field goal, 6-54 2:10	WVU 6 - 0U 3
06:29 WVU - Schmitt, Owen 57 yd run (McAfee, Pat kick), 4-78 1:11	WVU 13 - 0U 3
04:50 OU - Hartley, Garret 24 yd field goal, 5-51 1:33	WVU 13 - 0U 6
02:27 WVU - Reynaud, Darius 21 yd pass from White, Patrick (McAfee, Pat kick), 7	-78 2:17 WVU 20 - 0U 6
3rd 09:39 OU - Hartley, Garret 42 yd field goal, 8-58 3:09	WVU 20 - 0U 9
06:23 OU - Brown, Chris 1 yd run (Bradford, Sam pass failed), 7-80 1:41	WVU 20 - 0U 15
03:34 WVU - Devine, Noel 17 yd run (McAfee, Pat kick), 6-39 2:48	WVU 27 - 0U 15
00:20 WVU - Reynaud, Darius 30 yd run (McAfee, Pat kick), 3-75 1:23	WVU 34 - 0U 15
4th 13:21 OU - Chaney, Quentin 19 yd pass from Bradford, Sam (Brown, Chris rush failed), 5	5-521:50 WVU 34 - 0U 21
13:02 WVU - Gonzales, Tito 79 yd pass from White, Patrick (McAfee, Pat kick), 1-	-79 0:11 WVU 41 - 0U 21
10:20 OU - Iglesias, Juaquin 15 yd pass from Bradford, Sam (Hartley, Garret kick),	5-73 2:34 WVU 41 - 0U 28
09:21 WVU - Devine, Noel 65 yd run (McAfee, Pat kick), 2-70 0:53	WVU 48 - 0U 28

WVU	OU
17	25
39-349	43-177
176	242
10-19-0-2	21-33-1-2
58-525	76-419
0-0-0	0-0-0
2-57-0	3-13-0
6-127-0	9-284-0
1-0-0	0-0-0
4-58.5	4-47.0
0-0	1-0
8-110	13-113
25:43	34:17
4 of 12	4 of 16
0 of 0	2 of 4
2-2	6-7
3-22	0-0
	17 39-349 176 10-19-0-2 58-525 0-0-0 2-57-0 6-127-0 1-0-0 4-58.5 0-0 8-110 25:43 4 of 12 0 of 0 2-2

RUSHING: WVU - White 20-150; Devine 13-108, 2; Schmitt 3-64, 1; Reynaud 1-30, 1; Sanders 1-(-1); Slaton 1-(-2). OU - Patrick 14-82; Brown 16-50, 1; Madu 5-43; Gutierrez 1-3; Bradford 7-(-1).

PASSING: WVU - White 10-19-0-176, 2. OU - Bradford 21-33-1-242, 2.

RECEIVING: WVU - Reynaud 5-42, 1; Devine 2-47; Gonzales 1-79, 1; Sanders 1-6; Slaton 1-2. OU - Iglesias 8-53, 1; Chaney 4-129, 1; Johnson 4-25; Gresham 3-34; Finley 1-4; Patrick 1-(-3).

INTERCEPTIONS: WVU - Andrews 1-0. OU - None

FUMBLES: WVU - None. WVU - Bradford 1-0.

**SACKS (YDS):** WVU - Lewis 1.0-8; Dingle 1.0-8; Williams 1.0-6. OU - None.

TACKLES (UA-A): WVU - Mundy 7-4; Williams 7-2; Andrews 5-2; Thomas 4-2; Lewis 4-1; Magro 4-0; Holmes 3-1; Hathaway 3-1; Allen 3-0; Ivy 2-1; Neild 2-0; Dykes 2-0; Dingle 2-0; Wicks 1-1; Berry 1-0; Williams 1-0; Malik 1-0; Leonard 1-0; Schmitt 1-0; Richardson 1-0; Cooper 1-0; Emery 1-0; McAfee 1-0; Hale 1-0; Lazear 1-0; Rivers 0-1. OU - Lofton 12-3; Williams 7-3; Baker 2-4; Wolfe 4-0; Pleasant 3-0; Reynolds 1-2; Franks 1-2; Pleasant 2-0; Bowers 2-0; Harris 1-1; Taylor 1-1; Walker 0-2; Coleman 1-0; English 1-0; Dotson 1-0; Bennett 1-0; McCoy 0-1; Jackson 0-1.

# **OKLAHOMA FBS RANKINGS DURING** THE STOOPS ERA

(among teams in FBS since 1999; through games as of 11/10/12)

Rank	Category	Total	
No. 2	Turnovers Forced	405	
No. 2	Wins	146	
No. 2	Fewest Losses	36	
No. 2	Winning Percentage	.802	
No. 2	Offensive Touches	11,086	
No. 2	3rd-Down Conversions	1,181	
No. 2	Touchdowns Scored	870	
No. 2	Total Points Scored	6,754	
No. 2	Points Per Game	37.1	
No. 2	3rd-Down Defense	31.2%	
No. 2	Safeties Recorded	17	
No. 2	Punt Returns	567	
T-No. 2	Interceptions	247	
No. 3	Passing First Downs	2,225	
No. 3	Interception Yards	3,570	
No. 3	Opponent Pass Rating	105.4	
No. 3	Opponent Pass Yards Per Attempt	5.99	
T-No. 3	Pass Completions	4,120	

Career Games/Starts		Players	GP/GS
Players	GP/GS	OL Daryl Williams	18/10
QB Landry Jones	49/46	LB Caleb Gastelum	18/0
DB Demontre Hurst	49/36	FB Aaron Ripkowski	17/1
P Tress Way	49/0	DE Chuka Ndulue	16/7
LB Joseph Ibiloye	48/7	QB Blake Bell	16/0
LB Jaydan Bird	48/0	OL Tyrus Thompson	14/2
WR Justin Brown	46/39	RB Dominique Whaley	13/7
DT Jamarkus McFarland	43/19	DE Geneo Grissom	13/0
DB Jayon Harris	40/17	QB Drew Allen	12/0
OL Tyler Evans	39/28	RB Damien Williams	9/5
DE David King	39/17	WR Sterling Shepard	9/3
LB Daniel Franklin	38/0	TE Brannon Green	9/0
DB Tony Jefferson	36/30	DB Joe Powell	9/0
LB Corey Nelson	36/19	LB Eric Striker	9/0
FB Trey Millard	36/10	WR Trey Metoyer	8/4
DE R.J. Washington	36/5	WR LaColtan Bester	8/0
OL Gabe Ikard	35/33	DE Rashod Favors	8/0
DB Aaron Colvin	35/22	DB Quentin Hayes	8/0
WR Kenny Stills	34/34	DT Jordan Phillips	8/0
OL Austin Woods	34/0	LB Frank Shannon	8/0
LB Tom Wort	33/30	DB Kass Everett	7/0
K Patrick O'Hara	33/0	OL Derek Farniok	7/0
WR Jalen Saunders	31/17	WR Durron Neal	7/0
DT Stacy McGee	31/15	OL Ty Darlington	6/1
RB Roy Finch	30/8	DT Torrea Peterson	6/0
OL Bronson Irwin	30/9	OL Nila Kasitati	5/0
OL Lane Johnson	29/19	LB P.L. Lindley	5/0
DT Casey Walker	29/18	DT Marquis Anderson	4/0
RB Brennan Clay	29/5	DE Mike Onuoha	4/0
DB Gabe Lynn	27/10	DE Charles Tapper	4/0
DB Trey Franks	25/6	WR Derrick Bradley	3/0
DB Lamar Harris	22/0	DE Nathan Hughes	3/0
DB Jesse Paulsen	22/0	DB Gary Simon	3/0
K Mike Hunnicutt	21/0	TE Taylor McNamara	2/1
DB Julian Wilson	20/1	TE John-Philip Hughes	2/0
FB Marshall Musil	20/0	WR Seth Carter	1/0
WR Jaz Reynolds	19/6	WR Don Caudhill	1/0
LB Aaron Franklin	19/0	K Nick Hodgson	1/0
OL Adam Shead	18/14	OL Jake Reed	1/0
		DL Damon Wiliams	1/0

Team Notes 5

# **ACTIVE SOONER STREAKS**

184 - Games in which OU has scored

134 - Televised games

85 - Home sellouts

14 - Seasons OU won at least five Big 12 games

13 - Seasons in a bowl game

10 - Seasons in which at least three OU players drafted

6 - Seasons with OU player first team All-American

# **ALL-TIME WINS**

	TEAM	RECORD	GAMES
1.	Michigan	902-313-36	1,251
2.	Texas	866-332-33	1,231
3.	Notre Dame	863-300-42	1,205
4.	Nebraska	854-351-40	1,245
5.	Ohio State	835-316-53	1,205
6.	OKLAHOMA	828-309-53	1,190
7.	Alabama	823-321-43	1,187
8.	Tennessee	798-352-53	1,204
9.	USC	785-315-54	1,155
10.	Georgia	756-401-54	1,211

# **ALL-TIME AP POLL LEADERS**

	TEAM	TOTAL WEEKS
1.	Ohio State	798
2.	Michigan	781
3.	OKLAHOMA	730
4.	Notre Dame	725
5.	USC	716

# **POLL POSITION**

In the 218 AP poll weeks since Bob Stoops became head coach ...

Weeks at No. 1	30
Weeks in the top 5	132
Weeks in the top 10	144
Total weeks	191
Longest streak	99
Weeks OU was unranked	28
Weeks OU was unranked in his first season (1999)	15
Weeks unranked in nine seasons prior to Stoops	79

# **OU BY THE NUMBERS**

9,347 - Seats added to stadium in Stoops era

323 - TV games that showed OU

136 - Games held double-digit lead in Stoops era

139 - Wins since 2000

101 - Weeks ranked No. 1 by AP (leads nation)

90 - Years played in its current stadium, including 2012

64 - National award winners produced by OU

59 - NFL draft picks under Stoops

36 - Undefeated home seasons

37 - Scoring average under Stoops 33 - All-Americans under Stoops (2.5/year)

15 - States represented on Oklahoma roster

13 - States Tepresented on Oktanoma Toste

5 - OU has played in all five BCS games

# Sooner Bests vs. West Virginia

# Individual

	114, Billy Sims, 1978
Touchdown Rushes	3, Jimmy Rogers, 1978
Longest Rush	46, Steve Sewell, 1982
Passing Yards	242, Sam Bradford, 2008
Touchdown Passes	2, Sam Bradford, 2008
Longest Comp86, B.	. Boyd to W. McDaniel, 1958
Receptions	8, Juaquin Iglesias, 2008
Receiving Yards	.129, Quentin Chaney, 2008
Touchdown Receptions1	1, 3x, MR: Iglesias/Chaney, 2008
All-Purpose Yards	.261, Juaquin Iglesias, 2008
Tackles	15, Curtis Lofton, 2008
Interceptions1, M. B	abb/D. Ray/S. Rhodes, 1978
Sacks	
Team	
	F2 4070

Icaiii	
Most Points Scored	52, 1978
Rushing Yards	351, 1978
Passing Yards	264, 1958
Total Yards	599, 1958
Rushing Defense	126, 1958
Passing Defense	69, 1978
Total Defense	196, 1958
Fewest Points Allowed	10, 1978

# Ties to the Teams

**Sooners from West Virginia:** There are no players from the state of West Virginia on the OU roster.

**Mountaineers from Oklahoma:** There are no players from the state of Oklahoma on the WVU roster.

# **10-Win Seasons**

 OU leads the nation with 33 seasons in which the program has won 10 or more games.

	the programmas won to		of filore garries.	
Team		Team	10-Win Season	
	1.	OKLAHOMA	33	
	2.	Alabama	31	
	3.	Michigan/Nebraska	26	
	5.	Southern Cal	24	

- Stoops '10 double-digit win seasons in his first 13 as a head coach are unmatched among active FBS coaches.
- Since Stoops' first season in 1999, only Boise State and Virginia Tech (11) have more 10-win seasons than the Sooners (10).

	Team	10-Win Seasons
1.	Boise State/Virginia Tech	11
3.	OKLAHOMA	10

 In the 13 seasons prior to Stoops' arrival, the Sooners registered just two 10-win seasons, doing it in 1986 & 1987 under Barry Switzer.

# **Red Zone Production**

 Oklahoma is fifth in the NCAA with a Red Zone scoring percentage of 93.3 percent. The Sooners have scored on 42 of 45 trips inside the 20.

	Team	Drives	Scores	TD	FG	PCT.
1.	Louisville	42	41	31	10	97.6
2.	Ole Miss	35	33	23	10	94.3
3.	Clemson	48	45	35	10	93.8
4.	Wyoming	31	29	24	5	93.5
5.	OKLAHOMA	45	42	33	9	93.3

- On defense, Oklahoma has allowed teams to score on 19 of 23 trips inside the Red Zone (82.6 percent), tying for 64th in the nation.
- However, those 23 trips are tied for third-fewest in the country with Florida State and trail only Connecticut (21) and Alabama (22).

# **Notes from Baylor**

- Oklahoma has won five-straight Big 12 games, outscoring teams 233-102 during the streak.
- Oklahoma has won 20-straight November games at Owen Field.
- OU has won 31 straight games when leading at the half and are 130-9 overall when doing so under Stoops. The Sooners led 28-17 at the half.

# **Half and Half**

- OU is yielding just 8.3 points in the first half and 11.2 points in the second half of games in 2012.
- Teams have scored a total of 25 points against the Sooners in the 3rd quarter this season.
- Oklahoma has outscored its last five opponents 146-48 in first halves and 194-75 overall this season in the first two quarters. The OU defense has allowed just five touchdowns this season in the first half.
- Oklahoma's 38-point halftime lead (38-0) against Kansas (10/20) was its largest since leading by 41 vs. Idaho State (41-0 on 9/12/09).

# **Bouncing Back**

- Dating to 2004, the Sooners are 20-0 in games immediately following a regular season loss.
   OU hasn't lost consecutive games in the same season since the final two contests of 2003.
- The Sooners have also never suffered back-toback Big 12 conference losses under Stoops.

# **Must-See TV**

 At the time, Oklahoma's matchup against Notre Dame (10/27), garnered the largest audience for a college football game this season across any network. The game drew 8,627,000 viewers and 5,950,00 households on ABC. Team/Offensive Notes 6

# **SOONERS IN THE RANKINGS**

JOUNE II THE ILANIANOS					
Date	Record	AP	Coaches	BCS	Harris
Pre.	0-0	4	4	N/A	N/A
Sept. 3	1-0	5	5	N/A	N/A
Sept. 9	2-0	5	5	N/A	N/A
Sept. 16	2-0	6	5	N/A	N/A
Sept. 23	2-1	16	15	N/A	N/A
Sept. 30	2-1	17	14	N/A	N/A
0ct. 7	3-1	13	10	N/A	13
Oct. 14	4-1	10	7	9	9
Oct. 21	5-1	8	7	8	7
Oct. 28	5-2	14	12	12	12
Nov. 4	6-2	14	13	12	13
Nov. 11	7-2	13	12	12	12
Nov. 18					
Nov. 25					
Dec. 2					
Final					

# OKLAHOMA COACHING STAFF

- During Bob Stoops' tenure at OU, six of his assistant coaches have gone on to become head coaches at other FBS programs.
- Four former Stoops' assistants are now head coaches: Mike Leach (Washington State), Bo Pelini (Nebraska), Kevin Sumlin (Texas A&M) and Kevin Wilson (Indiana).
- This season, Mike Stoops returns to Oklahoma as the defensive coordinator, while Tim Kish joins the program as assistant defensive coordinator.
- Three current assistants played for Oklahoma, including Jackie Shipp (1980-83),
   Cale Gundy (1990-93) and Josh Heupel (1999-00).
- OU's coaches have a cumulative 63 years on the sidelines in Norman and 192 years experience total.

# **Red River Rout**

- Oklahoma beat Texas for the third year in a row and the ninth time in the last 13 years with a 63-21 win (10/13). In their last three wins, the Sooners have outscored the Longhorns, 146-58.
- Oklahoma's 36 first-half points were the most against Texas since 2003 while the 34-point halftime lead was the largest since leading 42-7 at halftime of the 2000 contest.
- The Sooners had four players with 100 or more allpurpose yards: Damien Williams (177), Trey Millard (164), Brennan Clay (155) and Justin Brown (140).
- Jaydan Bird's safety was the first caused by Oklahoma since a forced fumble exited the back of Baylor's end zone (11/20/10). It was the first defensive safety since Ronnell Lewis sacked the Idaho State QB for two points (9/12/09).

# **Topping Texas Tech**

- Oklahoma snapped a three-game losing streak in Lubbock with its 41-20 win over Texas Tech (10/6).
   It's the team's first win on the road vs. Texas Tech since a 56-25 victory (11/22/03).
- Oklahoma's TD on its opening drive was the first offensive touchdown allowed by Texas Tech in the first quarter this season. Previously, the earliest a TTU opponent scored an offensive TD was 14:48 of the 2nd quarter against Northwestern State (9/1).
- Entering the game, Texas Tech had not allowed more than 14 points in a single contest (49-14 vs. New Mexico, 9/15/12). Oklahoma reached 14 points with 11:08 to go in the second quarter.

# Taking on the Top-Ranked Defense

Texas Tech entered the contest against OU (10/6) with the nation's top-ranked defense, but consider this from OU's 41-20 victory:

- TTU allowed just 43 points in its first four games total and no more than 14 in any contest. OU had 14 points by 11:08 of the 2nd quarter.
- Oklahoma's touchdown on its opening drive was the first offensive touchdown allowed by Texas Tech in the first quarter this season. The earliest a TTU foe had scored an offensive TD was 14:48 of the 2nd quarter against Northwestern State (9/1).
- The Red Raiders had given up 9 second-half points.
   OU scored 17 in the 3rd quarter alone.
- Oklahoma went well beyond Texas Tech's season averages entering the game:

Stat (NCAA Rank)	First Four Games	<b>0U</b>
Total Defense (1)	167.5	380
Pass Defense (1)	82.0	259
Pass Eff. Defense (1)	76.4	133.4
Scoring Defense (5)	10.8	41
Rush Defense (12)	85.5	121

# **Conference Domination**

- Oklahoma has won seven Big 12 Conference titles (2000, 02, 04, 06, 07, 08, 10), twice as many as the next closest program in the league (Texas).
- Since 2000, Oklahoma is 84-19 (.816) in Big 12 play, the best mark in the conference. Texas is next with a 79-25 (.760) record.
- Among BCS-automatic qualifier conference teams, Oklahoma has the best conference winning percentage, with the next-best records at Ohio State of the Big Ten, which has an 80-22 (.784) conference record since 2000, and Texas.

# **About the Offense**

- Under Bob Stoops, OU has produced career leaders in passing, receiving, total offense and all-purpose yards, four top-10 career rushers and season record holders in rushing, passing, total offense and receiving yards.
- Stoops' teams have set 66 offensive school records.
- OU has scored in 184 straight games since 11/7/98.
- Since Stoops' arrival, OU has scored 6,654 points an average of 36.6 per game.
- Oklahoma is the highest-scoring team in history.
   In 1,190 games, the Sooners have 32,287 points.
   Michigan is next at 31,025 points in 1,261 games.

# **Lighting Up the Scoreboard**

- With the 42-34 win over Baylor (11/10), OU improved to 75-1 under Stoops when scoring 40+ points.
- Prior to its 52-7 win over Kansas (10/20), OU defeated Texas, 63-21 (10/13). It was the first time OU scored more than 50 points in back-to-back Big 12 games since scoring 50-plus in six straight games from Oct. 25, 2008 to Dec. 6, 2008.
- With wins of 69-13 over Florida A&M (9/8) and 63-21 defeat of Texas (10/13), it marks the first time since the 2009 season that OU has scored 60+ points twice in the same season. In 2009, OU beat Idaho State 64-0 (9/12/09) and Texas A&M 65-10 (11/14/09).
- OU is 1 of 7 teams to score 60+ points twice this year, joining North Carolina, Oklahoma State, West Virginia, Oregon, Texas A&M and Louisiana Tech.

# **Prolific Passer**

One doesn't need to look far to see where Landry Jones ranks in NCAA and Big 12 annals (pages 12-13), but there are other notes to know about OU's QB:

- With the victory over Texas (10/13), Landry Jones surpassed QB Steve Davis (32 wins, 1973-75) for the most wins in school history. Jones is now 36-10 (.782) as a starter at OU.
- Jones is one of two players in Big 12 history and one of five in NCAA history with over 100 TDs (111) and over 15,000 passing yards (15,069) in his career.

Offensive Notes 7

1			
	OKLAHOMA'S RECORD		C4
	August	<b>2012</b> 0-0	Stoops 4-0
	September	2-1	40-6
	October	3-1	46-12
	November	2-0	42-10
	December	0-0 0-0	10-3 4-5
	January Total	7-2	4-5 146-36
	In Conference	, ,	110 30
	at home	2-1	46-3
	on the road	2-0	33-14
	neutral (includes Big 12 Champ.)	1-0	17-6
	Total In Non-Conference	5-1	96-23
	at home	1-1	34-2
	on the road	1-0	9-4
	neutral (includes bowls)	0-0	7-7
	Total	2-1	50-13
	Versus Ranked Opponents at home	0-2	14-2
	on the road	0-2	11-7
	neutral (includes postseason)	1-0	20-12
	Total	1-2	45-21
	In Games		
	decided by 7 pts or less	0-1	22-18
	decided by 3 pts or less decided by 14 points or more	0-0 3-1	9-10 105-11
	decided by 28 points or more	3-0	66-3
	Leading at halftime	6-0	130-9
	When Scoring		
	less than 20 points	0-2	9-17
	20+ points	7-0	137-19
	30+ points 40+ points	6-0 5-0	118-6 75-1
	50+ points	3-0	40-0
	60+ points	2-0	18-0
	When Allowing		
	10 or fewer points	2-0	57-1
	20 or fewer points	5-0 1-1	101-6 24-24
	25+ points With	1-1	24-24
	400+ yards total offense	6-0	99-10
	500+ yards total offense	3-0	54-2
	600+ yards total offense	2-0	17-1
	less than 100 yards rush	1-2	26-18
	100+ yards rushing 150+ yards rushing	6-0 5-0	120-18 85-8
	200+ yards rushing	3-0	54-1
	250+ yards rushing	2-0	25-0
	300+ yards rushing	2-0	13-0
	100-yard rusher	4-0	70-6
	100-yard rusher/receiver less than 200 yards pass	4-0 0-0	30-0 32-9
	300+ yards passing	4-1	63-12
	350+ yards passing	1-1	36-6
	400+ yards passing	1-0	16-2
	450+ yards passing	0-0	4-0
	300-yard passer	3-1	55-9
	400-yard passer no turnovers	1-0 1-0	12-2 33-2
	When Allowing	1-0	33-2
	less than 200 total yards	0-0	25-1
	less than 300 total yards	4-0	87-4
	less than 400 total yards	6-1	127-17
	400+ yards total offense	1-1 4-0	19-19
	less than 100 yards rush 100+ yards rush	4-0 3-2	83-5 63-31
	less than 100 yards pass	1-0	26-1
	less than 200 yards pass	5-2	83-8
	less than 300 yards pass	7-2	134-24
	300+ yards pass	0-0	12-12

- Of Jones' 277 yards against Baylor (11/10), 212 came in the first half. OU is 21-1 all-time when he throws for 200+ yards before halftime.
- OU is 29-2 (.933) when Jones throws two or more touchdowns in a game.
- With 405 yards on 32-45 passing at lowa State (11/3), Jones recorded his 10th career game of 400+ passing yards and first of the season. Before Jones, there had only been four 400-yard games in OU program history.
- It was also his fourth 300-yard passing game of the season and 25th of his career, adding to his OU record.
- Jones is among 16 semifinalists for the Davey
   O'Brien Award, given to the nation's top
   quarterback. He joins Matt Barkley (USC), Tajh
   Boyd (Clemson), Teddy Bridgewater (Louisville),
   Colby Cameron (Louisiana Tech), Seth Doege (Texas
   Tech), Nick Florence (Baylor), Collin Klein (Kansas
   State), EJ Manuel (Florida State), Johnny Manziel
   (Texas A&M), Marcus Mariota (Oregon), AJ
   McCarron (Alabama), Braxton Miller (Ohio State),
   Aaron Murray (Georgia), Denard Robinson
   (Michigan) and Geno Smith (West Virginia).
- Along with Barkley, Boyd, Doege and Robinson, Jones was a semifinalist for the award last season.
- Jones currently ranks fourth in the Big 12 and 13th in the country with 299.0 passing yards per game.
   He is also fourth in the conference and 25th in the NCAA with 288.2 yards of total offense per game.

# Stills Has Been Sensational

- Junior WR Kenny Stills has had an impressive 2012 campaign, leading the team with 682 receiving yards and six touchdowns on 54 catches.
- His 75.8 receiving yards per game rank seventh in the Big 12 and 46th in the NCAA, while his 6.0 receptions per game is 39th in the country and seventh in the conference.
- Going over the 100-yard mark in his first two games of the year, Stills now has five career 100yard receiving games, moving him ahead of Eddie Hinton for fifth all-time at OU.
- Stills' 68-yard touchdown reception in the first quarter against UTEP (9/1) was the longest of his career, surpassing the 58-yarder he had vs. Texas Tech (11/13/2010), and the longest pass play for OU since since Jones hit Cameron Kenney for an 86-yard touchdown at Oklahoma State (11/27/10).
- Among active players in the NCAA, Stills ranks
  No. 12 in receiving yards per game (68.1; min. 25
  games), tied for No. 16 in TD receptions (19), tied
  for No. 18 in receptions (176) and No. 19 in
  receiving yards (2,317).

# **Saunders Making Quick Impact**

- Playing in just five of nine games this season after transferring from Fresno State, junior wide receiver Jalen Saunders already ranks third on the team in receptions (29) and fourth in receiving yards (373).
   His 74.6 yards per game are second behind Stills.
- Against Notre Dame (10/27), Saunders tied an OU record with 15 catches and had 181 yards.

15-Reception Games in OU HistoryDatePlayerOpp.Rec./Yds./TD10/16/10Ryan BroylesIowa State15/182/110/27/12Jalen SaundersNotre Dame15/181/0

- He also broke the OU record for most receptions in a quarter with eight in the first quarter. The previous record was seven shared by Eddie Hinton (once) and Ryan Broyles (three times).
- Saunders 181 yards was the eighth-highest total by an OU player in school history and the most since Ryan Broyles' school record of 217 yards against Kansas in 2011.
- Saunders transferred to 0U after two seasons at Fresno State. He was a first-team All-WAC pick in 2011 after finishing with 1,065 yards and a conference-best 12 TD receptions on 50 catches. His 21.4 yards per catch was second nationally as he caught 10 passes that were 44 yards or longer and recorded 6 TDs of 50 yards or longer.

# **Clay Comes Through**

- Junior RB Brennan Clay ran for a TD and had his first career TD reception against Baylor (11/10). It was the second multi-TD game of his career, as he rushed for two TDs against Florida A&M (9/8).
- With an injury to starting RB Damien Williams, Clay got his first start of the season at lowa State (11/3). He responded by setting career highs in both rushes (24) and rushing yards (157). It was the first 100-yard game of his career as he broke marks of 15 rushes against Missouri (9/24/11) and 64 rushing yards against Tulsa (9/3/11).

# **Belldozer Returns**

- After 13 rushing TDs last year, sophomore QB Blake Bell and the Belldozer package has returned in 2012 with 10 rushing scores.
- Against Baylor (11/10), Bell scored on a 55-yard TD run. It was the longest by an OU QB since Patrick Fletcher's 58-yard rush vs. TCU (9/12/98) and the longest TD run by an OU QB since an 80-yarder by Eric Moore vs. Baylor (10/18/97).
- Bell surpassed his previous career high of 51 rushing yards in a game (lowa, 12/31/11) with his 55-yard touchdown run. He finished the game with five carries for 74 yards.
- Bell scored four rushing touchdowns against Texas (10/13) and now has six multi-rushing touchdown games in his career.

Offensive/Defensive Notes

# STOOPS' ERA DEFENSIVE TDs

-	^	4	•
,	u	ш	,

Javon Harris ......46-yd INT at Texas Tech (10/6)

# 2011

Jamell Fleming	. 56-yd FR vs. Texas (10/8)
David King	. 19-yd FR vs. Texas (10/8)
Demontre Hurst	55-yd INT vs. Texas (10/8)
Tom Wort22	-yd FR vs. Ball State (10/1)

# 2010

Tony Jefferson 22-yd INT vs. Connecticut (1/1/11)
Jamell Fleming 55-yard INT vs. Connecticut (1/1/11)
Ronnell Lewis 12-yard INT at Baylor (11/20)

### 2009

Brian Jackson ......52-yard FR vs. Texas A&M (11/14) Dominique Franks .....85-yard INT at Kansas (10/24) Frank Alexander .. FR in end zone vs. Idaho State (9/12)

# 2008

Dominque Franks.... 39-yard FR at Texas A&M (11/8) Dominque Franks.... 18-yard INT vs. Nebraska (11/1)

# 2007

Lendy Holmes	. 63-yard INT vs. Texas Tech (11/17)
Curtis Lofton	12-yard FR vs. Missouri (10/13)
Curtis Lofton	45-yard INT vs. Utah State (9/15)
Reggie Smith	61-yard FR vs. Miami (9/8)
Nic Harris	24-yard INT vs. North Texas (9/1)

# 2006

Marcus Walker .... 33-yd. INT vs. Boise State (1/1/07) Reggie Smith ....... 42-yd. INT vs. Baylor (11/18) Zach Latimer ... 22-yd. INT vs. Middle Tenn. St. (9/23)

### 2005

Chijioke Onyenegecha.	63-yd. INT vs. Neb. (10/29)
D.J. Wolfe	. 65-yd. INT vs. Kansas (10/15)
Clint Ingram	48-yd. INT vs. Tulsa (9/10)

### 2004

Lance Mitchell ..... 28-yd. FR vs. Kansas (10/23)

# 2003

Derrick Strait	17-yd. FR vs. Texas A&M (11/8)
Jonathan Jackson	21-yd. INT vs. Texas (10/11)
Eric Bassey	34-yd. INT vs. UCLA (9/20)

# 2002

Derrick Strait	. 75-yd. INT vs. Baylor (11/16)
Antonio Perkins	50-yd. INT vs. UTEP (9/14)
Michael Hawkins	45-yd. INT vs. UTEP (9/14)
Eric Bassey	45-yd. FR vs. Alabama (9/7)

# 2001

Teddy Lehman	2-yd. INT vs. Texas (10/6)
Roy Williams	18-yd. FR vs. Kansas State (9/29)
Cory Heinecke	69-yd. FR vs. Air Force (9/1)
Rocky Calmus	14-yd. FR vs. North Carolina (8/25)
Derrick Strait	47-yd. INT vs. North Carolina (8/25)

### 2000

J.T. Thatcher	85-yd. INT vs. Texas Tech (11/18)
Torrance Marshall	. 41-yd. INT vs. Texas A&M (11/11)
Derrick Strait	32-yd. INT vs. Nebraska (10/28)
Rocky Calmus	41-yd. INT vs. Texas (10/7)
Roy Williams	35-yd. INT vs. UTEP (9/2)

### 1999

Mike Woods ...43-yd. INT vs. Oklahoma State (11/27)

 He is the third player in OU history to score four touchdowns or more in a game twice in his career, joining Steve Owens (5) and Billy Sims (4). Bell also accomplished the feat at Baylor (11/19/11).

# Williams Continues to Wow

- A transfer from Arizona Western, junior running back Damien Williams has made his presence felt in his brief time at Oklahoma.
- Averaging 76.3 rushing yards per game,
   Williams is third in the Big 12.
- Against Baylor (11/10), Williams scored twice, bringing his total to nine touchdowns this year.
- It was his second multi-TD game of his career after scoring four against Florida A&M (9/8).
- He rushed for 167 yards on 22 carries against Texas (10/13), his third career 100-yard game.
- The 167 rushing yards were the most by an OU player since Demarco Murray ran for 208 yards against Utah State (9/4/10).
- Williams' 95-yard touchdown rush against UT
  was the third run in school history, trailing only
  Jeff Frazier (North Texas, 11/23/95) and Buck
  McPhail (Kansas State, 11/3/51) who each
  recorded 96-yard rushes. It was also the longest
  rush in Red River Rivalry history, the secondlongest in the FBS this season and the fourthlongest offensive play in OU history.

# **Longest Runs in OU History**

Yds.	Player	Opponent
96	Buck McPhail	Kansas State, 1951
	Jeff Frazier	North Texas, 1995
95	<b>Damien Williams</b>	Texas, 2012

- Williams has scored on runs of 65, 89 and 95-yards this year. The only other FBS player with 3 or more rushing TDs of 65+ yards is Northern Illinois' Jordan Lynch, also with three.
- Williams showed an added element to his game against Texas Tech (10/6), catching a career-high 6 passes for 82 yards, including a 38-yard reception, in his first career start.
- After finishing with 10 carries for 103 yards and a touchdown at UTEP (9/1) in his OU debut, Williams gained 156 rushing yards and four touchdowns against Florida A&M (9/8).
- Williams' 156 yards rushing were the most in a home debut in OU history, passing Dominique Whaley's 131 yards vs. Tulsa (9/3/11).

- Williams is the first Sooner to score at least one touchdown in each of the first two games of his career since Ryan Broyles did so against Chattanooga (9/6/08) and Cincinnati (9/13/08).
- Williams is the first Sooner to register 100-yard rushing games in each of the first two games of his OU career since Adrian Peterson rushed for 100 yards against Bowling Green (9/4/04) and 117 against Houston (9/11/04).
- Williams had the first back-to-back 100-yard rushing games for OU since DeMarco Murray did so against Texas (115 yards, 10/2/10) and lowa State (112 yards, 10/16/10).

# Millard is the Man

- Against Texas (10/13), junior fullback Trey
  Millard had five receptions for 119 yards and a
  touchdown, easily surpassing his previous career
  highs of three receptions and 39 receiving yards.
- Millard had a 73-yard reception, the longest pass play by an OU player in Red River Rivalry history, surpassing Buddy Leake's 65-yarder in 1953. It was also the seventh-longest pass play by a Sooner running back in OU history.

# **Shepard Shines in First Season**

- Sterling Shepard started for the first time in his Sooner career against Kansas State (9/22) and set career highs with seven receptions for 108 yards, leading all receivers.
- Shepard became the seventh freshman in OU history to go over 100 yards receiving. OU freshmen have accomplished the feat eight times overall. Ryan Broyles was the previous freshman to do so, gaining 141 yards at Cincinnati (9/6/08).
- Shepard's 108 receiving yards tied him with Mark Clayton (vs. Baylor, 10/20/01) and Tinker Owens (vs. Nebraska, 11/23/72) for fourth-most receiving yards by a freshman.
- Shepard is tied for second on the team with three touchdown receptions, is third with 387 receiving yards and fourth with 28 receptions.

# **About the Defense**

- Oklahoma has ranked in the top 16 in the nation in total defense eight of the last 11 years.
- OU has forced at least one turnover in 156 of 182 games over the last 14 seasons 86% of games played in that span.
- The Sooner defense has at least one interception in 73% of its games (133 of 182) under Stoops.
- Oklahoma has 13 shutouts under Bob Stoops.
- Under Stoops, the OU defense has given up an average of just 18.4 points per game.
- The defense has allowed less than 100 rushing yards per game in five of the last 11 seasons.

# SPECIAL TEAMS SCORING PLAYS

During the Stoops era ...

### 2012

- Justin Brown 90-yard PR vs. Kansas (10/20) (TD)
- Roy Finsh 100-yard KOR vs. Kansas (10/20) (TD)

### 2010

- Fumble on KOR out of end zone at Baylor (11/20) (safety)
- Corey Nelson blocked punt at Texas A&M (11/6) (safety)
- Javon Harris blocked punt vs. Colorado (10/30) (safety)

### 2009

• R. Broyles 87-yd. PR vs. Oklahoma State (11/28) (TD)

### 2008

• Ryan Broyles 68-yard PR vs. Kansas State (10/25) (TD)

### 2007

- DeMarco Murray 91-yard KOR vs. Baylor (11/10) (TD)
- DeMarco Murray 81-yard KOR vs. Tulsa (9/20) (TD)

### 2006

- Juaquin Iglesias 88-yard KOR vs. Baylor (11/18) (TD)
- Jason Carter blocked punt vs. Missouri (10/28) (safety)
- Reggie Smith 61-yard PR vs. Middle Tenn. (9/23) (TD)

### 2004

- Mark Clayton 50-yard PR vs. Oklahoma State (10/30) (TD)
- Antonio Perkins 51-yard PR vs. Houston (9/11) (TD)

### 2003

- Antonio Perkins 69-yard PR vs. Missouri (10/18) (TD)
- Mark Bradley 100-yard KOR vs. Iowa State (10/4) (TD)
- Antonio Perkins three PR for TD (74, 84, 65) vs. UCLA (9/20)
- Faked PAT, Matt McCoy rush vs. Fresno State (9/13) (2 pt.)

### 2002

- Antonio Perkins 51-yard PR vs. Wash. St. (1/1/03) (TD)
- Will Peoples recovered BP vs. Texas Tech (11/23) (TD)
- Terrance Simms recovered BP vs. lowa State (10/19) (TD)
- Fake FG, C. Chester 14-pass fr. H M. McCoy vs. MU (10/5) (TD)
- Antonio Perkins 82-yard PR vs. UTEP (9/14) (TD)
- Antonio Perkins 91-yard PR vs. Tulsa (8/30) (TD)

# 2001

- Fake FG, K Tim Duncan 10-run vs. Texas A&M (11/10) (TD)
- Fake P, H. Wall 33-pass fr. A. Savage vs. KSU (9/29) (TD)
- Antwone Savage 88-yard KOR vs. N. Carolina (8/25) (TD)

# 2000

- J.T. Thatcher 60-yard PR vs. Baylor (11/4) (TD)
- J.T. Thatcher 66-yard PR vs. Arkansas State (9/9) (TD)

### 1999

- Brandon Daniels 89-yd. KOR at Notre Dame (10/2) (TD)
- Fake FG, KT. Duncan 4-pass fr. P. Fletcher vs. Texas (10/9) (TD)
- Jarrail Jackson 70-yard PR vs. Missouri (11/6) (TD)
- J.T. Thatcher 81-yard PR vs. Oklahoma State (11/27) (TD)

# **Back to the Future**

- OU associate head coach and defensive coordinator Mike Stoops is back on the coaching staff after quiding the OU 'D' from 1999-03.
- In his first stint at OU, four of Stoops' five defenses finished No. 7 or better nationally in scoring defense and top 10 for total defense.
- From 2000-03, Stoops' defenses also finished in the top 25 in pass defense and rush defense every season and in pass efficiency defense and turnovers forced twice.
- In addition, Stoops is the only coach to have an athlete win both the Nagurski and Thorpe awards in the same season, doing so twice with Roy Williams in 2001 and Derrick Strait in 2003.

# No Fly Zone

- Oklahoma leads the Big 12 and is eighth in the nation in passing defense, yielding just 170.2 yards per game.
- Only two of OU's nine opponents have passed for 200+ yards this season. The other seven have each thrown for 191 yards or less.
- The OU defense held Baylor (11/10) to season lows in total offense (424 yards) and passing yards (172 yards) and tied the Bears' season low in pass completions (12). Baylor averaged 581.5 yards of total offense, 392.1 passing yards and 25.9 completions per game entering the game.
- OU held Baylor QB Nick Florence to 172 passing yards, a season low (previously 289 vs. TCU).
   Florence averaged 377.4 ypg coming into the game, the top mark in the nation.
- The OU defense held UTEP to just 48 yards passing in the season opener (9/1), the fewest passing yards allowed by the Sooners since Oklahoma State had 47 (11/28/2009).
- Under Bob Stoops, the Sooners are 83-8 when limiting teams to 200 yards passing or less.
- OU is the only Big 12 school to not allow an opponent or an individual to throw for over 300 yards in a game this year.

# Interceptions in Bunches

- OU went to Texas Tech (10/6) with 1 interception in 2012, but has eight picks in the last six games: 3 vs. TTU, 2 vs. Texas (10/13), 2 vs. Kansas (10/20) and 1 at lowa State (11/3).
- The 3 picks against TTU were the most by OU since it had 3 vs. Texas A&M (11/5/2011).
- In that stretch, Javon Harris has three interceptions, Tony Jefferson and Aaron Colvin each have two and Jamarkus McFarland has one.

# Harris the Ball-Hawk

 Javon Harris has three of the eight Oklahoma interceptions over the last five games.

- After returning a pick 46 yards for his first defensive touchdown against Texas Tech (10/6), Harris matched a career high with two interceptions against Kansas (10/20). Harris also had two INTs against Florida State (9/17/11).
- Harris is tied for 10th in the NCAA with four interceptions and has seven career interceptions.
- Harris finished with a team high and career-high 14 tackles for his third career double-digit tackle game (second of the season).

# **Jefferson Strong in the Secondary**

 With a team-high 79 tackles through nine games, junior safety Tony Jefferson is on pace for the second-most tackles by a defensive back in OU history. With an average of 8.8 stops per game, Jefferson is on pace to finish with 114.

Tackles in a Season by OU Defensive Backs			
Tackles	Player	Year	
120	Rodney Rideau	1999	
107	Roy Williams	2001	
105	Gana Joseph	1998	
105	Gana Joseph	1996	
102	Jonathan Nelson	2010	

- Jefferson totaled 11 tackles against Baylor (11/10), his fifth double-digit tackle game of the season and sixth of his career.
- Jefferson tallied 14 tackles against Kansas State (9/22), the most tackles by a Sooner since defensive back Quinton Carter had 17 tackles vs. Texas Tech (11/13/10).
- Jefferson (14) and Javon Harris (career-high 12) became the first OU DBs to both have doubledigit tackle totals in the same game since Jemell Fleming and Jonathan Nelson accomplished the feat against Texas A&M (11/6/10).
- Jefferson is fifth in the Big 12 with 8.8 tackles per game.

# **Defensive TDs at 43 in Stoops Era**

- With a defensive touchdown at Texas Tech (10/6/12), Oklahoma now has 43 in Bob Stoops' 13+ seasons.
- Thirteen of those TDs came via a fumble return.
- The defense has scored at least one touchdown in all of Stoops' 14 seasons.

# **About the Special Teams**

Oklahoma's special teams under Bob Stoops ...

- There have been 29 special teams touchdowns.
- Those 29 have come via five different kinds of plays -- punt returns, fake field goals, blocked punts, kickoff returns and a fake punt. Special teams also owns four safeties in that span.
- Oklahoma has returned eight kickoffs and 17 punts for touchdowns and has blocked 28 kicks.

Special Teams Notes 10



# **COLLEGE GAMEDAY RETURNS TO OU**

The appearance from ESPN's *College GameDay* on Oct. 27 marked the 28th time the show has been on site for Oklahoma games since 1995. Only Florida (34) and Ohio State (30) have been featured more times nationally than OU. The Sooners have posted a 19-9 record in those games which traditionally involve matchups between highly-ranked teams.

# **TOTAL GAMEDAY APPEARANCES**

TEAM	APPEARANCES
Florida	34
Ohio State	30
OKLAHOMA	28
Florida State	24
Alabama	23
Michigan	23
	Florida Ohio State OKLAHOMA Florida State Alabama

# **BIG 12 STANDINGS**

TEAM	BIG 12	PCT.	OVERALL	PCT.
Kansas State	7-0	1.000	10-0	1.000
OKLAHOMA	5-1	.833	7-2	.778
Texas	5-2	.714	8-2	.800
Oklahoma State	4-2	.667	6-3	.667
Texas Tech	4-3	.571	7-3	.700
TCU	3-4	.429	6-4	.600
West Virginia	2-4	.333	5-4	.556
Iowa State	2-5	.286	5-5	.500
Baylor	1-5	.167	4-5	.444
Kansas	0-7	.000	1-9	.100

# This Week in the Big 12 (All time Central)

#23 Texas Tech at Oklahoma State (FSN)	2:30 p.m.
#13 Oklahoma at West Virginia (FOX)	6 p.m.
Iowa State at Kansas (FSN)	6 p.m.
#2 Kansas State at Baylor (ESPN)	7 p.m.

# **Many Happy Returns**

Information on returns during the Stoops era ...

- Kickoff Returns --115 returns of 25 yards or more with eight touchdowns.
- Punt Returns -- 73 returns of 15 or more yards with 17 touchdowns.
- Interception Returns -- 94 returns of 10 or more yards with 25 touchdowns.
- Fumble Returns -- 9 returns of 15 or more yards with 12 touchdowns.

# **Very Special Teams**

 Oklahoma ranks fifth in the NCAA in kick returns (28.6) and eighth in punt returns (15.4), one of two schools in the top eight of both categories:

Rank	Team	KR Avg.
1.	Rutgers	30.40
2.	Middle Tenn. St.	29.59
3.	Kansas State	29.04
4.	Tulsa	28.77
5.	<b>Oklahoma</b>	28.59
э.	Okialiollia	20.57
<b>6</b> .	Utah	28.52
6.	Utah	28.52

Rank	Team	PR Avg.
1.	Boston College	25.00
2.	Kansas State	23.77
3.	Northwestern	19.06
4.	Nevada	18.92
5.	Missouri	16.17
6.	Iowa State	16.14
7.	Oregon	15.47
8.	Oklahoma	15.40

 The 28.6 average on kick returns would sit second all-time at OU, behind the single-season record of 31.6 average set in 1980.

# **Historic Night for Special Teams**

- Against Kansas (10/20), OU scored on a punt return and a kickoff return in the same game for the first time in school history as Justin Brown returned a punt 90 yards for a score and Roy Finch had a 100-yard kickoff return TD.
- Brown's 90-yard punt return was the fifth-longest in OU history and the longest since Antonio Perkins' 91-yard return vs. Tulsa (8/30/02).
- It also marks the third-longest in the FBS this year.
- The last Sooner to return a punt for a touchdown was Ryan Broyles vs. Oklahoma State (11/28/09), who went 87 yards.
- Finch's kickoff return touchdown was the 15th in school history and tied for the longest with Buster Rhymes (vs. Kansas State, 1980) and (Mark Bradley vs. Iowa State, 2003).

- The last kickoff return for a touchdown before Finch's was DeMarco Murray, who had a 91-yarder against Baylor (11/10/07).
- Finch's return was the fourth 100-yard play in school history (three kick returns, one INT return).
- The returns marked the first time the Sooners registered two plays of 90+ yards in the same game in team history.
- With 108 kickoff return yards and 112 punt return yards, 0U recorded 100 or more yards in both return categories for the second time in school history. The only other time was vs. Pittsburgh (10/4/52) when the Sooners had 115 punt return yards and 102 kickoff return yards.

# **Way Good at Punter**

- Tress Way is third among active punters in the FBS with 233 career punts and 10,186 yards. Way also ranks No. 8 among active punters with a 43.7 yards per punt average.
- His career average currently ranks No. 1 in OU history with a season left to play, just ahead of Jeff Ferguson (1998-01) at 42.5 ypp.
- Way had a 71-yard punt in the first quarter at Texas Tech (10/6). It was a season long and ties as the third-longest of his career.

# **Hunnicutt Through the Uprights**

- Michael Hunnicutt has made 10-of-11 field goals in 2012 with a long of 42 against Texas Tech (10/6).
- His 90.9 conversion percentage leads the Big 12 and is tied for sixth in the nation.
- After missing a 44-yarder to start the year, he has made his last 10 successfully.
- Hunnicutt has made two field goals in four games this year, giving him seven multi-field goal games in his career. He is now 31-of-35 in his career overall.

# What Can Brown Do For You?

- Senior wide receiver Justin Brown ranks fifth in the NCAA, averaging 16.2 yards per punt return.
- Brown set a career-high with 108 punt return yards against Kansas (10/20), including the first touchdown in his career. It still stands as the ninthhighest total in the FBS this season.
- It's the second time Brown eclipsed the 100-yard mark this year. He also returned three punts for a 102 yards against Florida A&M (9/8), which made him the first player since Ryan Broyles had 209 yards vs. Oklahoma State (11/28/09) to go over the 100-yard mark.
- Brown is the only player in the NCAA this year with multiple 100+ yard punt return games.

# **Best Program of the BCS Era**

The Sept. 17, 2012, "Franchise Issue" of ESPN The Magazine sought to find the best program in the BCS era. Sooners fans will be pleased with the results as Oklahoma was chosen as the No. 1 team.



# Top 5 Progams of the BCS Era

- 1. OKLAHOMA
- 2. Ohio State
- 3. Alabama
- 4. LSU
- 5. Texas

ESPN the Magazine created three major categories of FBS success (on-field success, off-field success, traditions of success), then split them into nine factors (see below). Oklahoma ranked near the top in almost every category:

- Strength of Schedule (No. 1) Average strength of schedule since 2003.
- Stadium Edge (No. 2) SportsNation poll results for game-day experience; home win percentage; differential between home and road win percentages.
- Title Track (No. 2) National titles [since 1936, emphasizing BCS era]; BCS bowl bids and wins; league titles; years in final AP Top 25 poll and AP top 10.
- Head Coach (No. 3) Tenure [CFB and NFL]; winning percentage; average turnover margin and average penalties per game [all since 2001].
- Player Success (No. 7) NFL draft picks [weighted by round]; Heisman winners [all].
- Recruiting (No. 10) Total ESPN 150 signees [since 2007].
- Football Revenue (No. 12) 2010 figures, per U.S. Department of Education.
- Academics (No. 33) US News and World Report ranking in 2012; Academic Progress Rate in 2010-11.
- NCAA Violations (Grade: B) Grade based on severity of sanctions since 1998.



# THE PROGRAM

- Oklahoma's all-time record stands at 828-309-53 (.718) in 117 seasons.
- Since WWII, OU leads the nation with 584 victories.
- The Sooners have captured seven national championships (1950, 1955, 1956, 1974, 1975, 1985, 2000).
- OU has 45 bowl appearances (No. 7 nationally) with 27 bowl victories (No. 4 nationally) and an all-time record of 27-17-1 (.611).
- OU has 43 conference championships, including seven Big 12 titles overall (no other school has more than three).
- Oklahoma is the only program in FBS history to have four coaches with 100 or more wins.
- With a 69-13 win over Florida A&M (9/8/12),
   Oklahoma became the first program in college
   football history to break the 32,000-mark in
   all-time points scored. No program has scored
   more points than OU.
- OU has 153 All-Americans and 73 consensus All-Americans, including NCAA career receptions leader Ryan Broyles in 2011.
- Under Stoops, OU has had 33 All-Americans, including 23 consensus. Of the 33 players, 15 were on offense, 16 on defense and two on special teams spanning 14 different positions.
- Oklahoma boasts five Heisman winners.
   Sooners have also won the Bednarik (1), Butkus (4), Camp (4), Lombardi (3), Maxwell (2),
   Nagurski (2), O'Brien (3), Outland (5), Tatupu (1), Thorpe (3) and Unitas (1).

- Sooner teams have gone undefeated 14 times in program history, the latest being in 2000.
- Oklahoma's 47-game win streak from 1953-57 is still the NCAA D-I record.
- Oklahoma has had 102 Academic All-Big 12 honorees under Stoops.
- The Sooners have gone 80-5 at home in Stoops' 14 seasons. In all, Oklahoma has won 81 percent of its home games since Gaylord Family – Oklahoma Memorial opened in 1923.
- Oklahoma has played in front of 85 consecutive home sellouts - every game of Stoops' tenure.
- Including the seven Sooners picked in the 2012 NFL Draft, OU has had 357 players picked alltime in the draft.
- Oklahoma has 42 first-round picks, including three No. 1 overall selections.
- In 2010, Sooners were chosen with three of the first four picks in the draft, with QB Sam Bradford at No. 1, DT Gerald McCoy at No. 3 and OT Trent Williams at No. 4.
- Bob Stoops' career average of 10.7 wins per year is tops among active FBS head coaches with at least 10 years of experience.
- Stoops is the only active head coach on the FBS level to have reached a bowl game in each of his first 13 seasons. Georgia's Mark Richt (11) comes in second.
- Of the 13 bowls, eight have been BCS bowl games and four have been for the BCS title.

# GAYLORD FAMILY – OKLAHOMA MEMORIAL STADIUM

Field Name	0wen Field
Field	Natural Grass
Official Capacity	82,112
Capacity Rank (nation)	15th
Capacity Rank (Big 12)	2nd
First Year	1923
OU's Record at Stadium	. 363-81-15 (.807)
Record Under Stoops	80-5 (.941)
Most Consecutive Wins	39 (2005-11)
Sellout Streak	85 (1999-pres.)

# **SCORING MARGIN AT HOME**

Year	OU	Орр.	Margin
2012	39.0	.21.6	+17.4
2011	42.0	.20.0	+22.0
2010	40.8	.13.7	+27.1
2009	46.0	7.8	+38.2
2008	52.7	.19.7	+33.0
2007	52.9	13.0	+39.9
2006	35.3	.12.2	+23.1
2005	33.2	.21.2	+12.0
2004	38.8	.11.7	+27.1
2003	50.3	11.4	+38.9
2002	45.3	.11.7	+33.6
2001	35.9	.16.7	+19.2
2000	39.0	13.0	+26.0
1999	44.4	4.6	+39.8

# 14-2 AT HOME AGAINST RANKED FOES UNDER STOOPS

Prior to a 24-19 loss to No. 15 Kansas State (9/22), Oklahoma had won 14 straight games against ranked teams at home, a streak that began in head coach Bob Stoops' first season. OU had outscored its opponents by an average score of 43-16 entering the matchup against the Wildcats.

10/27/12#5 Notre Dame	L	13-30
9/22/12#15 Kansas State	L	19-24
9/11/10#17 Florida State	W	47-17
11/28/09#11 Oklahoma State	W	27-0
11/22/08#2 Texas Tech	W	65-21
10/18/08#16 Kansas	W	45-31
9/27/08#24 TCU	W	35-10
10/13/07#11 Missouri		
11/1/03#14 Oklahoma State	W	52-9
10/18/03#24 Missouri	W	34-13
11/23/02#24 Texas Tech	W	60-15
11/2/02#13 Colorado	W	27-11
10/19/02#9 lowa State	W	49-3
9/29/01#11 Kansas State	W	38-37
10/28/00#1 Nebraska	W	31-14
10/23/99#13 Texas A&M	W	51-6
, == ,		

# **TOP TEN CROWDS**

Attn.	Opponent (Result)	Date
86,031	. Notre Dame (L, 30-13)	10/27/12
85,709	. Texas A&M (W, 41-25)	11/5/11
85,646	. Texas Tech (W, 65-21)	11/24/08
85,630	. Florida State (W, 47-17)	9/11/10
85,606	. Oklahoma State (W, 27-0).	11/28/09
85,547	. Missouri (W, 38-28)	9/24/11
85,357	. Miami (W, 51-13)	9/8/07
85,313	. Texas Tech (W, 34-24)	11/4/06
85,276	. Kansas State (L, 24-19)	9/22/12
85,241	. Kansas (W, 45-31)	10/18/08

# **GAYLORD FAMILY – OKLAHOMA MEMORIAL STADIUM**

# **Home Dominance Under Stoops**Records

- The Sooners are 80-5 on Owen Field under Stoops.
- OU is 69-5 when ranked and 11-0 when unranked at home
- Oklahoma is 34-2 in non-conference games at home under Stoops and 46-3 in Big 12 games.
- OU is 49-0 under Stoops when scoring 40 points or more at home and 36-0 at home when allowing 10 points or fewer.

# **Streaks**

- Oklahoma has wins over top 10 teams including No. 1 Nebraska (2000), No. 2 Texas Tech (2008) and No. 9 Iowa State (2002) during that time.
- From 2005-11, Oklahoma won 39 straight home games, a stadium record.
- The streak was the fifth-longest home win streak in the modern football era. OU has been sold out at home for every game of the Stooops era, a school-record of 84 consecutive games.
- Under Stoops, OU won its first 17 home games stretching almost over his first three seasons from 1999-01.
- The Sooners also had a 19-game streak under Stoops from 2002-04.

# **Margin of Victory**

- The Sooners have posted 10 shutouts against incoming opponents, including three against Big 12 foes.
- Oklahoma's biggest wins are a 77-0 defeat of Texas A&M (11/8/03) and a 68-0 win over UTEP (9/14/02).
- OU's average margin of victory at home has been 22 points or higher each of the past six seasons and 11 of 13 seasons under Stoops.
- OU's five losses at home in the last 14 seasons have come by a combined 35 points, an average of 7.0 points per game.
- Only one game has gone into overtime, a 37-30 OU win vs. Baylor (10/22/05).

# **Attendance Lately**

- OU's average attendance last season was 103.7% of Memorial Stadium's official capacity.
- Only Oregon, TCU, Nebraska and Texas A&M had higher percentages over capacity.
- In 2011, Oklahoma ranked No. 13 nationally in average attendance at 85,161.

# **Record-Setting Attendance**

- Oklahoma has drawn 6,453,276 fans for Bob Stoops' 85 home games (started in 1999) and all have been sold out.
- The current string of sellouts is the longest in school history, eclipsing a mark of 69 from 1971-84.
- A school-record 86,031 fans witnessed Oklahoma's home game against Notre Dame (10/27), the largest crowd ever to witness a sporting event in the state of Oklahoma.
- In 2011, Oklahoma fans set a record for average season attendance at 85,161.
- OU has exceeded the seating capacity of 82,112 at Gaylord Family — Oklahoma Memorial Stadium in 52 straight games.
- The top nine seasons for home attendance at Oklahoma have been during Stoops' tenure as head coach.
- Of the top 10 crowds at Gaylord Family –
   Oklahoma Memorial Stadium, all have come in the past six years.

# **Home Winning Percentage**

Since the start of the 1999 season, Bob Stoops' first season at OU, Oklahoma is second nationally in home winning percentage at .941, holding a record of 80-5 over that span.

	Team	Record	Win %
1.	Boise State	83-3	.965
2.	OKLAHOMA	80-5	.941
3.	Ohio State	85-13	.867
4.	TCU	69-11	.863
5.	Virginia Tech	78-13	.857



Re	cord Watch		
CAREER RECORD WATCH			
Red	ceptions		
1.	Ryan Broyles	2008-11	349
2.	Mark Clayton	2001-04	221
3.	Juaquin Iglesias	2005-08	202
4.	KENNY STILLS	2010-pres.	176
Red	ceiving Yards		
1.	Ryan Broyles	2008-11	4,586
2.	Mark Clayton	2001-04	3,241
3.	,	2005-08	2,861
4.	KENNY STILLS	2010-pres.	2,317
_			
	ıchdown Receptior		
1.	Ryan Broyles	2008-11	45
2.	Mark Clayton	2001-04	31
3.	Jermaine Gresham	2006-08	26
4.	Malcolm Kelly	2005-07	21
5.	Juaquin Iglesias	2005-08	19
	KENNY STILLS	2010-pres.	19
Net	t Punting Average		
1.	TRESS WAY	2009-pres.	43.7
2.	Jeff Ferguson	1998-01	42.5
Sac	:ks by a Linebacker		
1.	Rocky Calmus	1998-01	14.0
5.	•	2002-06	10.5
6.	5 players	multiple	7.0
٠,	TOM WORT	2010-pres.	7.0
12.	COREY NELSON	2010-pres.	6.5
		·	
-			

**Pass Deflections Derrick Strait** 

**Roy Williams** 

Mike Woods

2.

3.

2000-03

1999-01

1996-99

**DEMONTRE HURST 2010-pres.** 

55

44

37

31

# Climbing the NCAA Career Records

Going into his senior season, Landry Jones is already ranked in the top 10 on multiple NCAA career lists and could move up the ranks quickly:

# **Passing Yards**

			4- 4-4
3.	Graham Harrell, Texas Tech	2005-08	15,793
2.	Timmy Chang, Hawaii	2000-04	17,072
1.	Case Keenum, Houston	2007-11	19,217

# 4. LANDRY JONES, OKLAHOMA 2009-pres. 15,070

# **Passing Yards Per Game**

12.	LANDRY JONES, OKLAHOMA	2009-pres.	307.5
11.	Brandon Weeden, Okla. St.	2008-11	308.7
10.	Doug Gaynor, Long Beach St.	1984-85	308.8
9.	Mike Perez, San Jose State	1986-87	309.7
8.	Chris Vargas, Nevada	1992-93	318.0
1.	Tim Rattay, Louisiana Tech	1997-99	386.2

# **Touchdown Passes**

10.	LANDRY JONES, OKLAHOMA	2009-pres.	111
9.	Colt McCoy, Texas	2006-09	112
8.	Danny Wuerffel, Florida	1993-96	114
7.	Tim Rattay, Louisiana Tech	1997-99	115
6.	Timmy Chang, Hawaii	2000-04	117
5.	Ty Detmer, BYU	1988-91	121
1.	Case Keenum, Houston	2007-11	155

# **Total Offense**

7.	LANDRY JONES, OKLAHOMA	2009-pres.	14.708
6.	Colt Brennan, Hawaii	2005-07	14,740
5.	Colt McCoy, Texas	2006-09	14,824
4.	Graham Harrell, Texas Tech	2005-08	15,599
3.	Dan LeFevour, Central Mich.	2006-09	15,853
2.	Timmy Chang, Hawaii	2000-04	16,910
1.	Case Keenum, Houston	2007-11	20,114

# **Total Offense Per Game**

16.	LANDRY JONES, OKLAHOMA	2009-pres.	300.2
15.	Brandon Weeden, Okla. St.	2008-11	303.7
14.	Doug Gaynor, Long Beach St.	1984-85	305.0
1.	Colt Brennan, Hawaii	2005-07	387.9

# This Record's Already Taken

After three years, Jones holds multiple OU records and will look to add to his total this year.

Passing Yards, Passing Attempts, Passing Completions, 300-Yard Games, 400-Yard Games, Touchdown Passes, Total Offense, Starts

# Season

Passing Attempts, Pass Completions, 400-Yard Games



# **OKLAHOMA CAREER RECORDS**

Winc	hv a	Ouarterback
VVIIIS	บงส	vuar tervack

Wi	ns by a Quarterbac	k		
1.	<b>LANDRY JONES</b>	2009-pres.	36	
2.	Steve Davis	1973-75	32	
Pas	ssing Yards			
1.	LANDRY JONES	2009-pres.	15,070	
2.	Sam Bradford	2007-09	8,403	
Tou	uchdown Passes			
1.	<b>LANDRY JONES</b>	2009-pres.	111	
2.	Sam Bradford	2007-09	88	
Pas	ss Completions			
1.	<b>LANDRY JONES</b>	2009-pres.	1,247	
2.	Josh Heupel	1999-00	654	
Pas	ss Attempts			
1.	<b>LANDRY JONES</b>	2009-pres.	1,974	
2.	Josh Heupel	1999-00	1,025	
Pass Completion Percentage				
1.	Sam Bradford	2007-09	.676	
2.	Josh Heupel	1999-00	.638	
3.	Jason White	1999-04	.633	
4.	LANDRY JONES	2009-pres.	.632	




**VOTE for LANDRY** at seniorCLASSaward.com

Landry Jones is among 30 NCAA FBS studentathletes who were selected as candidates for the 2012 Senior CLASS Award® in collegiate football. To be eligible, a student-athlete must be an NCAA Division I FBS senior and have notable achievements in four areas of excellence - community, classroom, character and competition.

Ten names will be placed on the official ballot. Ballots will be distributed through a nationwide voting system to media, coaches and fans.

Team Notes



# SOONERS IN SI

For the 32nd time, Sports Illustrated featured the Sooners by putting senior QB Landry Jones on one of five regional covers for its college football preview issue. The magazine tabbed Jones as one of its Heisman hopefuls in the issue.

SI also named junior offensive lineman Gabe Ikard and junior defensive back Tony Jefferson to its preseason second-team All-America squad.

Ikard was named to the Outland Trophy watch list earlier this year. Playing at left guard and center, Ikard earned third team All-America accolades from the Associated Press and Yahoo! in addition to receiving first-team All-Big 12 honors and second-team Academic All-America recognition.

Jefferson, who has also been named to the Bednarik, Camp, Nagurski and Thorpe watch lists, led the Sooners with four interceptions and was third on the squad with 74 tackles in 2011 to earn honorable mention All-Big 12.

# WATCH THESE GUYS

# Sooners on award watch lists ...

AFCA Good Works (preseason)	Jones
Bednarik Award (preseason)	Hurst, Jefferson
Biletnikoff Award (preseason)	Stills
Butkus Award (preseason)	Wort
Camp Award (preseason)	Jefferson, Jones, Stills
Groza Award (semifinalist)	Hunnicutt
Hendricks Award (preseason)	Washington
Lombardi Award (preseason)	Habern, Ikard, Nelson
Manning Award (preseason)	Jones
Maxwell Award (preseason)	Jones, Stills, Whaley
Nagurski Award (preseason)	Hurst, Jefferson, Wort
O'Brien Award (preseason)	Jones
Outland Trophy (preseason)	Habern, Ikard
Rimington Trophy (preseason)	Habern
Thorpe Award (semifinalist)	Jefferson

# Climbing the Big 12 Career Records

In addition to the NCAA records (page 12), Landry Jones is also climbing his way up the Big 12 record book and ranks in the top three in several categories:

# **Plays**

5.	LANDRY IONES OKLAHOMA	2009-nres	2 046
4.	Colt McCoy, Texas	2006-09	2,092
3.	Graham Harrell, Texas Tech	2005-08	2,124
2.	Kliff Kingsbury, Texas Tech	1999-02	2,156
1.	Brad Smith, Missouri	2002-05	2,283

### **Total Offense**

3.	LANDRY JONES, OKLAHOMA	2009-pres.	14,708
2.	Colt McCoy, Texas	2006-09	14,824
1.	Graham Harrell, Texas Tech	2005-08	15,611
1	Craham Harroll Toyas Tash	2005 00	15 6

# **Passing Yards**

-			
<ol> <li>Graham Har</li> </ol>	rell, Texas Tech	2005-08	15,793

# 2. LANDRY JONES, OKLAHOMA 2009-pres. 15,070

# **Passing Attempts**

2.	<b>LANDRY JONES, OKLAHOMA</b>	2009-pres.	1,974
1.	Graham Harrell, Texas Tech	2005-08	2,011

# **Passing Completions**

2.	LANDRY JONES, OKLAHOMA	2009-pres.	1,247
1.	Graham Harrell, Texas Tech	2005-08	1,403

Pas	Passing Touchdowns			
1.	Graham Harrell, Texas Tech	2005-08	134	
2.	Colt McCoy, Texas	2006-09	112	
3.	LANDRY JONES, OKLAHOMA	2009-pres.	111	



# **SOONERS IN THE NFL**

The 2012 NFL season opened with 24 former Sooners on active rosters, injured reserve (IR), practice squad (PS) and the Physically Unable to Perform List (PUP).

- Carolina

Danuar (ID)

DE Frank Alexander

DE Jaramy Paul

OT Trent Williams

DΕ	Jeremy Beal	-	Denver (IK)
QB	Sam Bradford	-	St. Louis
OT	Cory Brandon	-	Chicago (PS)
OT	Jammal Brown	-	Washington (PUP)
WR	Ryan Broyles	-	Detroit
FS	Quinton Carter	-	Denver
0G	Chris Chester	-	Washington
LB	Keenan Clayton	-	Oakland
DE	Auston English	-	Cleveland (IR)
CB	Jamell Fleming	-	Arizona
TE	Jermaine Gresham	-	Cincinnati
TE	James Hanna	-	Dallas
PK	Garrett Hartley	-	New Orleans
0G	Davin Joseph	-	Tampa Bay (IR)
DE	Ronnell Lewis	-	Detroit
LB	Travis Lewis	-	Detroit
OT	Phil Loadholt	-	Minnesota
LB	Curtis Lofton	-	New Orleans
DT	Gerald McCoy	-	Tampa Bay
RB	DeMarco Murray	-	Dallas (pictured)
RB		-	Minnesota
OT	Donald Stephenson	-	Kansas City

# Sooner Sports TV

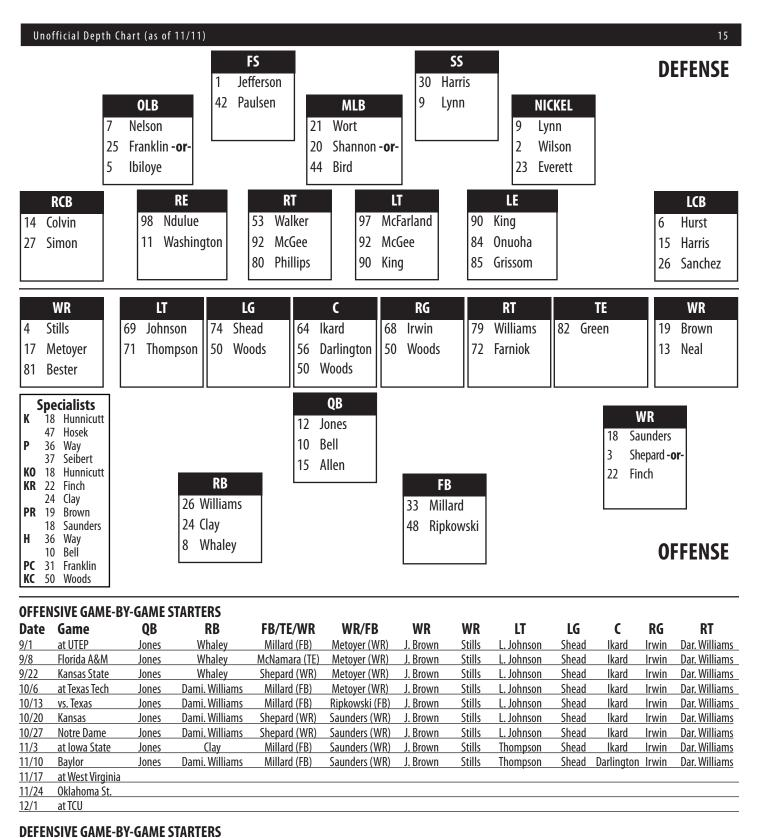
- Oklahoma and FOX Sports have agreed to a 10-year multimedia programming partnership featuring "Sooner Sports TV powered by FOX Sports."
- This multi-platform network that provides for immediate and wide distribution of at least 1,000 hours of Sooner sports programming annually on a variety of FOX Sports outlets
- "Sooner Sports TV powered by FOX Sports" has an immediate distribution reach of approximately 9 million TV homes in Oklahoma, Texas, Arkansas and Louisiana with potential for future growth."
- OU Director of Athletics Joe Castiglione: "This really gives us the best of all possible worlds. We'll have substantial OU branding and programming along with immediate and full distribution for fans throughout Oklahoma, Texas, our region through a variety of FOX platforms. The exciting part is it also gives us a chance to grow along with our media partner. We really thought this approach would serve our fans the best way possible."



Washington

# OU Football on Sooner Sports TV

oo rootban on sooner sports iv											
Date Time	Program	Channel									
11/12 Noon	FB Press Conference	FSOK/FCS									
3 p.m.	OU Review: FB vs. Baylor	FSOK									
11/13 7 p.m.	Sooner Sports Talk	FSOK/FCS									
11/15 7 p.m.	Coach's Corner	FSOK									
11/17 10 a.m.	Sooner Sports Game Day	FSOK/FCS									
11/18 7 p.m.	Sooner FB w/ Bob Stoops	FSSW									
FSOK - Fox Spor	FSOK - Fox Sports Oklahoma; FCS - Fox College Sports;										
FSSW - Fox Spo	rts Southwest										



Date	Game	DE	DT	DT	DE	OLB/DB	MLB	OLB/NICKEL	CB	SS	FS	CB
9/1	at UTEP	Ndulue	McFarland	King	Washington	Co. Nelson (OLB)	Wort	Ibiloye (OLB)	Hurst	J. Harris	Jefferson	Colvin
9/8	Florida A&M	Ndulue	McFarland	King	Washington	Co. Nelson (OLB)	Wort	Lynn (N)	Hurst	J. Harris	Jefferson	Colvin
9/22	Kansas State	King	McFarland	Walker	Ndulue	Co. Nelson (OLB)	Wort	Lynn (N)	Hurst	J. Harris	Jefferson	Colvin
10/6	at Texas Tech	King	McFarland	Washington	Ndulue	Wilson (DB)	Wort	Lynn (N)	Hurst	J. Harris	Jefferson	Colvin
10/13	vs. Texas	King	McFarland	Walker	Ndulue	Co. Nelson (OLB)	Wort	Lynn (N)	Hurst	J. Harris	Jefferson	Colvin
10/20	Kansas	King	McFarland	Walker	Washington	Co. Nelson (OLB)	Wort	Lynn (N)	Hurst	J. Harris	Jefferson	Colvin
10/27	Notre Dame	King	McFarland	Walker	Washington	Co. Nelson (OLB)	Wort	Lynn (N)	Hurst	J. Harris	Jefferson	Colvin
11/3	at Iowa State	King	McFarland	Walker	Ndulue	Co. Nelson (OLB)	Wort	Lynn (N)	Hurst	J. Harris	Jefferson	Colvin
11/10	Baylor	King	McFarland	Walker	Ndulue	Co. Nelson (OLB)	Wort	Lynn (N)	Hurst	J. Harris	Jefferson	Colvin
11/17	at West Virginia											
11/24	Oklahoma St.											
12/1	at TCU											

Position-by-Position Notes

# **QUARTERBACKS**

# **#12 LANDRY JONES**

- Named to Walter Camp, Manning and Maxwell Award watch lists, is a finalist for the Senior CLASS Award and is a semifinalist for the Davey O'Brien Award.
- Owns a 36-10 (.782) record as a starter, becoming the winningest QB in OU history vs. Texas (10/13).
- OU is 29-2 (.935) when he throws two or more TDs.
- All-time career leader at OU in pass yards (15,070), pass yards per game (314.0), pass attempts (1,973), pass completions (1,247), 300-yard games (25), 400yard games (10), TD passes (111), total offense (14,708) and total offense per game (306.4).
- One of two players in Big 12 history and one of seven in NCAA history to have 100 TD passes and 14,000 passing yards in his career.
- Second in Big 12 history and fourth in NCAA annals in career passing yards behind Texas Tech's Graham Harrell (15,793).
- Top 15 in NCAA history in career pass yards, pass yards per game, TD passe and total offense.

# **#10 BLAKE BELL**

- Scored four rushing TDs vs. Texas (10/13), becoming the third player in OU history to have two or more games
- Scored two rushing TDs at Texas Tech (10/6).

with four or more rushing TDs.

- Had a 55-yard TD rush vs. Baylor (11/10), the longest run by an OU QB since since Patrick Fletcher's 58-yard rush vs. TCU (9/12/98).
- Had one rushing TD vs. KSU (9/22) and Notre Dame (10/27).
- Set career passing highs vs. Florida A&M (9/8), going 4 for 5 for 61 yards, including a 28-yard long.
- Set OU record last year for most rushing TDs by a freshman quarterback with 13.

# **#15 DREW ALLEN**

- Played against Florida A&M (9/8).
- Against Tulsa (9/3/11) had four completions for 24 yards.
- Has played in 11 career games, totaling 160 yards on 18 for 30 passing.

# **RUNNING BACKS**

# **#26 DAMIEN WILLIAMS**

- Ranks No. 3 in the Big 12 averaging 76.3 rushing ypg.
- Rushed for a career-high 167 yards vs. Texas (10/13), including a 95-yard TD, the third-longest in OU history.
- Recorded a career-high 82 rec. yards on six catches, adding 48 yards on 14 carries at Texas Tech (10/6).
- Rushed for a team-high 156 yards on 10 carries (15.6 avg) with four TDs vs. Florida A&M (9/8).
- His 156 rushing yards were the most by a Sooner in his home debut in program history and his back-to-back 100-yard rushing games were the first by a Sooner to start his career since Adrian Peterson in 2004.
- Rushed for a team-high 103 yards on 10 carries in his OU debut, including a 65-yard run for a TD at UTEP (9/1).

# **#24 BRENNAN CLAY**

- Set career highs with 24 rushes for 157 yards in a starting role at ISU (11/3), adding an 18-yard TD run.
- Scored two TDs, including first-career receiving TD, vs. Baylor (11/10).
- Had a career-long 41-yard rush vs. Kansas (10/20).
- Rushed for 59 yards and a TD vs. Texas (10/13).
- Scored two TDs and had 62 yards vs. Florida A&M (9/8).
- Had 89 yards on four kickoff returns, including a careerlong 44-yard return vs. Notre Dame (10/27).

# **#8 DOMINIQUE WHALEY**

Former walk-on earned a scholarship in 2012 after being a Burlsworth Trophy finalist in 2011.

- Registered a season-high 63 yards on 10 carries and a TD vs. Florida A&M (9/8).
- Played in six games in 2011 before suffering a broken left ankle on the first play at Kansas State (10/29/11).
- 2011 All Big-12 honorable mention, rushing for teamhigh 627 yards on 113 carries, 9 TDs.

# **FULLBACKS**

# **#33 TREY MILLARD**

SR

- 2011 All-Big 12 First Team, Academic All-District.
- Had a career-high 119 receiving yards, including a 73-yard reception and a 24-yard TD, adding 45 rush yards vs. Texas (10/13).
- Had two catches for 36 yards and a TD vs. Kansas (10/20).

### **#48 AARON RIPKOWSKI**

Has played in 17 games in his career.

# WIDE RECEIVERS

### **KENNY STILLS** #4

- Ranks seventh in the Big 12 with 6.0 receptions per game and 75.8 receiving ypg.
- Had six catches for 92 yards with two TDs at ISU (11/3).
- Had seven catches for 43 yards and a TD along with a 13-yard rush at Texas Tech (10/6).
- Posted a career-high 10 receptions for 120 yards and a TD vs. Florida A&M (9/8).
- Had a team-high 121 receiving yards (104 in the first half) on six receptions, including a career-high 68-yard TD catch at UTEP (9/1).
- Ranks fourth in the OU career record books in receptions (173) and receiving yards (2,317) and fifth in 100-yard receiving games (5) and receiving TDs (19).
- Registered a career-high 135 receiving yards and tied a career high with two TDs vs. Texas Tech (10/22/11).

# **#19 JUSTIN BROWN**

JR

- Ranks second in the Big 12 and fifth in the country averaging 16.2 yards per punt return.
- Had six receptions for 83 yards and a TD vs. Baylor (11/10). Had career highs with seven receptions and 107 yards at
- ISU (11/3), adding one TD. Had a 90-yard punt return for a TD vs. Kansas (10/20),
- the fifth-longest PR in OU history and the longest by a Sooner since Antonio Perkins' 91-yard return (8/30/02), finishing with four returns for 108 yards.
- Had five catches for 73 yards and a TD vs. Texas (10/13), adding a 44-yard punt return.
- Scored his first TD as a Sooner and fourth career TD on a 13-vard catch at Texas Tech (10/6).
- Had 55 yards on two catches and 102 yards on three punt returns vs. Florida A&M (9/8).
- Became the 11th player in program history to record three plays of 40 yards or more in a single game (46-yard reception, 43-yard punt return, a career-long 62-yard punt return) vs. Florida A&M (9/8).

### **#18 JALEN SAUNDERS** JR

- Fresno State transfer set career highs of 15 receptions for 181 yards vs. Notre Dame (10/27), surpassing his previous highs of eight receptions and 174 yards.
- His 15 receptions tied an OU record first set by WR Ryan Broyles at Iowa State (10/16/10).
- Also tied an OU record for receptions in a quarter with eight in the first quarter.
- Caught two passes for 54 yards, including a 32-yard long, vs. Texas (10/13) in his Sooner debut.
- Had three catches for 38 yards vs. Kansas (10/20).

# **#17 TREY METOYER**

Set a career best with 39 yards on three catches vs. Kansas State (9/22).

Caught his first career TD on an 18-yard pass vs. Florida A&M (9/8), finishing with three catches for 30 yards.

# **#3 STERLING SHEPARD**

- Had five receptions for 77 yards and a TD at ISU (11/3).
- Set career highs in his first career start vs. Kansas State (9/22) with 108 yards on seven receptions along with his first career TD.
- Became the seventh freshman in OU history to go over 100 yards receiving and the first since Ryan Broyles gained 141 yards at Cincinnati (9/6/08).
- Wears the same jersey number (#3) as his late father, Derrick, who lettered at WR for OU from 1983-86.

# **#81 LACOLTAN BESTER**

JR

**SO** 

JR

SR

JR

Caught a six-yard pass vs. Florida A&M (9/8).

# **#13 DURRON NEAL**

First catch of his career was a 13-yard reception at Texas Tech (10/6), finishing with two receptions for 38 yards.

# **TIGHT ENDS**

# **#82 BRANNON GREEN**

JR

- Caught an 18-yard TD pass at UTEP (9/1) for the first reception of his OU career.
- Attended Fort Scott CC the last two years.

# **OFFENSIVE LINE**

### **#64 GABE IKARD**

JR

- Has started at center in every game but one (Baylor).
- 2012 Sports Illustrated Preseason All-American in addition to being named to Outland Trophy, Lombardi Award watch lists.
- Has started 15 games at center (7 in 2011, 8 in 2012) and 15 games at left guard in his career (12 in 2010, 6 in 2011).

# **#68 BRONSON IRWIN**

JR

- Made his first start at right guard at UTEP (9/1) and has started at that position every game this season.
- Has seen action in 31 career games, including all 13 in 2011 and every game in 2012.

# **#69 LANE JOHNSON**

- Has played in every game with seven starts at left tackle in addition to seeing time at right tackle.
- Played but did not start at ISU (11/3) and vs. BU (11/10) due to ankle injury.
- Played in 21 career games over the past two seasons.

# **#74 ADAM SHEAD**

**SO** Has started at left guard in every game this season and

- has 18 games played (13 starts) in his career. **#79 DARYL WILLIAMS SO**
- Has started at right tackle in every game this season in addition to seeing time at right guard. Played in nine games at right tackle as a redshirt in 2011.

# **#71 TYRUS THOMPSON**

- Started at left tackle vs. ISU (11/3) and Baylor (11/10) and has played in every game this season at that position.
  - Played in five games as a redshirt freshman in 2011.

# **#56 TY DARLINGTON**

- Played in six games this season, including his firstcareer start in place of an injured Gabe Ikard at center vs. Baylor (11/10).
- True freshman was No. 2 center prospect in the country.

# **#50 AUSTIN WOODS**

FR

- Backup left guard and starting deep snapper.
- Finished chemotheraphy on Oct. 1 after being treated throughout the summer and fall after being diagnosed with Hodgkin's lymphoma this past spring.

Position-by-Position Notes

# **DEFENSIVE ENDS**

# **#90 DAVID KING**

- Versatile lineman started at right DT in first two games. Started at left DE in last six games.
- Can play any spot on the defensive front if called upon.
- Played in 13 games (five starts) in 2011 with 31 tackles, four TFLs, 2.0 sacks.
- Has played in 50 career games with 17 starts and 64 total tackles.

### **#98 CHUKA NDULUE**

- Had six tackles and 1.0 sack vs. Kansas (10/20).
- Had a career-high 1.0 sack and added two tackles vs.
- Made his first career start at UTEP (9/1) at left DE, totaling a career-best seven tackles and 0.5 sacks.

### #11 R.J. WASHINGTON

- Named to Hendricks Award watch list.
- Started at right DT, posting five tackles and a TFL at Texas Tech (10/6).
- Made his first career start at right DE at UTEP (9/1), producing a career-high six tackles.
- Played in 34 career games, including all 13 in 2011.

### **#84 MIKE ONUOHA**

Backup at left DE played in first career game vs. Florida A&M (9/8), totaling one tackle.

### **#85 GENEO GRISSOM**

- Has played in eight games this season, working at tight end in six contests.
- Saw first action of the season at DE, recording one tackle at ISU (11/3).

# **DEFENSIVE TACKLES**

# **#53 CASEY WALKER**

- Returned a fumble 45 yards vs. Kansas (10/20), the fourth-longest fumble return by an OU DL.
- Started at right DT vs. Texas (10/13) with two tackles and 1.0 TFL.
- Has 39 tackles, 4.0 TFL, 1.0 sack and two FF in 28 career games with 17 starts.

# **#97 JAMARKUS MCFARLAND**

- Had first INT of his career in a start at Texas Tech (10/6).
- Left DT registered first 2.0 career sacks and three total tackles vs. Florida A&M (9/8).
- Started at left DT at UTEP (9/1) and vs. Kansas State (9/22), recording five tackles in each game.
- Has played in 45 games with 19 starts in his career.

### **#92 STACY MCGEE**

- Had a season-high four tackles vs. Baylor (11/10).
- Saw first duty vs. Notre Dame (10/27), totaling one tackle.
- Has played in 31 career games with 14 starts.

# **#80 JORDAN PHILLIPS**

Had a career-high four tackles vs. Kansas (10/20) and at Iowa State (11/3).

# LINEBACKERS

### **#7 COREY NELSON**

- Named to Lombardi Award watch list.
- Had 2.0 TFL, one PBU and a OBH vs. Texas (10/13).
- Had six tackles and a sack at Texas Tech (10/6).
- 2011 All-Big 12 honorable mention and Academic All-Big 12 has 108 tackles, 14.5 TFL, 7.0 sacks, and six PBU in his career.

# #21 TOM WORT

- Nagurski Trophy and Butkus Award watch list honoree.
- Has started every game in 2012 at MLB, posting a

- season-high seven tackles at UTEP (9/1).
- Had seven tackles, 2.0 TFL, 1.0 sack and a FF vs. Kansas
- Forced a fumble vs. Texas (10/13).

### **#44 JAYDAN BIRD**

SR

SR

FR

S<sub>0</sub>

SR

SR

JR

JR

Had five tackles vs. Kansas (10/20).

# **#25 AARON FRANKLIN**

- Led team with career-high six tackles vs. Florida A&M (9/8), adding 1.0 TFL.
- Had five tackles vs. Kansas (10/20). S<sub>0</sub>

# **#5 JOSEPH IBILOYE**

- Started at OLB at UTEP (9/1) when the team opened in a three-LB set, totaling one tackle.
- Backup at middle linebacker after redshirting in 2011.

### **#20 FRANK SHANNON**

- Posted a career-high eight tackles and 1.0 sack vs. Baylor (11/10).
- Backup at middle linebacker played in his first career game vs. Florida A&M (9/8), racking up three tackles.

# **CORNERBACKS**

# **#14 AARON COLVIN**

- Has started all nine games at right CB.
- Ranks sixth in the Big 12 with 1.00 passes defended
- Had 10 tackles vs. Notre Dame (10/27).
- Had an INT vs. Texas (10/13), his second in as many games.
- Notched six tackles and an INT at Texas Tech (10/6) and had a PBU that led to a 46-yard INT return by S Javon Harris.

### **DEMONTRE HURST**

- Named to Bednarik Award, Nagurski Trophy watch lists.
- Had seven tackles, 1.0 sack and two PBU vs. Notre Dame (10/27).
- Had four tackles and a fumble recovery vs. Texas (10/13).
- Recorded five tackles vs. Kansas State (9/22), including two on special teams coverage.
- Has 149 tackles, 10.0 TFL, 30 PBUs and two INTs in his

### **#15 LAMAR HARRIS**

- Has 11 tackles in 2012, including four vs. Kansas (10/20).
- Has played in 20 career games.

### **#27 GARY SIMON** FR

Backup at right corner recorded his first career tackle at Texas Tech (10/6).

# **SAFETIES**

# **#30 JAVON HARRIS**

- Second on the team with 54 tackles (32 solo).
- Has started all nine games at SS.
- Had a career-high 14 tackles vs. Baylor (11/10).
- Tied a career high with two INTs vs. Kansas (10/20), adding four tackles.
- Returned an INT for a 46-yard TD at Texas Tech (10/6).
- Had a career-high 12 tackles vs. Kansas State (9/22).
- Started at strong safety vs. Florida A&M (9/8), intercepting his first pass of the season.
- At UTEP (9/1), had eight tackles and 1 TFL.

# **#1 TONY JEFFERSON**

- 2012 Sports Illustrated Preseason All-American along with being named to the Bednarik, Nagurski, Thorpe and Walter Camp Award watch lists.
- Has started all nine games at FS.
- Leads the team with 79 total tackles (54 solo), including five games with double-digit tackles.
- Had a team-high 11 tackles vs. Baylor (11/10), Kansas

- (10/20) and vs. Notre Dame (10/27).
- Had a team-high seven tackles with 2.0 TFL and an INT vs. Texas (10/13).
- Had a career-high 14 tackles vs. Kansas State (9/22).
- Totaled a team-high 10 tackles and a PBU at UTEP (9/6).

Had 1.5 TFL at UTEP (9/1).

SR

**SO** 

SR

FR

JR

SR

SR

JR

Played in 10 games with two starts in 2011, totaling 22 tackles, two TFLs and two PBUs.

# **#2 JULIAN WILSON**

- Started at Texas Tech (10/6), totaling six tackles and 1 TFL.
- Had three tackles vs. Kansas (10/20). Backup at nickelback had two tackles vs. Kansas State (9/22).

### **#23 KASS EVERETT**

Had 1.0 TFL vs. Kansas (10/20).

First-year transfer out of Pierce College (Calif.) played in first career game vs. Florida A&M (9/8).

### **#42 JESSE PAULSEN**

SR Backup at FS had three tackles vs. Texas (10/13) and vs. Florida A&M (9/8).

# **SPECIALISTS**

# **#18 MICHAEL HUNNICUTT**

S0

JR

- First in the Big 12 with a 90.9 (10-11) FG percentage this season and is fourth among kickers averaging 9.2 ppg.
- Scored 13 points on two FGs and seven PATs vs. Texas (10/13).
- Kicked a career-high nine PATs vs. Florida A&M (9/8).

# **#36 TRESS WAY**

SR

- Kicked a season-long 71-yard punt at Texas Tech (10/6), the fourth 70-yard punt of his career.
- Had punts of 54, 52 and 50 yards at UTEP (9/1).
- Ranks No. 3 among active punters in the NCAA with 10,186 total punt yards and No. 13 with a 43.7 average.
- Career average currently ranks No. 1 in OU history just ahead of Jeff Ferguson (1998-01) at 42.5 ypp.

# **#43 PATRICK O'HARA**

SR

JR

Kickoff specialist has 10 touchbacks in five games.

# **RETURN MEN**

# **#22 ROY FINCH**

Had a 100-yard kickoff return for a TD vs. Kansas

- (10/20), the first kick return TD of his career. 100-yard return tied for the longest in school history and was the fourth 100-yard play in OU history.
- Had three kickoff returns for 87 yards, including a 39yard long vs. Florida A&M (9/8).

# **#24 BRENNAN CLAY**

JR

SR

- Had two kickoff returns for 69 yards vs. Kansas State (9/22), including a 36-vard long.
- Had a career-long 42-yard kickoff return, finishing with 96 yards on three returns vs. Texas (10/13).

# **#19 JUSTIN BROWN**

- Ranks second in the Big 12 and fifth in the country averaging 16.2 yards per punt return.
- Had a 90-yard punt return for a TD vs. Kansas (10/20), the fifth-longest PR in OU history.
- Had 102 total punt return yards vs. Florida A&M (9/8), including a career-long 62-yard return and a 43-vard effort.
- Had a 44-yard punt return vs. Texas (10/12).
- Had an 8.1-yard avg. in three seasons returning at Penn St.

# **#18 JALEN SAUNDERS**

Fresno State transfer has six punt returns for 69 yards and 32 kick returns for 743 yards in his career.

Numerical Roster 18

1	Jefferson, Tony	5-11	212	DB	JR	Chula Vista, Calif. (Eastlake HS)
2	Wilson, Julian	6-2	191	DB	SO	Moore, Okla. (Southmoore HS)
3	Shepard, Sterling	5-10	188	WR	FR	Oklahoma City, Okla. (Heritage Hall HS)
4	Stills, Kenny	6-1	190	WR	JR	Encinitas, Calif. (La Costa Canyon HS)
5	lbiloye, Joseph	6-3	218	LB	SR	Garland, Texas (South Garland HS)
6	Hurst, Demontre	5-10	183	DB	SR	Lancaster, Texas (Lancaster HS)
7	Nelson, Corey	6-1	219	LB	JR	Dallas, Texas (Skyline HS)
8	Powell, Joe	6-0	173	DB	JR	Dallas, Texas (Skyline HS)
8	Whaley, Dominique	5-11	204	RB	SR	Lawton, Okla. (Langston)
9	Knight, Trevor	6-1	197	QB	FR	San Antonio, Texas (Reagan HS)
9	Lynn, Gabe	6-0	199	DB	JR	Tulsa, Okla. (Jenks HS)
10	Bell, Blake	6-6	254	QB	SO	Wichita, Kan. (Bishop Carroll HS)
10	Favors, Rashod	6-1	250	DE	SO ED	Fort Worth, Texas (Dunbar HS)
11	Thompson, Kendal	6-1	184	QB	RS FR	Oklahoma City, Okla. (Southmoore HS)
11	Washington, R.J.	6-3	256	DE	SR	Fort Worth, Texas (Keller Fossil Ridge HS)
12	Jones, Landry	6-4	218	QB	SR	Artesia, N.M. (Artesia HS)
13	Anderson, Tyler	6-2	210	LB	FR	Magnolia, Texas (Magnolia West HS)
13	Neal, Durron	5-11 6-0	201	WR	FR JR	St. Louis, Mo. (De Smet Jesuit HS)
14 15	Colvin, Aaron Allen, Drew	6-5	181 226	DB QB	JR JR	Owasso, Okla. (Owasso HS) San Antonio, Texas (Alamo Heights HS)
15	Harris, Lamar	6-1	186	DB	SR	Gilmer, Texas (Gilmer HS)
16	Reynolds, Jaz	6-2	198	WR	JR	Houston, Texas (Eisenhower HS)
17	Metoyer, Trey	6-1	190	WR	FR	Whitehouse, Texas (Hargrave Academy)
18	Hunnicutt, Michael	6-0	173	K	SO	Richardson, Texas (Pearce HS)
18	Saunders, Jalen	5-9	160	WR	JR	Elk Grove, Calif. (Fresno State)
19	Brown, Justin	6-3	209	WR	SR	Wilmington, Del. (Penn State)
20	Shannon, Frank	6-1	230	LB	RS FR	Dallas, Texas (Skyline HS)
21	Brown, Austin	6-5	204	WR	RS FR	Buffalo, S.D. (Sioux Falls)
21	Wort, Tom	6-0	237	LB	JR	New Braunfels, Texas (New Braunfels HS)
22	Finch, Roy	5-7	175	RB	JR	Niceville, Fla. (Niceville HS)
22	Johnson, Cortez	6-2	191	DB	SO	New Orleans, La. (Arizona)
23	Everett, Kass	5-10	180	DB	JR	Philadelphia, Pa. (Pierce College)
23	Williams, Danzel	5-8	189	RB	RS FR	Arlington, Texas (James Martin HS)
24	Clay, Brennan	5-11	201	RB	JR	San Diego, Calif. (Scripps Ranch HS)
24	Franks, Trey	5-10	184	DB	JR	Orange, Texas (West Organe-Stark HS)
25	Franklin, Aaron	6-1	212	LB	SO	Marshall, Texas (Marshall HS)
25	Smith, David	5-10	193	RB	FR	Midlothian, III. (Bremen HS)
26	Sanchez, Zack	5-11	170	DB	FR	Keller, Texas (Central HS)
26	Williams, Damien	6-0	208	RB	JR	San Diego, Calif. (Arizona Western)
27	Carter, Seth	5-9	177	WR	SO	Wichita Falls, Texas (Rider HS)
27	Simon, Gary	6-1	180	DB	FR	St. Petersburg, Fla. (Gibbs HS)
28	Ross, Alex	6-1	204	RB	FR	Jenks, Okla. (Jenks HS)
29	Bothun, Grant	5-11	183	WR	FR	Rowlett, Texas (Rowlett HS)
29	Hayes, Quentin	6-0	181	DB	SO SD	Lancaster, Texas (Lancaster HS)
30	Harris, Javon	5-11	206	DB	SR	Lawton, Okla. (MacArthur HS)
31	Franklin, Daniel Musil, Marshall	6-2 6-2	224	LB ER	SR JR	Mount Airy, Ga. (Habersham Central HS) La Crosse, Kan. (La Crosse HS)
32 33	Musii, Marshaii Millard, Trey	6-2 6-2	241 256	FB FB	JK JR	Columbia, Mo. (Rock Bridge HS)
33	Miliard, Trey Brooks, Daniel	6-2 5-8	163	RB	JK FR	Port Lavaca, Texas (Calhoun HS)
36	Ossom, Joel	5-0 5-9	235	FB	SR	Denton, Texas (Ryan HS)
36	Way, Tress	6-1	215	Р	SR	Tulsa, Okla. (Union HS)
37	Booker, Chris	5-7	165	WR	RS-FR	Hempstead, Texas (Waller HS)
37	Seibert, Dylan	6-3	215	P	RS FR	Tulsa, Okla. (Booker T. Washington HS)
38	Steed, Jack	6-5	200	K	FR	Katy, Texas (Cinco Ranch HS)
38	Young, Brandon	5-10	173	DB	SO	Frisco, Texas (Frisco HS)
39	Hodgson, Nick	6-2	189	K	SO	N. Richland Hills, Texas (N. Richland Hills HS)
40	Lindley, P.L.	6-2	240	LB	RS FR	Round Rock, Texas (Stony Point HS)
41	Striker, Eric	6-0	198	LB	FR	Seffner, Fla. (Armwood HS)
42	Paulsen, Jesse	6-0	193	DB	SR	Albuquerque, N.M. (New Mexico)
43	O'Hara, Patrick	6-0	192	K	SR	Topeka, Kan. (Washburn)
44	Bird, Jaydan	6-2	236	LB	SR	Wichita, Kan. (Conway Springs HS)
45	Gastelum, Caleb	6-1	196	LB	SO	Claremore, Okla. (Home School)
46	Doughtie, Eric	6-0	197	DB	FR	Sugarland, Texas (Ft. Bend Christian Acad.)

T.,			450	.,	06.50	
47		5-10	150	K	RS FR	Sherman, Texas (Sherman HS)
48	•	6-1	260	FB	S0	Dayton, Texas (Dayton HS)
49		6-1	239	DE	SO ID	Oklahoma City, Okla. (Casady HS)
50		6-4	293	0L	JR	Rockwall, Texas (Rockwall-Heath HS)
51	• •	5-11	200	LB	FR	Moore, Okla. (Southmoore HS)
52		6-4	250	0L	RS FR	Tulsa, Okla. (Edison HS)
53		6-2	309	DT	SR	Garland, Texas (Garland HS)
54		6-4	309	0L	RS FR	Euless, Texas (Trinity HS)
56		6-3	266	0L	FR	Apopka, Fla. (Apopka HS)
58		6-2	220	DE	FR	El Paso, Texas (Coronado HS)
59		6-6	248	0L	RS FR	Spring, Texas (Klein Oak HS)
62	Colling, Kyle	6-5	275	0L	SO	Arcade, N.Y. (Pioneer HS)
64	,	6-3	288	0L	JR	Oklahoma City, Okla. (Bishop McGuinness HS)
67	Hollis, Robert	6-4	333	0L	RS FR	Tulsa, Okla. (Edison HS)
68	Irwin, Bronson	6-5	307	0L	JR	Mustang, Okla. (Mustang HS)
69	Johnson, Lane	6-7	303	0L	SR	Groveton, Texas (Kilgore College)
71	Thompson, Tyrus	6-5	303	0L	SO	Pflugerville, Texas (Pflugerville HS)
72	Farniok, Derek	6-9	319	0L	RS FR	Sioux Falls, S.D. (Washington HS)
73	Hartsook, Dylan	6-4	275	0L	FR	Midwest City, Okla. (Choctaw HS)
74	Shead, Adam	6-4	307	0L	SO	Cedar Hill, Texas (Cedar Hill HS)
75	Evans, Tyler	6-5	315	0L	SR	Strafford, Mo. (Strafford HS)
76	Reed, Jake	6-4	300	0L	JR	Ardmore, Okla. (Ardmore HS)
77	Anderson, Marquis	6-3	265	DT	RS FR	Cibolo, Texas (Byron M. Steele HS)
78	Marrs, Kyle	6-5	320	0L	FR	San Antonio, Texas (Brandeis HS)
79	Williams, Daryl	6-6	299	0L	SO	Lake Dallas, Texas (Lake Dallas HS)
80	Phillips, Jordan	6-6	318	DT	RS FR	Towanda, Kan. (Circle HS)
80	Woods, Derrick	6-1	185	WR	FR	Inglewood, Calif. (Inglewood HS)
81	Bester, Lacoltan	6-3	205	WR	JR	Scooba, Miss. (East Mississippi CC)
81	Grant, Sam	6-7	234	TE	FR	North Royalton, Ohio (St. Edward HS)
82	Green, Brannon	6-2	250	TE	JR	Altamont, Kan. (Fort Scott CC)
84	Caudill, Don	6-1	194	WR	JR	Muldrow, Okla. (Muldrow HS)
84	Onuoha, Mike	6-5	235	DE	FR	Edmond, Okla. (Santa Fe HS)
85	Grissom, Geneo	6-4	247	DE	SO	Hutchinson, Kan. (Hutchinson HS)
86	Kitchens, Brandon	5-11	161	WR	FR	Jenks, Okla. (Jenks HS)
87	Bradley, Derrick	5-8	173	WR	SR	Houston, Texas (Alief Elsik HS)
88	McNamara, Taylor	6-5	238	TE	FR	San Diego, Calif. (Westview HS)
89	Buck, Chase	6-3	231	TE	JR	Edmond, Okla. (Derr Creek HS)
89	Knight, Connor	6-4	212	TE	FR	San Antonio, Texas (Reagan HS)
90	King, David	6-5	286	DE	SR	Houston, Texas (Strake Jesuit Prep)
91		6-4	265	DE	FR	Baltimore, Md. (City College HS)
92	McGee, Stacy	6-4	299	DT	SR	Muskogee, Okla. (Muskogee HS)
93	Wade, Jordan	6-4	290	DT	FR	Round Rock, Texas (Stony Point HS)
94		6-3	277	DT	SO	San Antonio, Texas (East Central HS)
95	,	6-3	305	DT	SO	Irving, Texas (Nimitz HS)
96		6-4	238	DE	RS FR	Bartlesville, Okla. (Bartlesville HS)
97		6-2	288	DT	SR	Lufkin, Texas (Lufkin HS)
98		6-3	256	DE	SO	Dallas, Texas (Dallas Jesuit Prep)
99		6-2	239	DE	JR	Columbus, Ohio (Garden City CC)
	• • •					, , , , , , , , , , , , , , , , , , , ,

# **OKLAHOMA COACHING STAFF**

Head Coach
Associate Head Coach/Defensive Coord./DB
Assistant Head Coach/Special Teams Coord./DE
Co-Offensive Coordinator/WR
Recruiting Coordinator/RB
Assistant Defensive Coordinator/LB
Defensive Line
Centers/Offensive Guards
Tackles/Tight Ends

Alphabetical Roster 19

15	Allen, Drew	6-5	226	QB	JR	San Antonio, Texas (Alamo Heights HS)
77	Anderson, Marguis	6-3	226 265	DT	RS FR	Cibolo, Texas (Byron M. Steele HS)
13	Anderson, Tyler	6-2	210	LB	FR	Magnolia, Texas (Magnolia West HS)
10	Bell, Blake	6-6	254	QB	SO	Wichita, Kan. (Bishop Carroll HS)
81	Bester, Lacoltan	6-3	205	WR	JR	Scooba, Miss. (East Mississippi CC)
44	Bird, Jaydan	6-2	236	LB	SR	Wichita, Kan. (Conway Springs HS)
37	Booker, Chris	5-7	165	WR	FR	Hempstead, Texas (Waller HS)
29	Bothun, Grant	5-11	183	WR	FR	Rowlett, Texas (Rowlett HS)
87	Bradley, Derrick	5-8	173	WR	SR	Houston, Texas (Alief Elsik HS)
34	Brooks, Daniel	5-8	163	RB	FR	Port Lavaca, Texas (Calhoun HS)
21	Brown, Austin	6-5	204	WR	RS FR	Buffalo, Wyo. (Sioux Falls)
19	Brown, Justin	6-3	209	WR	SR	Wilmington, Del. (Penn State)
89	Buck, Chase	6-3	231	TE	JR	Edmond, Okla. (Derr Creek HS)
27	Carter, Seth	5-9	177	WR	SO	Wichita Falls, Texas (Rider HS)
84	Caudill, Don	6-1	194	WR	JR	Muldrow, Okla. (Muldrow HS)
24	Clay, Brennan	5-11	201	RB	JR	San Diego, Calif. (Scripps Ranch HS)
62	Colling, Kyle	6-4	275	0L	SO	Arcade, N.Y. (Pioneer HS)
14	Colvin, Aaron Darlington, Ty	6-0	181	DB	JR rp	Owasso, Okla. (Owasso HS)
56 46	Doughtie, Eric	6-3 6-0	266 197	OL DB	FR FR	Apopka, Fla. (Apopka HS) Sugarland, Texas (Ft. Bend Christian Acad.)
49	Driskill, David	6-1	239	DE	SO	Oklahoma City, Okla. (Casady HS)
75	Evans, Tyler	6-5	315	0L	SR	Strafford, Mo. (Strafford HS)
23	Everett, Kass	5-10	180	DB	JR	Philadelphia, Pa. (Pierce College)
72	Farniok, Derek	6-9	319	0L	RS FR	Sioux Falls, S.D. (Washington HS)
10	Favors, Rashod	6-1	250	DE	SO	Fort Worth, Texas (Dunbar HS)
22	Finch, Roy	5-7	175	RB	JR	Niceville, Fla. (Niceville HS)
25	Franklin, Aaron	6-1	212	LB	SO	Marshall, Texas (Marshall HS)
31	Franklin, Daniel	6-2	224	LB	SR	Mount Airy, Ga. (Habersham Central HS)
24	Franks, Trey	5-10	184	DB	JR	Orange, Texas (West Organe-Stark HS)
45	Gastelum, Caleb	6-1	196	LB	SO	Claremore, Okla. (Home School)
81	Grant, Sam	6-7	234	TE	FR	North Royalton, Ohio (St. Edward HS)
82	Green, Brannon	6-2	250	TE	JR	Altamont, Kan. (Fort Scott CC)
85	Grissom, Geneo	6-4	247	DE	SO	Hutchinson, Kan. (Hutchinson HS)
30	Harris, Javon	5-11	206	DB	SR	Lawton, Okla. (MacArthur HS)
15	Harris, Lamar	6-1	186	DB	SR	Gilmer, Texas (Gilmer HS)
73	Hartsook, Dylan	6-4	275	0L	FR	Midwest City, Okla. (Choctaw HS)
29	Hayes, Quentin	6-0	181	DB	S0	Lancaster, Texas (Lancaster HS)
39	Hodgson, Nick	6-2	189	K	SO DC ED	N. Richland Hills, Texas (N. Richland Hills HS)
67	Hollis, Robert	6-4	333	0L	RS FR	Tulsa, Okla. (Edison HS)
47 52	Hosek, Eric Hughes, John-Philip	5-10 6-4	150 250	K OL	RS FR RS FR	Sherman, Texas (Sherman HS) Tulsa, Okla. (Edison HS)
59	Hughes, Nathan	6-6	248	0L	RS FR	Spring, Texas (Klein Oak HS)
18	Hunnicutt, Michael	6-0	173	K	SO SO	Richardson, Texas (Pearce HS)
6	Hurst, Demontre	5-10	183	DB	SR	Lancaster, Texas (Lancaster HS)
5	Ibiloye, Joseph	6-3	218	LB	SR	Garland, Texas (South Garland HS)
64	Ikard, Gabe	6-3	288	0L	JR	Oklahoma City, Okla. (Bishop McGuinness HS)
68	Irwin, Bronson	6-5	307	0L	JR	Mustang, Okla. (Mustang HS)
1	Jefferson, Tony	5-11	212	DB	JR	Chula Vista, Calif. (Eastlake HS)
22	Johnson, Cortez	6-2	191	DB	SO	New Orleans, La. (Arizona)
69	Johnson, Lane	6-7	303	0L	SR	Groveton, Texas (Kilgore College)
12	Jones, Landry	6-4	218	QB	SR	Artesia, N.M. (Artesia HS)
54	Kasitati, Nila	6-4	309	0L	RS FR	Euless, Texas (Trinity HS)
90	King, David	6-5	286	DE	SR	Houston, Texas (Strake Jesuit Prep)
86	Kitchens, Brandon	5-11	161	WR	FR	Jenks, Okla. (Jenks HS)
89	Knight, Connor	6-4	212	TE	FR	San Antonio, Texas (Reagan HS)
9	Knight, Trevor	6-1	197	QB	FR	San Antonio, Texas (Reagan HS)
40	Lindley, P.L.	6-2	240	LB	RS FR	Round Rock, Texas (Stony Point HS)
9	Lynn, Gabe	6-0	199	DB	JR rp	Tulsa, Okla. (Jenks HS)
78	Marrs, Kyle	6-5	320	0L	FR	San Antonio, Texas (Brandeis HS)
97	McFarland, Jamarkus McGee, Stacy	6-2 6-4	288	DT nt	SR	Lufkin, Texas (Lufkin HS) Muskogee, Okla. (Muskogee HS)
92 88	McNamara, Taylor	6-5	299 238	DT TE	SR FR	San Diego, Calif. (Westview HS)
17	Metoyer, Trey	6-1	190	WR	FR	Whitehouse, Texas (Hargrave Academy)
_ ''	metoyer, ney	0.1	170	4411	. 11	Timenouse, lead (hargiave Academy)

33	Millard, Trey	6-2	256	FB	JR	Columbia, Mo. (Rock Bridge HS)
32	Musil, Marshall	6-2	241	FB	JR	La Crosse, Kan. (La Crosse HS)
98	Ndulue, Chuka	6-3	256	DE	SO	Dallas, Texas (Dallas Jesuit Prep)
13	Neal, Durron	5-11	201	WR	FR	St. Louis, Mo. (De Smet Jesuit HS)
99	Nelson, Chaz	6-2	239	DE	JR	Columbus, Ohio (Garden City CC)
7	Nelson, Corey	6-1	219	LB	JR	Dallas, Texas (Skyline HS)
43	O'Hara, Patrick	6-0	192	K	SR	Topeka, Kan. (Washburn)
84	Onuoha, Mike	6-5	235	DE	FR	Edmond, Okla. (Santa Fe HS)
36	Ossom, Joel	5-9	235	FB	SR	Denton, Texas (Ryan HS)
42	Paulsen, Jesse	6-0	193	DB	SR	Albuquerque, N.M. (New Mexico)
94	Peterson, Torrea	6-3	277	DT	SO	San Antonio, Texas (East Central HS)
80	Phillips, Jordan	6-6	318	DT	RS FR	Towanda, Kan. (Circle HS)
8	Powell, Joe	6-0	173	DB	JR	Dallas, Texas (Skyline HS)
58	Pounds, Paul	6-2	220	DE	FR	El Paso, Texas (Coronado HS)
76	Reed, Jake	6-4	300	0L	JR	Ardmore, Okla. (Ardmore HS)
16	Reynolds, Jaz	6-2	198	WR	JR	Houston, Texas (Eisenhower HS)
48	Ripkowski, Aaron	6-1	260	FB	SO	Dayton, Texas (Dayton HS)
28	Ross, Alex	6-1	204	RB	FR	Jenks, Okla. (Jenks HS)
26	Sanchez, Zack	5-11	170	DB	FR	Keller, Texas (Central HS)
18	Saunders, Jalen	5-9	160	WR	JR	Elk Grove, Calif. (Fresno State)
37	Seibert, Dylan	6-3	215	P	RS FR	Tulsa, Okla. (Booker T. Washington HS)
20	Shannon, Frank	6-1	230	LB	RS FR	Dallas, Texas (Skyline HS)
74	Shead, Adam	6-4	307	0L	SO	Cedar Hill, Texas (Cedar Hill HS)
3	Shepard, Sterling	5-10	188	WR	FR	Oklahoma City, Okla. (Heritage Hall HS)
27	Simon, Gary	6-1	180	DB	FR	St. Petersburg, Fla. (Gibbs HS)
25	Smith, David	5-10	193	RB	FR	Midlothian, III. (Bremen HS)
38	Steed, Jack	6-5	200	K	FR	Katy, Texas (Cinco Ranch HS)
4	Stills, Kenny	6-1	190	WR	JR	Encinitas, Calif. (La Costa Canyon HS)
41	Striker, Eric	6-0	198	LB	FR	Seffner, Fla. (Armwood HS)
91	Tapper, Charles	6-4	265	DE	FR	Baltimore, Md. (City College HS)
96	Tate, Mitch	6-4	238	DE	RS FR	Bartlesville, Okla. (Bartlesville HS)
51	Thompson, Kaleb	5-11	200	LB	FR	Moore, Okla. (Southmoore HS)
11	Thompson, Kendal	6-1	184	QB	RS FR	Oklahoma City, Okla. (Southmoore HS)
71	Thompson, Tyrus	6-5	303	0L	SO	Pflugerville, Texas (Pflugerville HS)
93	Wade, Jordan	6-4	290	DT	FR	Round Rock, Texas (Stony Point HS)
53	Walker, Casey	6-2	309	DT	SR	Garland, Texas (Garland HS)
11	Washington, R.J.	6-3	256	DE	SR	Fort Worth, Texas (Keller Fossil Ridge HS)
36	Way, Tress	6-1	215	Р	SR	Tulsa, Okla. (Union HS)
8	Whaley, Dominique	5-11	204	RB	SR	Lawton, Okla. (Langston)
26	Williams, Damien	6-0	208	RB	JR	San Diego, Calif. (Arizona Western)
95	Williams, Damon	6-3	305	DT	SO	Irving, Texas (Nimitz HS)
23	Williams, Danzel	5-8	189	RB	RS FR	Arlington, Texas (James Martin HS)
79	Williams, Daryl	6-6	299	0L	SO	Lake Dallas, Texas (Lake Dallas HS)
2	Wilson, Julian	6-2	191	DB	SO	Moore, Okla. (Southmoore HS)
50	Woods, Austin	6-4	293	0L	JR	Rockwall, Texas (Rockwall-Heath HS)
80	Woods, Derrick	6-1	185	WR	FR	Inglewood, Calif. (Inglewood HS)
21	Wort, Tom	6-0	237	LB	JR	New Braunfels, Texas (New Braunfels HS)
38	Young, Brandon	5-10	173	DB	SO	Frisco, Texas (Frisco HS)
	J.					•

# OKLAHOMA PRONUNCIATION GUIDE

Eric Doughtie	Daw-tee
Kass Everett	Kaas
Derek Farniok	FAR-nee-ock
Caleb Gastelum	Gas-tee-limb
Geneo Grissom	Gee-no
Javon Harris	JUH-von
Eric Hosek	HO-seck
Demontre Hurst	DUH-mon-tray
Joseph Ibiloye	eee-buh-loy-yay
Gabe Ikard	EYE-curd
Nila Kasitati	NEE-luh kah-sih-TAH-tee

Trey Metoyer	muh-TWY-er
Trey Milliard	MILL-erd
Marshal Musil	MUE-sill
Durron Neal	der-RON
Chuke Ndulue	Choo-kuh En-DOO-lay
Mike Onuoha	oh-NO-hah
Joel Ossom	awesome
Torrea Peterson	Torrie-ah
Dylan Seibert	Sigh-bert
Adam Shead	Shed



Career Bests 20

#15 QB DREW ALLEN	TFL	Touchdowns
Completions	Sacks	Interceptions 5*, at Nebraska (11/7/09)
Attempts	#22 RB ROY FINCH	Long pass
Yards		Rushes
Rushes 3, lowa State (10/16/10)	Rushes	Rushing yards
Rushing yards	Rushing yards	Long rush
Rushing touchdowns	Long rush	-
, , , ,	Rush touchdowns 1, 6x, MR: Florida A&M (9/8/12)	#90 DE DAVID KING
#77 DT MARQUIS ANDERSON	Receptions	Tackles
Tackles	Receiving yards 69, at Kansas State (10/29/11)	TFL
TFL1.0, 2x, MR: vs. Texas (10/13/12)	Long reception	Sacks
Sacks 1.0, Florida A&M (9/8/12)	Kickoff returns	PBU
HAO OD DI AVE DELL	Kickoff return yards	QBH
#10 QB BLAKE BELL	Long kickoff return	Fumbles forced
Completions	Kickoff return touchdowns (10/20/12)	Fumbles recovered
Attempts	#25 LB AARON FRANKLIN	#40 LB P.L. LINDLEY
Passing yards	Tackles 6, Florida A&M (9/8/12)	
Long pass	TFL	Tackles
Rushes	Sacks	QBH
Rushing yards	QBH	#9 DB GABE LYNN
Rushing touchdowns 4, 2x, MR: vs. Texas (10/13/12)	QDT 1, Notice Daille (10/27/12)	Tackles
Long rush	#82 TE BRANNON GREEN	TFL
#81 WR LACOLTAN BESTER	Receptions	PBU
	Receiving yards	QBH
Receptions	Long reception	Qui , NOLIE Daille (10/2//12)
Receiving yards	Receiving touchdowns	#97 DT JAMARKUS MCFARLAND
Long reception	neceiving touchdowns	Tackles
#44 LB JAYDAN BIRD	#30 DB JAVON HARRIS	TFL
	Tackles	Sacks
Tackles	TFL	Interceptions
TFL	Interceptions	PBU
Sacks	Interceptions:	QBH
PBU	QBH	QDI1 1, ZA, MIN. HOHIGA AQM (2/0/12)
Fumbles forced	Fumbles forced	#92 DT STACY MCGEE
#19 WR JUSTIN BROWN	PBU	Tackles 8, Air Force (9/18/10)
Receptions	rbu, Jx, Ivin. Ndlisds (10/20/12)	TFL
Receiving yards	#15 DB LAMAR HARRIS	Sacks
Long reception	Tackles	QBH
Receiving touchdowns 1, 7x, MR: Baylor (11/10/12)		
Punt returns	#18 K MICHAEL HUNNICUTT	#17 WR TREY METOYER
Punt return yards	Field goals made4, 2x, MR: lowa State (11/26/11)	Receptions 4, at UTEP (9/1/12)
Punt return touchdowns	Long field goal 53, at Kansas State (10/29/11)	Receiving yards39, Kansas State (9/22/12)
Long punt return	PATs made	Long reception
Long punt return90, Kansas (10/20/12)		Receiving touchdowns
#24 RB BRENNAN CLAY	#6 DB DEMONTRE HURST	#22 FD TDEV MILLADD
Rushes	Tackles	#33 FB TREY MILLARD
Rushing yards	TFL	Rushes
Rushing touchdowns	Sacks	Rushing yards 61, at Kansas State (10/29/11)
Long rush	Interceptions	Long rush 61, at Kansas State (10/29/11)
Receptions	PBU	Rushing touchdowns1, 5x, MR: at Baylor (11/19/11)
Receiving yards	Fumbles forced	Receptions
Long reception	#E ID IOCEDII IDU OVE	Receiving yards119, vs. Texas (10/13/12)
Kickoff returns 3, 2x, MR: vs. Texas (10/13/12)	#5 LB JOSEPH IBILOYE	Long reception
Kickoff return yards	Tackles	Rec. touchdowns
Long kickoff return	TFL1, at Oklahoma State (12/3/11)	Tackles 5, at Kansas (10/15/11)
	PBU	"22 FD MADCHALL MUCH
#14 DB AARON COLVIN	QBH2, vs. Nebraska (12/4/10)	#32 FB MARSHALL MUSIL
Tackles	#4 DD TONY IFFFEDCON	Rushes
TFL2.0, 2x, MR: vs. Texas A&M (11/5/11)	#1 DB TONY JEFFERSON	Rushing yards
Fumbles forced	Tackles	Long rush
Fumbles recovered	TFL	Receptions
PBU 3, Florida A&M (9/8/12)	Sacks	Receiving yards12, Florida A&M (9/8/12)
Interceptions	Interceptions	#06 DE CHIIKY NUIII IIE
	PBU	#98 DE CHUKA NDULUE
#23 DB KASS EVERETT	QBH	Tackles
Tackles	Forced fumbles 1, at Kansas State (10/29/11)	TFL
TFL	#12 OD LANDDY IONEC	Sacks
Fumbles forced	#12 QB LANDRY JONES	QBH
#10 DE RASHOD FAVORS	Completions	Forced fumbles
Tackles	Attempts	
	Yards 505*, at Kansas State (10/29/11)	

Career Bests/Special Teams Tackles		21
#13 WR DURRON NEAL	Long reception	Rushing touchdowns
Receptions	Receiving touchdowns . 2, 3x, MR: at lowa State (11/3/12)	Receptions
Receiving yards	Rushes	Receiving Yards82, Texas Tech (10/6/12)
Long reception	Rushing yards	
	Punt returns	#95 DT DAMON WILLIAMS
#7 LB COREY NELSON Tackles	Punt return yards	Tackles
TFL	#41 LB ERIC STRIKER	#2 DB JULIAN WILSON
Sacks	Tackles	Tackles
PBU		TFL
QBH	#91 DE CHARLES TAPPER	PBU
	Tackles	QBH
#84 DE MIKE ONUOHA	#53 DT CASEY WALKER	#21 LB TOM WORT
Tackles	Tackles	Tackles
	TFL2.0, vs. Texas (10/8/11)	TFL2.5, at Florida State (9/17/11)
#42 DB JESSE PAULSEN	Sacks	Sacks 2.0, at Kansas State (10/29/11)
Tackles 3, Florida A&M (9/8/12)	Fumbles recovered	Interceptions
#94 DT TORREA PETERSON	Fumble return yards45, Kansas (10/20/12)	Fumble recoveries 1, Ball State (10/1/11) Fumble return yards
Tackles	Fumbles forced 1, 2x, MR: at Kansas State (10/29/11)	Fumbles forced
TFL	PBU	PBU
	QBH	QBH
#80 DT JORDAN PHILLIPS	#11 DE R.J. WASHINGTON	
Tackles	Tackles 6, at UTEP (9/1/12)	* Indicates school record.
#8 DB JOE POWELL	TFL2.0, vs. lowa (12/30/11)	
Tackles 2, vs. Texas Tech (10/22/11)	Sacks 2.0, vs. lowa (12/30/11)	
#18 WR JALEN SAUNDERS	PBU	
Receptions	QBH	
Receiving yards	#36 P TRESS WAY	
Long reception	Punts	
Touchdowns 2, 3x, MR: at New Mexico State (11/12/11)	Punt Yards	
	Punt Average58.8*, Oklahoma State (11/28/09)	
#20 LB FRANK SHANNON Tackles	Long Punt	
TFL	#8 RB DOMINIQUE WHALEY	
Sacks	Rushes	
·	Rushing yards	
#3 WR STERLING SHEPARD	Long rush 64, vs. Texas (10/8/11)	
Receptions	Rushing touchdowns	
Receiving yards	Receptions	
Receiving touchdowns . 1, 3x, MR: at Iowa State (11/3/12)	Receiving yards.       82, Missouri (9/24/11)         Long reception       24, Missouri (9/24/11)	
necessing touchdowns . 1, 3%, min. actiowa state (11/3/12)	Kickoff returns	
#27 DB GARY SIMON	Kickoff return yards	
Tackles	•	
#4 WR KENNY STILLS	#26 RB DAMIEN WILLIAMS	
Receptions	Rushes	
Receiving yards135, vs. Texas Tech (10/22/11)	Rushing yards	
	Long rush	

# **SPECIAL TEAMS TACKLES**

Player	Total	UA/A	UTEP	FAMU	KSU	TT	UT	KU	UND	ISU	BAY	WVU	OKST	TCU
Bird, Jaydan	8	5-3	0-1	2-1	-	-	0-1	2-0	1-0	-	-			
Franklin, Aaron	6	5-1	-	1-1	-	3-0	-	1-0	-	-	-			
Millard, Trey	4	1-3	0-2	1-1	-	-	-	-	-	-	-			
Harris, Lamar	4	4-0	1-0	-	-	-	1-0	1-0	1-0	-	-			
Hurst, Demontre	4	2-2	0-1	-	1-1	-	-	1-0	-	-	-			
Colvin, Aaron	3	2-1	-	-	-	-	-	1-0	0-1	-	1-0			
Harris, Javon	3	1-2	-	1-1	-	-	0-1	-	-	-	-			
Paulsen, Jesse	3	3-0	-	1-0	-	-	-	-	1-0	1-0	-			
Bester, Lacoltan	2	1-1	-	-	-	-	1-0	-	0-1	-	-			
Hunnicutt, Michael	2	2-0	1-0	-	-	-	1-0	-	-	-	-			
Jefferson, Tony	2	0-2	0-2	-	-	-	-	-	-	-	-			
O'Hara, Patrick	2	1-1	-	-	0-1	-	-	-	-	1-0	-			
Shannon, Frank	2	2-0	-	-	-	-	-	1-0	-	1-0	-			
Wilson, Julian	2	1-1	0-1	-	-	-	1-0	-	-	-	-			
Wilson, Julian	2	1-1	-	-	-	-	-	1-1	-	-	-			
Way, Tress	1	1-0	1-0	-	-	-	-	-	-	-	-			
Wort, Tom	1	0-1	-	-	-	-	-	0-1	-	-	-			

Scoring Summaries 22

# **Oklahoma**

Qtr.	Орр.	Time	Scoring Play	Conversion	Play-Yards	ТОР	Score
1	at UTEP	5:06	Kenny Stills 68 yd pass from Landry Jones	Hunnicutt kick	3-67	0:54	7-7
3	at UTEP	10:05	Mike Hunnicutt 38 yd field goal		13-54	4:55	10-7
4	at UTEP	10:32	Brannon Green 18 yd pass from Landry Jones	Hunnicutt kick	7-41	3:01	17-7
4	at UTEP	2:55	Damien Williams 65 yd run	Hunnicutt kick	2-69	0:59	24-7
1	Florida A&M	7:05	Damien Williams 3 yd run	Hunnicutt kick	5-67	1:18	7-0
1	Florida A&M	5:17	Damien Williams 4 yd run	Hunnicutt kick	1-4	0:05	14-0
2	Florida A&M	9:20	Damien Williams 15 yd run	Hunnicutt kick	7-75	1:32	21-3
2	Florida A&M	5:59	Kenny Stills 16 yd pass from Landry Jones	Hunnicutt kick	3-8	1:15	28-10
2	Florida A&M	0:36	Trey Metoyer 18 yd pass from Landry Jones	Hunnicutt kick	11-87	3:43	35-10
3	Florida A&M	12:11	Brennan Clay 3 yd run	Hunnicutt kick	8-67	2:43	42-10
3	Florida A&M	10:34	Damien Williams 89 yd run	Hunnicutt kick	1-89	0:11	49-10
3	Florida A&M	6:49	Brennan Clay 10 yd run	Hunnicutt kick	6-74	2:36	56-10
4	Florida A&M	13:52	Dominique Whaley 4 yd run	Hunnicutt kick failed	8-54	3:10	62-13
4	Florida A&M	5:59	Roy Finch 15 yd run	Hunnicutt kick	8-71	4:40	69-13
1	Kansas State	6:16	Mike Hunnicutt 28 yd field goal		15-80	3:09	3-0
2	Kansas State	0:35	Mike Hunnicutt 34 yd field goal		9-58	1:53	6-10
3	Kansas State	5:00	Blake Bell 3 yd run	Hunnicutt kick	11-88	3:46	10-13
4	Kansas State	4:09	Sterling Shepard 10 yd pass from Landry Jones	Pass failed	10-65	3:14	19-24
1	Texas Tech	10:59	Justin Brown 13 yd pass from Landy Jones	Hunnicutt kick	12-75	4:01	7-0
2	Texas Tech	11:08	Blake Bell 1 yd run	Hunnicutt kick	9-66	3:14	14-10
2	Texas Tech	3:27	Kenny Stills 13 yd pass from Landry Jones	Hunnicutt kick	8-75	3:31	21-13
2	Texas Tech	0:31	Mike Hunnicutt 33 yd field goal		6-25	1:07	24-13
3	Texas Tech	9:13	Blake Bell 1 yd run	Hunnicutt kick	6-54	3:08	31-13
3	Texas Tech	8:40	Javon Harris 46 yd interception return	Hunnicutt kick	-	-	38-13
3	Texas Tech	0:47	Mike Hunnicutt 42 yd field goal	Tallineast Medi	10-32	5:59	41-13
1	Texas	8:48	Blake Bell 8 yd run	Hunnicutt kick blocked	14-75	6:12	6-0
1	Texas	4:09	Damien Williams 95 yd run	Hunnicutt kick	2-95	0:20	13-2
2	Texas	12:39	Blake Bell 1 yd run	Hunnicutt kick	11-62	4:42	20-2
2	Texas	9:41	Blake Bell 1 yd run	Hunnicutt kick	4-77	1:48	27-2
2	Texas	6:28	Team safety	Trailineate Nick	-	-	29-2
2	Texas	3:28	Blake Bell 1 yd run	Hunnicutt kick	8-47	2:53	36-2
3	Texas	7:42	Mike Hunnicutt 36 yd field goal	Hallineate Rick	10-49	4:55	39-8
3	Texas	1:25	Trey Millard 25 yd pass from Landry Jones	Hunnicutt kick	6-79	2:31	46-8
4	Texas	14:02	Mike Hunnicutt 32 yd field goal	Hullilledet Rick	5-24	1:10	49-8
4	Texas	6:41	Justin Brown 14 yd pass from Landry Jones	Hunnicutt kick	7-56	3:02	56-8
4	Texas	2:15	Brennan Clay 1 yd run	Hunnicutt kick	6-56	2:22	63-15
1	Kansas	7:41	Mike Hunnicutt 37 yd field goal	Hullilledet kick	8-53	2:56	3-0
1	Kansas	3:49	Kenny Stills 44 yd pass from Landry Jones	Hunnicutt kick	4-87	1:04	10-0
2	Kansas	12:29	Blake Bell 1 yd run	Hunnicutt kick	7-28	3:22	17-0
2	Kansas	10:04	Justin Brown 90 yd punt return	Hunnicutt kick	-20	-	24-0
2	Kansas	5:12	Damien Williams 4 yd run	Hunnicutt kick	8-47	2:41	31-0
2	Kansas	1:12	Sterling Shepard 9 yd pass from Landry Jones	Hunnicutt kick	7-76	1:19	38-0
3	Kansas	1:12	Roy Finch 100 yd kickoff return	Hunnicutt kick	/-/0 -	-	36-0 45-0
		9:53	Trey Millard 25 yd pass from Landry Jones				43-0 52-0
3	Kansas			Hunnicutt kick	6-86	2:49	
1	Notre Dame	7:12	Mike Hunnicutt 28 yd field goal		9-71	3:04	3-0
2	Notre Dame	0:43	Mike Hunnicutt 30 yd field goal	House to say 15 de	14-66	5:07	6-10
4	Notre Dame	9:10	Blake Bell 1 yd run	Hunnicutt kick	7-52	2:45	13-13
2	at Iowa State	10:00	Sterling Shepard 20 yd pass from Landry Jones	Hunnicutt kick	12-90	4:40	7-0
2	at Iowa State	0:14	Kenny Stills 21 yd pass from Landry Jones	Hunnicutt kick	4-75	0:50	14-6
3	at Iowa State	8:52	Justin Brown 20 yd pass from Landry Jones	Hunnicutt kick	14-75	6:08	21-6
3	at Iowa State	2:04	Brennan Clay 18 yd run	Hunnicutt kick	8-68	3:39	28-13
4	at Iowa State	10:59	Kenny Stills 31 yd pass from Landry Jones	Hunnicutt kick	4-54	1:48	35-13
1	Baylor	9:58	Brennan Clay 5 yd pass from Landry Jones	Hunnicutt kick	11-75	5:02	7-0
1	Baylor	2:55	Brennan Clay 1 yd run	Hunnicutt kick	12-75	5:25	14-3
2	Baylor	6:17	Damien Williams 3 yd run	Hunnicutt kick	8-70	3:17	21-10
2	Baylor	0:15	Justin Brown 35 yd pass from Landry Jones	Hunnicutt kick	2-45	0:11	28-17
3	Baylor	2:10	Damien Williams 17 yd run	Hunnicutt kick	12-75	5:32	35-26
4	Baylor	14:14	Blake Bell 55 yd run	Hunnicutt kick	3-64	1:24	42-26

Scoring Summaries 23

# **Opponent**

Qtr.	Opp.	Time	Scoring Play	Conversion	Play-Yards	TOP	Score
1	at UTEP	9:00	Nathan Jeffery 24 yd blocked punt return	Warren kick	· -	-	7-0
2	Florida A&M	10:52	Chase Varnadore 41 yd field goal		4-6	1:30	3-14
2	Florida A&M	4:26	Travis Harvey 75 yd pass from Damien Fleming	Varnadore kick	3-78	1:28	10-28
3	Florida A&M	2:10	Chase Varnadore 46 yd field goal		8-51	4:34	13-56
2	Kansas State	12:20	Jarell Childs 1 yd fumble return	Cantele kick	-	-	7-3
2	Kansas State	2:28	Anthony Cantele 23 yd field goal		13-88	6:59	10-3
4	Kansas State	13:16	Collin Klein 5 yd run	Cantele kick	7-38	3:04	17-13
4	Kansas State	7:27	John Hubert 9 yd run	Cantele kick	8-77	4:32	24-13
1	Texas Tech	7:11	Kenny Williams 7 yd run	Bustin kick	9-71	3:48	7-7
2	Texas Tech	14:22	Ryan Bustin 35 yd field goal		13-78	4:56	7-10
2	Texas Tech	6:58	Ryan Bustin 43 yd field goal		9-54	4:10	13-14
4	Texas Tech	0:56	SaDale Foster 3 yd run	Bustin kick	10-86	4:29	20-41
1	Texas	8:48	Quandre Diggs PAT return		-	-	6-2
3	Texas	12:43	Carring Byndom 28 yd interception return	Fera kick failed	-	-	36-8
4	Texas	4:43	Mike Davis 44 yd pass from Case McCoy	Jordan kick	4-75	1:57	56-15
4	Texas	0:00	John Harris 19 yd pass from Case McCoy		9-74	2:10	63-21
4	Kansas	3:11	James Sims 1 yd run	Prolago kick	19-80	10:22	52-7
1	Notre Dame	6:24	Cierre Wood 62 yd run	Brindza kick	2-67	0:41	7-3
2	Notre Dame	5:58	Kyle Brindza 34 yd field goal		13-64	5:46	10-3
4	Notre Dame	13:57	Kyle Brindza 44 yd field goal		13-70	5:44	13-6
4	Notre Dame	5:05	Everett Golson 1 yd run	Brindza kick	7-73	4:00	20-13
4	Notre Dame	3:22	Kyle Brindza 46 yd field goal		5-16	1:05	23-13
4	Notre Dame	1:36	Theo Riddick 15 yd run	Brindza kick	3-20	0:55	30-13
2	at Iowa State	4:10	Edwin Arceo 27 yd field goal		4-6	0:56	7-3
2	at Iowa State	1:04	Edwin Arceo 51 yd field goal		7-16	2:12	7-6
3	at Iowa State	5:49	Jarvis West 19 yd run	Arceo kick	6-65	3:03	21-13
4	at Iowa State	6:32	Shontrelle Johnson 2 yd run	Arceo kick	15-75	4:27	35-20
1	Baylor	8:20	Aaron Jones 58 yd field goal		6-34	1:38	7-3
2	Baylor	9:38	Nick Florence 5 yd run	Jones kick	6-80	1:22	21-10
2	Baylor	0:32	Lache Seastrunk 4 yd run	Jones kick	17-75	5:45	21-17
3	Baylor	12:21	Aaron Jones 21 yd field goal		8-71	2:39	28-20
3	Baylor	7:42	Lache Seastrunk 2 yd run	Salubi rush failed	6-28	1:59	28-26
4	Baylor	1:26	Lache Seastrunk 6 yd run	Florence rush	19-80	4:42	42-34

# **BIG YARDAGE GAMES**

						וט	O IA
			OKLAHOMA	1			
			100-Yard Receive	ers			
	Date	Opponent	Player	Rec.	Yds.	Avg.	Long
1.	9/1	at UTEP	Kenny Stills	6	121	20.2	68t
2.	9/8	Florida A&M	Kenny Stills	10	120	12.0	23
3.	9/22	Kansas State	Sterling Shepard	7	108	15.4	24
4.	10/13	vs. Texas	Trey Millard	5	119	23.8	73
5.	10/27	Notre Dame	Jalen Saunders	15	181	12.1	35
6.	11/3	at Iowa State	Justin Brown	7	107		40
			100-Yard Rushe	rs			
	Date	Opponent	Player	Att.	Yds.	Avg.	Long
1.	9/1	at UTEP	Damien Williams	10	103	10.3	65t
2.	9/8	Florida A&M	Damien Williams	10	156	15.6	89t
3.	10/13	vs. Texas	Damien Williams	22	167	7.6	95t
4.	11/3	at Iowa State	Brennan Clay	24	157	6.5	18t
			300-Yard Passer	'S			
	Date	Opponent	Player	Att.	Comp.	Yds.	Long
					24	221	73
1.	10/13	vs. Texas	Landry Jones	37	21	321	/3
1. 2.	10/13 10/20	vs. Texas Kansas	Landry Jones Landry Jones	37 29	20	300	73 44t
• • •		ror rendo					

Date   Opponent   Player   Rec.   Yds.   Avg.	
. 9/8 Florida A&M Travis Harvey 4 118 29.5	
100-Yard Rushers  Date Opponent Player Att. Yds. Avg.  1. 9/1 at UTEP Nathan Jeffery 21 177 8.4 2. 9/22 Kansas State John Hubert 23 130 5.7	75t
DateOpponentPlayerAtt.Yds.Avg.9/1at UTEPNathan Jeffery211778.49/22Kansas StateJohn Hubert231305.7	
9/1     at UTEP     Nathan Jeffery     21     177     8.4       9/22     Kansas State     John Hubert     23     130     5.7	
2. 9/22 Kansas State John Hubert 23 130 5.7	Long
,==	71
. 10/20 Kansas James Sims 28 102 3.6	36
	14
300-Yard Passers	
Date Opponent Player Att. Comp. Yds.	Long

# **GOAL-TO-GO SITUATIONS**

	GA	ME-BY-GAME	
Date	Opponent	Offense	Defense
9/1	at UTEP	None	None
9/8	Florida A&M	TD - Run	None
		TD - Run	
		TD - Pass	
		TD - Run	
		TD - Run	
		TD - Run	
9/22	Kansas State	Field Goal	TD - Run
		Fumble	TD - Run
		TD - Run	
		TD - Pass	
10/6	at Texas Tech	TD - Run	TD - Run
		TD - Run	
10/13	vs. Texas	TD - Run	None
		TD - Run	
		TD - Run	
		TD - Run	
		TD - Pass	
		TD - Run	
10/20	Kansas	TD - Run	TD - Run
		TD - Run	
		TD - Pass	
10/27	Notre Dame	Field Goal	TD - Run
		TD - Run	
		End of Game	
11/3	at Iowa State	None	TD - Run
11/10	Baylor	TD - Pass	TD - Run
		TD - Run	TD - Run
		TD - Run	Field Goal
			TD - Run
			TD - Run

	SUMMARY	1
<u>Totals</u>	Offense	<u>Defense</u>
<b>Goal-to-Go Situations</b>	27	11
Scores	25	11
Total Points	144	63
Touchdowns	23	10
Field Goals	2	1
Fumbles	1	0
Interceptions	0	0
Missed Field Goals	0	0
Lost on Downs	0	0
End of Half/Game	1	0
Ran Out Clock	0	0



Turnover Chart 25

# **TURNOVER CHART**

### **OKLAHOMA TAKEAWAYS** Qtr. **Opponent** Yd-Line Date Takeaway Result 9/8 Florida A&M J. Harris - INT 1st FAMU49 Punt 10/6 at Texas Tech J. McFarland - INT 1st TTU14 Fumble at Texas Tech A. Colvin - INT TTU47 FG 10/6 2nd J. Harris - INT 10/6 at Texas Tech 3rd TTU46 TD A. Colvin - INT 0U15 10/13 vs. Texas 2nd Punt 10/13 vs. Texas T. Jefferson - INT 2nd 0U4 Halftime 10/13 vs. Texas D. Hurst - FUM 3rd 0U36 TD C. Walker - FUM 10/20 0U27 TD Kansas 1st J. Harris - INT 0U38 TD 2nd 10/20 Kansas 10/20 Kansas J. Harris - INT 4th 0U49 Punt

T. Jefferson - INT

4th

0U17

End of Game

11/3

at Iowa State

Date	Opponent	Giveaway	Qtr.	Yd-Line	Result
9/8	Florida A&M	Jones - INT	2nd	FAMU35	Punt
9/8	Florida A&M	Whaley - Fumble	2nd	0U30	FG
9/22	Kansas State	Jones - Fumble	2nd	0U1	TD
9/22	Kansas State	Bell - Fumble	2nd	KSU6	FG
9/22	Kansas State	Jones - INT	3rd	0U38	TD
10/13	vs. Texas	Jones - INT	3rd	0U28	TD
10/27	Notre Dame	Jones - INT	4th	0U45	FG
11/3	at Iowa State	Jones - INT	2nd	ISU38	FG
11/3	at Iowa State	Jones - INT	2nd	0U49	FG
11/10	Baylor	Williams - Fumble	3rd	BU38	Downs
11/10	Baylor	Jones - INT	3rd	BU48	TD

SPECIAL TEAMS												
Date	Opponent	Takeaway	Qtr.	Yd-Line	Result		<b>Date</b> 10/20	<b>Opponent</b> Kansas	<b>Giveaway</b> Brown - Fumble	<b>Qtr.</b> 1st	<b>Yd-Line</b> 0U11	<b>Result</b> Fumble

	TURNOVER SUMMARY								
Date	Opponent	Takeaways	Points Off	Giveaways	Points Off	TO Margin	Points Off Margin		
9/1	at UTEP	0	0	0	0	0	0		
9/8	Florida A&M	1	0	2	3	-1	-3		
9/22	Kansas State	0	0	3	17	-3	-17		
10/6	at Texas Tech	3	10	0	0	+3	+10		
10/13	vs. Texas	3	7	1	7	0	0		
10/20	Kansas	3	14	1	0	+3	+14		
10/27	Notre Dame	0	0	1	3	-1	-3		
11/3	at Iowa State	1	0	2	6	-1	-6		
11/10	Baylor	0	0	2	6	-2	-6		
11/17	at West Virginia								
11/24	Oklahoma State								
12/1	at TCU								
	Totals	11	31	12	42	-2	-11		



Big Plays 26

# **BIG PLAY SUMMARY**

# **RUSHES (10+ YARDS)**

Λ	ы	CE	N	c	Е.
v	П	ГС	IN	3	E

	Date	Opponent	Oklahoma Player	Yards
1.	9/1	at UTEP	Dominique Whaley	18
2.	9/1	at UTEP	Damien Williams	12
3.	9/1	at UTEP	Damien Williams	65t
4.	9/1	at UTEP	Blake Bell	19
5.	9/8	Florida A&M	Dominique Whaley	13
6.	9/8	Florida A&M	Damien Williams	15t
7.	9/8	Florida A&M	Damien Williams	12
8.	9/8	Florida A&M	Brennan Clay	12
9.	9/8	Florida A&M	Brennan Clay	18
10.	9/8	Florida A&M	Damien Williams	89t
11.	9/8	Florida A&M	Trey Millard	15
12.	9/8	Florida A&M	Trey Millard	15
13.	9/8	Florida A&M	Damien Williams	18
14.	9/8	Florida A&M	Brennan Clay	10t
15.	9/8	Florida A&M	Dominique Whaley	11
16.	9/8	Florida A&M	Dominique Whaley	14
17.	9/8	Florida A&M	Blake Bell	10
18.	9/8	Florida A&M	Roy Finch	11
19.	9/8	Florida A&M	Roy Finch	15t
20.	9/8	Florida A&M	Roy Finch	17
21.	9/22	Kansas State	Dominique Whaley	10
22.	9/22	Kansas State	Roy Finch	11
23.	9/22	Kansas State	Dominique Whaley	10
24.	9/22	Kansas State	Brennan Clay	11
25.	10/6	at Texas Tech	Kenny Stills	13
26.	10/6	at Texas Tech	Dominique Whaley	18
27.	10/6	at Texas Tech	Trey Millard	11
28.	10/6	at Texas Tech	Damien Williams	12
29.	10/13	vs. Texas	Trey Millard	10
30.	10/13	vs. Texas	Damien Williams	95t
31.	10/13	vs. Texas	Trey Millard	15
32.	10/13	vs. Texas	Damien Williams	10
33.	10/13	vs. Texas	Brennan Clay	12
34.	10/13	vs. Texas	Dominique Whaley	11
35.	10/13	vs. Texas	Damien Williams	15
36.	10/13	vs. Texas	Dominique Whaley	18
37.	10/13	vs. Texas	Trey Millard	20
38.	10/13	vs. Texas	Dominique Whaley	10
39.	10/13	vs. Texas	Brennan Clay	21
40. 41.	10/13	vs. Texas	Brennan Clay	24 41
41.	10/20 10/20	Kansas	Brennan Clay Damien Williams	10
42.		Kansas Kansas	Damien Williams	10
45.	10/20 11/3	at Iowa State	Sterling Shepard	17
45.	11/3	at Iowa State	Brennan Clay	12
46.	11/3	at Iowa State	Brennan Clay	12
47.	11/3	at Iowa State	Brennan Clay	12 18t
48.	11/3	at Iowa State	Brennan Clay	15
49.	11/3	at Iowa State	Brennan Clay	13
50.	11/10	Baylor	Damien Williams	11
51.	11/10	Baylor	Damien Williams	12
52.	11/10	Baylor	Damien Williams	17t
53.	11/10	Baylor	Blake Bell	55t
٫٫٫	11/10	Dayioi	DIUNC DCII	331

# **DEFENSE**

	Date	Opponent	Opponent Player	Yards
1.	9/1	at UTEP	Nathan Jeffery	14
2.	9/1	at UTEP	Nathan Jeffrey	14
3.	9/1	at UTEP	Carson Meger	10
4.	9/1	at UTEP	Nathan Jeffrey	20
5.	9/1	at UTEP	Nathan Jeffrey	71
6.	9/1	at UTEP	Nathan Jeffrey	12
7.	9/8	Florida A&M	James Owens	14
8.	9/8	Florida A&M	Eddie Rocker	16
9.	9/8	Florida A&M	Eddie Rocker	10
10.	9/8	Florida A&M	James Owens	12
11.	9/22	Kansas State	Collin Klein	13
12.	9/22	Kansas State	John Hubert	10
13.	9/22	Kansas State	John Hubert	36
14.	9/22	Kansas State	Collin Klein	17
15.	9/22	Kansas State	John Hubert	11
16.	10/6	at Texas Tech	Eric Stephens	13
17.	10/6	at Texas Tech	SaDale Foster	14
18.	10/13	vs. Texas	David Ash	15
19.	10/13	vs. Texas	Daje Johnson	29
20.	10/20	Kansas	James Sims	14
21.	10/20	Kansas	Tony Pierson	12
22.	10/20	Kansas	Tony Pierson	11
23.	10/20	Kansas	James Sims	12
24.	10/27	Notre Dame	Cierre Wood	62t
25.	10/27	Notre Dame	Everett Golson	11
26.	10/27	Notre Dame	Everett Golson	16
27.	10/27	Notre Dame	Theo Riddick	10
28.	10/27	Notre Dame	Theo Riddick	15t
29.	11/3	at Iowa State	Shontrelle Johnson	19
30.	11/3	at Iowa State	Steele Jantz	13
31.	11/3	at Iowa State	James White	20
32.	11/3	at Iowa State	Jarvis West	19t
33.	11/3	at Iowa State	Steele Jantz	15
34.	11/10	Baylor	Lache Seastrunk	15
35.	11/10	Baylor	Nick Florence	24
36.	11/10	Baylor	Lache Seastrunk	16
37.	11/10	Baylor	Nick Florence	16
38.	11/10	Baylor	Lache Seastrunk	11
39.	11/10	Baylor	Nick Florence	15

Big Plays 27

# **BIG PLAY SUMMARY**

# PASS PLAYS (20+ YARDS)

# OFFENSE

	Date	Opponent	Oklahoma Players	Yards
1.	9/1	at UTEP	Landry Jones to Kenny Stills	68t
2.	9/8	Florida A&M	Landry Jones to Kenny Stills	23
3.	9/8	Florida A&M	Landry Jones to Justin Brown	51
4.	9/8	Florida A&M	Landry Jones to Kenny Stills	22
5.	9/8	Florida A&M	Landry Jones to Kenny Stills	22
6.	9/8	Florida A&M	Blake Bell to Sterling Shepard	28
7.	9/22	Kansas State	Landry Jones to Sterling Shepard	24
8.	9/22	Kansas State	Landry Jones to Sterling Shepard	21
9.	9/22	Kansas State	Landry Jones to Trey Metoyer	27
10.	10/6	at Texas Tech	Landry Jones to Durron Neal	25
11.	10/6	at Texas Tech	Landry Jones to Damien Williams	38
12.	10/13	vs. Texas	Landry Jones to Trey Millard	73
13.	10/13	vs. Texas	Landry Jones to Justin Brown	28
14.	10/13	vs. Texas	Landry Jones to Jalen Saunders	32
15.	10/13	vs. Texas	Landry Jones to Jalen Saunders	22
16.	10/13	vs. Texas	Landry Jones to Trey Millard	25
17.	10/20	Kansas	Landry Jones to Jalen Saunders	28
18.	10/20	Kansas	Landry Jones to Kenny Stills	44t
19.	10/20	Kansas	Landry Jones to Sterling Shepard	31
20.	10/20	Kansas	Landry Jones to Justin Brown	39
21.	10/20	Kansas	Landry Jones to Trey Millard	25t
22.	10/27	Notre Dame	Landry Jones to Damien Williams	21
23.	10/27	Notre Dame	Landry Jones to Jalen Saunders	35
24.	10/27	Notre Dame	Landry Jones to Kenny Stills	33
25.	11/3	at Iowa State	Landry Jones to Sterling Shepard	20t
26.	11/3	at Iowa State	Landry Jones to Justin Brown	40
27.	11/3	at Iowa State	Landry Jones to Kenny Stills	21t
28.	11/3	at Iowa State	Landry Jones to Justin Brown	20t
29.	11/3	at Iowa State	Landry Jones to Sterling Shepard	26
30.	11/3	at Iowa State	Landry Jones to Kenny Stills	31t
31.	11/10	Baylor	Landry Jones to Sterling Shepard	29
32.	11/10	Baylor	Landry Jones to Justin Brown	35t

# DEFENSE

	Date	Opponent	Opponent Players	Yards
1.	9/8	Florida A&M	Damien Fleming to Travis Harvey	26
2.	9/8	Florida A&M	Damien Fleming to Travis Harvey	75t
3.	9/22	Kansas State	Collin Klein to Chris Harper	21
4.	9/22	Kansas State	Collin Klein to Travis Tannahill	21
5.	9/22	Kansas State	Collin Klein to Tramaine Thompson	26
6.	10/6	at Texas Tech	Seth Doege to Darrin Moore	35
7.	10/6	at Texas Tech	Seth Doege to SaDale Foster	22
8.	10/6	at Texas Tech	Michael Brewer to Javon Bell	36
9.	10/6	at Texas Tech	Michael Brewer to Darrin Moore	25
10.	10/13	vs. Texas	David Ash to Mike Davis	31
11.	10/13	vs. Texas	Case McCoy to Mike Davis	44t
12.	10/20	Kansas	Michael Cummings to James Sims	51
13.	10/27	Notre Dame	Everett Golson to DaVaris Daniels	22
14.	10/27	Notre Dame	Everett Golson to Chris Brown	50
15.	11/3	at Iowa State	Steele Jantz to Josh Lenz	25
16.	11/3	at Iowa State	Steele Jantz to Shontrelle Johnson	28
17.	11/3	at Iowa State	Steele Jantz to Quenton Bundrage	23
18.	11/10	Baylor	Nick Florence to Levi Norwood	37
19	11/10	Raylor	Nick Florence to Terrance Williams	56

The Last Time... 28

# INDIVIDUAL

# **Rushed 30 times**

OU: 30, Dominique Whaley at Kansas (10/15/11) Opp.: 32, Jordan Todman, Connecticut (1/1/11)

### Rushed 40 times

OU: 55, Steve Owens at Oklahoma State (11/29/69) Opp.: 40, Ricky Williams, Texas (10/11/97)

# **Rushed 50 times**

OU: 55, Steve Owens at Oklahoma State (11/29/69)

Opp.: Under research

# Rushed for 100 yards

OU: 157, Brennan Clay, at Iowa State (11/3/12) Opp.: 102, James Sims, Kansas (10/20/12)

# **Rushed for 200 yards**

OU: 208, DeMarco Murray vs. Utah State (9/4/10) Opp.: 213, Brad Smith, Missouri (10/5/02)

# Rushed for 250 yards

OU: 291, De'Mond Parker vs. Texas (10/11/97)

Opp.: Never

# Two 100-yard rushers

OU: 122, Chris Brown and 114, Mossis Madu vs. Missouri (12/6/08)

Opp.: 151, Joseph Randle and 119, Jeremy Smith, Oklahoma State (12/3/11)

# Three 100-yard rushers

OU: 122, Kenyon Rasheed, 110, Ike Lewis and 107, Dewell Brewster vs. Pittsburgh (9/15/90)

Opp.: Under research

# Quarterback rushed for 100 yards

OU: 117, Jason White at Kansas (10/13/01)
Opp.: 103, James Franklin, Missouri (9/24/11)

# Had a 70-yard run from scrimmage

OU: 95, Damien Williams, vs. Texas, (10/13/12)

Opp.: 71, Nathan Jeffery at UTEP (9/1/12)

# Rushed for three touchdowns

OU: 4, Blake Bell, vs. Texas (10/13/12)

Opp.: 3, Ell Roberson, Kansas State (9/29/01)

# **Rushed for four touchdowns**

OU: 4, Blake Bell, vs. Texas (10/13/12)

Opp.: Under research

# Rushed for five touchdowns

OU: 5, DeMarco Murray vs. North Texas (9/1/07)

Opp.: Under research

# Rushed for six touchdowns

OU: 6, Quentin Griffin vs. Texas (10/7/00)

Opp.: Under research

# Passed for 300 yards

OU: 405, Landry Jones, at Iowa State (11/3/12)

Opp.: 479, Robert Griffin III, Baylor (11/19/11)

# Passed for 400 yards

OU: 405, Landry Jones, at Iowa State (11/3/12)

Opp.: 479, Robert Griffin III, Baylor (11/19/11)

# Passed for 500 yards

OU: 505, Landry Jones at Kansas State (10/29/11)

Opp.: Under research

# Attempted 40 passes

OU: 45, Landry Jones, at Iowa State (11/3/12)

Opp.: 44, James Vandenberg, Iowa (12/30/11)

# **Attempted 50 passes**

OU: 51, Landry Jones, Notre Dame (10/27/12)

Opp.: 64, Ryan Tannehill, Texas A&M (11/5/11)

# **Attempted 60 passes**

OU: 62, Landry Jones at Oklahoma State (11/27/10) Opp.: 64, Ryan Tannehill, Texas A&M (11/5/11)

# Threw three touchdown passes

OU: 4, Landry Jones, at Iowa State (11/3/12)

Opp.: 4, Robert Griffin III, Baylor (11/19/11)

# Threw four touchdown passes

OU: 4, Landry Jones, at Iowa State (11/3/12)

Opp.: 4, Robert Griffin III, Baylor (11/19/11)

# Threw five touchdown passes

OU: 5, Landry Jones at Kansas State (10/29/11)

Opp.: 5, Matt Leinart, USC (1/4/05)

# Threw six touchdown passes

OU: 6, Landry Jones vs. Tulsa (9/19/09)

Opp.: Under research

# Non-quarterback touchdown pass

OU: 17, Mark Bradley to Mark Clayton vs. Oklahoma State (11/1/03)

Opp.: 5, Rex Burkhead to Kyler Reed, Nebraska (12/4/10)

# Caught 10 passes

OU: 15, Jalen Saunders, Notre Dame (10/27/12)

Opp.: 10, Justin Blackmon, Oklahoma State (12/3/11)

# Had 100 yards receiving

OU: 107, Justin Brown, at Iowa State (11/3/12)

Opp.: 118, Travis Harvey, Florida A&M (9/8/12)

# Had 150 yards receiving

OU: 181, Jalen Saunders, Notre Dame (10/27/12)

Opp.: 208, Kendall Wright, Baylor (11/19/2011)

# Had 200 yards receiving

OU: 217, Ryan Broyles at Kansas (10/15/11)

Opp.: 208, Kendall Wright, Baylor (11/19/11)

# Had a 70-yard pass completion

OU: 73, Landry Jones to Trey Millard vs. Texas (10/13/12)

Opp.: 75, Damien Fleming to Travis Harvey, Florida A&M (9/8/12)

# Caught two touchdown passes

OU: 2, Kenny Stills, at Iowa State, (11/3/12)

Opp.: 3, Alex Torres, Texas Tech (10/22/11)

# Caught three touchdown passes

OU: 3, Ryan Broyles vs. Missouri (9/24/11)

Opp.: 3, Alex Torres, Texas Tech (10/22/11)

# Caught four touchdown passes

OU: 4, Jermaine Gresham vs. Texas A&M (11/3/07)

Opp.: Under research

# Two 100-yard receivers

OU: 171, Ryan Broyles and 101, Kenny Stills at Kansas State (10/29/11)

Opp.: 176, Ernie Pierce and 145, Brandon Banks, Kansas State (10/25/08)

# 100-yard rusher and 100-yard receiver

OU: 157 (rush), Brennan Clay, 107 (rec.), Brennan Clay, at Iowa State (11/3/12)

Opp.: 133 (rush), Henry Josey, 103 (rush), James Franklin and 119 (rec.), T.J. Moe, Missouri (9/24/11)

# Returned a punt for a touchdown

OU: 90, Justin Brown, Kansas (10/20/12)

Opp.: 80, Jeremy Bloom, Colorado (12/7/02)

# Returned a kickoff for a touchdown

OU: 100, Roy Finch, Kansas (10/20/12)

Opp.: 100, Fozzy Whittaker, Texas (10/8/11)

# Returned an interception for a touchdown

OU: 46, Javon Harris vs. Texas Tech (10/6/12)

Opp.: 28, Carring Byndom vs. Texas (10/13/12)

# Returned a fumble for a touchdown

OU: 56, Jamell Fleming and 19, David King vs. Texas (10/8/11)

Opp.: 1, Jarell Childs, Kansas State (9/22/12)

# Returned a blocked field goal for a touchdown

OU: 48, Darryl Bright vs. Texas Tech (11/21/98)

Opp.: Under research

# Returned a blocked punt for a touchdown

OU: 0, Will Peoples vs. Texas Tech (11/23/02) Opp.: 24, Nathan Jeffery at UTEP (9/1/12)

# Had 10 tackles

OU: 14, Javon Harris & 11, Tony Jefferson, Baylor (11/10/12)

Opp.: 16, Bryce Hager, Baylor (11/10/12)

# Had 15 tackles

OU: 17, Quinton Carter vs. Texas Tech (11/13/10) Opp.: 16, Bryce Hager, Baylor (11/10/12)

# Had 20 tackles

OU: 22, Rocky Calmus at Colorado (10/30/99)

Opp.: Under research

# **Blocked a punt**

OU: Corey Nelson vs. Texas A&M (11/6/10) Opp.: Richard Spencer at UTEP (9/1/12)

# Blocked a field goal

OU: Brodney Pool vs. Oregon (9/18/04) Opp.: Horace Miller at UTEP (9/1/12)

# Blocked an extra point attempt

OU: Adrian Taylor vs. Kansas State (10/31/09) Opp.: Chris Whaley vs. Texas (10/13/12)

# **Recorded a safety**

OU: Team vs. Texas (10/13/12) (Tackled runner)

Opp.: Team, Texas A&M (11/6/10) (Bad snap thru end zone)

# Kicked three field goals

OU: 4, Michael Hunnicutt vs. Iowa State (11/26/11) Opp.: 3, Kyle Brindza, Notre Dame (10/27/12)

# Had 50-yard field goal

OU: 53, Michael Hunnicutt at Kansas State (10/29/11)

Opp.: 58, Aaron Jones, Baylor (11/10/12)

# Had a 70-yard punt

OU: 71, Tress Way, Texas Tech (10/6/12)

Opp.: 73, Mike Brandtner, Iowa State (10/14/06)

# **Converted a two-point PAT**

OU: Paul Thompson to Juaquin Iglesias vs. Boise State (1/1/07) Opp.: Ryan Tannehill to Malcome Kennedy, Texas A&M (11/5/11)

# **TEAM**

# **Scored 40 points**

OU: 42-34, Baylor (11/10/12)

Opp.: 44-10, Oklahoma State (12/3/11)

# **Scored 50 points**

OU: 52-7, Kansas (10/20/12) Opp.: 55-19, USC (1/4/05)

# **Scored 60 points**

OU: 63-21, vs. Texas (10/13/12) Opp.: 69-7, Nebraska (11/1/97)

# **Scored 70 points**

OU: 79 vs. North Texas (9/1/07) Opp.: 73-21, Nebraska (11/2/96)

# Posted a shutout

OU: 52-0 vs. Iowa State (10/16/10) Opp.: 29-0, at Texas A&M (11/7/98)

# Rushed for 200 yards

OU: 343, vs. Texas (10/13/12) Opp.: 252, Baylor (11/10/12)

# Rushed for 300 yards

OU: 343, vs. Texas (10/13/12) Opp.: 351, Air Force (9/18/10)

# Rushed for 400 yards

OU: 411 vs. Louisville (9/27/97) Opp.: 409, Nebraska (11/1/97)

# Rushed for 500 yards

OU: Under research Opp.: Under research

# Rushed for 600 yards

OU: 768 vs. Kansas State (10/15/88)

Opp.: Under research

# Rushed for 700 yards

OU: 768 vs. Kansas State (10/15/88)

Opp.: Under research

# Rushed for less than 100 yards

OU: 15, Notre Dame (10/27/12) Opp.: 99, at Iowa State (11/3/12)

# **Rushed for five touchdowns**

OU: 6, vs. Texas (10/13/12) Opp.: 5, Texas A&M (11/15/97)

# Rushed for six touchdowns

OU: 6, vs. Texas (10/13/12) Opp.: 8, Nebraska (11/1/97)

# Rushed for seven touchdowns

OU: 8, Florida A&M (9/8/12) Opp.: 8, Nebraska (11/1/97)

# Rushed for eight touchdowns

OU: 8, Florida A&M (9/8/12) Opp.: 8, Nebraska (11/1/97)

# Passed for 300 yards

OU: 405, at lowa State (11/10/12) Opp.: 485, Baylor (11/19/11)

# Passed for 400 yards

OU: 405, at lowa State (11/3/12) Opp.: 485, Baylor (11/19/11)

# Passed for 500 yards

OU: 520 at Kansas State (10/29/11)

Opp.: Under research

# Passed for less than 100 yards

OU: 77 at Oklahoma State (11/25/06)

Opp.: 48 at UTEP (9/1/12)

# Passed for five touchdowns

OU: 5 at Kansas State (10/29/11) Opp.: 5, USC, (1/4/05)

# Passed for six touchdowns

0U: 6 vs. Miami (9/8/07)

Opp.: Under research

# Gained 500 yards total offense

OU: 593, at lowa State (11/3/12) Opp.: 616, Baylor (11/19/11)

# Gained 600 yards total offense

OU: 677, vs. Texas (10/13/12) Opp.: 616, Baylor (11/19/11)

# Gained 700 yards total offense

OU: 829 vs. Kansas State (10/15/88)

Opp.: Under research

# Gained 800 yards total offense

OU: 829 vs. Kansas State (10/15/88)

Opp.: Under research

# Held under 100 total yards

OU: Under research

Opp.: 44, Idaho State (9/12/09)

# Held under 200 total yards

OU: 183 vs. Iowa State (10/16/10) Opp.: 171, Texas (10/8/05)

# Gained 30 first downs

OU: 34, at Iowa State (11/3/12) Opp.: 32, Texas Tech (11/21/09)



# 9.1.12 • Sun Bowl (51,500) • El Paso, Texas



#4 OKLAHOMA	24
UTEP	7

EL PASO, Texas -- Riding its defense all night and scoring a pair of touchdowns in the fourth quarter, No. 4 Oklahoma survived a scare by slogging out a 24-7 win over Texas-El Paso on Saturday night.

Oklahoma labored from the start of its opener, unable to generate much of a running game or get anything going downfield.

Tied at halftime and up just 10-7 after three quarters, the Sooners finally created a gap from the gritty Miners by stuffing UTEP on a fake punt to set up an 18-yard touchdown pass to Brannon Green midway through the fourth quarter.

They finally sealed it in the closing minutes, when Damien Williams burst through the right side and ran to the left pylon for a 65-yard touchdown run.

Jones threw for 222 yards and a pair of touchdowns on 21 of 36 passing while Williams had 103 yards on 10 carries, giving the Sooners a respectable 204 yards on the ground with his big run late.

Nathan Jeffery ran for 177 yards and returned a blocked punt 24 yards for a touchdown for UTEP, which also blocked a field goal to remain tied with Oklahoma at the half.

Score by Quarters	1	2	3	4		Score	
Oklahoma	7	0	3	14	-	24	Record: (1-0)
UTEP	7	0	0	0	-	7	Record: (0-1)

### Scoring Summary

- 1st 09:00 UTEP Jeffery, Nathan 24 yd blocked punt return (Warren, Dakota kick) 05:06 OU - Stills, Kenny 68 yd pass from Jones, Landry (Hunnicutt, Mike kick), 3-67 0:54
- 10:05 OU Hunnicutt, Mike 38 yd field goal, 13-54 4:55
- 10:32 OU Green, Brannon 18 yd pass from Jones, Landry (Hunnicutt, Mike kick), 7-41 3:01 4th 02:55 OU - Williams, Damien 65 yd run (Hunnicutt, Mike kick), 2-69 0:59

	UTEP	OU
FIRST DOWNS	19	12
RUSHES-YARDS (NET)	37-205	36-207
PASSING YDS (NET)	222	48
Passes Att-Comp-Int	36-21-0	26-7-0
TOTAL OFFENSE PLAYS-YARDS	73-427	62-255
Fumble Returns-Yards	0-0	0-0
Punt Returns-Yards	3-30	5-66
Kickoff Returns-Yards	0-0	4-66
Interception Returns-Yards	0-0	0-0
Punts (Number-Avg)	8-40.6	8-45.9
Fumbles-Lost	3-0	2-0
Penalties-Yards	7-55	6-28
Possession Time	31:37	28:23
Third-Down Conversions	5 of 16	3 of 16
Fourth-Down Conversions	1 of 1	0 of 2
Red-Zone Scores-Chances	1-1	0-1
Sacks By: Number-Yards	2-5	3-19

RUSHING: Oklahoma-Williams, Damie 10-103; Whaley, Dom 11-54; Clay, Brennan 6-26; Shannon, Frank 1-19; Stills, Kenny 1-9; Bell, Blake 3-7; Millard, Trey 2-6; Jones, Landry 3-minus 19. UTEP-JEFFERY, Nathan 21-177; WILLIAMS, Xay 5-16; MEGER, Carson 1-10; DOWELL, L. 3-7; GOLDEN, Autrey 1-3; BELL, Josh 1-3; LESLIE, Jordan 1-minus 4; LAMAISON, Nick 3-minus 5.

PASSING: Oklahoma-Jones, Landry 21-36-0-222. UTEP-LAMAISON, Nick 6-23-0-39; MEGER, Carson 1-3-

RECEIVING: Oklahoma-Stills, Kenny 6-121; Brown, Justin 4-32; Metoyer, Trey 4-21; Whaley, Dom 3-1; Millard, Trey 2-19; Green, Brannon 1-18; Clay, Brennan 1-10. UTEP-PERRY, Kevin 1-13; TOMLINSON, Eric 1-11; TRAIL, Malcolm 1-9; WENRICK, Craig 1-7; LESLIE, Jordan 1-6; HAMILTON, Ian 1-4; JEFFERY, Nathan 1-minus 2.

INTERCEPTIONS: Oklahoma-None. UTEP-None.

FUMBLES: Oklahoma-Brown, Justin 1-0; Metoyer, Trey 1-0; Whaley, Dom 1-0. UTEP-WILLIAMS, Xay 1-0; EDWARDS, M. 1-0.

SACKS (UA-A): Oklahoma-Ndulue, Chuka 0-1; King, David 1-0; Favors, Rashod 1-0. UTEP-LITTLE, DeAndre 1-0; REED, Germard 1-0; ROBERTSON, Roy 1-0.

TACKLES (UA-A): Oklahoma-Jefferson, Tony 8-2; Harris, Javon 5-3; Ndulue, Chuka 6-1; Wort, Tom 4-3; Colvin, Aaron 4-2; Washington, R.J. 3-3; Favors, Rashod 3-1; Nelson, Corey 2-2; King, David 1-3; Hurst, Demontre 2-1; Lynn, Gabe 2-1; Bird, Jaydan 2-1; McFarland, Jama 1-2; Millard, Trey 1-1; Wilson, Julian 1-1; Harris,Lamar 1-0; Way,Tress 1-0; Hunnicutt,Mike 1-0; Everett, Kass 1-0; Ibiloye,Joseph 0-1. UTEP-FELY, Josh 4-8; GRAYSON, D. 4-5; ALEXIUS, Aubrey 4-3; BAGLEY, Marcus 3-4; ROPATI, A.J. 4-2; SHARP, Gage 5-0; THOMAS, Drew 4-1; SPENCER, R. 4-1; REED, Germard 4-1; LITTLE, DeAndre 3-1; PUENTE, Anthony 2-2; WOODARD, Darren 3-0; MORGAN, Derrick 3-0; DAVIDSON, James 2-1; MARK, Terr'l 1-2; WATKINS, Greg 2-0; ROBERTSON, Roy 1-1; MUNOZ, Ruben 0-2; CORDOVA, Justin 0-2; MILLER, Wesley 1-0; HUHN, Shane 1-0; JAMES, Adrian 1-0; JEFFERY, Nathan 1-0; CAMPBELL, Ian 0-1; MILLER, Horace 0-1.

# 9.8.12 • Gaylord Family - Oklahoma Mem. Stadium (84,852) • Norman, Okla.



**FLORIDA A&M** 13 69

NORMAN, Okla. -- Running back Damien Williams ran for 156 yards and four touchdowns in a recordsetting Owen Field debut, Kenny Stills added 120 yards receiving and a score, and No. 5 Oklahoma beat Florida A&M 69-13 on Saturday night.

Williams' rushing total was the most for a player in his first game at the Sooners' home field, and he became only the fourth player at the school to eclipse 100 yards rushing in each of his first two games.

Williams surpassed the record set just last year by Dominique Whaley in his Owen Field debut, running for 136 yards in last season's opener against Tulsa.

He had the clinching 65-yard touchdown run in the fourth quarter of last week at UTEP, and one-upped that by dashing 89 yards untouched for a score in the third quarter. That tied for the seventhlongest run in Oklahoma history.

Score by Quarters	1	2	3	4		Score	
Florida A&M	0	10	3	0	-	13	Record: (0-2)
Oklahoma	14	21	21	13	_	69	Record: (2-0)

### Scoring Summary

- 1st 07:05 OU Williams, Damien 3 yd run (Hunnicutt, Mike kick), 5-67 1:18 05:17 OU - Williams, Damien 4 yd run (Hunnicutt, Mike kick), 1-4 0:05
- 2nd 10:52 FAMU VARNADORE, Chase 41 yd field goal, 4-6 1:30
  - 09:20 OU Williams, Damien 15 yd run (Hunnicutt, Mike kick), 7-75 1:32
  - 05:59 OU Stills, Kenny 16 yd pass from Jones, Landry (Hunnicutt, Mike kick), 3-8 1:15
  - 04:26 FAMU HÁRVEÝ, Travís 75 yd pass from FLEMING, Damien (VARNADORE, Chase kick), 3-78 1:28
  - 00:36 OU Metoyer, Trey 18 yd pass from Jones, Landry (Hunnicutt, Mike kick), 11-87 3:43
- 12:11 OU Clay, Brennan 3 yd run (Hunnicutt, Mike kick), 8-67 2:43
  - 10:34 OU Williams, Damien 89 yd run (Hunnicutt, Mike kick), 1-89 0:11
  - 06:49 OU Clay, Brennan 10 yd run (Hunnicutt, Mike kick), 6-74 2:36
  - 02:10 FAMU VARNADORE, Chase 46 yd field goal, 8-51 4:34
- 13:52 OU Whaley, Dom 4 yd run (Hunnicutt, Mike kick failed), 8-54 3:10
- 05:59 OU Finch, Roy 15 yd run (Hunnicutt, Mike kick), 8-71 4:40

	FAMU	OU
FIRST DOWNS	9	33
RUSHES-YARDS (NET)	28-61	41-349
PASSING YDS (NET)	174	313
Passes Att-Comp-Int	28-17-1	33-23-1
TOTAL OFFENSE PLAYS-YARDS	56-235	74-662
Fumble Returns-Yards	0-0	0-0
Punt Returns-Yards	14	3-102
Kickoff Returns-Yards	7-132	3-87
Interception Returns-Yards	11	1-1
Punts (Number-Avg)	10-36.0	2-38.5
Fumbles-Lost	0-0	1-1
Penalties-Yards	6-50	8-80
Possession Time	31:23	28:37
Third-Down Conversions	3 of 16	7 of 10
Fourth-Down Conversions	0 of 0	0 of 0
Red-Zone Scores-Chances	0-0	9-9
Sacks By: Number-Yards	3-24	5-22

RUSHING: FLORIDA A&M-OWENS, James 6-35; ROCKER, Eddie 8-34; STANLEY, JORDON 4-7; WILLIAMS, Lee 2-2; TEAM 1-minus 2; BASS, Tyler 2-minus 2; FLEMING, Damien 5-minus 13. OKLAHOMA-Williams, Damie 10-156; Whaley, Dom 10-63; Clay, Brennan 8-62; Finch, Roy 5-50; Millard, Trey 2-30; Bell, Blake 5-minus 2; Jones, Landry 1-minus 10.

PASSING: FLORIDA A&M-FLEMING, Damien 11-21-1-133; BASS, Tyler 6-7-0-41. OKLAHOMA-Jones, Landry 19-28-1-252; Bell, Blake 4-5-0-61.

RECEIVING: FLORIDA A&M-FELIX, Admasen 5-19; HARVEY, Travis 4-118; ETHERIDGE, Micha 2-19; OWENS, James 2-8; WILLIAMS, Anthon 2-4; ROCKER, Eddie 1-7; MORRIS, Michael 1-minus 1. OKLAHOMA-Stills, Kenny 10-120; Shepard, S. 3-48; Metoyer, Trey 3-30; Brown, Justin 2-55; Green, Brannon 1-18; Whaley, Dom 1-13; Musil, Marshall 1-12; Clay, Brennan 1-11; Bester, L. 1-6.

INTERCEPTIONS: FLORIDA A&M-ROBERTS, Devan 1-minus 1. OKLAHOMA-Harris, Javon 1-1.

FUMBLES: FLORIDA A&M-None. OKLAHOMA-Whaley, Dom 1-1.

SACKS (UA-A): FLORIDA A&M-MAYES, Frances 1-0; SCOTT, Padric 1-0; JACKSON, Bobby 1-0, OKLAHOMA-McFarland, Jama 2-0; Ndulue, Chuka 1-0; Franklin, Aaron 1-0; Anderson, M. 1-0.

TACKLES (UA-A): FLORIDA A&M-PILLOW, Jonathan 10-3; DENMARK, Brandon 1-5. OKLAHOMA-Franklin, Aaron 5-1; Wort, Tom 3-2; Harris, Javon 3-1; Hurst, Demontre 3-0; Anderson, M. 3-0; Phillips, J. 3-0; Paulsen ,Jesse 3-0; Nelson,Corey 2-1; McFarland,Jama 2-1; Bird,Jaydan 2-1; Shannon, Frank 1-2; Washington, R.J. 0-3; Colvin,Aaron 1-1; Millard,Trey 1-1; Harris,Lamar 1-1; Ndulue,Chuka 1-1; Simon, Gary 1-0; King, David 1-0; Stills, Kenny 1-0; Lynn, Gabe 1-0; Favors, Rashod 0-1; Jefferson, Tony 0-1; Wilson, Julian 0-1; Onuoha, Mike 0-1.

9.22.12 • Gaylord Family - Oklahoma Mem. Stadium (85,276) • Norman, Okla.



NORMAN, Okla. -- John Hubert ran for 130 yards and a touchdown, Jarell Childs scooped up a fumble and returned it for a score and No. 15 Kansas State beat No. 6 Oklahoma 24-19.

Oklahoma held a 3-0 lead with the ball in the second quarter when a one-yard fumble return by Kansas State's Jarell Childs put the Wildcats ahead, 7-3. OU appeared poised to retake the lead, but fumbled on the Kansas State one-yard line, setting up a K-State field goal. In total, three Oklahoma turnovers led to 17 Kansas State points.

Sooner quarterback Blake Bell put Oklahoma back on top 13-10 with five minutes remaining in the third quarter on a three-yard run for a touchdown, but 14-unanswered points by K-State were enough to hold on for the win.

Collin Klein picked up 228 yards of total offense and ran for the go-ahead touchdown early in the fourth quarter in a solid performance.

Landry Jones threw for 298 yards and a late touchdown to get Oklahoma (2-1, 0-1 Big 12) within five but Kansas State (4-0, 1-0) was able to run out the clock to pull out the victory.

Score by Quarters	1	2	3	4		Score	
Kansas State	0	10	0	14	-	24	Record: (4-0, 1-0)
Oklahoma	3	3	7	6	_	19	Record: (2-1 0-1)

### Scoring Summary

1st 06:16 OU - Hunnicutt, Mike 28 yd field goal, 15-80 5:35

2nd 12:20 KSU - Childs, Jarell 1 yd fumble recovery (Cantele, A. kick) 02:28 KSU - Cantele, A. 23 yd field goal, 13-88 6:59

00:35 OU - Hunnicutt, Mike 34 yd field goal, 9-58 1:53

3rd 05:00 OU - Bell,Blake 3 yd run (Hunnicutt,Mike kick), 11-88 3:46

4th 13:16 KSU - Klein, Collin 5 yd run (Cantele, A. kick), 7-38 3:04

07:27 KSU - Hubert, John 9 yd run (Cantele, A. kick), 8-77 4:32

04:09 OU - Shepard, S. 10 yd pass from Jones, Landry (Jones, Landry pass failed), 10-65 3:14

	OU	KSU
FIRST DOWNS	19	24
RUSHES-YARDS (NET)	44-213	27-88
PASSING YDS (NET)	149	298
Passes Att-Comp-Int	21-13-0	43-28-1
TOTAL OFFENSE PLAYS-YARDS	65-362	70-386
Fumble Returns-Yards	1-1	0-0
Punt Returns-Yards	0-0	0-0
Kickoff Returns-Yards	2-50	3-82
Interception Returns-Yards	1-0	0-0
Punts (Number-Avg)	5-37.0	3-37.7
Fumbles-Lost	0-0	3-2
Penalties-Yards	3-24	4-25
Possession Time	34:47	25:13
Third-Down Conversions	7 of 14	4 of 10
Fourth-Down Conversions	1 of 1	0 of 0
Red-Zone Scores-Chances	3-3	4-5
Sacks By: Number-Yards	1-11	0-0

RUSHING: Kansas State-Hubert, John 23-130; Klein, Collin 17-79; Thompson, T. 1-5; Lockett, Tyler 1-3; TEAM 2-minus 4. OKLAHOMA-Whaley, Dom 9-51; Williams, Damie 10-34; Clay, Brennan 2-15; Finch, Roy 1-11; Millard, Trey 1-minus 1; Bell, Blake 2-minus 2; Jones, Landry 2-minus 20.

PASSING: Kansas State-Klein, Collin 13-21-0-149. OKLAHOMA-Jones, Landry 28-43-1-298.

**RECEIVING:** Kansas State-Lockett, Tyler 4-37; Thompson, T. 3-49; Tannahill, T. 2-34; Harper, Chris 2-23; Hubert, John 1-5; Wilson, Braden 1-1. OKLAHOMA-Shepard, S. 7-108; Stills, Kenny 6-60; Brown, Justin 6-48; Metoyer, Trey 3-39; Williams, Damie 2-19; Millard, Trey 2-1; Clay, Brennan 1-14; Green, Brannon 1-9.

INTERCEPTIONS: Kansas State-Zimmerman, Ty 1-0. OKLAHOMA-None.

FUMBLES: Kansas State-None. OKLAHOMA-Jones, Landry 2-1; Bell, Blake 1-1.

SACKS (UA-A): Kansas State-Tuggle, Justin 1-0. OKLAHOMA-None.

TACKLES (UA-A): Kansas State-Brown, Arthur 3-5; Chapman, Allen 5-2; Milo, Jarard 4-2; Evans, Randall 4-2; Malone, Nigel 3-3; Childs, Jarell 2-3; Davis, Adam 2-2; Mueller, Ryan 3-0; Zimmerman, Ty 2-1; Lutui, Vai 2-0; Tuggle, Justin 1-1; Walker, Tre 1-1; Williams, M. 1-0; Truman, J. 1-0; Britz, Travis 1-0; Boyd, Javonta 1-0; Burns, Morgan 1-0; Barnett, Dante 0-1; Cantele, A. 0-1; Sua, John 0-1. OKLAHOMA-Jefferson, Tony 8-6; Harris, Javon 7-5; Colvin, Aaron 5-1; Hurst, Demontre 4-1; McFarland, Jama 3-2; Nelson, Corey 3-1; King, David 2-2; Wort, Tom 1-3; Ndulue, Chuka 1-3; Lynn, Gabe 3-0; Washington, R.J. 1-1; Franklin, Aaron 1-1; Walker, Casey 0-2; Wilson, Julian 0-2; Stills, Kenny 1-0; O'Hara, Patrick 0-1.

# 10.6.12 • Jones AT&T Stadium (60,800) • Lubbock, Texas



#17 OKLAHOMA	41
TEXAS TECH	20

LUBBOCK, Texas -- Landry Jones passed for two touchdowns, Blake Bell ran for two more and No. 17 Oklahoma beat Texas Tech 41-20, avenging a home loss to the Red Raiders last season.

Both of Jones' touchdown passes went for 13 yards — one each to Justin Brown and Kenny Stills. Bell, in at quarterback, scored his touchdowns from a yard out.

Javon Harris put the game out of reach midway through the third quarter when he returned an interception 46 yards for a TD to put the Sooners (3-1, 1-1) up 38-13.

The Red Raiders had their worst defensive performance this year, giving up 380 total yards after coming in ranked No. 1 in the nation.

The win was sweet for the Sooners, who lost 41-38 to the Red Raiders last season -- a defeat that broke Oklahoma's 39-game win streak in Norman. It was the first time the Sooners won in Lubbock since 2003

It also upped the Sooners' record to 19-0 in games following a loss going back to 2004. They lost at home 24-19 to Kansas State (9/22). OU has never lost back-to-back Big 12 games under head coach Bob Stoops.

Score by Quarters	1	2	3	4		Score	
Oklahoma	7	17	17	0	-	41	Record: (3-1, 1-1)
Texas Tech	7	6	0	7	-	20	Record: (4-1, 1-1)

### Scoring Summary

1st 10:59 0U - Brown, Justin 13 yd pass from Jones, Landry (Hunnicutt, Mike kick), 12-75 4:01

07:11 TTU - Williams, Kenny 7 yd run (Bustin, Ryan kick), 9-71 3:48

2nd 14:22 TTU - Bustin, Ryan 35 yd field goal, 13-78 4:56

11:08 OU - Bell, Blake 1 yd run (Hunnicutt, Mike kick), 9-66 3:14

06:58 TTU - Bustin, Ryan 43 yd field goal, 9-54 4:10

03:27 OU - Stills, Kenny 13 yd pass from Jones, Landry (Hunnicutt, Mike kick), 8-75 3:31

00:31 OU - Hunnicutt, Mike 33 yd field goal, 6-25 1:07

d 09:13 OU - Bell,Blake 1 yd run (Hunnicutt,Mike kick), 6-54 3:08

08:40 OU - Harris, Javon 46 yd interception return (Hunnicutt, Mike kick)

00:47 OU - Hunnicutt, Mike 42 yd field goal, 10-32 5:59

4th 00:56 TTU - Foster, SaDale 3 yd run (Bustin, Ryan kick), 10-86 4:29

	OU	TTU
FIRST DOWNS	22	21
RUSHES-YARDS (NET)	29-121	32-89
PASSING YDS (NET)	259	271
Passes Att-Comp-Int	40-25-0	41-26-3
TOTAL OFFENSE PLAYS-YARDS	69-380	73-360
Fumble Returns-Yards	0-0	0-0
Punt Returns-Yards	13	0-0
Kickoff Returns-Yards	2-28	3-63
Interception Returns-Yards	3-65	0-0
Punts (Number-Avg)	4-45.2	4-41.0
Fumbles-Lost	2-1	1-0
Penalties-Yards	5-42	4-33
Possession Time	29:38	30:22
Third-Down Conversions	8 of 14	9 of 15
Fourth-Down Conversions	0 of 0	0 of 1
Red-Zone Scores-Chances	6-6	3-3
Sacks By: Number-Yards	2-18	0-0

**RUSHING:** Oklahoma-Williams, Damie 14-48; Whaley,Dom 2-22; Millard,Trey 4-19; Bell,Blake 7-17; Stills,Kenny 1-13; Clay,Brennan 1-2. Texas Tech-Foster, SaDale 11-44; Stephens, Eric 11-39; Williams, Kenny 7-24; Ward, Eric 1-0; Doege, Seth 2-minus 18.

**PASSING:** Oklahoma-Jones, Landry 25-40-0-259. TTU-Doege, Seth 22-36-3-203; Brewer, Michael 4-5-0-68.

**RECEIVING:** Oklahoma-Stills, Kenny 7-43; Williams, Damie 6-82; Shepard, S. 4-41; Brown, Justin 3-19; Neal, Durron 2-38; Millard, Trey 2-26; Bester, L. 1-10. Texas Tech-Moore, Darrin 5-80; Bell, Javon 3-55; Amaro, Jace 3-29; Foster, SaDale 3-26; Ward, Eric 3-20; Stephens, Eric 3-6; Williams, Tyson 2-15; Ontiveros, Omar 1-19; Williams, Kenny 1-10; Marquez, Brad 1-7; Torres, Alex 1-4.

INTERCEPTIONS: Oklahoma-Harris, Javon 1-46; McFarland, Jama 1-13; Colvin, Aaron 1-6. TTU-None.

FUMBLES: Oklahoma-Shepard, S. 1-0; McFarland, Jama 1-1. Texas Tech-Ontiveros, Omar 1-0.

SACKS (UA-A): Oklahoma-Shannon, Frank 1-0; Nelson, Corey 1-0. Texas Tech-None.

TACKLES (UA-A): Oklahoma-Nelson,Corey 6-0; Colvin,Aaron 6-0; Shannon, Frank 5-1; Wilson,Julian 5-1; Washington,R.J. 5-0; Jefferson,Tony 4-1; Ndulue,Chuka 4-0; Franklin,Aaron 3-1; Hurst,Demontre 3-0; Lynn,Gabe 2-1; Harris,Javon 2-0; Lindley, P.L. 2-0; Harris,Lamar 1-0; Paulsen,Jesse 1-0; Anderson, M. 1-0; Simon, Gary 1-0; Walker,Casey 1-0; Finch,Roy 1-0; Wort,Tom 1-0; Ibiloye,Joseph 0-1. Texas Tech-Johnson, D.J. 9-1; Davis, Cody 9-0; Douglas, Corne. 7-0; Smith, Will 1-2; Wesley, Dennell 2-0; Bullitt, Terr. 2-0; Porter, Tre' 2-0; Hyder, Kerry 2-0; Phillips, Jarv. 2-0; Neboh, Eugene 2-0; Simmons, Delvon 1-1; Awe, Micah 1-0.

# 10.13.12 • Cotton Bowl (92,500) • Dallas, Texas



#15 TEXAS	2
#13 OKLAHOMA	6

DALLAS, Texas (AP) -- Damien Williams broke off a 95-yard touchdown run for the longest rush in Red River Rivalry history, Blake Bell powered his way in for four TDs and No. 13 Oklahoma beat No. 15 Texas 63-21 for its third straight victory in the series.

Landry Jones threw for 321 yards and two touchdowns, and fullback Trey Millard had a career-best 119 yards receiving as the Sooners (4-1, 2-1 Big 12) added another rout to Bob Stoops' impressive rivalry resume.

Oklahoma ended up with a 677-289 advantage in total yardage, with 343 yards on the ground. Williams and Millard delivered the back-breaking plays. After Texas' second of four straight three-and-outs to start the game, Williams zipped through a hole on the right side of the line and got a smashing block from receiver Kenny Stills against Quandre Diggs to clear the way for the longest run in the rivalry's 107 games. Millard then went hurdling over safety Mykkele Thompson to turn a short pass into a 73-yard gain and set up Bell's third score as the Sooners reeled off 23 straight points in the second quarter.

Score by Quarters	1	2	3	4		Score	
Texas	2	0	6	13	-	21	Record: (4-2, 1-2)
Oklahoma	13	23	10	17	_	63	Record: (4-1, 2-1)

### Scoring Summary

1st 08:48 OU - Bell, Blake 8 yd run (Hunnicutt, Mike kick blockd), 14-75 6:12

08:48 UT - Diggs, Quandre PAT return

04:09 OU - Williams, Damie 95 yd run (Hunnicutt, Mike kick), 2-95 0:20

2nd 12:39 OU - Bell,Blake 1 yd run (Hunnicutt,Mike kick), 11-62 4:42

09:41 OU - Bell,Blake 1 yd run (Hunnicutt,Mike kick), 4-77 1:48

06:28 OU - team safety

03:28 OU - Bell, Blake 1 yd run (Hunnicutt, Mike kick), 8-47 2:53

3rd 12:43 UT - Byndom, Carring 28 yd interception return (Fera, Anthony kick failed)

07:42 OU - Hunnicutt, Mike 36 yd field goal, 10-49 4:55

01:25 OU - Millard, Trey 25 yd pass from Jones, Landry (Hunnicutt, Mike kick), 6-79 2:31

4th 14:02 OU - Hunnicutt, Mike 32 yd field goal, 5-24 1:10

06:41 OU - Brown, Justin 14 yd pass from Jones, Landry (Hunnicutt, Mike kick), 7-56 3:02

04:43 UT - Davis, Mike 44 yd pass from McCoy, Case (Jordan, Nick kick), 4-75 1:57

02:15 OU - Clay, Brennan 1 yd run (Hunnicutt, Mike kick), 6-56 2:22

00:00 UT - Harris, John 19 yd pass from McCoy, Case, 9-74 2:10

	UT	OU
FIRST DOWNS	13	30
RUSHES-YARDS (NET)	23-74	51-343
PASSING YDS (NET)	215	334
Passes Att-Comp-Int	37-18-2	39-22-1
TOTAL OFFENSE PLAYS-YARDS	60-289	90-677
Fumble Returns-Yards	0-0	0-0
Punt Returns-Yards	0-0	5-67
Kickoff Returns-Yards	6-125	3-96
Interception Returns-Yards	1-28	2-14
Punts (Number-Avg)	8-49.6	4-38.5
Fumbles-Lost	1-1	1-0
Penalties-Yards	5-37	8-60
Possession Time	22:58	37:02
Third-Down Conversions	4 of 13	11 of 18
Fourth-Down Conversions	0 of 1	1 of 1
Red-Zone Scores-Chances	1-1	8-8
Sacks By: Number-Yards	1-10	1-5

RUSHING: Texas-Johnson, Daje 4-41. Oklahoma-Williams, Damie 22-167; Clay, Brennan 8-59; Whaley, Dom 6-51; Millard, Trey 3-45; Bell, Blake 11-31; Jones, Landry 1-minus 10.

**PASSING:** Texas-Ash, David 13-29-2-113; McCoy, Case 5-8-0-102. Oklahoma-Jones, Landry 21-37-1-321; Bell.Blake 1-2-0-13.

**RECEIVING:** Texas-Davis, Mike 5-89. Oklahoma-Millard, Trey 5-119; Brown, Justin 5-73; Stills, Kenny 3-37; Saunders, Jalen 2-54; Metoyer, Trey 2-14; Shepard, S. 2-9; Bester, L. 1-13; Williams, Damien 1-10; Finch, Roy 1-5.

INTERCEPTIONS: Texas-Byndom, Carring 1-28. Oklahoma-Jefferson, Tony 1-14; Colvin, Aaron 1-0.

FUMBLES: Texas-Ash, David 1-1. Oklahoma-Millard, Trey 1-0.

SACKS (UA-A): Texas-Moore, Brandon 1-0. Oklahoma-King, David 1-0.

TACKLES (UA-A): Texas-Thompson, Mykke 5-7. Oklahoma-Jefferson, Tony 5-2; Hurst, Demontre 1-3; Harris, Javon 1-3; Paulsen, Jesse 2-1; McFarland, Jama 2-1; Lynn, Gabe 2-1; Bird, Jaydan 1-2; Wort, Tom 2-0; Harris, Lamar 2-0; Wilson, Julian 2-0; Nelson, Corey 2-0; Walker, Casey 1-1; Franklin, Aaron 1-1; Hunnicutt, Mike 1-0; Shannon, Frank 1-0; Anderson, M. 1-0; Onuoha, Mike 1-0; Bester, Lacoltan 1-0; Ndulue, Chuka 1-0; Favors, Rashod 1-0; King, David 1-0; Washington, R.J. 0-1.

# 10.20.12 • Gaylord Family - Oklahoma Mem. Stadium (84,532) • Norman, Okla.



KANSAS	7
#10 OKLAHOMA	52

NORMAN, Okla. (AP) — Landry Jones threw for 291 yards and three touchdowns and No. 10 Oklahoma scored on a kickoff return and a punt return in the same game for the first time in school history while clobbering Kansas 52-7.

Justin Brown made up for a lost fumble on his previous punt return by running his next chance back 90 yards and diving at the pylon for the score. Roy Finch then opened the second half with a 100-yard runback to stretch the lead to 45-0. The Brown-Finch combo marked the first time the Sooners (5-1, 3-1 Big 12) have had two plays at least 90 yards long in the same game.

Brown and Finch helped that total with their unique double dip. Brown provided the Sooners' first punt-return score since Ryan Broyles did it in 2009, and it had been an even longer drought on kickoff returns -- since DeMarco Murray's score against Baylor in 2007.

Jones and the first-team offense scored on their first six possessions -- settling for Michael Hunnicutt's 37-yard field goal on their first drive and then scoring touchdowns on the next five.

Score by Quarters	1	2	3	4		Score	
Kansas	0	0	0	7	-	7	Record: (1-6, 0-4)
Oklahoma	10	28	14	0	-	52	Record: (5-1, 3-1)

### Scoring Summary

1st 07:41 OU - Hunnicutt, Mike 37 yd field goal, 8-53 2:50

03:49 OU - Stills, Kenny 44 yd pass from Jones, Landry (Hunnicutt, Mike kick), 4-87 0:58

2nd 12:29 OU - Bell, Blake 1 yd run (Hunnicutt, Mike kick), 7-28 3:17

10:04 OU - Brown, Justin 90 yd punt return (Hunnicutt, Mike kick)

05:12 OU - Williams, Damie 4 yd run (Hunnicutt, Mike kick), 8-47 2:36

01:12 OU - Shepard, S. 9 yd pass from Jones, Landry (Hunnicutt, Mike kick), 7-76 1:13

3rd 14:47 OU - Finch, Roy 100 yd kickoff return (Hunnicutt, Mike kick)

09:53 OU - Millard, Trey 25 yd pass from Jones, Landry (Hunnicutt, Mike kick), 6-86 2:43

4th 03:11 KU - Sims, James 1 yd run (Prolago, Nick kick), 19-80 10:22

	KU	OU
FIRST DOWNS	20	18
RUSHES-YARDS (NET)	58-185	18-93
PASSING YDS (NET)	124	313
Passes Att-Comp-Int	28-13-2	34-22-0
TOTAL OFFENSE PLAYS-YARDS	86-309	52-406
Fumble Returns-Yards	0-0	1-45
Punt Returns-Yards	1-12	5-108
Kickoff Returns-Yards	8-130	2-112
Interception Returns-Yards	0-0	2-15
Punts (Number-Avg)	7-46.3	4-46.8
Fumbles-Lost	1-1	1-1
Penalties-Yards	4-36	3-15
Possession Time	40:11	19:49
Third-Down Conversions	12 of 24	5 of 10
Fourth-Down Conversions	0 of 0	0 of 0
Red-Zone Scores-Chances	1-3	4-4
Sacks By: Number-Yards	1-16	3-21

**RUSHING:** Kansas-Sims, James 28-102; Pierson, Tony 14-67; Cummings, Micha 12-21; Cox, Taylor 3-11; Crist, Dayne 1-minus 16. Oklahoma-Clay, Brennan 4-47; Williams, Damie 8-44; Millard, Trey 2-10; Bell, Blake 3-8; Jones, Landry 1-minus 16.

**PASSING:** Kansas-Cummings, Micha 10-21-2-111; Crist, Dayne 3-6-0-13; Cox, Taylor 0-1-0-0. Oklahoma-Jones, Landry 20-29-0-300; Bell, Blake 2-5-0-13.

**RECEIVING:** Kansas-Bourbon, Brando 3-21; Pick, Kale 3-18; Sims, James 2-56; Parmalee, Tre' 2-7; Omigie, Chris 1-9; Mundine, Jimmay 1-9; Turzilli, Andre 1-4. Oklahoma-Stills, Kenny 6-90; Brown, Justin 4-72; Shepard, S. 3-46; Saunders, Jalen 3-34; Millard, Trey 2-36; Williams, Damie 2-22; Clay, Brennan 1-9; Metoyer, Trey 1-4.

INTERCEPTIONS: Kansas-None. Oklahoma-Harris, Javon 2-15.

FUMBLES: Kansas-Crist, Dayne 1-1. Oklahoma-Brown, Justin 1-1.

SACKS (UA-A): Kansas-Goodman, Ben 1-0. Oklahoma-Favors, Rashod 1-0; Ndulue, Chuka 1-0; Wort, Tom 1-0.

TACKLES (UA-A): Kansas-McDougald, Brad 7-1; Heeney, Ben 3-2; Smith, Lubbock 1-3; Tharp, Huldon 1-3; Love, Jake 0-4; Patmon, Tyler 3-0; Brown, Greg 2-1; Williams, Josh 0-2; Agostinho, Keba 1-0; Pick, Kale 1-0; Sizemore, Nick 1-0; Carnes, Justin 1-0; Goodman, Ben 1-0; Ragone, Mike 1-0; Bourbon, Brando 1-0; Bakare, Tunde 1-0; Williams, John 0-1; Willis, Darius 0-1; Miles, Schyler 0-1; McDonald, Antho 0-1. Oklahoma-Jefferson, Tony 7-4; Wort, Tom 2-5; Walker, Casey 3-3; Striker, Eric 3-3; Ndulue, Chuka 3-3; Franklin, Aaron 4-1; Harris, Lamar 3-2; Washington, R.J. 2-3; Bird, Jaydan 2-3; Favors, Rashod 3-1; Hurst, Demontre 3-1; Colvin, Aaron 3-1; Harris, Javon 2-2; Phillips, J. 2-2; Shannon, Frank 2-2; Nelson, Corey 0-4; Wilson, Julian 2-1; McFarland, Jama 1-2; King, David 0-3; Lindley, P.L. 1-1; Williams, Damon 1-1; Onuoha, Mike 0-2; Tapper, Charles 0-2; Lynn, Gabe 1-0; Everett, Kass 1-0; Paulsen, Jesse 0-1; Ibiloye, Joseph 0-1.

# 10.27.12 • Gaylord Family - Oklahoma Mem. Stadium (86,031) • Norman, Okla.



NORMAN, Okla. (AP) -- Everett Golson threw for 177 yards and plunged in for the decisive 1-yard touchdown in the fourth quarter, Manti Te'o registered a late interception and No. 5 Notre Dame beat No. 8 Oklahoma 30-13 to remain undefeated.

Landry Jones threw for 356 yards for the Sooners (5-2), who were still clinging to hope they could get back in the national title race before the loss. Saunders tied a single-game school record with 15 receptions, registering a career-high 181 yards.

Te'o and the second-ranked Irish defense frequently gave up underneath passes but prevented them from turning into big gains, making the Sooners snap the ball over and over while the Irish waited for a mistake that would snuff out the drive. Oklahoma's first two red zone possessions ended with field goals, and the Sooners turned to backup quarterback Blake Bell and their "Belldozer" short-yardage run package to finally punch one in and tie it at 13 with 9:10 remaining.

An Owen Field record crowd of 86,031, the most fans to ever witness a sporting event in Oklahoma state history, responded to the university's request to "stripe the stadium," with a candy-cane look of alternating red and white sections -- appropriately so with a cold snap running through Norman.

Score by Quarters	1	2	3	4		Score	
Notre Dame	7	3	0	20	-	30	Record: (8-0)
Oklahoma	3	3	0	7	-	13	Record: (5-2, 3-1)

Scorin	g Summary
1st	07:12 OU - Hunnicutt, Mike 28 yd field goal, 9-71 3:04
	06:24 ND - WOOD, C. 62 yd run (BRINDZA kick), 2-67 0:41
2nd	05:58 ND - BRINDZA 34 yd field goal, 13-64 5:46
	00:43 OU - Hunnicutt, Mike 30 yd field goal, 14-66 5:07
4th	13:57 ND - BRINDZA 44 yd field goal, 13-70 5:44
	09:10 OU - Bell, Blake 1 yd run (Hunnicutt, Mike kick), 7-52 2:45
	05:05 ND - GOLSON 1 yd run (BRINDZA kick), 7-73 4:00
	03:22 ND - BRINDZA 46 yd field goal, 5-16 1:05
	01:36 ND - RIDDICK 15 yd run (BRINDZA kick), 3-20 0:55

FIRST DOWNS	ND 18 39-215 188 27-14-0 66-403 0-0 0-0 4-77 1-0 4-40.8 1-0 1-5 32:28 7 of 15 0 of 0	0U 22 24-15 364 52-36-1 76-379 0-0 0-0 4-89 0-0 6-42.0 1-0 5-39 27:32 4 of 14 1 of 2
Red-Zone Scores-Chances	0 of 0 3-4	1 of 2 3-4
Sacks By: Number-Yards	2-16	1-2

RUSHING: Notre Dame-RIDDICK 19-74; WOOD, C. 7-74; GOLSON 11-64; TOMA 1-5; TEAM 1-minus 2. Oklahoma-Williams, Damie 13-29; Millard, Trey 3-11; Bell, Blake 4-6; Clay, Brennan 1-4; Jones, Landry 2-minus 16; team 1-minus 19.

PASSING: Notre Dame-GOLSON 13-25-0-177; REES 1-1-0-11; GOODMAN 0-1-0-0. Oklahoma-Jones, Landry 35-51-1-356; Bell, Blake 1-1-0-8.

RECEIVING: Notre Dame-JONES, TJ 5-55; EIFERT 3-22; DANIELS 2-36; TOMA 2-13; BROWN, C. 1-50; RID-DICK 1-12. Oklahoma-Saunders, Jalen 15-181; Stills, Kenny 7-86; Williams, Damie 5-38; Brown, Justin 4-48; Millard, Trey 2-8; Clay, Brennan 2-minus 12; Shepard, S. 1-15.

INTERCEPTIONS: Notre Dame-TE'O 1-0. Oklahoma-None.

FUMBLES: Notre Dame-TOMA 1-0. Oklahoma-Williams, Damie 1-0.

SACKS (UA-A): Notre Dame-SHEMBO 1-0; TE'O 1-0. Oklahoma-Hurst, Demontre 1-0.

TACKLES (UA-A): Notre Dame-TE'O 6-5; RUSSELL 6-3; JACKSON 7-1; FOX 3-2; SPOND 2-3; CALABRESE 2-3; FARLEY 1-4; NIX 1-3; SHEMBO 2-1; LEWIS-MOORE 2-1; WILLIAMS, Ish. 1-2; MOTTA 2-0; MOORE 0-2; SPRINGMANN 0-2; MCDANIEL 1-0; OKWARA 1-0; TUITT 1-0; BARATTI 1-0; SCHWENKE 0-1; SCHMIDT, J. 0-1. Oklahoma-Jefferson, Tony 9-2; Colvin, Aaron 6-4; Nelson, Corey 3-6; Hurst, Demontre 6-1; Wort, Tom 3-3; Walker, Casey 0-4; Lynn, Gabe 2-1; King, David 1-2; Washington, R.J. 1-2; Harris, Javon 2-0; Ndulue, Chuka 1-1; Harris, Lamar 1-0; Bird, Jaydan 1-0; Paulsen, Jesse 1-0; McGee, Stacy 0-1; Bester, L. 0-1.

# 11.3.12 • Jack Trice Stadium (56,585) • Ames, Iowa



#14 OKLAHOMA	35
IOWA STATE	20

AMES, Iowa (AP) -- Landry Jones threw for 405 yards and a season-high four touchdowns and No. 14 Oklahoma beat lowa State 35-20, moving coach Bob Stoops into a second-place tie with Bud Wilkinson on the Sooners' career win list.

Stoops posted his 145th victory with Oklahoma. He is 12 wins shy of tying Barry Switzer for the most in school history.

Brennan Clay, starting in place of an injured Damien Williams, ran for a career-best 157 yards as the Sooners bounced back from a loss to Notre Dame. Oklahoma (6-2, 4-1 Big 12) has won 20 straight following a defeat in the regular season.

Jones' 20-yard TD pass to Jalen Saunders to open the second half put the Sooners up 21-6. Oklahoma racked up 593 yards of offense, and put it away when Jones' 31-yard TD pass to Kenny Stills made it 35-13 with 10:59 left.

Score by Quarters	1	2	3	4		Score	
Oklahoma	0	14	14	7	-	35	Record: (6-2, 4-1)
Iowa State	0	6	7	7	-	20	Record: (5-4, 2-4)

### Scoring Summary

2nd 10:00 OU - Shepard, S. 20 yd pass from Jones, Landry (Hunnicutt, Mike kick), 12-90 4:40

04:10 ISU - Arceo, Edwin 27 yd field goal, 4-6 0:56

01:04 ISU - Arceo, Edwin 51 yd field goal, 7-16 2:12

00:14 OU - Stills, Kenny 21 yd pass from Jones, Landry (Hunnicutt, Mike kick), 4-75 0:50 3rd 08:52 OU - Brown, Justin 20 yd pass from Jones, Landry (Hunnicutt, Mike kick), 14-75 6:08 05:49 ISU - West, Jarvis 19 yd run (Arceo, Edwin kick), 6-65 3:03

02:04 OU - Clay, Brennan 18 yd run (Hunnicutt, Mike kick), 8-68 3:39

4th 10:59 OU - Stills, Kenny 31 yd pass from Jones, Landry (Hunnicutt, Mike kick), 4-54 1:48 06:32 ISU - Johnson, S. 2 yd run (Arceo, Edwin kick), 15-75 4:27

	00	ISU
FIRST DOWNS	34	19
RUSHES-YARDS (NET)	40-188	24-99
PASSING YDS (NET)	405	191
Passes Att-Comp-Int	45-32-2	40-20-1
TOTAL OFFENSE PLAYS-YARDS	85-593	64-290
Fumble Returns-Yards	0-0	0-0
Punt Returns-Yards	11	0-0
Kickoff Returns-Yards	2-54	3-56
Interception Returns-Yards	1-0	2-47
Punts (Number-Avg)	3-40.3	6-41.5
Fumbles-Lost	2-0	0-0
Penalties-Yards	7-71	2-10
Possession Time	36:11	23:49
Third-Down Conversions	9 of 14	5 of 14
Fourth-Down Conversions	1 of 2	1 of 1
Red-Zone Scores-Chances	3-4	3-3
Sacks By: Number-Yards	3-23	0-0

**RUSHING:** Oklahoma-Clay, Brennan 24-157; Shepard, S. 1-13; Millard, Trey 3-8; Williams, Damie 3-7; Jones, Landry 1-5; Bell, Blake 5-4; Whaley, Dom 1-2; team 2-minus 8. Iowa State-Johnson, S. 7-28; White, James 4-27; Jantz, Steele 11-21; West, Jarvis 1-19; Woody, Jeff 1-4.

PASSING: Oklahoma-Jones, Landry 32-45-2-405. lowa State-Jantz, Steele 20-40-1-191.

RECEIVING: Oklahoma-Brown, Justin 7-107; Stills, Kenny 6-92; Shepard, S. 5-77; Saunders, Jalen 4-54; Millard, Trey 3-26; Neal, Durron 2-24; Clay, Brennan 2-12; Metoyer, Trey 2-12; Finch, Roy 1-1. Iowa State-Bundrage, Q. 4-44; Gary, Albert 4-32; West, Jarvis 4-21; Young, Chris 3-33; Johnson, S. 2-33; Lenz, Josh 1-25; Horne, Aaron 1-4; Woody, Jeff 1-minus 1.

INTERCEPTIONS: Oklahoma-Jefferson, Tony 1-0. Iowa State-Givens, Durrell 2-47.

FUMBLES: Oklahoma-Brown, Justin 1-0; team 1-0, lowa State-None.

SACKS (UA-A): Oklahoma-McFarland, J. 1-0; Ndulue, Chuka 1-0; McGee, Stacy 1-0. Iowa State-None.

TACKLES (UA-A): Oklahoma-Jefferson, Tony 8-1; Lynn, Gabe 5-0; Hurst, Demontre 5-0; Washington 3-1; Harris, Javon 2-2; Phillips, J. 1-3; Nelson, Corey 1-3; Wort, Tom 1-3; Ndulue, Chuka 1-2; Shannon, Frank 2-0; Wilson, Julian 2-0; McGee, Stacy 1-1; O'Hara, Patrick 1-0; King, David 1-0; McFarland, J. 1-0; Paulsen, Jesse 1-0; Saunders, Jalen 1-0. Iowa State-George, J. 13-4; Stokes, Cliff 11-4; Givens, Durrell 9-1; Washington, J. 5-3; Klein, A.J. 5-1; Laing, Cleyon 3-2; Broomfield, D. 2-1; Reeves, Jeremy 1-1; McDonough, Jake 1-1; Durbin, Ben 1-0; Nelson, Rony 1-0; Hawley, Jace 1-0; Irving, David 1-0; Arceo, Edwin 1-0; Young, Chris 1-0; Miller, Jevohn 0-1; Scott, Willie 0-1; Jensen, Brandon 0-1; Morgan, C.J. 0-1.

Game Recaps 34

# 11.10.12 • Gaylord Family - Oklahoma Mem. Stadium (84,945) • Norman, Okla.



# BAYLOR 34 #14 OKLAHOMA 42

NORMAN, Okla. (AP) — Bob Stoops passed Bud Wilkinson on Oklahoma's career victory list as No. 14 Oklahoma defeated Baylor 42-34.

Landry Jones threw for 277 yards and two touchdowns, Damien Williams ran for 99 yards and two scores and Oklahoma limited Baylor to a season-low 172 yards passing in the victory.

Blake Bell provided some breathing room with his 55-yard touchdown run out of the "Belldozer" short-yardage package — the longest for an Oklahoma quarterback since Patrick Fletcher in 1998 — that made it 42-26 with 14:14 remaining.

The Bears, who entered the game with the nation's top overall offense and top passing attack, were held more than 200 yards below their season average thanks to a stout Sooner defense. BU quarterback Nick Florence had a season low in passing yardage, getting held to 127 yards fewer than any other game this season.

With the score at 28-26 late in the third quarter, OU put together a 75-yard drive capped by a 17-yard TD rush by Williams, then pulled ahead for good behind Bell's long TD run one minute into the fourth.

Score by Quarters	1	2	3	4		Score			
Baylor	3	14	9	8	-	34	Record: (4-5, 1-5)		
Oklahoma	14	14	7	7	-	42	Record: (7-2, 5-1)		
Scoring Summary  1st									

2nd 09:38 BU - Florence, Nick 5 yd run (Jones, Aaron kick), 6-80 1:22 06:17 OU - Williams, Damien 3 yd run (Hunnicutt, Mike kick), 8-70 3:17 00:32 BU - Seastrunk, L. 4 yd run (Jones, Aaron kick), 17-75 5:45

00:15 OU - Brown, Justin 35 yd pass from Jones, Landry (Hunnicutt, Mike kick), 2-45 0:11

3rd 12:21 BU - Jones, Aaron 21 yd field goal, 8-71 2:39 07:42 BU - Seastrunk, L. 2 yd run (Salubi, Jarred rush fumble), 6-28 1:59

02:10 OU - Williams, Damien 17 yd run (Hunnicutt, Mike kick), 12-75 5:32 14:14 OU - Bell, Blake 55 yd run (Hunnicutt, Mike kick), 3-64 1:24

4th 14:14 OU - Bell, Blake 55 yd run (Hunnicutt, Mike kick), 3-64 1:24 01:26 BU - Seastrunk, L. 6 yd run (Florence, Nick rush), 19-80 4:42

	BU	OU
FIRST DOWNS	25	28
RUSHES-YARDS (NET)	51-252	40-183
PASSING YDS (NET)	172	277
Passes Att-Comp-Int	33-12-0	36-25-1
TOTAL OFFENSE PLAYS-YARDS	84-424	76-460
Fumble Returns-Yards	1-4	0-0
Punt Returns-Yards	0-0	2-5
Kickoff Returns-Yards	1-12	3-81
Interception Returns-Yards	1-24	0-0
Punts (Number-Avg)	3-47.7	3-45.7
Fumbles-Lost	0-0	1-1
Penalties-Yards	7-55	7-48
Possession Time	27:25	32:35
Third-Down Conversions	11 of 20	9 of 13
Fourth-Down Conversions	2 of 4	0 of 0
Red-Zone Scores-Chances	5-5	4-4
Sacks By: Number-Yards	1-10	3-11

**RUSHING:** BU-Seastrunk, L. 15-91; Florence, Nick 15-83; Martin, Glasco 17-60; Salubi, Jarred 1-7; Williams, T. 1-6; Norwood, Levi 1-4; Najvar, Jordan 1-1. Oklahoma-Williams, Damie 23-99; Bell, Blake 5-74; Clay, Brennan 7-26; Millard, Trey 1-1; team 3-minus 7; Jones, Landry 1-minus 10.

PASSING: BU-Florence, Nick 12-33-0-172. Oklahoma-Jones, Landry 25-36-1-277.

**RECEIVING:** BU-Williams, T. 6-91; Sampson, Lanear 2-21; Norwood, Levi 1-37; Seastrunk, L. 1-11; Fuller, Clay 1-10; Najvar, Jordan 1-2. Oklahoma-Brown, Justin 6-83; Saunders, Jalen 5-50; Shepard, S. 3-43; Stills, Kenny 3-33; Millard, Trey 3-26; Williams, Damie 2-23; Clay, Brennan 2-9; Metoyer, Trey 1-10.

INTERCEPTIONS: BU-Hicks, Mike 1-24. Oklahoma-None.

FUMBLES: BU-None. Oklahoma-Williams, Damie 1-1.

SACKS (UA-A): BU-Hager, Bryce 1-0. Oklahoma-King, David 0-1; Jefferson, Tony 0-1; Washington 0-1; Ndulue, Chuka 0-1; Shannon, Frank 1-0.

**TACKLES (UA-A):** BU-Hager, Bryce 7-9; Holl, Sam 7-2; Lackey, Eddie 4-5; Hicks, Mike 5-3; Williams, Joe 3-4; Dixon, Ahmad 1-4; McAllister, C. 0-5; Casey, Chance 3-1; Lloyd, Terrance 1-3; Mason Jr., Gary 0-3; Trahan, Brody 2-0; Blackshear, B. 0-2; Goodley, Antwan 1-0; Johnson, Nick 1-0; Fuller, Clay 1-0; Norwood, Levi 1-0; Jones, Aaron 1-0; Wilson, Josh 0-1. Oklahoma-Harris, Javon 9-5; Jefferson, Tony 10-1; Shannon, Frank 4-4; Ndulue, Chuka 3-3; Hurst, Demontre 5-0; Wort, Tom 3-2; McGee, Stacy 2-2; King, David 2-2; Colvin, Aaron 2-1; McFarland, J. 2-1; Washington 1-1; Walker, Casey 1-1; Lynn, Gabe 1-1; Nelson, Corey 1-0; Harris, Lamar 1-0; Saunders, Jalen 1-0; Williams, Damien1-0.

Media Information 35

# **BIG 12 TELECONFERENCE**

This call is available to media only each Monday. To receive the media dial-in number, please email Joni Lehmann at joni@big12sports.com. Here is the order of participants ...

9:50 a.m. — Mack Brown, Texas 10:00 a.m. — Charlie Weis, Kansas

# 10:10 a.m. - Bob Stoops, Oklahoma

10:20 a.m. - Mike Gundy, Oklahoma State

10:30 a.m. - Bill Snyder, Kansas State

10:40 a.m. – Dana Holgorsen, West Virginia

10.50 T TI II T TI

10:50 a.m. — Tommy Tuberville, Texas Tech

11:00 a.m. - Art Briles, Baylor

11:10 a.m. - Paul Rhoads, Iowa State

11:20 a.m. – Gary Patterson, TCU

The call will be available live and archived on www. Big12Sports.com. A replay will also be provided for 48 hours, beginning at 4 p.m. CT on Mondays at 866-243-0021.



# **BIG 12 MEDIA PRESEASON POLL**

1. Oklahoma (32)	396
2. West Virginia (7)	339
3. Texas	291
4. Oklahoma State	267
5. TCU (1)	260
6. Kansas State (1)	257
7. Baylor	162
8. Iowa State	121
9. Texas Tech	116
10 Kancac	16

# **BIG 12 NEWS AND NOTES**

- The Big 12 is only conference to have 50% of its teams in this week's BCS Standings top 25.
   Eight (80%) Big 12 squads have appeared in BCS Standings thus far this season.
- The Big 12's 457.5 yards per game is on track to be the highest among FBS leagues over the last five seasons, bettering the 453.3 mark by the Conference in 2011.
- This season marks the third straight in which the Conference is averaging over 30 points a game, and the fourth out of five seasons.
- The Big 12 leads all leagues in points per game (35.7), touchdowns per game (4.59), passing TDs per game (2.29) and rushing TDs per game (2.00).
- The Conference's offenses average 73.8 plays and 457.5 yards a game while punting only 4.0 times per game. All three numbers lead the BCS.

# **COVERING THE SOONERS**

# **CREDENTIALS**

Requests for credentials are accepted online. To receive the link to the web site, e-mail Karl Anderson at karl.anderson@ou.edu. Requests must be submitted by a sports director/editor at least eight days prior to the contest. Media must show government issued photo identification upon entering the stadium. If the name on the credential and the photo ID do not match, the credential is void.

# FOR MEDIA ONLY

The University of Oklahoma Communicatoins office has opened a media-only website to assist in covering Sooner sports. The site is valuable for reporters, but also to desk personnel needing stock photographs or similar support. For information on accessing the site, contact Karl Anderson.

The communications office extends a special thank you to **Mike Brooks**. The Blanchard, Okla., resident possesses what is likely the most comprehensive statistical database on OU football. His assistance and tireless research on game day and numerous other research projects is greatly appreciated.

# **PRACTICE**

All practice sessions are closed to media and public unless otherwise posted.

On days when post-practice interviews are conducted, media should gather outside the practice site 10-15 minutes before the workout is complete. Members of the athletics communications staff will escort media into the practice facility at the appropriate time.

# **ON THE INTERNET - SOONERSPORTS.COM**

- Live audio of Bob Stoops' Monday media conference (Live air at 12:05 p.m.).
- Live/archived audio of Sooner Sports Talk with Bob Stoops (Tuesday nights starting at 7 p.m. CT).
- Live/archived audio of Coaches' Corner radio show (Thursday nights, starting at 7 p.m. CT).
- Live in-game stats, blog and audio from the Sooner Radio Network.
- Live/archived video of Bob Stoops' postgame press conference.
- Archived full-game video and Bob Stoops' review TV show (Taped on Sunday each week).
- Roster, schedules, media guides, game notes, depth chart and more at Sooner Gameday Central.

# DAILY MEDIA AVAILABILITY (SUBJECT TO CHANGE)

**Monday** - Bob Stoops participates on the Big 12's weekly teleconference at 10:10 a.m. A weekly media luncheon will begin at 11:30 a.m. at the east-side stadium club on the third floor. Select players will be available at media tables at approximately 11:15 a.m. Coach Stoops' comments at the podium will begin at 12:05 p.m. QB Landry Jones will follow Coach Stoops at the podium. Defensive coaches and players are available following practice at approximately 5:40 p.m. Please wait at the SW corner of the stadium to be escorted to the Adrian Peterson Team Meeting Room for interviews.\*\*

**Tuesday** - Offensive players and coaches will be available for post-practice interviews at approximately 5:40 p.m. Please wait at the SW corner of the stadium to be escorted to the Adrian Peterson Team Meeting Room for interviews.\*\*

**Wednesday** - Head coach Bob Stoops will be available for a five-minute, off-camera media briefing immediately following practice at approximately 5:40 p.m. Media wishing to utilize this opportunity should advise Pete Moris on Wednesdays if they have a need to participate.

Thursday, Friday - No availability

**Saturday** - Postgame availability only. Members of the OU Athletics Communications staff will escort media representatives to the appropriate postgame interview areas with five minutes remaining in the game. The Oklahoma locker room, home or away, is closed to the media at all times. Coach Stoops and several Sooner players will be brought to a designated interview area; for home games that area is the Adrian Peterson Team Meeting Room.

<sup>\*</sup>Coaches and players available at the luncheon will be unavailable the remainder of the week.

<sup>\*\*</sup>Some players may have evening classes and will not available. Coach Stoops' radio show is Tuesday evenings and he may not be available after practice that evening.

# 2012 Oklahoma Football Oklahoma Combined Team Statistics (as of Nov 10, 2012) All games

	FLORIDA A&M #15 KANSAS STATE	Score W 24-7 W 69-13 L 19-24 W 41-20	Att. 40137 84852 85276 60800	Record: All games Conference Non-Conference	Overall 7-2 5-1 2-1	Home 3-2 2-1 1-1	Away 3-0 2-0 1-0	Neutral 1-0 1-0 0-0
* Oct 13, 2012 * Oct 20, 2012 Oct 27, 2012 * Nov 03, 2012 * Nov 10, 2012	vs #15 Texas KANSAS #5 NOTRE DAME at Iowa State	W 63-21 W 52-7 L 13-30 W 35-20 W 42-34	92500 84532 86031 56585 84945	Team Statistics FIRST DOWNS Rushing Passing Penalty	_		OU 230 81 142 7	OPP 156 68 74 14
Rushing Williams, Damie Clay, Brennan Whaley, Dom Bell, Blake Millard, Trey Finch, Roy Stills, Kenny Shepard, S.	9 1 13 0 13	7 6.1 9 8 6.5 5 3 6.2 1 2 3.5 10 9 6.1 0 1 10.2 1 2 11.0 0	lg avg/g 95 76.3 41 44.2 18 40.5 55 18.0 20 14.3 17 6.8 13 2.4 13 1.4	RUSHING YARDAG Rushing Attempts Average Per Rush Average Per Game TDs Rushing PASSING YARDAGI Comp-Att-Int Average Per Pass		234-	1584 307 5.2 176.0 26 2786 358-7 7.8	1395 335 4.2 155.0 14 1532 140-281-9 5.5
team Jones, Landry Total Opponents	5 6 0 34 -3 9 12 5 102 -9 9 307 1771 187 158 9 335 1550 155 1399	7 -8.1 0 4 5.2 26	0 -6.8 5 -10.8 95 176.0 71 155.0	Average Per Catch Average Per Game TDs Passing TOTAL OFFENSE Average Per Play			11.9 309.6 18 4370 6.6	10.9 170.2 3 2927 4.8
Passing Jones, Landry Bell, Blake Total Opponents	9 122.92 8-13-0 6 9 143.41 234-358-7 6	pct yds to 55.5 2691 18 51.5 95 0 55.4 2786 18 49.8 1532 3	8 73 299.0 0 28 10.6	Average Per Game KICK RETURNS: #-\ PUNT RETURNS: #-\ INT RETURNS: #-Ya FUMBLES-LOST	Yards	2	485.6 22-629 20-308 9-95 15-6	325.2 38-711 7-74 7-98 6-2
Receiving Stills, Kenny Brown, Justin Saunders, Jalen Shepard, S. Millard, Trey Williams, Damie	Stills, Kenny 9 54 682 12.6 6 68 75.8 Brown, Justin 9 41 537 13.1 4 46 59.7 Saunders, Jalen 5 29 373 12.9 0 35 74.6 Shepard, S. 9 28 387 13.8 3 31 43.0 Millard, Trey 9 21 261 12.4 2 73 29.0				ION/Game sions sions	3.	64-435 7-41.6 29:48 62/119 4/6	38-278 55-42.8 30:12 61/147 4/10
Metoyer, Trey Clay, Brennan Neal, Durron Whaley, Dom Green, Brannon Bester, L. Finch, Roy	yer, Trey 8 16 130 8.1 1 27 16.2 Brennan 9 10 53 5.3 1 14 5.9 Durron 7 4 62 15.5 0 25 8.9 ley, Dom 6 4 14 3.5 0 13 2.3 n, Brannon 9 3 45 15.0 1 18 5.0 er, L. 9 3 29 9.7 0 13 3.2			Interceptions Harris, Javon Jefferson, Tony Colvin, Aaron McFarland, J.	no. 4 2 2 1	yds avg 62 15.5 14 7.0 6 3.0 13 13.0	td lg 1 46 0 14 0 6 0 13	
Musil, Marshall Total Opponents	9 234 2786 11.9 18 9 140 1532 10.9	3 75 170.2		Punting Way, Tress team	no. 36 15 1	yds avg Ig 538 42.7 71 0 0.0 0	6 9	i20 50+ blk 15 7 1 0 0 0
Field Goals Hunnicutt, Mike	fg pct. 01-19 20-29 10-11 90.9 0-0 2-2 PA	7-7 1-2 「	50-99 lg blk 0-0 42 1	Punt Returns Brown, Justin Saunders, Jalen Total	no. 19 1 20	yds avg 308 16.2 0 0.0 308 15.4	td lg 1 90 0 0 1 90	
Scoring Hunnicutt, Mike Bell, Blake Williams, Damie	td fg kick rush - 10-11 44-46 - 10 9	rcv pass d  	xp saf pts 74 60 54	Opponents  Kick Returns	7 no.	74 10.6 yds avg	1 26 td lg	
Clay, Brennan Stills, Kenny Brown, Justin Shepard, S. Finch, Roy Millard, Trey Green, Brannon Metoyer, Trey	6		- 36 - 36 - 30 - 18 - 12 - 12 - 6 - 6	Clay, Brennan Finch, Roy Green, Brannon Millard, Trey Total Opponents	13 7 1 1 22 38	357 27.5 250 35.7 9 9.0 13 13.0 629 28.6 711 18.7	0 44 1 100 0 9 0 13 1 100 0 34	
Harris, Javon Whaley, Dom team Jones, Landry Total Opponents	1		- 6 6 - 1 2 0 - 1 358 1 - 176	Williams, Damie Brown, Justin Total				total avg/g 882 98.0 845 93.9 5402 600.2 3810 423.3
Score by Quarter Oklahoma Opponents	rs 1st 2nd 3rd 4th 71 123 93 71 26 49 25 76	0 35	8	Total Offense Jones, Landry Williams, Damie Total Opponents	g 19 9 9 9	olays rush 357 -97 113 687 665 1584 616 1395	2691 25 0 6 2786 43	otal avg/g 94 288.2 87 76.3 70 485.6 27 325.2

#### 2012 Oklahoma Football Oklahoma Overall Team Statistics (as of Nov 10, 2012) All games

Team Statistics	OU	OPP
SCORING	358	176
Points Per Game	39.8	19.6
FIRST DOWNS	230	156
Rushing	81	68
Passing	142	74
Penalty	7	14
RUSHING YARDAGE	1584	1395
Yards gained rushing	1771	1550
Yards lost rushing	187	155
Rushing Attempts	307	335
Average Per Rush	5.2	4.2
Average Per Game	176.0	155.0
TDs Rushing	26	14
PASSING YARDAGE	2786	1532
Comp-Att-Int	234-358-7	140-281-9
Average Per Pass	7.8	5.5
Average Per Catch	11.9	10.9
Average Per Game	309.6	170.2
TDs Passing	18	3
TOTAL OFFENSE	4370	2927
Total Plays	665	616
Average Per Play	6.6	4.8
Average Per Game	485.6	325.2
KICK RETURNS: #-Yards	22-629	38-711
PUNT RETURNS: #-Yards	20-308	7-74
INT RETURNS: #-Yards	9-95	7-98
KICK RETURN AVERAGE	28.6	18.7
PUNT RETURN AVERAGE	15.4	10.6
INT RETURN AVERAGE	10.6	14.0
FUMBLES-LOST	15-6	6-2
PENALTIES-Yards	54-435	38-278
Average Per Game	48.3	30.9
PUNTS-Yards	37-1538	55-2352
Average Per Punt	41.6	42.8
Net punt average	36.3	36.4
KICKOFFS-Yards	66-4112	39-2369
Average Per Kick	62.3	60.7
Net kick average	51.0	33.7
TIME OF POSSESSION/Game	29:48	30:12
3RD-DOWN Conversions	62/119	61/147
3rd-Down Pct	52%	41%
4TH-DOWN Conversions	4/6	4/10
4th-Down Pct	67%	40%
SACKS BY-Yards	20-107	13-115
MISC YARDS	0	24
TOUCHDOWNS SCORED	47	20
FIELD GOALS-ATTEMPTS	10-11	12-17
ON-SIDE KICKS	0-0	0-2
RED-ZONE SCORES	(42-45) 93%	(19-23) 83%
RED-ZONE TOUCHDOWNS	(33-45) 73%	(14-23) 61%
PAT-ATTEMPTS	(44-46) 96%	(16-17) 94%
ATTENDANCE	425636	157522
Games/Avg Per Game	5/85127	3/52507
Neutral Site Games		1/92500

Score by Quarters	1st	2nd	3rd	4th	ОТ	Total
Oklahoma	71 1	123	93	71	0	358
Opponents	26	49	25	76	0	176

#### 2012 Oklahoma Football Oklahoma Overall Individual Statistics (as of Nov 10, 2012) All games

Rushing	gp	att	gain	loss	net	avg	td	lg	avg/g	Punt Returns	no.	yds	avg	td	lg
Williams, Damie	9	113	710	23	687	6.1	9	95	76.3	Brown, Justin	19	308	16.2	1	90
Clay, Brennan	9	61	405	7	398	6.5	5	41	44.2	Saunders, Jalen	1	0		0	0
Whaley, Dom	6	39	243	0	243	6.2	1	18	40.5	Total	20	308	15.4	1	90
Bell, Blake	9	46	182	20	162	3.5	10	55	18.0	Opponents	7	74	10.6	1	26
Millard, Trey	9	21	130	1	129	6.1	0	20	14.3						
Finch, Roy	9	6	61	0	61	10.2	1	17	6.8	Interceptions	no.	yds	avg	td	lg
Stills, Kenny	9	2	22	0	22	11.0	0	13	2.4	Harris, Javon	4	62	15.5	1	46
Shepard, S.	9	1	13	0	13	13.0	0	13	1.4	Colvin, Aaron	2	6	3.0	0	6
team	5	6	0	34	-34	-5.7	0	0	-6.8	Jefferson, Tony	2	14	7.0	0	14
Jones, Landry	9	12	5	102	-97	-8.1	0	5	-10.8	McFarland, J.	1	13	13.0	0	13
Total	9	307	1771	187	1584	5.2	26	95	176.0	Total	9	95	10.6	1	46
Opponents	9	335	1550	155	1395	4.2	14	71	155.0	Opponents	7	98	14.0	1	47
Passing	gp	ef	fic com	p-att-in	it po	ct	yds	td	lg avg/g	Kick Returns	no.	yds	avg	td	lg
Jones, Landry	9	144.	19 22 <i>6</i>	5-345-7	65.	.5 2	691	18	73 299.0	Clay, Brennan	13	357	27.5	0	44
Bell, Blake	9	122.	92 8	-13-0	61.	.5	95	0	28 10.6	Finch, Roy	7	250	35.7	1	100
Total	9	143.	41 234	1-358-7	65.	.4 2	786	18	73 309.6	Millard, Trey	1	13	13.0	0	13
Opponents	9	92.	74 140	)-281-9	49.	.8 1	532	3	75 170.2	Green, Brannon	1	9	9.0	0	9
										Total	22	629	28.6	1	100
Receiving	gp	no.	yds	avg	td	lg	avg	/g		Opponents	38	711	18.7	0	34
Stills, Kenny	9	54	682	12.6	6	68	75	.8							
Brown, Justin	9	41	537	13.1	4	46	59	.7		Fumble Returns	no.	yds	avg	td	lg
Saunders, Jalen	5	29	373	12.9	0	35	74	.6		Walker, Casey	1	45	45.0	0	45
Shepard, S.	9	28	387	13.8	3	31	43	.0		Total	1	45	45.0	0	45
Millard, Trey	9	21	261	12.4	2	73	29	.0		Opponents	2	5	2.5	1	4
Williams, Damie	9	18	195	10.8	0	38	21	.7							
Metoyer, Trey	8	16	130	8.1	1	27	16	.2							
Clay, Brennan	9	10	53	5.3	1	14	5	.9							
Neal, Durron	7	4	62	15.5	0	25	8	.9							
Whaley, Dom	6	4	14	3.5	0	13	2	.3							
Green, Brannon	9	3	45	15.0	1	18	5	.0							
Bester, L.	9	3	29	9.7	0	13	3	.2							
Finch, Roy	9	2	6	3.0	0	5	0	.7							
Musil, Marshall	2	1	12	12.0	0	12	6	.0							
Total	9	234	2786	11.9	18	73	309								
Opponents	9	140	1532	10.9	3		170								
* *															

#### 2012 Oklahoma Football Oklahoma Overall Individual Statistics (as of Nov 10, 2012) All games

				PAT				
Scoring	td	fg	kick	rush	rcv pass	dxp	saf	pts
Hunnicutt, Mike	-	10-11	44-46	-		-	-	74
Bell, Blake	10	-	-	-		-	-	60
Williams, Damie	9	-	-	-		-	-	54
Clay, Brennan	6	-	-	-		-	-	36
Stills, Kenny	6	-	-	-		-	-	36
Brown, Justin	5	-	-	-		-	-	30
Shepard, S.	3	-	-	-		-	-	18
Finch, Roy	2	-	-	-		-	-	12
Millard, Trey	2	-	-	-		-	-	12
Whaley, Dom	1	-	-	-		-	-	6
Harris, Javon	1	-	-	-		-	-	6
Green, Brannon	1	-	-	-		-	-	6
Metoyer, Trey	1	-	-	-		-	-	6
team	-	-	-	-		-	1	2
Jones, Landry	-	-	-	-	- 0-1	-	-	0
Total	47	10-11	44-46	-	- 0-1	-	1	358
Opponents	20	12-17	16-17	1-2		1	-	176

Total Offense	g	plays	rush	pass	total	avg/g
Jones, Landry	9	357	-97	2691	2594	288.2
Williams, Damie	9	113	687	0	687	76.3
Clay, Brennan	9	61	398	0	398	44.2
Bell, Blake	9	59	162	95	257	28.6
Whaley, Dom	6	39	243	0	243	40.5
Millard, Trey	9	21	129	0	129	14.3
Finch, Roy	9	6	61	0	61	6.8
Stills, Kenny	9	2	22	0	22	2.4
Shepard, S.	9	1	13	0	13	1.4
team	5	6	-34	0	-34	-6.8
Total	9	665	1584	2786	4370	485.6
Opponents	9	616	1395	1532	2927	325.2

Field Goals	īg	pct. 01-19	20-29	30-39	40-49	50-99	ıg	DIK
Hunnicutt, Mike	10-11	90.9 0-0	2-2	7-7	1-2	0-0	42	1

FG Sequence	Oklahoma	Opponents
UTEP	44,(38)	45,31,41
FLORIDA A&M	-	(41),(46)
Kansas State	(28),(34)	(23)
Texas Tech	(33),(42)	(35),(43)
Texas	(36),(32)	-
Kansas	(37)	30
Notre Dame	(28),(30)	(34),35,(44),(46)
Iowa State	-	(27),(51)
Baylor	-	(58),(21)

Punting	no.	yds	avg	lg	tb	fc	i20	50+	blk
Way, Tress	36	1538	42.7	71	6	9	15	7	1
team	1	0	0.0	0	0	0	0	0	0
Total	37	1538	41.6	71	6	9	15	7	1
Opponents	55	2352	42.8	67	2	18	15	12	0
Kickoffs	no.	yds	avg	tb	ob	retn	n	et y	ydln
O'Hara,Patrick	38	2393	63.0	19	1				
Hunnicutt, Mike	24	1492	62.2	8	0				
Way, Tress	2	99	49.5	0	0				
Hodgson, Nick	2	128	64.0	0	0				
Total	66	4112	62.3	27	1	18.7	41	.3	23
Opponents	39	2369	60.7	17	0	28.6	33	3.7	31

Numbers in (parentheses) indicate field goal was made.

#### 2012 Oklahoma Football Oklahoma Overall Individual Statistics (as of Nov 10, 2012) All games

All Purpose	g	rush	rcv	pr	kr	ir	total	avg/g
Williams, Damie	9	687	195	0	0	0	882	98.0
Brown, Justin	9	0	537	308	0	0	845	93.9
Clay, Brennan	9	398	53	0	357	0	808	89.8
Stills, Kenny	9	22	682	0	0	0	704	78.2
Millard, Trey	9	129	261	0	13	0	403	44.8
Shepard, S.	9	13	387	0	0	0	400	44.4
Saunders, Jalen	5	0	373	0	0	0	373	74.6
Finch, Roy	9	61	6	0	250	0	317	35.2
Whaley, Dom	6	243	14	0	0	0	257	42.8
Bell, Blake	9	162	0	0	0	0	162	18.0
Metoyer, Trey	8	0	130	0	0	0	130	16.2
Harris, Javon	9	0	0	0	0	62	62	6.9
Neal, Durron	7	0	62	0	0	0	62	8.9
Green, Brannon	9	0	45	0	9	0	54	6.0
Bester, L.	9	0	29	0	0	0	29	3.2
Jefferson, Tony	9	0	0	0	0	14	14	1.6
McFarland, J.	9	0	0	0	0	13	13	1.4
Musil, Marshall	2	0	12	0	0	0	12	6.0
Colvin, Aaron	9	0	0	0	0	6	6	0.7
team	5	-34	0	0	0	0	-34	-6.8
Jones, Landry	9	-97	0	0	0	0	-97	-10.8
Total	9	1584	2786	308	629	95	5402	600.2
Opponents	9	1395	1532	74	711	98	3810	423.3

#### 2012 Oklahoma Football Oklahoma Overall Defensive Statistics (as of Nov 10, 2012) All games

			Ta	ickles		Sacks	Pass d	lefens	e .	Fumbles		blkd	
# Defensive Leaders	gp	ua	а	tot	tfl/yds	no-yds	int-yds	brup	qbh	rcv-yds	ff	kick	saf
1 Jefferson, Tony	9	54	25	79	2.5-6	0.5-3	2-14	2					
30 Harris, Javon	9	32	22	54	1.0-4		4-62	2					
21 Wort, Tom	9	17	24	41	3.5-19	1.0-11		1	2		2		
6 Hurst, Demontre	9	31	8	39	1.0-2	1.0-2		6		1-0			
7 Nelson, Corey	9	18	19	37	3.5-13	1.0-8		2	2				
14 Colvin, Aaron	9	24	13	37	0.5-1		2-6	7					
98 Ndulue, Chuka	9	17	18	35	5.0-10	4.0-9			4		1		
11 Washington	9	15	16	31	2.0-8	0.5-2		1	3				
20 Shannon, Frank	8	15	9	24	3.0-13	2.0-12							
9 Lynn, Gabe	9	18	6	24	1.5-2			2	1				
97 McFarland, J.	9	10	11	21	5.0-27	3.0-23	1-13		1				
90 King, David	9	9	12	21	2.0-9	2.5-8			5				
25 Franklin, Aaron	9	14	5	19	1.0-8	1.0-8			1				
2 Wilson, Julian	9	12	6	18	1.0-2			1	1				
53 Walker, Casey	7	6	11	17	1.5-5				3	1-45			
44 Bird, Jaydan	9	6	9	15	0.5-1								
1H Harris, Lamar	9	10	3	13									
80 Phillips, J.	8	6	5	11									
42 Paulsen, Jesse	9	8	2	10									
1F Favors, Rashod	7	4	6	10	1.5-11	1.5-11			1				
92 McGee, Stacy	3	3	4	7	1.0-6	1.0-6			1				
41 Striker, Eric	9	3	3	6									
77 Anderson, M.	4	5		5	2.0-5	1.0-4							
84 Onuoha, Mike	4	1	3	4					1				
40 Lindley, P.L.	5	3	1	4					2				
33 Millard, Trey	9	1	3	4									
5 Ibiloye, Joseph	9		3	3									
81 Bester, L.	9	1	1	2									
1A Saunders, Jalen	5	2		2									
18 Hunnicutt, Mike	9	2		2									
91 Tapper, Charles	5		2	2									
23 Everett, Kass	7	2		2	1.0-2						1		
43 O'Hara, Patrick	6	1	1	2									
4 Stills, Kenny	9	2		2									
27 Simon, Gary	3	2		2									
95 Williams, Damon	1	1	1	2									
36 Way, Tress	9	1		1									
22 Finch, Roy	9	1		1									
2 Williams, Damie	9	1		1									
TM team	5		·										1
Total	9	358	252	610	40-154	20-107	9-95	24	28	2-45	4		<del>_</del>
Opponents	9	351	307	658	39-177	13-115	7-98	36	13	6-5	9	3	
Opponents	9	33 I	307	იაგ	39-1//	13-115	7-98	30	13	0-5	9	3	•

# 2012 Oklahoma Football Oklahoma Team Game-by-Game (as of Nov 10, 2012) All games

#### TEAM STATISTICS

			Rushin	g			Receivir	ng		Pas	ssing			Kid	k Reti	urns		Pu	nt Ret	urns		tot
Date	Opponent	no.	yds	td	lg	no.	yds	td	lg	cmp-att-int	yds	td	Ig	no.	yds	td	lg	no.	yds	td	lg	off
Sept 1	at UTEP	37	205	1	65	21	222	2	68	21-36-0	222	2	68	0	0	0	0	3	30	0	26	427
Sep 08	FLORIDA A&M	41	349	8	89	23	313	2	46	23-33-1	313	2	46	3	87	0	39	3	102	0	62	662
Sep 22	KANSAS STATE	27	87	1	11	28	299	1	27	28-43-1	299	1	27	3	82	0	36	0	0	0	0	386
Oct 06	at Texas Tech	29	121	2	18	25	259	2	38	25-40-0	259	2	38	2	28	0	15	1	-3	0	0	380
Oct 13	vs Texas	51	343	6	95	22	334	2	73	22-39-1	334	2	73	3	96	0	42	5	67	0	44	677
Oct 20	KANSAS	18	93	2	41	22	313	3	44	22-34-0	313	3	44	2	112	1 1	100	5	108	1	90	406
Oct 27	NOTRE DAME	24	15	1	7	36	364	0	35	36-52-1	364	0	35	4	89	0	44	0	0	0	0	379
Nov 03	at Iowa State	40	188	1	18	32	405	4	40	32-45-2	405	4	40	2	54	0	30	1	-1	0	0	593
Nov 10	BAYLOR	40	183	4	55	25	277	2	35	25-36-1	277	2	35	3	81	0	36	2	5	0	4	460
		307	1584	26	95	234	2786	18	73	234-358-7	2786	18	73	22	629	1 1	100	20	308	1	90	4370
Opponent	S	335	1395	14	71	140	1532	3	75	140-281-9	1532	3	75	38	711	0	34	7	74	1	26	2927

Games played: 9 Avg per rush: 5.2 Avg per catch: 11.9 Pass efficiency: 143.41 Kick ret avg: 28.6 Punt ret avg: 15.4 All purpose avg/game: 600.2 Total offense avg/gm: 485.6

		Ta	ckles		Sacks	Fum	ble	Pass I	Defense	.	Blkd	PAT A	ttempt	s		
Date Opponent	ua	а	total	tfl-yds	no-yds	ff	fr-yds	int-yds	qbh	brup	kick	kick	rush	rcv	saf	pts
Sept 1 at UTEP	21	56	77	5.0-17	2.0-5	1	0-0	0-0	7	6	0	3-3	0	0	0	24
Sep 08 FLORIDA A&M	38	20	58	6.0-23	5.0-22	0	0-0	1-1	2	3	0	9-10	0	0	0	69
Sep 22 KANSAS STATE	39	32	71	2.0-2	0.0-0	0	0-0	0-0	0	2	0	1-1	0	0	0	19
Oct 06 at Texas Tech	54	6	60	5.0-27	2.0-18	0	0-0	3-65	2	2	0	5-5	0	0	0	41
Oct 13 vs Texas	32	16	48	7.0-18	1.0-5	1	1-0	2-14	4	1	0	7-8	0	0	1	63
Oct 20 KANSAS	51	54	105	6.0-28	3.0-21	1	1-45	2-15	2	1	0	7-7	0	0	0	52
Oct 27 NOTRE DAME	37	28	65	2.0-4	1.0-2	1	0-0	0-0	7	2	0	1-1	0	0	0	13
Nov 03 at Iowa State	37	16	53	4.0-24	3.0-23	0	0-0	1-0	3	2	0	5-5	0	0	0	35
Nov 10 BAYLOR	49	24	73	3.0-11	3.0-11	0	0-0	0-0	1	5	0	6-6	0	0	0	42
	358	252	610	40.0-154	20.0-107	4	2-45	9-95	28	24	0	44-46	0	0	1	358
Opponents	351	307	658	39.5-177	13.0-115	9	6-5	7-98	13	36	3	16-17	1	0	0	176

					Pun	iting					Field	Goals			Ki	ckoffs		
Date	Opponent	no.	yds	avg	long	blkd	tb	fc	50+	i20	md-att	long bl	kd	no.	yds	avg	tb	ob
Sept 1	at UTEP	8	325	40.6	54	1	1	2	3	4	1-2	38	1	5	324	64.8	1	0
Sep 08	FLORIDA A&M	2	77	38.5	45	0	0	0	0	2	0-0	0	0	11	698	63.5	4	0
Sep 22	KANSAS STATE	3	113	37.7	44	0	0	0	0	0	2-2	34	0	5	308	61.6	3	0
Oct 06	at Texas Tech	4	181	45.2	71	0	0	3	1	2	2-2	42	0	8	511	63.9	5	0
Oct 13	vs Texas	4	154	38.5	49	0	0	0	0	1	2-2	36	0	11	690	62.7	5	0
Oct 20	KANSAS	4	178	44.5	52	0	1	0	1	0	1-1	37	0	9	564	62.7	1	0
Oct 27	NOTRE DAME	6	252	42.0	60	0	0	4	1	5	2-2	30	0	4	236	59.0	0	0
Nov 03	at Iowa State	3	121	40.3	47	0	1	0	0	1	0-0	0	0	6	347	57.8	2	1
Nov 10	BAYLOR	3	137	45.7	50	0	3	0	1	0	0-0	0	0	7	434	62.0	6	0
		37	1538	41.6	71	1	6	9	7	15	10-11	42	1	66	4112	62.3	27	1
Oppone	nts	55	2352	42.8	67	0	2	18	12	15	12-17	58	0	39	2369	60.7	17	0

# 2012 Oklahoma Football Oklahoma Opponent Game-by-Game (as of Nov 10, 2012) All games

#### OPPONENT STATISTICS

			Rushin	g		- 1	Receivir	ng		Pas	ssing			Kid	k Retu	ırns		Pur	nt Reti	urns		tot
Date	Opponent	no.	yds	td	lg	no.	yds	td	lg	cmp-att-int	yds	td	lg	no.	yds	td	lg	no.	yds	td	lg	off
Sept 1	at UTEP	36	207	0	71	7	48	0	13	7-26-0	48	0	13	4	66	0	23	5	66	1	26	255
Sep 08	FLORIDA A&M	28	61	0	16	17	174	1	75	17-28-1	174	1	75	7	132	0	24	1	-4	0	0	235
Sep 22	KANSAS STATE	44	213	2	36	13	149	0	26	13-21-0	149	0	26	2	50	0	28	0	0	0	0	362
Oct 06	at Texas Tech	32	89	2	14	26	271	0	36	26-41-3	271	0	36	3	63	0	29	0	0	0	0	360
Oct 13	vs Texas	23	74	0	29	18	215	2	44	18-37-2	215	2	44	6	125	0	34	0	0	0	0	289
Oct 20	KANSAS	58	185	1	14	13	124	0	51	13-28-2	124	0	51	8	130	0	28	1	12	0	12	309
Oct 27	NOTRE DAME	39	215	3	62	14	188	0	50	14-27-0	188	0	50	4	77	0	21	0	0	0	0	403
Nov 03	at Iowa State	24	99	2	20	20	191	0	28	20-40-1	191	0	28	3	56	0	22	0	0	0	0	290
Nov 10	BAYLOR	51	252	4	24	12	172	0	56	12-33-0	172	0	56	1	12	0	12	0	0	0	0	424
		335	1395	14	71	140	1532	3	75	140-281-9	1532	3	75	38	711	0	34	7	74	1	26	2927
Oklahoma	l	307	1584	26	95	234	2786	18	73	234-358-7	2786	18	73	22	629	1	100	20	308	1	90	4370

Games played: 9 Avg per rush: 4.2 Avg per catch: 10.9 Pass efficiency: 92.74 Kick ret avg: 18.7 Punt ret avg: 10.6 All purpose avg/game: 423.3 Total offense avg/gm: 325.2

	0.0		Ta	ckles		Sacks	Fum	nble	Pass	Defense	,	Blkd	PAT A	ttempt	s		
Date Oppone	nt	ua	a	total	tfl-yds	no-yds	ff	fr-yds	int-yds	qbh	brup	kick	kick	rush	rcv	saf	pts
Sept 1 at UTE	Р	19	76	95	6.0-26	3.0-19	2	0-0	0-0	8	5	2	1-1	0	0	0	7
Sep 08 FLORII	DA A&M	43	23	66	5.0-28	3.0-24	1	1-0	11	0	4	0	1-1	0	0	0	13
Sep 22 KANSA	S STATE	37	26	63	4.0-23	2.0-20	2	2-1	1-0	2	2	0	3-3	0	0	0	24
Oct 06 at Texa	s Tech	51	4	55	7.0-16	0.0-0	1	1-0	0-0	0	7	0	2-2	0	0	0	20
Oct 13 vs Texa	ns .	43	58	101	6.5-22	1.0-10	1	0-0	1-28	0	3	1	1-2	0	0	0	21
Oct 20 KANSA	S	25	22	47	2.0-18	1.0-16	0	1-0	0-0	0	4	0	1-1	0	0	0	7
Oct 27 NOTRE	DAME	39	34	73	7.0-32	2.0-16	1	0-0	1-0	1	3	0	3-3	0	0	0	30
Nov 03 at Iowa	State	56	22	78	1.0-2	0.0-0	0	0-0	2-47	2	5	0	2-2	0	0	0	20
Nov 10 BAYLO	R	38	42	80	1.0-10	1.0-10	1	1-4	1-24	0	3	0	2-2	1	0	0	34
		351	307	658	39.5-177	13.0-115	9	6-5	7-98	13	36	3	16-17	1	0	0	176
Oklahoma		358	252	610	40.0-154	20.0-107	4	2-45	9-95	28	24	0	44-46	0	0	1	358

					Pun	iting					Field	Goals		Ki	ckoffs		
Date	Opponent	no.	yds	avg	long	blkd	tb	fc	50+	i20	md-att	long blk	no.	yds	avg	tb	ob
Sept 1	at UTEP	8	367	45.9	67	0	1	1	3	1	0-3	0	) 2	130	65.0	2	0
Sep 08	FLORIDA A&M	10	360	36.0	45	0	0	4	0	0	2-2	46	) 4	245	61.2	1	0
Sep 22	KANSAS STATE	5	185	37.0	49	0	0	3	0	5	1-1	23	5	302	60.4	2	0
Oct 06	at Texas Tech	4	164	41.0	47	0	0	3	0	0	2-2	43	5	304	60.8	3	0
Oct 13	vs Texas	8	397	49.6	65	0	0	2	3	2	0-0	0	) 4	257	64.2	1	0
Oct 20	KANSAS	7	324	46.3	60	0	0	1	3	3	0-1	0	) 2	114	57.0	0	0
Oct 27	NOTRE DAME	4	163	40.8	51	0	0	3	1	1	3-4	46	7	445	63.6	3	0
Nov 03	at Iowa State	6	249	41.5	48	0	1	1	0	3	2-2	51	) 4	247	61.8	2	0
Nov 10	BAYLOR	3	143	47.7	55	0	0	0	2	0	2-2	58	) 6	325	54.2	3	0
		55	2352	42.8	67	0	2	18	12	15	12-17	58	39	2369	60.7	17	0
Oklahor	na	37	1538	41.6	71	1	6	9	7	15	10-11	42	l 66	4112	62.3	27	1

#### INDIVIDUAL GAME HIGHS

Rushes	24	Clay, Brennan at Iowa State (Nov 03, 2012)
Yards Rushing	167	Williams, Damie vs Texas (Oct 13, 2012)
TD Rushes	4	Williams, Damie vs FLORIDA A&M (Sep 08, 2012)
	4	Bell, Blake vs Texas (Oct 13, 2012)
Long Rush	95	Williams, Damie vs Texas (Oct 13, 2012)
Pass attempts	51	Jones, Landry vs Notre Dame (Oct 27, 2012)
Pass completions	35	Jones, Landry vs Notre Dame (Oct 27, 2012)
Yards Passing	405	Jones, Landry at Iowa State (Nov 03, 2012)
TD Passes	4	Jones, Landry at Iowa State (Nov 03, 2012)
Long Pass	73	Jones, Landry vs Texas (Oct 13, 2012)
Receptions	15	Saunders, Jalen vs Notre Dame (Oct 27, 2012)
Yards Receiving	181	Saunders, Jalen vs Notre Dame (Oct 27, 2012)
TD Receptions	2	Stills, Kenny at Iowa State (Nov 03, 2012)
Long Reception	73	Millard, Trey vs Texas (Oct 13, 2012)
Field Goals	2	Hunnicutt, Mike vs Kansas State (Sep 22, 2012)
	2	Hunnicutt, Mike at Texas Tech (Oct 06, 2012)
	2	Hunnicutt, Mike vs Texas (Oct 13, 2012)
	2	Hunnicutt, Mike vs Notre Dame (Oct 27, 2012)
Long Field Goal	42	Hunnicutt, Mike at Texas Tech (Oct 06, 2012)
Punts	7	Way, Tress at UTEP (Sept 1, 2012)
Punting Avg	46.4	Way, Tress at UTEP (Sept 1, 2012)
Long Punt	71	Way, Tress at Texas Tech (Oct 06, 2012)
Punts inside 20	5	Way, Tress vs Notre Dame (Oct 27, 2012)
Long Punt Return	90	Brown, Justin vs Kansas (Oct 20, 2012)
Long Kickoff Return	100	Finch, Roy vs Kansas (Oct 20, 2012)
Tackles	14	Jefferson, Tony vs Kansas State (Sep 22, 2012)
	14	Harris, Javon vs Baylor (Nov 10, 2012)
Sacks	2.0	McFarland, J. vs FLORIDA A&M (Sep 08, 2012)
Tackles For Loss	2.0	McFarland, J. vs FLORIDA A&M (Sep 08, 2012)
	2.0	Nelson, Corey vs Texas (Oct 13, 2012)
	2.0	Wort, Tom vs Kansas (Oct 20, 2012)
Interceptions	2	Harris, Javon vs Kansas (Oct 20, 2012)

#### TEAM GAME HIGHS

Rushes	51	vs Texas (Oct 13, 2012)
Yards Rushing	349	vs FLORIDA A&M (Sep 08, 2012)
Yards Per Rush	8.5	vs FLORIDA A&M (Sep 08, 2012)
TD Rushes	8	vs FLORIDA A&M (Sep 08, 2012)
Pass attempts	52	vs Notre Dame (Oct 27, 2012)
Pass completions	36	vs Notre Dame (Oct 27, 2012)
Yards Passing	405	at Iowa State (Nov 03, 2012)
Yards Per Pass	9.5	vs FLORIDA A&M (Sep 08, 2012)
TD Passes	4	at Iowa State (Nov 03, 2012)
Total Plays	90	vs Texas (Oct 13, 2012)
Total Offense	677	vs Texas (Oct 13, 2012)
Yards Per Play	8.9	vs FLORIDA A&M (Sep 08, 2012)
Points	69	vs FLORIDA A&M (Sep 08, 2012)
Sacks By	5	vs FLORIDA A&M (Sep 08, 2012)
First Downs	34	at Iowa State (Nov 03, 2012)
Penalties	8	vs FLORIDA A&M (Sep 08, 2012)
	8	vs Texas (Oct 13, 2012)
Penalty Yards	80	vs FLORIDA A&M (Sep 08, 2012)
Turnovers	3	vs Kansas State (Sep 22, 2012)
Interceptions By	3	at Texas Tech (Oct 06, 2012)
Punts	8	at UTEP (Sept 1, 2012)
Punting Avg	45.7	vs Baylor (Nov 10, 2012)
Long Punt	71	at Texas Tech (Oct 06, 2012)
Punts inside 20	5	vs Notre Dame (Oct 27, 2012)
Long Punt Return	90	vs Kansas (Oct 20, 2012)

#### OPPONENT INDIVIDUAL GAME HIGHS

Rushes	28	Sims, James, vs Kansas (Oct 20, 2012)
Yards Rushing	177	JEFFERY, Nathan, at UTEP (Sept 1, 2012)
TD Rushes	3	Seastrunk, L., vs Baylor (Nov 10, 2012)
Long Rush	71	JEFFERY, Nathan, at UTEP (Sept 1, 2012)
Pass attempts	40	Jantz, Steele, at Iowa State (Nov 03, 2012)
Pass completions	22	Doege, Seth, at Texas Tech (Oct 06, 2012)
Yards Passing	203	Doege, Seth, at Texas Tech (Oct 06, 2012)
TD Passes	2	McCoy, Case, vs Texas (Oct 13, 2012)
Long Pass	75	FLEMING, Damien, vs FLORIDA A&M (Sep 08, 2012)
Receptions	6	Williams, T., vs Baylor (Nov 10, 2012)
Yards Receiving	118	HARVEY, Travis, vs FLORIDA A&M (Sep 08, 2012)
TD Receptions	1	HARVEY, Travis, vs FLORIDA A&M (Sep 08, 2012)
	1	Davis, Mike, vs Texas (Oct 13, 2012)
	1	Harris, John, vs Texas (Oct 13, 2012)
Long Reception	75	HARVEY, Travis, vs FLORIDA A&M (Sep 08, 2012)
Field Goals	3	BRINDZA, vs Notre Dame (Oct 27, 2012)
Long Field Goal	58	Jones, Aaron, vs Baylor (Nov 10, 2012)
Punts	10	HOLDREN, Branden, vs FLORIDA A&M (Sep 08, 2012)
Punting Avg	49.6	King, Alex, vs Texas (Oct 13, 2012)
Long Punt	67	CAMPBELL, Ian, at UTEP (Sept 1, 2012)
Punts inside 20	5	Doerr, Ryan, vs Kansas State (Sep 22, 2012)
Long Punt Return	26	EDWARDS, M., at UTEP (Sept 1, 2012)
Long Kickoff Return	34	Goodwin, Marqui, vs Texas (Oct 13, 2012)
Tackles	17	George, J., at Iowa State (Nov 03, 2012)
Sacks	1.0	ROBERTSON, Roy, at UTEP (Sept 1, 2012)
	1.0	LITTLE, DeAndre, at UTEP (Sept 1, 2012)
	1.0	REED, Germard, at UTEP (Sept 1, 2012)
	1.0	JACKSON,Bobby, vs FLORIDA A&M (Sep 08, 2012)
	1.0	MAYES, Frances, vs FLORIDA A&M (Sep 08, 2012)
	1.0	SCOTT,Padric, vs FLORIDA A&M (Sep 08, 2012)
	1.0	Tuggle, Justin, vs Kansas State (Sep 22, 2012)
	1.0	Boyd, Javonta, vs Kansas State (Sep 22, 2012)
	1.0	Moore, Brandon, vs Texas (Oct 13, 2012)
	1.0	Goodman, Ben, vs Kansas (Oct 20, 2012)
	1.0	TE'O, vs Notre Dame (Oct 27, 2012)
	1.0	SHEMBO, vs Notre Dame (Oct 27, 2012)
	1.0	Hager, Bryce, vs Baylor (Nov 10, 2012)
Tackles For Loss	3.0	Douglas, Corne., at Texas Tech (Oct 06, 2012)
Interceptions	2	Givens, Durrell, at Iowa State (Nov 03, 2012)

#### OPPONENT TEAM GAME HIGHS

Rushes	58	vs Kansas (Oct 20, 2012)
Yards Rushing	252	vs Baylor (Nov 10, 2012)
Yards Per Rush	5.8	at UTEP (Sept 1, 2012)
TD Rushes	4	vs Baylor (Nov 10, 2012)
Pass attempts	41	at Texas Tech (Oct 06, 2012)
Pass completions	26	at Texas Tech (Oct 06, 2012)
Yards Passing	271	at Texas Tech (Oct 06, 2012)
Yards Per Pass	7.1	vs Kansas State (Sep 22, 2012)
TD Passes	2	vs Texas (Oct 13, 2012)
Total Plays	86	vs Kansas (Oct 20, 2012)
Total Offense	424	vs Baylor (Nov 10, 2012)
Yards Per Play	6.1	vs Notre Dame (Oct 27, 2012)
Points	34	vs Baylor (Nov 10, 2012)
Sacks By	3	at UTEP (Sept 1, 2012)
	3	vs FLORIDA A&M (Sep 08, 2012)
First Downs	25	vs Baylor (Nov 10, 2012)
Penalties	7	vs Baylor (Nov 10, 2012)
Penalty Yards	55	vs Baylor (Nov 10, 2012)
Turnovers	3	at Texas Tech (Oct 06, 2012)
	3	vs Texas (Oct 13, 2012)
	3	vs Kansas (Oct 20, 2012)
Interceptions By	2	at Iowa State (Nov 03, 2012)
Punts	10	vs FLORIDA A&M (Sep 08, 2012)
Punting Avg	49.6	vs Texas (Oct 13, 2012)
Long Punt	67	at UTEP (Sept 1, 2012)
Punts inside 20	5	vs Kansas State (Sep 22, 2012)
Long Punt Return	26	at UTEP (Sept 1, 2012)

#### 2012 Oklahoma Football Oklahoma Rushing/Receiving Game-by-Game (as of Nov 10, 2012) All games

RUSHING	No-Yds/TD	UTEP	FAMU	KSU	TTU	UT	KU	ND	ISU	BU
Williams, Damie RB	113-687/9	10-103/1	10-156/4	10-34/0	14-48/0	22-167/1	8-44/1	13-29/0	3-7/0	23-99/2
Clay, Brennan RB	61-398/5	6-26/0	8-62/2	2-15/0	1-2/0	8-59/1	4-47/0	1-4/0	24-157/1	7-26/1
Whaley, Dom RB	39-243/1	11-54/0	10-63/1	9-51/0	2-22/0	6-51/0	DNP	DNP	1-2/0	DNP
Bell, Blake QB	46-162/10	4-26/0	52/0	22/1	7-17/2	11-31/4	3-8/1	4-6/1	5-4/0	5-74/1
Millard, Trey FB	21-129/0	2-6/0	2-30/0	11/0	4-19/0	3-45/0	2-10/0	3-11/0	3-8/0	1-1/0
Finch, Roy RB	6-61/1	-	5-50/1	1-11/0	-	-	-	-	-	-
Stills, Kenny WR	2-22/0	1-9/0	-	-	1-13/0	-	-	-	-	-
Shepard, S. WR	1-13/0	-	-	-	-	-	-	-	1-13/0	-
team	634/0	-	DNP	DNP	DNP	-	DNP	119/0	28/0	37/0
Jones, Landry QB	1297/0	319/0	110/0	221/0	-	110/0	116/0	216/0	1-5/0	110/0
RECEIVING	No-Yds/TD	UTEP	FAMU	KSU	TTU	UT	KU	ND	ISU	BU
Stills, Kenny WR	54-682/6	6-121/1	10-120/1	6-60/0	7-43/1	3-37/0	6-90/1	7-86/0	6-92/2	3-33/0
Brown, Justin WR	41-537/4	4-32/0	2-55/0	6-48/0	3-19/1	5-73/1	4-72/0	4-48/0	7-107/1	6-83/1
Shepard, S. WR	28-387/3	-	3-48/0	7-108/1	4-41/0	2-9/0	3-46/1	1-15/0	5-77/1	3-43/0
Saunders, Jalen WR	29-373/0	DNP	DNP	DNP	DNP	2-54/0	3-34/0	15-181/0	4-54/0	5-50/0
Millard, Trey FB	21-261/2	2-19/0	-	2-1/0	2-26/0	5-119/1	2-36/1	2-8/0	3-26/0	3-26/0
Williams, Damie RB	18-195/0	-	-	2-20/0	6-82/0	1-10/0	2-22/0	5-38/0	-	2-23/0
Metoyer, Trey WR	16-130/1	4-21/0	3-30/1	3-39/0	-	2-14/0	1-4/0	DNP	2-12/0	1-10/0
Neal, Durron WR	4-62/0	-	-	DNP	2-38/0	-	-	DNP	2-24/0	-
Clay, Brennan RB	10-53/1	1-10/0	1-11/0	1-14/0	-	-	1-9/0	212/0	2-12/0	2-9/1
Green, Brannon TE	3-45/1	1-18/1	1-18/0	1-9/0	-	-	-	-	-	-
Bester, L. WR	3-29/0	-	1-6/0	-	1-10/0	1-13/0	-	-	-	-
Whaley, Dom RB	4-14/0	3-1/0	1-13/0	-	-	-	DNP	DNP	-	DNP
Musil, Marshall FB	1-12/0	-	1-12/0	DNP	DNP	DNP	DNP	DNP	DNP	DNP
Finch, Roy RB	2-6/0	-	-	-	-	1-5/0	-	-	1-1/0	-

#### 2012 Oklahoma Football Oklahoma Passing Game-by-Game (as of Nov 10, 2012) All games

#12 Jones, Landry	Comp	Att	Int	Pct	Yards	TD I	Long	Sacked	Effic
UTEP	21	36	0	58.3	222	2	68	3-19	128.47
FLORIDA A&M	19	28	1	67.9	252	2	46	1-10	159.89
Kansas State	28	43	1	65.1	299	1	27	2-20	126.55
Texas Tech	25	40	0	62.5	259	2	38	0-0	133.39
Texas	21	37	1	56.8	321	2	73	1-10	142.06
Kansas	20	29	0	69.0	300	3	44	1-16	190.00
Notre Dame	35	51	1	68.6	356	0	35	2-16	123.34
Iowa State	32	45	2	71.1	405	4	40	0-0	167.16
Baylor	25	36	1	69.4	277	2	35	1-10	146.86
TOTALS	226	345	7	65.5	2691	18	73	11-101	144.19
#10 Bell, Blake	Comp	Att	Int	Pct	Yards	TD I	Long	Sacked	Effic
FLORIDA A&M	4	5	0	80.0	61	0	28	2-14	182.48
Texas	1	2	0	50.0	13	0	13	0-0	104.60
Kansas	2	5	0	40.0	13	0	9	0-0	61.84
Notre Dame	1	1	0	100.0	8	0	8	0-0	167.20
TOTALS	8	13	0	61.5	95	0	28	2-14	122.92

#### 2012 Oklahoma Football Oklahoma Total Tackles Game-by-Game (as of Nov 10, 2012) All games

Total Tackles	UA-A	Total	UTEP	FAMU	KSU	TTU	UT	KU	ND	ISU	BU
Jefferson, Tony DB	54-25	79	3-7	0-1	8-6	4-1	5-2	7-4	9-2	8-1	10-1
Harris, Javon DB	32-22	54	4-4	3-1	7-5	2-0	1-3	2-2	2-0	2-2	9-5
Wort, Tom LB	17-24	41	1-6	3-2	1-3	1-0	2-0	2-5	3-3	1-3	3-2
Hurst, Demontre DB	31-8	39	1-2	3-0	4-1	3-0	1-3	3-1	6-1	5-0	5-0
Colvin, Aaron DB	24-13	37	1-5	1-1	5-1	6-0	-	3-1	6-4	-	2-1
Nelson, Corey LB	18-19	37	0-4	2-1	3-1	6-0	2-0	0-4	3-6	1-3	1-0
Ndulue, Chuka DE	17-18	35	2-5	1-1	1-3	4-0	1-0	3-3	1-1	1-2	3-3
Washington	15-16	31	2-4	0-3	1-1	5-0	0-1	2-3	1-2	3-1	1-1
Lynn, Gabe LB	18-6	24	1-2	1-0	3-0	2-1	2-1	1-0	2-1	5-0	1-1
Shannon, Frank LB	15-9	24	-	1-2	DNP	5-1	1-0	2-2	-	2-0	4-4
McFarland, J. DT	10-11	21	0-3	2-1	2-3	-	2-1	1-2	-	1-0	2-1
King, David DE	9-12	21	1-3	1-0	2-2	-	1-0	0-3	1-2	1-0	2-2
Franklin, Aaron LB	14-5	19	-	5-1	1-1	3-1	1-1	4-1	-	-	-
Wilson, Julian DB	12-6	18	1-1	0-1	0-2	5-1	2-0	2-1	-	2-0	-
Walker, Casey DT	6-11	17	DNP	DNP	0-2	1-0	1-1	3-3	0-4	-	1-1
Bird, Jaydan LB	6-9	15	0-3	2-1	-	-	1-2	2-3	1-0	-	-
Harris, Lamar DB	10-3	13	1-0	1-1	-	1-0	2-0	3-2	1-0	-	1-0
Phillips, J.	6-5	11	-	3-0	-	-	-	2-2	DNP	1-3	-
Favors, Rashod DE	4-6	10	0-4	0-1	-	-	1-0	3-1	DNP	-	DNP
Paulsen, Jesse LB	8-2	10	-	3-0	-	1-0	2-1	0-1	1-0	1-0	-
McGee, Stacy DT	3-4	7	DNP	DNP	DNP	DNP	DNP	DNP	0-1	1-1	2-2
Striker, Eric LB	3-3	6	-	-	-	-	-	3-3	-	-	-
Anderson, M.	5-0	5	-	3-0	DNP	1-0	1-0	DNP	DNP	DNP	DNP
Onuoha, Mike DE	1-3	4	DNP	0-1	DNP	-	1-0	0-2	DNP	DNP	DNP
Millard, Trey	1-3	4	0-2	1-1	-	-	-	-	-	-	-
Lindley, P.L. LB	3-1	4	DNP	-	DNP	2-0	-	1-1	-	DNP	DNP
Ibiloye, Joseph LB	0-3	3	0-1	-	-	0-1	-	0-1	-	-	-
Williams, Damon DT	1-1	2	DNP	DNP	DNP	DNP	DNP	1-1	DNP	DNP	DNP
O'Hara, Patrick	1-1	2	-	-	0-1	-	DNP	DNP	DNP	1-0	-
Hunnicutt, Mike	2-0	2	1-0	-	-	-	1-0	-	-	-	-
Stills, Kenny	2-0	2	-	1-0	1-0	-	-	-	-	-	-
Saunders, Jalen	2-0	2	DNP	DNP	DNP	DNP	-	-	-	1-0	1-0
Tapper, Charles DE	0-2	2	-	-	DNP	-	-	0-2	DNP	DNP	DNP
Bester, L.	1-1	2	-	-	-	-	1-0	-	0-1	-	-
Everett, Kass DB	2-0	2	1-0	-	DNP	-	-	1-0	DNP	-	-
Simon, Gary DB	2-0	2	DNP	1-0	DNP	1-0	-	DNP	DNP	DNP	DNP
Way, Tress P	1-0	1	1-0	-	-	-	-	-	-	-	-
Williams, Damie	1-0	1	-	-	-	-	-	-	-	-	1-0
Finch, Roy	1-0	1	-	-	-	1-0	-	-	-	-	-

#### 2012 Oklahoma Football Oklahoma Sacks Game-by-Game (as of Nov 10, 2012) All games

SACKS	UA-A	Total	UTEP	FAMU	KSU	TTU	UT	KU	ND	ISU	BU
Ndulue, Chuka DE	3-2	4.0	0.5-2	1.0-1	-	-	-	1.0-2	-	1.0-3	0.5-1
McFarland, J. DT	3-0	3.0	-	2.0-9	-	-	-	-	-	1.0-14	-
King, David DE	2-1	2.5	1.0-0	-	-	-	1.0-5	-	-	-	0.5-3
Shannon, Frank LB	2-0	2.0	-	-	DNP	1.0-10	-	-	-	-	1.0-2
Favors, Rashod DE	1-1	1.5	0.5-3	-	-	-	-	1.0-8	DNP	-	DNP
Anderson, M.	1-0	1.0	-	1.0-4	DNP	-	-	DNP	DNP	DNP	DNP
Wort, Tom LB	1-0	1.0	-	-	-	-	-	1.0-11	-	-	-
Hurst, Demontre DB	1-0	1.0	-	-	-	-	-	-	1.0-2	-	-
Franklin, Aaron LB	1-0	1.0	-	1.0-8	-	-	-	-	-	-	-
Nelson, Corey LB	1-0	1.0	-	-	-	1.0-8	-	-	-	-	-
McGee, Stacy DT	1-0	1.0	DNP	DNP	DNP	DNP	DNP	DNP	-	1.0-6	-
Washington	0-1	0.5	-	-	-	-	-	-	-	-	0.5-2
Jefferson, Tony DB	0-1	0.5	-	-	-	-	-	-	-	-	0.5-3

#### 2012 Oklahoma Football Oklahoma Tackle For Loss Game-by-Game (as of Nov 10, 2012) All games

TACKLES FOR LOSS	UA-A	Total	UTEP	FAMU	KSU	TTU	UT	KU	ND	ISU	BU
McFarland, J. DT	5-0	5.0	-	2.0-9	1.0-1	-	-	1.0-3	-	1.0-14	-
Ndulue, Chuka DE	4-2	5.0	0.5-2	1.0-1	-	1.0-1	-	1.0-2	-	1.0-3	0.5-1
Nelson, Corey LB	3-1	3.5	-	-	0.5-1	1.0-8	2.0-4	-	-	-	-
Wort, Tom LB	3-1	3.5	1.0-5	0.5-1	-	-	-	2.0-13	-	-	-
Shannon, Frank LB	3-0	3.0	-	-	DNP	1.0-10	-	-	-	1.0-1	1.0-2
Jefferson, Tony DB	1-3	2.5	-	-	0.5-0	-	1.5-3	-	-	-	0.5-3
Anderson, M.	2-0	2.0	-	1.0-4	DNP	-	1.0-1	DNP	DNP	DNP	DNP
Washington	1-2	2.0	-	0.5-0	-	1.0-6	-	-	-	-	0.5-2
King, David DE	1-2	2.0	0.5-1	-	-	-	1.0-5	-	-	-	0.5-3
Lynn, Gabe LB	1-1	1.5	1.5-2	-	-	-	-	-	-	-	-
Walker, Casey DT	1-1	1.5	DNP	DNP	-	-	1.0-4	-	0.5-1	-	-
Favors, Rashod DE	1-1	1.5	0.5-3	-	-	-	-	1.0-8	DNP	-	DNP
Harris, Javon DB	1-0	1.0	1.0-4	-	-	-	-	-	-	-	-
Franklin, Aaron LB	1-0	1.0	-	1.0-8	-	-	-	-	-	-	-
Everett, Kass DB	1-0	1.0	-	-	DNP	-	-	1.0-2	DNP	-	-
Wilson, Julian DB	1-0	1.0	-	-	-	1.0-2	-	-	-	-	-
McGee, Stacy DT	1-0	1.0	DNP	DNP	DNP	DNP	DNP	DNP	-	1.0-6	-
Hurst, Demontre DB	1-0	1.0	-	-	-	-	-	-	1.0-2	-	-
Colvin, Aaron DB	0-1	0.5	-	-	-	-	-	-	0.5-1	-	-
Bird, Jaydan LB	0-1	0.5	-	-	-	-	0.5-1	-	-	-	-

### 2012 Oklahoma Football Oklahoma Return Stats Game-by-Game (as of Nov 10, 2012) All games

PUNT RETURNS	No-Yds	UTEP	FAMU	KSU	TTU	UT	KU	ND	ISU	BU
Brown, Justin	19-308	3-30	3-102	-	13	5-67	4-108	-	11	2-5
Saunders, Jalen	1-0	DNP	DNP	DNP	DNP	-	1-0	-	-	-
KICK RETURNS	No-Yds	UTEP	FAMU	KSU	TTU	UT	KU	ND	ISU	BU
Clay, Brennan	13-357	-	-	2-69	1-13	3-96	-	4-89	2-54	1-36
Finch, Roy	7-250	-	3-87	-	1-15		2-112	-	-	1-36
Millard, Trey	1-13	-	-	1-13	-	-	-	-	-	-
Green, Brannon	1-9	-	-	-	-	-	-	-	-	1-9
INT. RETURNS	No-Yds	UTEP	FAMU	KSU	TTU	UT	KU	ND	ISU	BU
Harris, Javon	4-62	-	1-1	-	1-46	-	2-15	-	-	-
Colvin, Aaron	2-6	-	-	-	1-6	1-0	-	-	-	-
Jefferson, Tony	2-14	-	-	-	-	1-14	-	-	1-0	-
McFarland, J.	1-13	-	-	-	1-13	-	-	-	-	-
FUMBLE RETURNS	No-Yds	UTEP	FAMU	KSU	TTU	UT	KU	ND	ISU	BU
Walker, Casey	1-45	DNP	DNP	-	-	-	1-45	-	-	-

#### 2012 Oklahoma Football Oklahoma Games Played (as of Nov 11, 2012) All games

##	PLAYER	GP-GS	UTEP	FAMU	KSU	TTU	UT	KU	ND	ISU	BU
15	Allen, Drew	2/-		XXX				XXX			
77	Anderson, M.	4/-	XXX	XXX		XXX	XXX				
10	Bell, Blake	9/-	XXX								
1B	Bester, L.	9/-	XXX								
44	Bird, Jaydan	9/-	XXX								
87	Bradley, D.	1/-		XXX							
19	Brown, Justin	9/9	START								
2E	Carter, Seth	1/-		XXX							
8D	Caudill, Don	1/-		XXX							
24	Clay, Brennan	9/1	XXX	START	XXX						
14	Colvin, Aaron	9/9	START								
56	Darlington, Ty	6/1		XXX		XXX	XXX	XXX		XXX	START
23	Everett, Kass	7/-	XXX	XXX		XXX	XXX	XXX		XXX	XXX
72	Farniok, Derek	7/-		XXX		XXX	XXX	XXX	XXX	XXX	XXX
1F	Favors, Rashod	7/-	XXX	XXX	XXX	XXX	XXX	XXX		XXX	
22	Finch, Roy	9/-	XXX								
25	Franklin, Aaron	9/-	XXX								
31	Franklin, Dan	9/-	XXX								
45	Gastelum, Caleb	5/-	XXX	XXX					XXX	XXX	XXX
82	Green, Brannon	9/-	XXX								
85	Grissom, Geneo	8/-		XXX							
30	Harris, Javon	9/9	START								
1H	Harris, Lamar	9/-	XXX								
39	Hodgson, Nick	1/-						XXX			
52	Hughes, JP	2/-		XXX			XXX				
59	Hughes, Nathan	3/-		XXX			XXX		XXX		
18	Hunnicutt, Mike	9/-	XXX								
6	Hurst, Demontre	9/9	START								
5	Ibiloye, Joseph	9/1	START	XXX							
64	Ikard, Gabe	8/8	START								
68	Irwin, Bronson	9/9	START								
1	Jefferson, Tony	9/9	START								
69	Johnson, Lane	9/7	START	XXX	XXX						
12	Jones, Landry	9/9	START								
54	Kasitati, Nila	4/-	XXX	XXX	XXX	XXX					
90	King, David	9/9	START								
40	Lindley, P.L.	5/-		XXX		XXX	XXX	XXX	XXX		
9	Lynn, Gabe	9/8	XXX	START							
97	McFarland, J.	9/9	START								
92	McGee, Stacy	3/-							XXX	XXX	XXX
88	McNamara, T.	2/1	XXX	START							
17	Metoyer, Trey	8/4	START	START	START	START	XXX	XXX		XXX	XXX
33	Millard, Trey	9/5	START	XXX	XXX	START	START	XXX	XXX	START	START
32	Musil, Marshall	2/-	XXX	XXX							
98	Ndulue, Chuka	9/7	START	START	START	START	START	XXX	XXX	START	START
13	Neal, Durron	7/-	XXX	XXX		XXX	XXX	XXX		XXX	XXX
7	Nelson, Corey	9/8	START	START	START	XXX	START	START	START	START	START

#### 2012 Oklahoma Football Oklahoma Games Played (as of Nov 11, 2012) All games

##	PLAYER	GP-GS	UTEP	FAMU	KSU	TTU	UT	KU	ND	ISU	BU
43	O'Hara,Patrick	6/-	XXX	XXX	XXX	XXX				XXX	XXX
84		4/-		XXX		XXX	XXX	XXX	•••		
42	Onuoha, Mike	9/-	 XXX	XXX	 XXX	XXX	XXX	XXX	XXX	XXX	XXX
94	Paulsen, Jesse	1/-						XXX			
80	Peterson, T.	8/-	 VVV	 VVV	 VVV	 VVV	XXX	XXX	•••	 VVV	 VVV
76	Phillips, J.	1/-	XXX	XXX	XXX	XXX		XXX	•••	XXX	XXX
	Reed, Jake		 VVV	 VVV	 VVV	 VVV	CTADT		•••	 VVV	 VVV
48	Ripkowski, A.	8/1	XXX	XXX	XXX	XXX	START XXX	XXX START	START	XXX START	XXX START
1A	Saunders, Jalen	5/4	 VVV	 VVV		 VVV					
20	Shannon, Frank	8/-	XXX	XXX	 CTADT	XXX	XXX	XXX	XXX	XXX	XXX
74	Shead, Adam	9/9	START	START	START	START	START	START	START	START	START
3	Shepard, S.	9/3	XXX	XXX	START	XXX	XXX	START	START	XXX	XXX
27	Simon, Gary	3/-		XXX		XXX	XXX				
4	Stills, Kenny	9/9	START	START	START	START	START	START	START	START	START
41	Striker, Eric	9/-	XXX	XXX	XXX	XXX	XXX	XXX	XXX	XXX	XXX
91	Tapper, Charles	5/-	XXX	XXX		XXX	XXX	XXX			
71	Thompson, Tyrus	9/2	XXX	XXX	XXX	XXX	XXX	XXX	XXX	START	START
53	Walker, Casey	7/6			START	XXX	START	START	START	START	START
11	Washington	9/5	START	START	XXX	START	XXX	START	START	XXX	XXX
36	Way, Tress	9/-	XXX	XXX	XXX	XXX	XXX	XXX	XXX	XXX	XXX
8	Whaley, Dom	6/3	START	START	START	XXX	XXX			XXX	
2W	Williams, Damie	9/5	XXX	XXX	XXX	START	START	START	START	XXX	START
95	Williams, Damon	1/-						XXX			
79	Williams, Daryl	9/9	START	START	START	START	START	START	START	START	START
2	Wilson, Julian	9/1	XXX	XXX	XXX	START	XXX	XXX	XXX	XXX	XXX
50	Woods, Austin	9/-	XXX	XXX	XXX	XXX	XXX	XXX	XXX	XXX	XXX
21	Wort, Tom	9/9	START	START	START	START	START	START	START	START	START

#### 2012 Oklahoma Football Oklahoma By-Quarter Statistics (as of Nov 10, 2012) All games

#### 3rd-Down Conversions

Date	Opponent		Score	Overa	all	1st (	2tr	2nd (	Ωtr	3rd (	Qtr	4th (	Ωtr	Overtin	ne
Sept 1, 2012	at UTEP	W	24-7	5-16	31.2	1-4	25.0	1-4	25.0	0-4	0.0	3-4	75.0		
Sep 08, 2012	FLORIDA A&M	W	69-13	7-10	70.0	0-2	0.0	4-5	80.0	1-1	100.0	2-2	100.0		
Sep 22, 2012	KANSAS STATE	L	19-24	4-10	40.0	1-3	33.3	1-3	33.3	0-1	0.0	2-3	66.7		
Oct 06, 2012	at Texas Tech	W	41-20	8-14	57.1	3-4	75.0	2-3	66.7	2-3	66.7	1-4	25.0		
Oct 13, 2012	vs Texas	W	63-21	11-18	61.1	2-4	50.0	5-6	83.3	2-5	40.0	2-3	66.7		
Oct 20, 2012	KANSAS	W	52-7	5-10	50.0	0-1	0.0	4-4	100.0	1-3	33.3	0-2	0.0		
Oct 27, 2012	NOTRE DAME	L	13-30	4-14	28.6	2-6	33.3	0-2	0.0	0-1	0.0	2-5	40.0		
Nov 03, 2012	at Iowa State	W	35-20	9-14	64.3	3-5	60.0	2-2	100.0	3-4	75.0	1-3	33.3		
Nov 10, 2012	BAYLOR	W	42-34	9-13	69.2	3-3	100.0	2-4	50.0	2-2	100.0	2-4	50.0		
	Oklahoma			62-119	52.1	15-32	46.9	21-33	63.6	11-24	45.8	15-30	50.0	0-0	0.0
	Opponents			61-147	41.5	8-31	25.8	18-40	45.0	9-31	29.0	26-45	57.8	0-0	0.0

#### 4th-Down Conversions

Date	Opponent		Score	Over	all	1st (	2tr	2nd C	Ωtr	3rd (	2tr	4th C	tr	Overtin	ne
Sept 1, 2012	at UTEP	W	24-7	1-1	100.0	0-0	0.0	0-0	0.0	1-1	100.0	0-0	0.0		
Sep 08, 2012	FLORIDA A&M	W	69-13	0-0	0.0	0-0	0.0	0-0	0.0	0-0	0.0	0-0	0.0		
Sep 22, 2012	KANSAS STATE	L	19-24	0-0	0.0	0-0	0.0	0-0	0.0	0-0	0.0	0-0	0.0		
Oct 06, 2012	at Texas Tech	W	41-20	0-0	0.0	0-0	0.0	0-0	0.0	0-0	0.0	0-0	0.0		
Oct 13, 2012	vs Texas	W	63-21	1-1	100.0	1-1	100.0	0-0	0.0	0-0	0.0	0-0	0.0		
Oct 20, 2012	KANSAS	W	52-7	0-0	0.0	0-0	0.0	0-0	0.0	0-0	0.0	0-0	0.0		
Oct 27, 2012	NOTRE DAME	L	13-30	1-2	50.0	0-0	0.0	0-0	0.0	0-0	0.0	1-2	50.0		
Nov 03, 2012	at Iowa State	W	35-20	1-2	50.0	0-1	0.0	0-0	0.0	1-1	100.0	0-0	0.0		
Nov 10, 2012	BAYLOR	W	42-34	0-0	0.0	0-0	0.0	0-0	0.0	0-0	0.0	0-0	0.0		
	Oklahoma			4-6	66.7	1-2	50.0	0-0	0.0	2-2	100.0	1-2	50.0	0-0	0.0
	Opponents			4-10	40.0	0-0	0.0	0-1	0.0	1-3	33.3	3-6	50.0	0-0	0.0

#### Time of Possession

Date	Opponent		Score	Overall	1st Qtr	2nd Qtr	3rd Qtr	4th Qtr	Overtime
Sept 1, 2012	at UTEP	W	24-7	31:37	6:36	6:56	8:49	9:16	_
Sep 08, 2012	FLORIDA A&M	W	69-13	28:37	4:46	7:42	7:46	8:23	
Sep 22, 2012	KANSAS STATE	L	19-24	25:13	7:32	5:44	7:22	4:35	
Oct 06, 2012	at Texas Tech	W	41-20	29:38	5:07	7:52	9:07	7:32	
Oct 13, 2012	vs Texas	W	63-21	37:02	10:22	10:44	9:28	6:28	
Oct 20, 2012	KANSAS	W	52-7	19:49	4:34	6:20	5:54	3:01	
Oct 27, 2012	NOTRE DAME	L	13-30	27:32	10:06	7:23	3:25	6:38	
Nov 03, 2012	at Iowa State	W	35-20	36:11	9:11	8:32	10:54	7:34	
Nov 10, 2012	BAYLOR	W	42-34	32:35	11:37	6:36	7:17	7:05	
	Oklahoma		Total	268:14	69:51	67:49	70:02	60:32	0:00
			Avg.	29:48	7:45	7:32	7:46	6:43	0:00
	Opponents		Total	271:46	65:09	67:11	64:58	74:28	0:00
			Avg.	30:11	7:14	7:27	7:13	8:16	0:00

#### 2012 Oklahoma Football Oklahoma Red-Zone Results (as of Nov 10, 2012) All games

#### Oklahoma Inside Opponent Red-Zone

				Times	Times	Total		Rush	Pass	FGs		Failed	to sco	re inside	· RZ	
Date	Opponent		Score	In RZ	Scored	Pts	TDs	TDs	TDs	Made	FGA	Down	Int	Fumb	Half	Game
Sept 1, 2012	at UTEP	W	24-7	1	1	7	1	0	1	0	0	0	0	0	0	0
Sep 08, 2012	FLORIDA A&M	W	69-13	9	9	62	9	7	2	0	0	0	0	0	0	0
Sep 22, 2012	KANSAS STATE	L	19-24	5	4	19	2	1	1	2	0	0	0	1	0	0
Oct 06, 2012	at Texas Tech	W	41-20	6	6	34	4	2	2	2	0	0	0	0	0	0
Oct 13, 2012	vs Texas	W	63-21	8	8	47	6	5	1	2	0	0	0	0	0	0
Oct 20, 2012	KANSAS	W	52-7	4	4	24	3	2	1	1	0	0	0	0	0	0
Oct 27, 2012	NOTRE DAME	L	13-30	4	3	13	1	1	0	2	0	0	0	0	1	0
Nov 03, 2012	at Iowa State	W	35-20	4	3	21	3	1	2	0	0	1	0	0	0	0
Nov 10, 2012	BAYLOR	W	42-34	4	4	28	4	3	1	0	0	0	0	0	0	0
	Totals			45	42	255	33	22	11	9	0	1	0	1	1	0

42 of 45 (93.3%)

#### Opponents Inside Oklahoma Red-Zone

				Times	Times	Total		Rush	Pass	FGs		Failed	to sco	re inside	RZ	
Date	Opponent		Score	In RZ	Scored	Pts	TDs	TDs	TDs	Made	FGA	Down	Int	Fumb	Half	Game
Sept 1, 2012	at UTEP	W	24-7	1	0	0	0	0	0	0	1	0	0	0	0	0
Sep 08, 2012	FLORIDA A&M	W	69-13	0	0	0	0	0	0	0	0	0	0	0	0	0
Sep 22, 2012	KANSAS STATE	L	19-24	3	3	17	2	2	0	1	0	0	0	0	0	0
Oct 06, 2012	at Texas Tech	W	41-20	3	3	17	2	2	0	1	0	0	0	0	0	0
Oct 13, 2012	vs Texas	W	63-21	1	1	6	1	0	1	0	0	0	0	0	0	0
Oct 20, 2012	KANSAS	W	52-7	3	1	7	1	1	0	0	1	0	0	1	0	0
Oct 27, 2012	NOTRE DAME	L	13-30	4	3	17	2	2	0	1	1	0	0	0	0	0
Nov 03, 2012	at Iowa State	W	35-20	3	3	17	2	2	0	1	0	0	0	0	0	0
Nov 10, 2012	BAYLOR	W	42-34	5	5	31	4	4	0	1	0	0	0	0	0	0
	Totals			23	19	112	14	13	1	5	3	0	0	1	0	0

19 of 23 (82.6%)

#### Oklahoma (7 - 2 - 0)

Thru: 11/10/2012 - Week 11

# TEAM RANKINGS 120 teams ranked in Football Bowl Subdivision 10 teams ranked in the Big 12 Conference

#### 2012 SCHEDULE AND RESULTS

7-2 W-2

	Big 12 Conference Recor	rd: 5-1	
Sat 09/01/2012	@ UTEP *	24 - 7	W
Sat 09/08/2012	FLORIDA A&M	69 - 13	W
Sat 09/22/2012	KANSAS ST.	19 - 24	L
Sat 10/06/2012	@ Texas Tech	41 - 20	W
Sat 10/13/2012	TEXAS ^	63 - 21	W
Sat 10/20/2012	KANSAS	52 - 7	W
Sat 10/27/2012	NOTRE DAME	13 - 30	L
Sat 11/03/2012	@ Iowa St.	35 - 20	W
Sat 11/10/2012	BAYLOR	42 - 34	W
Sat 11/17/2012	@ West Virginia		
Sat 11/24/2012	OKLAHOMA ST.		
Sat 12/01/2012	@ TCU		

\* Night Game HOME GAME IN CAPS ^ Neutral Site OT Overtime Game

Category	National Rank	Actual	National Leader	Actual		Big 12 Conference Leader	Actual
Rushing Offense	46	176.00	Army	366.10	6	Kansas St.	213.60
Passing Offense	15	309.56	Texas Tech	370.00	5	Texas Tech	370.00
Total Offense	16	485.56	Louisiana Tech	576.50	4	Baylor	564.00
Scoring Offense	13	39.78	Oregon	54.80	5	Oklahoma St.	43.89
Rushing Defense	61	155.00	Stanford	58.60	7	TCU	98.40
Pass Efficiency Defense	2	92.71	Florida	90.43	1	Oklahoma	92.71
Total Defense	20	325.22	Florida St.	242.90	2	Texas Tech	324.60
Scoring Defense	24	19.56	Alabama	11.10	2	Kansas St.	17.70
Net Punting	76	36.32	Louisiana Tech	43.13	8	Oklahoma St.	41.47
Punt Returns	8	15.40	Boston College	25.00	3	Kansas St.	23.77
Kickoff Returns	5	28.59	Rutgers	30.40	2	Kansas St.	29.04
Turnover Margin	75	22	Kansas St.	2.00	8	Kansas St.	2.00
Pass Defense	8	170.22	Michigan	149.20	1	Oklahoma	170.22
Passing Efficiency	39	143.45	Alabama	170.30	8	Kansas St.	165.41
Sacks	49	2.11	Stanford	4.20	5	Kansas St.	2.70
Tackles For Loss	T-108	4.44	Stanford	9.10	9	Texas	7.50
Sacks Allowed	37	1.44	Air Force	.30	5	Oklahoma St.	.67

T=tied at this ranking

PLAYER RANKINGS
Player must have played in 75% of team's games
Summary of the top 100 national leaders and top 25 conference leaders
15 categories ranked

Category	Player	National Rank	Actual	National Leader	Actual	Conf Rank	Big 12 Conference Leader	Actual
Rushing	Damien Williams	67	76.33	Jefferson (Nevada)	143.60	3	Randle (Oklahoma St.)	112.00
	Brennan Clay		44.22			15		
Passing Efficiency (Min. 15 Att./Game)	Landry Jones	34	144.19	Mariota (Oregon)	176.96	6	Klein (Kansas St.)	167.44
Total Offense	Landry Jones	25	288.22	Florence (Baylor)	394.78	4	Florence (Baylor)	394.78
	Damien Williams		76.33			12		
	Brennan Clay		44.22			23		
Receptions Per Game	Kenny Stills	T-38	6.00	Austin (West Virginia)	10.67	7	Austin (West Virginia)	10.67
	Justin Brown	T-89	4.56			T-10		
	Sterling Shepard		3.11			21		
Receiving Yards Per Game	Kenny Stills	T-46	75.78	Williams (Baylor)	159.00	T-7	Williams (Baylor)	159.00
	Justin Brown	90	59.67			12		
	Sterling Shepard		43.00			22		
Interceptions	Javon Harris	T-10	.44	Thomas (Fresno St.)	.73	3	Zimmerman (Kansas St.)	.50
	Tony Jefferson	T-99	.22			T-15		
	Aaron Colvin	T-99	.22			T-15		
Punting (Min. 3.6 Punts/Game)	Tress Way	32	42.72	Allen (Louisiana Tech)	48.21	2	Perry (TCU)	44.50
Punt Returns (Min. 1.2 Ret./Game)	Justin Brown	5	16.21	Mark (Northwestern)	21.62	1	Brown (Oklahoma)	16.21
Kickoff Returns (Min. 1.2 Ret./Game)	Brennan Clay	18	27.46	Archer (Kent St.)	40.00	4	Lockett (Kansas St.)	34.50
Field Goals	Mike Hunnicutt	T-51	1.11	Sharp (Oklahoma St.)	2.22	6	Sharp (Oklahoma St.)	2.22
Scoring	Mike Hunnicutt	T-45	8.22	Dixon (Louisiana Tech)	15.00	10	Sharp (Oklahoma St.)	11.89
	Blake Bell		6.67			T-13		
	Damien Williams		6.00			T-17		
	Brennan Clay		4.00			T-23		
	Kenny Stills		4.00			T-23		
All-Purpose Runners	Damien Williams		98.00	Andrews (Western Ky.)	231.20	9	Austin (West Virginia)	193.33
	Justin Brown		93.89			11		
	Brennan Clay		89.78			13		
	Kenny Stills		78.22			19		
Sacks	Chuka Ndulue		.44	Smith (Western Ky.)	1.39	T-7	Williams (Kansas St.)	.85
	Jamarkus McFarland		.33			T-11		
	Frank Shannon		.25			T-19		
Tackles	Tony Jefferson	56	8.78	Molls (Toledo)	13.20	5	Hager (Baylor)	9.89
	Javon Harris		6.00			25		
Tackles For Loss	Jamarkus McFarland		.56	Jones (Georgia)	2.13	T-25	Francis (West Virginia)	1.67

Chuka Ndulue .56 T-25

T=tied at this ranking

