OKLAHOMA

Oklahoma Football Media Contacts Pete Moris, Assistant Athletics Director - Communications 0: (405) 325-0096 | pmoris@ou.edu Karl Anderson, Assistant Director 0: (405) 325-8571 | karl.anderson@ou.edu Jordan Christiansen, Graduate Assistant 0: (405) 325-8413 | jordanc@ou.edu

153 FIRST-TEAM ALL-AMERICANS | 454 FIRST-TEAM ALL-CONFERENCE SELECTIONS | 5 HEISMAN WINNERS | 64 NATIONAL AWARD RECIPIENTS

2013 Schedule

Date	Opponent	Time/Result	TV
8/31	ULM	W 34-0	PPV
9/7	WEST VIRGINIA	W 16-7	FOX
9/14	TULSA	11 a.m.	ESPN2
9/28	at Notre Dame	2:30 p.m.	NBC
10/5	TCU	TBA	TBA
10/12	vs. Texas*	TBA	TBA
10/19	at Kansas	TBA	TBA
10/26	TEXAS TECH	TBA	TBA
11/7	at Baylor	6:30 p.m.	FS1
11/16	IOWA STATE	TBA	TBA
11/23	at Kansas State	TBA	TBA
12/7	at Oklahoma State	TBA	TBA

* - Cotton Bowl (Dallas, Texas)

All times Central, home games in ALL CAPS

COUNTDOWN TO HISTORY 7

Wins needed by head coach Bob Stoops to bypass Barry Switzer (157) for the most coaching victories in Oklahoma history. Oklahoma is the only college football program in history to have four coaches with 100 or more career victories.

Years	Record	Pct.
1973-88	157-29-4	.837
1999-13	151-37-0	.803
1947-63	145-29-4	.826
1905-26	122-54-16	.677
	1973-88 1999-13 1947-63	1973-88157-29-41999-13151-37-01947-63145-29-4

DIFFERENT QBS, SAME RESULTS BIG 12 CHAMPIONSHIP QBS UNDER STOOPS

Under head coach Bob Stoops, Oklahoma has won eight Big 12 titles with six different starting guarterbacks.


Year	Quarterback	Record	Bowl Game
2000	Josh Heupel	13-0	Orange*
2002	Nate Hybl	12-2	Rose
2004	Jason White	12-1	Orange**
2006	Paul Thompson	11-3	Fiesta
2007	Sam Bradford	11-3	Fiesta
2008	Sam Bradford	12-2	BCS Champ**
2010	Landry Jones	12-2	Fiesta
2012	Landry Jones	10-3	Cotton
*Won Na	ational Champ **BC	S National C	hampion App.

STAT OF THE WEEK **310.5**

OU is averaging 310.5 rushing ypg. The Sooners are seeking to register three straight 300-yard rushing games for the first time since 1988 - 360 at Colorado (10/22), 463 vs. Kansas (10/29) and 424 vs. Oklahoma State (11/5).



LLC.



The Game At A Glance

Date:Saturday, Sep.14, 2013	
Time:	
Location:Norman, Okla.	
Venue: Gaylord Family -	
Oklahoma Memorial Stadium	
Surface: Grass	
Capacity:	



GOLDEN HURRICANE

Sooners Seek 11th 3-0 Start Under Stoops, Renew In-State Series With Tulsa

- OU is coming off a 16-7 win vs. WVU (9/7), while Tulsa registered a 30-27 comeback win vs. Colorado State (9/7).
 The Sooners have won seven straight regular season games dating back to 2012. OU is seeking to start 3-0 for the third
- time in the past four seasons under Bob Stoops. When ranked in the AP Poll, OU is 12-0 all-time vs. Tulsa.
- The Sooners are 17-7-1 all-time vs. Tulsa, winning 11 of the last 12 meetings since 1979.
- OU is 6-0 against Tulsa under Stoops, winning by an average margin of 30 points (46.7-16.7 ppg). OU has shut out the Golden Hurricane in three of those six meetings (58-0 in 2001, 37-0 in 2002 and 45-0 in 2009).
- Under Stoops, OU is a combined 17-3 (.850) against Oklahoma's other FBS schools (11-3 vs. Oklahoma State, 6-0 vs. Tulsa), including a 10-1 mark at home.
- The Sooners are ranked No. 14 in the AP Poll and are No. 13 in the USA Today Coaches Poll.
- The Sooners are 35-2 (.946) at home against non-conference foes under Stoops.
- The Sooners have won 35 consecutive games under Stoops when leading at halftime.

Oklahoma Defense Dominant in Season's First Two Games

- No FBS team that has faced two other FBS opponents has allowed fewer total points than Oklahoma (7).
- The Sooners held West Virginia to seven points, marking only the fifth time the Mountaineers were held to seven points or less in a regular season contest dating back to 2000.
- OU leads the Big 12 in scoring defense (3.5 ppg), total defense (276.5 ypg), third-down defense (5-29, 17.2%), pass defense efficiency (82.6) and Red Zone defense (0-2, 0.0%), while ranking second in rushing defense (103.5 ypg).
- The Sooners are tied for fourth in the FBS in scoring defense and are fifth in third-down defense.
- The Sooners own sizeable advantages in scoring differential +43 (50/7), rushing yards +461 (691/230), total yards +311 (864/553), first downs +18 (46/28) and third-down conversions +7 (12/5).

Ground Game Continues to Sizzle For Sooners

- Oklahoma leads the Big 12, averaging 310.5 rushing ypg. RB Brennan Clay is second in the league at 106.5 ypg and is averaging 7.1 yards per carry. Clay posted a career-high 170 yards (7.7 avg.) vs. West Virginia (9/7).
- OU is 15-0 with 300+ rushing yards under Stoops (2-0 in 2013) and owns a 56-1 mark since 1999 when racking up 200 or more rushing yards, including 28 straight wins. Oklahoma leads the Big 12 in time of possession (33:32).
- In six meetings during the Stoops' era, OU has outgained Tulsa by an average of 250.7 to 89.0 rushing ypg, producing 21 rushing TDs compared to two rushing touchdowns for the Golden Hurricane.

RECIPE FOR SUCCESS

2-0 FBS TEAMS AVERAGING OVER 300 RUSH YPG

	Team	Rush/YPG	Pts. Allowed	AP Rank
1.	Oregon	425.0	13 (6.5 ppg)	2
2.	Wisconsin	390.0	0 (0.0 ppg)	20
3.	Arizona	351.5	13 (6.5 ppg)	NR
4.	Nebraska	330.0	47 (23.5 ppg)	23
5.	Arkansas	312.5	35 (17.5 ppg)	NR
6.	Oklahoma	310.5	7 (3.5 ppg)	14
7.	Baylor	305.0	16 (8.0 ppg)	22

• Oklahoma is the only 2-0 FBS team that is averaging over 300 rushing ypg and allowing 7.0 ppg or less after facing two FBS opponents in its first two games.

STINGY SCORING DEFENSE 2013 FBS LEADERS, SCORING DEFENSE

	Team	Pts.	Allowed	Oppor	ent 2012 Records
1.	Wisconsin	0	0.0 ppg	4-19	UMass/Tenn. Tech
	Arizona St.	0	0.0 ppg	6-5	Sacramento St.
	Georgia Tech	0	0.0 ppg	3-8	Elon
4.	Oklahoma	7	3.5 ppg	15-11	ULM/WVU
	Central Fla.	7	7.0 ppg	4-20	Akron/FIU

• Oklahoma leads all FBS teams in scoring defense (3.5 ppg) that have faced two FBS opponents in 2013.

• The Sooners first two 2013 foes combined for a 15-11 record in 2012 and both earned bowl berths.



FOLLOW TODAY'S GAME

Television (ESPN2)	esti i e
Dave Flemming	play-by-play
Ray Bentley	analyst
Lewis Johnson	Sideline Reporter

Radio (Sooner Network)

Flagship: KOKC AM-1520	
Internet: SoonerSports.com (subscription)	Station Station
SiriusXM: 85	
Toby Rowlandp	lay-by-play
Merv Johnson	analyst
Chris Plank	sideline
Dusty Dvoracek/Teddy Lehman side	eline analysts
pre/post	game hosts

Sooner Sports TV - Saturdays Sooner Sports Gameday 10 a.m. Official pregame show on FS Oklahoma **Sooner Sports Overtime** After game Official postgame show on FS Oklahoma

> **TEAM COMPARISON** (GAMES THROUGH 9/8)

	00	TULSA
Scoring Offense Per Game	25.0	18.5
Scoring Defense Per Game	3.5	30.5
First Downs Per Game	23.0	16.0
Rushing Yards Per Game	310.5	133.0
Rushing Defense Per Game	103.5	208.0
Passing Yards Per Game	121.5	217.0
Passing Defense Per Game	173.0	135.5
Total Offense Per Game	432.0	350.0
Total Defense Per Game	276.5	343.5
Int. thrown/Opp Int. Thrown	3/2	1/3
Sacks by/Allowed	2/3	2/2
Third Down Off./Def.	35.3/17.2	26.5/23.3
Red Zone Off./Def.	80.0/0.0	66.7/100.0
Kickoff Return Avg.	20.0	20.0
Punt Return Avg.	11.4	4.9
Fum. Lost/Gained	2/3	4/1
Penalties/Yds per game	8.0/65.5	4.5/32.5
Field Goals	5-6	3-5

NCAA RANKING COMPARISON (GAMES THROUGH 9/8)

	00	TULSA
Scoring Offense	T-80th	T-97th
Scoring Defense	T-4th	T-85th
First Downs	T-42nd	T-83rd
First Downs Defense	T-31st	T-39th
Rushing Yards	12th	85th
Rushing Defense	T-27th	93rd
Passing Yards	110th	71st
Passing Defense	35th	16th
Total Offense	60th	90th
Total Defense	20th	T-46th
Sacks	T-89th	T-89th
Sacks Allowed	T-44th	T-18th
Turnover Margin	T-58th	T-82nd
Third Down Offense	T-84th	93rd
Third Down Defense	5th	12th
Red Zone Offense	T-79th	T-98th
Red Zone Defense	N/A	T-75th
Kickoff Return Avg.	T-73rd	T-73rd
Punt Return Avg.	32nd	76th
Total Öffense Total Defense Sacks Sacks Allowed Turnover Margin Third Down Offense Third Down Defense Red Zone Offense Red Zone Defense Kickoff Return Avg.	60th 20th T-89th T-44th T-58th T-84th 5th T-79th N/A T-73rd	90th T-46th T-89th T-18th T-82nd 93rd 12th T-98th T-75th T-73rd

THE TEAMS AT A GLANCE



Sooners Oklahoma is 2-0 for the fourth season in a row and the seventh time in the last eight seasons under head coach

Bob Stoops. After shutting out ULM, 34-0 (8/31), OU opened the Big 12 portion of its schedule with a hard-fought, 16-7 win over West Virginia (9/7).

OKLAHOMA

Offense

STILL STORE

Q SOONER SPORTS

The Oklahoma offense has been led by a potent rushing attack, highlighted last week by Brennan Clay's career-high 170 yards against West Virginia (9/7). Through two games the Sooners have rushed for 621 yards. Clay leads the team with 213 rushing yards, while Damien Williams (161) and Trevor Knight (145) have each rushed for over 100 yards this season.

Defense

Averaging just 3.5 points allowed per game, no team that has faced multiple FBS teams this season has been as stingy as the Sooners defense. The leader has been Corey Nelson, who boasts a team-high 15 tackles, 2.0 tackles for loss, 1.0 sack, one pass breakup and two quarterback hurries. Against West Virginia (9/7), OU forced four turnovers, including three fumbles and an interception. Safety Gabe Lynn had the pick and recovered one of the fumbles.

Special Teams

Michael Hunnicutt has hit on 5-6 field goals this year, while Nick Hodgson has recorded touchbacks on nine of his 12 kickoffs this year. Punter Jed Barnett is averaging 44.0 yards per kick, while nine of his 12 punts have been fair caught and seven have landed inside the 20-yard line. Jalen Saunders has averaged 11.4 yards on his seven punt returns.

OKLAHOMA LEADERS

Category	Player	Total
Touchdowns	Saunders	2
Rush Yards	Clay	213
Pass Touchdowns	Knight	4
Receptions	Saunders	7
Rec. Yards	Saunders	90
Tackles	Nelson	15
Interceptions	Wilson/Lynn	1
Punting Avg.	Barnett	44.0
Punt Return Avg.	Saunders	11.4
KO Return Avg.	Clay	20.0

SPOTLIGHT PLAYERS



RB Brennan Clav Senior running back Brennan Clay had a career night against West Virginia (9/7), rushing for a careerhigh 170 yards on 22 carries. It bettered his previous high of 157 set last year against lowa State (11/3/12).



DB Gabe Lynn Starting safety Gabe Lynn played a big role in the four turnovers created by the Sooners in their win over West Virginia (9/7). In addition to a 27-yard fumble recovery, Lynn also recorded the first interception of his career.



Tulsa **Golden Hurricane**

After opening the season with a 34-7 loss at Bowling Green (8/29), Tulsa bounced back in week two

with a 30-27 victory over Colorado State (9/7). Carl Salazar made a 34-yard field goal as time expired to cap the rally a 10-point fourth-quarter deficit.

Offense

Running back Trey Watts has been the cornerstone of the Tulsa offense so far, leading the team in both rushing yards (160) and receptions (13) and ranking third in receiving yards (91). Wide receiver Derek Patterson has been the big play threat, leading the team in receiving yards (106) and yards per catch (17.7). Quarterback Cody Green has thrown for 384 yards and three touchdowns with one interception, completing 52 percent of his passes in the process.

Defense

Through two games defensive back Michael Mudoh has put up an impressive 25 tackles. After posting 17 in the opener against Bowling Green (8/29), Mudoh followed with an eight-stop effort against Colorado State (9/7). He's also tied for the team lead in interceptions and passes broken up with one each. Tulsa ranks 12th in the country in 3rd-down defense, allowing teams to convert at only a 23.3 percent clip.

Special Teams

Carl Salazar has gone 3-5 on field goals this year, including the game-winner vs. Colorado State (9/7). Dalton Parks (37.0) and Cole Way (37.5), brother of former OU punter Tress Way, have split reps at punter. In the return game, Trey Watts has seen time on the punt (4.6) and kick return (20.2) units.

TULSA LEADERS

Category	Player	Total
Touchdowns	Patterson	2
Rush Yards	Watts	160
Pass Touchdowns	Green	3
Receptions	Watts	13
Rec. Yards	Patterson	106
Tackles	Mudoh	25
Interceptions	Three Players	1
Punting Avg.	Way	37.5
Punt Return Avg.	Floyd	7.0
KO Return Avg.	Lucas	23.7

OU-TULSA SERIES (17-7-1) (STOOPS ERA AT OU, 6-0)

Date	Result	Of Note
11/03/01	W, 58-0	Q. Griffin scores 4 TDs, N. Hybl with 347 pass yds.
08/30/02	W, 37-0	OU scores 34 points in second half
09/10/05	W, 31-15	A. Peterson runs for 220 yards on 32 carries
09/21/07	W, 62-21	D. Murray 3 TDs, A. Patrick & J. Iglesias 2 TDs
09/19/09	W, 45-0	Landry Jones sets OU record with 6 TD passes
09/03/11	W, 47-14	R. Broyles catches 14 passes for 158 yards







Coaching Notes

QUICK FACTS

	Oklahoma	Tulsa
Location	Norman, OK	Tulsa, OK
Founded	1890	1894
Enrollment	30,754	4,326
Nickname	Sooners	Golden Hurricane
Colors	Crimson, Cream	Old Gold, Royal Blue
Conference	Big 12	Conference USA
Stadium Capacity	82,112	30,000
All-time Record	832-310-53	598-454-27
Bowls (Record)	46 (27-18-1)	19 (9-10)
Lettermen Ret/Lost	45/22	41/19
2012 Record	10-3	11-3
2012 Conf. Record	8-1	7-1
2012 Conf. Finish	T-1st	1st
2012 Final AP Ranki	ng 15th	RV

ACTIVE WIN LIST

Head coach Bob Stoops is one of the winningest active head coaches in college football with at least 10 years experience (games at FBS schools only).

By Percentage

.803 (151-37)BOB STOOPS OKLAHOMA .760 (117-37) Gary Patterson TCU
.744 (119-41) Mark Richt Georgia
.743 (200-69) Brian Kelly Notre Dame
By Total Wins
231Texas
217Virginia Tech
209South Carolina
171Kansas State
165Missouri Gary Pinkel
155Alabama Nick Saban

151 BOB STOOPS OKLAHOMA

<u>By Wins Per Year (Entering 2013 Season)</u>

.BOB STOOPS	OKLAHOMA
Urban Meyer	Ohio State
Mark Richt	Georgia
Gary Patterson	TCU
Les Miles	LSU
	Urban Meyer Mark Richt Gary Patterson

COACHING LONGEVITY

Only three active FBS coaches have been at their schools for more consecutive seasons than Bob Stoops at OU.

Frank Beamer	Virginia Tech	1987
Larry Blakeney	Troy	1991
Mack Brown	Texas	1998
BOB STOOPS	OKLAHOMA	1999
Kirk Ferentz	lowa	1999

HAYDEN FRY COACHING TREE

Current FBS coaches who were assistants under Hayden Fry at Iowa:

Bret Bielema	Arkansas
Kirk Ferentz	lowa
Dan McCarney	North Texas
Bo Pelini	Nebraska
Bill Snyder	Kansas State
Bob Stoops	
•	

Bob Stoops has registered 151 career wins, needing only seven more to pas Barry Switzer (157) for the most

wins, needing only seven more to pass Barry Switzer (157) for the most victories in Oklahoma history, meaning the Sooners' head coach is poised to

attain another historic milestone in 2013.

The only head coach to reach all four BCS games and the BCS National Championship Game, Stoops has guided the Sooners to four appearances in a national title contest, claiming college football's crown in 2000. Of Stoops' 14 bowl appearances with the Sooners, eight of those games have been of the BCS variety.

Along the way, he has picked up 17 coach of the year citations, including eight on the national level (only five coaches nationally have won more conference coach of the year awards), and watched five assistant coaches move into Football Bowl Subdivision head coaching positions.

From 1999-2012, no team from a BCS conference owned more victories or a better winning percentage than Oklahoma (149-37, .801). Under his direction, OU is one of two FBS schools with 11 seasons of at least 10 wins since 2000.

Among schools from BCS conferences, only Alabama (61) and Oregon (56) have compiled more victories over the past five seasons than Oklahoma (52), while only LSU and Stanford can join those three schools in boasting 10 or more victories in each of the past three campaigns.

Two Heisman winners and five Heisman finalists have been characteristic of the talent Stoops and his staff have attracted. The offenses have been among the best in college football history (the 2008 team was the first to score 60 or more points in five straight games en route to scoring an NCAA record 716 points).

The defense has been stingy and is the only program to produce two players who won the Thorpe and Nagurski Awards in the same season.

The son of a coach, Stoops was a four-year starter at lowa. He began his coaching career in 1983 as a volunteer in the Hawkeye program under Hayden Fry, working through the ranks until he became co-defensive coordinator at Kansas State (1991-95).

Eventually, he left for Florida and a three-year stint as Steve Spurrier's defensive coordinator. It was with the Gators, and a national championship team in 1996, that the spotlight found Stoops and made him one of the hottest names in the profession.

STOOPS SUMMARY

OU Head Coach 1	5th Season, 151-37 (.803)
Big 12 Record	
Bowl Game Record	
Home Record	
Away Record	43-18 (.705)
Neutral Record	
vs. Ranked Opponents	46-22 (.676)
vs. Non-Conference Opponen	ts 52-14 (.788)
vs. Tulsa	6-0 (1.000)
Alma Mater	lowa (1983)

THE HEAD COACHES



Bill Blankenship Tulsa

After two years at the helm of the Tulsa football program, Golden Hurricane alumnus Bill Blankenship has guided TU to an overall 19-8 record, becoming the second coach in school history to win 19 games in his first two seasons.

In 2012, Blankenship led the Hurricane to an 11-3 record, tying the 2008 team for the most wins in school history. His team posted a second consecutive 7-1 Conference USA mark, won the C-USA West Division title and C-USA Championship, while closing out the season with a 31-17 victory over Iowa State in the 54th Annual AutoZone Liberty Bowl.

Blankenship led Tulsa to an 8-5 record and an appearance in the Bell Helicopter Armed Forces Bowl at the end of the 2011 campaign, his first season as the Hurricane head coach. Blankenship has been a part of the Hurricane coaching staff for six years, including the last two as head coach.

In his six seasons, Tulsa teams have won 55 games, three Conference USA West Division titles (2007, 2008 and 2012), shared one West Division crown (2010), made three appearances in the C-USA Championship Game (2007, 2008 and 2012), won last year's C-USA title and played in five Bowl games. Blankenship has been a part of four 10-wins seasons in his six years on the Hurricane staff, as there is only nine years of 10+ wins in school history.

Before entering the collegiate ranks, Blankenship spent 23 years as an Oklahoma High School coach. Blankenship resigned as the head football coach at Tulsa's Union High School in December 2005 after leading his team to a second consecutive state championship at the Oklahoma Class 6A school.

Blankenship was a three-year letterman and quarterback at Tulsa during the 1975-79 seasons. After redshirting in 1976, Blankenship started eight games in the 1977 season and six contests in 1979. During his playing career, he threw for 2,113 yards and eight touchdowns. Blankenship earned a bachelor's degree in biology in 1979, and received a master's degree from Northeastern State in 1985.

He and his wife, Angie, have three sons, all of whom played college football. Their oldest son, Josh, played quarterback at Tulsa before earning All-America honors at Eastern Washington University, and is currently the head football coach at Muskogee (Okla.) High School. Caleb was an all-conference tight end at Tulsa, while their youngest son, Adam, played at Illinois State and is now the defensive ends coach on the Tulsa staff.

BLANKENSHIP SUMMARY

Tulsa Head Coach	3rd Season, 20-9 (.690)
Overall Head Coach	3rd Season, 20-9 (.690)
Conference USA Record	
Bowl Game Record	1-1 (.500)
vs. OU	
Alma Mater	Tulsa (1979)



THE LAST TIME VS. TULSA

9.3.11 • Gaylord Family - Oklahoma Memorial Stadium (85,260) • Norman, Okla.

Zana	Tulsa	14
JU B.	#1 Oklahoma	47

NORMAN, Okla. -- Landry Jones went 35 for 47 for 375 yards and Ryan Broyles came up just shy of his own school receptions record with 14 for 158 yards in a 47-14 season-opening win over Tulsa. Dominique Whaley ran for 131 yards and four TDs as the Sooners extended the nation's longest home winning streak to 37.

Broyles' 4-yard touchdown catch put Oklahoma up 30-0 with 4:23 left before halftime, and Tulsa (0-1) never mounted a challenge in Bill Blankenship's first game as head coach. Jones got in a groove early by hooking up with Broyles -- the nation's leader in 2010 with 131 receptions -- seven times for 120 yards in the first guarter, then everyone else got involved.

Whaley had three short touchdown runs in the first half and then ran through three potential tackles on a 32-yarder that pushed the Sooners lead to 44-7 late in the third quarter.

Tulsa went three-and-out three times in the first half and turned it over twice before finally getting on the board when Bryan Burnham caught a quick pass from Kinne against broken coverage and raced 56 yards to make it 30-7.

Score by Quarters	1	2	3	4	-	Score	
Tulsa	0	7	0	7	-	14	Record: (0-1)
Oklahoma	10	20	14	3	-	14 47	Record: (1-0)
Scoring Summary							
1st 07:53 OU - Ste	evens	s, Jimi	my 28	yd f	ield g	joal, 11-5	58 3:26
							my kick), 12-73 3:32
							my kick failed), 8-71 yards 3:17
							my kick, 8-47 2:48
							andry (Stevens, Jimmy kick), 6-27 1:51
							G.J. (Fitzpatrick,K. kick), 4-74 1:20
							nmy kick), 8-62 3:02
							Mike kick), 2-39 0:43
4th 11:52 OU - Hu							
10:29 TLS - W	atts,	. 24 y	d pas	s froi	m Kin	nne,G.J. (I	Fitzpatrick,K. kick), 5-70 1:14
					1	TULSA	OU
FIRST DOWNS					1	15	34
RUSHES-YARDS (N						31-129	
PASSING YDS (NET						271	417
Passes Comp-Att-						18-33-1-2	
TOTAL OFFENSE PL			5			54-400	
Fumble Returns-Y		ID)-0-0	0-0-0
Punt Returns-Yard Kickoff Returns-Ya		n)-0-0	0-0-0 2-53-0
Interception Retur			D)-0-0	
Punts: Number-Av		ind i	U			3-37.4	
Fumbles-Lost	9					2-2	1-1
Penalties-Yards					5	5-44	2-20
Possession Time						23:22	36:38
Third-Down Conve						5 of 14	11 of 19
Fourth-Down Con						l of 1	1 of 1
Sacks By: Number	-Yard	S			C)-0	3-6

RUSHING: Tulsa-WATTS,T. 10-47; KINNE,G.J. 14-46; DOUGLAS,J. 6-32; SINGLETON,A. 1-4. OU-Whaley, Dom 18-131; Clay, Brennan 14-64; Finch, Roy 5-23; Miller, Jonatha 7-20; Millard, Trey 1-6; Jones, Landry 1-2.

PASSING: Tulsa-KINNE,G.J. 18-33-1-271. OU-Jones, Landry 35-47-0-375; Allen, Drew 4-7-0-42.

RECEIVING: Tulsa-CARTER,W. 5-135; WATTS,T. 4-31; BURNHAM,B. 3-68; JAMES,J. 2-10; DOUGLAS,J. 1-10; SEARS,Clay 1-9; COLE,G. 1-4; GARRETT,K. 1-4. OU-Broyles,Ryan 14-158; Franks,Trey 7-74; Clay,Brennan 4-41; Millard,Trey 3-20; Hanna,James 2-46; Miller,Dejuan 2-20; Whaley,Dom 2-12; Haywood,Austin 2-12; Jackson, Kameel 1-17; Miller,Jonatha 1-11; Ratterree,T. 1-6.

INTERCEPTIONS: Tulsa-None. OU-Alexander, Fran 1-27.

FUMBLES: Tulsa-DOUGLAS, J. 1-1; JAMES, J. 1-1. OU-Franks, Trey 1-1.

SACKS (YDS): Tulsa - None. OU - Lewis 1-0; Alexander 1-0; Washington 1-0.

TACKLES (UA-A): Tulsa-ARNICK,C. 11-7; HOWELL,M. 9-4; JACKSON,S. 5-7; DORRIS,C. 4-4; NELSON,M. 3-5; SKILLENS,J. 5-2; MCCOIL,D. 3-3; DOCK,A. 1-5; ROSE,L. 4-1; WALKER,T. 2-2; JENNINGS,D. 2-1; JEWELL,J. 1-1; HAWKINS,D. 1-1; WILKINS,T. 1-1; KING,J. 0-2; ASIEGBU,Z. 0-2; ROBINSON,R. 0-2; LARGEN,N. 1-0; WATTS,T. 1-0; JACKSON,D. 1-0; DOBBINS,D. 0-1; BUFFORD,D. 0-1. OU-Colvin,Aaron 6-2; Lewis,Ronnell 4-4; Harris,Javon 3-4; Alexander,Fran 3-3; Hurst,Demontre 3-2; Fleming,Jamell 3-2; Wort,Tom 2-3; Jefferson,Tony 2-3; Proctor,Sam 2-2; Lynn,Gabe 3-0; Millard,Trey 1-2; Nelson,Corey 1-2; Washington,R.J. 1-1; Walker,Casey 1-1; McFarland,Jama 0-2; Paulsen,Jesse 0-2; Peterson,T. 1-0; Powell,Joseph 0-1; Haywood,Austin 0-1; King,David 0-1.

OKLAHOMA FBS RANKINGS DURING THE STOOPS ERA (among teams in FBS since 1999; through games as of 9/7/13)

Rank	Category	Total
No. 1	3rd-Down Conversions	1,227
No. 2	Wins	151
No. 2	Fewest Losses	37
No. 2	Winning Percentage	.803
No. 2	Touchdowns Scored	892
No. 2	Total Points Scored	6942
No. 2	Points Per Game	36.9
No. 2	Total First Downs	4,292
No. 2	Offensive Touches	11,486
No. 2	Turnovers Forced	415
No. 2	3rd-Down Defense	31.3%
No. 2	Safeties Recorded	17
No. 2	Punt Returns	581
T-No. 3	Punt Return Touchdowns	18

Career Games/Starts

0 - 3

0 - 10

0 - 16

0 - 23

0 - 30

7 - 30

7 - 37

7 - 44

7 - 47

14 - 47

La	leel Gallies	/ Starts				
Play	/ers	GP/GS	Play	Players		
LB	Corey Nelson	42/24	0L	Derek Farniok		
FB	Trey Millard	42/15	0L	Ty Darlington		
0L	Gabe Ikard	41/39	DE	P.L. Lindley		
DB	Aaron Colvin	41/28	0L	Nila Kasitati		
0L	Austin Woods	39/0	DT	Torrea Peterson		
WR	Jalen Saunders	37/23	DE	Charles Tapper		
0L	Bronson Irwin	36/13	DE	Mike Onuoha		
RB	Roy Finch	36/9	0L	John-Philip Hughes		
RB	Brennan Clay	35/7	K	Nick Hodgson		
DB	Gabe Lynn	33/15	QB	Trevor Knight		
DB	Trey Franks	27/6	DB	Zack Sanchez		
DB	Julian Wilson	26/4	TE	Taylor McNamara		
K	Michael Hunnicutt	26/0	LB	Dominique Alexander		
LB	Aaron Franklin	25/0	Р	Jed Barnett		
0L	Adam Shead	24/20		Grant Bothun		
FB	Aaron Ripkowski	23/2	DE	Matt Dimon		
QB	Blake Bell	22/0	LB	Jordan Evans		
LB	Caleb Gastelum	22/0	0L	Tony Feo		
0L	Daryl Williams	21/13	0L	Kyle Marrs		
DE	Chuka Ndulue	21/10	DE	Chaz Nelson		
	Jaz Reynolds	21/6	RB	Alex Ross		
0L	Tyrus Thompson	20/7	0L	Dionte Savage		
DE	Geneo Grissom	19/3	DB	Stanvon Taylor		
WR	J	15/6	DB	Ahmad Thomas		
LB	Eric Striker	15/2	WR			
RB	Damien Williams	14/8	DB	Dakota Austin		
LB	Frank Shannon	14/4	WR			
TE	Brannon Green	14/0	В	Hatari Byrd		
	Trey Metoyer	13/4	RB	Keith Ford		
DT	Jordan Phillips	13/2	DB	Cortez Johnson		
	Lacoltan Bester	13/0	DB	L.J. Moore		
DB	Kass Everett	13/0	OL	Jake Reed		
	Durron Neal	12/0	DT	Quincy Russell		
DE	Rashod Favors	11/0	DT	Jordan Wade		
DB	Quentin Hayes	10/2				

BIG 12 STANDINGS

TEAM	BIG 12	PCT.	OVERAL	L PCT.
OKLAHOMA	1-0	1.000	2-0	1.000
Baylor	0-0		2-0	1.000
Oklahoma St.	0-0		2-0	1.000
Texas Tech	0-0		2-0	1.000
Kansas	0-0		1-0	1.000
Kansas St.	0-0		1-1	.500
TCU	0-0		1-1	.500
Texas	0-0		1-1	.500
lowa St.	0-0		1-1	.500
West Virginia	0-1	.000	1-1	.5000

BIG 12 SCHEDULE (All time Central)

#24TCU at Texas Tech, ESPN, 6:30 p.m. (9/12) Tulsa at #16 Oklahoma, ESPN2, 11 a.m. Georgia State at West Virginia, 11 a.m. Iowa at Iowa State, FS1, 5 p.m. UMass at Kansas State, 6 p.m. Lamar at Oklahoma State, 6:30 p.m. Kansas at Rice, CBSSN, 6:30 p.m. #25 Ole Miss at Texas, LHN, 7 p.m.

GP/GS

10/0

9/1 8/0 7/2

7/0

6/2

4/0

4/0

3/0

2/2

2/2

2/1

2/0

2/0

2/0

2/0

2/0

2/0 2/0 2/0

2/0 2/0

2/0

2/0 2/0

1/0

1/0

1/0 1/0 1/0

1/0 1/0

1/0

1/0

ACTIVE SOONER STREAKS

190 - Games in which OU has scored
140 - Televised games
88 - Home sellouts
35 - Consecutive wins when leading at halftime
28 - Wins with 200 or more rushing yards
14 - Seasons OU won at least five Big 12 games
14 - Seasons in a bowl game
11 - Seasons in which at least three OU players drafted
9 - Big 12 Conference wins
6 - Wins at home when scoring at least 30 points

ALL-TIME WINS

	TEAM	RECORD	GAMES
1.	Michigan	905-315-36	1,256
2.	Texas	868-335-33	1,236
3.	Notre Dame	866-302-42	1,210
4.	Nebraska	858-353-40	1,251
5.	Ohio State	839-316-53	1,208
6.	OKLAHOMA	833-310-53	1,196
7.	Alabama	828-321-43	1,193
8.	Tennessee	801-354-53	1,208
9.	USC	787-320-54	1,161
10.	Georgia	761-403-54	1,218

ALL-TIME AP POLL LEADERS

	TEAM	TOTAL WEEKS	AVG. RANK
1.	Ohio State	806	8.5
2.	Michigan	788	9.2
3.	OKLAHOMA	738	7.4
4.	Notre Dame	732	8.2
5.	USC	720	8.9

POLL POSITION

In the 233 AP polls since Bob Stoops became head cod	ich:
Weeks at No. 1	30
Weeks in the top 5	111
Weeks in the top 10	145
Total weeks	200
Longest streak	88
Weeks OU was unranked	28
Weeks OU was unranked in his first season (1999)	15
Weeks unranked in nine seasons prior to Stoops	79

OU BY THE NUMBERS

9,347 - Seats added to stadium in Stoops era
329 - TV games that showed OU
144 - Wins since 2000
122 - Double-digit wins in the Stoops era
101 - Weeks ranked No. 1 by AP (leads nation)
91 - Years played in its current stadium, including 2013
65 - NFL draft picks under Stoops
64 - National award winners produced by OU
37 - Scoring average under Stoops
36 - Undefeated home seasons
33 - All-Americans under Stoops (2.4/year)
15 - States represented on Oklahoma roster
5 - OU has played in all five BCS games

Ties to the Teams

Sooners from Oklahoma: There are 28 Oklahoma natives on the Sooners roster, including six from Tulsa (LB Dominique Alexander, DB Aaron Colvin, DT Robert Hollis, OL John-Philip Hughes, DB Gabe Lynn and DB Stanvon Taylor).

Golden Hurricane from Oklahoma: Tulsa features 56 Oklahomans on its roster, including three from Norman (DT Jack Jewell, OL Zac Uhles and QB Brad Valentino).

10-Win Seasons

- OU leads the nation with 34 seasons in which the program has won 10 or more games.
 - Team 10-Win Seasons 1. OKLAHOMA 34
 - 2. Alabama 32 3. Nebraska 27 4. Michigan 26
 - 5. Southern Cal
 - Stoops ' 11 double-digit win seasons in his first 14 as a head coach are unmatched among active FBS coaches.

24

Since Stoops' first season in 1999, only Boise
 State (12) has more 10-win seasons than the
 Sooners (11).

	Team	10-Win Seasons
1.	Boise State	12
2.	OKLAHOMA	11
	Virginia Tech	11

In the 13 seasons prior to Stoops' arrival, the Sooners registered just two 10-win seasons, doing it in 1986 & 1987 under Barry Switzer

Fastest Coaches to 150 Wins

 With the season-opening win against ULM (8/31), head coach Bob Stoops won his 150th career game. It took him 187 contests to get there, putting himself as the sixth-fastest coach to reach 150 career wins.

Coach	Games to 150 Wins
1. Barry Switzer	180
Oklaĥoma 1973-88	
Fielding Yost	180
Multiple Schools 1897-1900	; Michigan 1901-23, 25-26
Gil Doobie	180
North Dakota State 1906-'07	7; Washington 1908-16;
Navy 1917-19; Cornell 1920-2	35; Boston College 1936-38
4. Joe Paterno	184
Penn State 1966-11	
5. Tom Osborne	186
Nebraska 1973-97	
6. Bob Stoops	187
Oklahoma 1999-present	

Big 12 Conference Domination

Oklahoma has won eight Big 12 Conference titles (2000, 02, 04, 06, 07, 08, 10, 12), twice as many as the next program in the league (Texas).

- Since 2000, Oklahoma is 88-19 (.822) in Big 12 play, the best mark in the conference. Texas is next with a 79-27 (.745) record.
- Among BCS-automatic qualifier conference teams since 2000, OU has the best conference winning percentage, with the next-best records at Ohio State of the Big Ten, which has an 82-22 (.788) conference record, followed by Texas.

Sooners Face Tough 2013 Schedule

 With teams combining for a record of 96-60 in 2012, Oklahoma faces one of the toughest schedules in the 2013 season. In fact, college football expert Phil Steele calls it the secondtoughest in the country.

p. 2012 Record	Win Pct.
103-50	.673
99-54	.647
96-56	.632
96-56	.632
96-57	.627
97-58	.626
96-58	.623
96-60	.615
93-60	.608
93-60	.608
55.00	
75 00	
	2013 Record
	2013 Record 1-1
2012 Record	
2012 Record 8-5	1-1
2012 Record 8-5 7-6	1-1 1-1
2012 Record 8-5 7-6 11-3	1-1 1-1 1-1
2012 Record 8-5 7-6 11-3 12-1	1-1 1-1 1-1 1-1
2012 Record 8-5 7-6 11-3 12-1 7-6	1-1 1-1 1-1 1-1 1-1 1-1
2012 Record 8-5 7-6 11-3 12-1 7-6 9-4	1-1 1-1 1-1 1-1 1-1 1-1 1-1
2012 Record 8-5 7-6 11-3 12-1 7-6 9-4 1-11	1-1 1-1 1-1 1-1 1-1 1-1 1-1 1-0
2012 Record 8-5 7-6 11-3 12-1 7-6 9-4 1-11 8-5	1-1 1-1 1-1 1-1 1-1 1-1 1-0 2-0
2012 Record 8-5 7-6 11-3 12-1 7-6 9-4 1-11 8-5 8-5	1-1 1-1 1-1 1-1 1-1 1-1 1-0 2-0 2-0 2-0
2012 Record 8-5 7-6 11-3 12-1 7-6 9-4 1-11 8-5 8-5 6-7	1-1 1-1 1-1 1-1 1-1 1-1 1-0 2-0 2-0 2-0 0-1
	99-54 96-56 96-56 96-57 97-58 96-58 96-60

OU Beats WVU in Big 12 Opener

- Oklahoma opened the 2013 Big 12 schedule with a 16-7 win over West Virginia (9/7). OU is now 4-2 all-time against WVU and 3-1 vs. the Mountaineers in Norman.
- After combining for 99 points last season in a 50-49 OU win, OU and WVU combined for 23 points today. The 76-point differential is the second-highest in back-to-back seasons against the same opponent since going for a combined 90 points against Nebraska in 2008 followed by a 13-point combined output in 2009.

SOONERS IN THE RANKINGS

50	UNER.	/ 111			92
Date	Record	AP	Coaches	BCS	Harris
Pre.	0-0	16	16	N/A	N/A
Sept. 3	1-0	16	15	N/A	N/A
Sept. 8	2-0	14	13	N/A	N/A
Sept. 15					
Sept. 22					
Sept. 29					
0ct. 6					
Oct. 13					
Oct. 20					
0ct. 27					
Nov. 3					
Nov. 10					
Nov. 17					
Nov. 24					
Dec. 1					
Final					

OKLAHOMA COACHING STAFF

- During Bob Stoops' tenure at OU, six of his assistant coaches have gone on to become head coaches at other FBS programs.
- Four former Stoops' assistants are now head coaches: Mike Leach (Washington State), Bo Pelini (Nebraska), Kevin Sumlin (Texas A&M) and Kevin Wilson (Indiana).
- Mike Stoops returned to Oklahoma in 2012 as the defensive coordinator after a sevenyear stint as head coach at Arizona.
- Two current assistants played for Oklahoma, including Cale Gundy (1990-93) and Josh Heupel (1999-00).
- OU's coaches have a cumulative 48 years on the sidelines in Norman and 209 years experience total.
- The OU staff has been involved in 148 bowl games, with 133 coming as coaches and 15 as players.
- Heupel is the offensive playcaller from the press box. All other assistant coaches are on the field during the game.

Bob Stoops Head Coach
Mike Stoops Assoc. HC/Def. Coord./Safeties
Bobby Jack Wright Asst. HC/CB
Cale GundyDir. of Recruiting/RB
Josh Heupel Co-Off. Coord./QB
Jay Norvell Co-Off. Coord./WR
Tim Kish Asst. Def. Coord./LB
Bill Bedenbaugh Offensive Line
Jerry MontgomeryDefensive Line
Jay Boulware TE/Special Teams
Joe Jon Finley Offensive Quality Control
Ryan McKim Special Teams Quality Control
Chad Walker Defensive Quality Control

Sooners Take Season Opener

- With a 34-0 win over ULM (8/31), Oklahoma improved to 91-22-6 in season openers and 48-9-5 in home openers. The Sooners are 13-2 in season openers under Bob Stoops, including 11-2 in home season openers.
- OU is 5-0 under head coach Bob Stoops in the month of August, outscoring those foes by a combined 206-32 margin.
- Six Sooners made their first career starts against ULM: OL Nila Kasitati, QB Trevor Knight, DL Jordan Phillips, DL Charles Tapper, DB Zack Sanchez and DB Quentin Hayes.
- Making their debuts with the Sooners were 16 players: LB Dominique Alexander, P Jed Barnett, WR Austin Bennett, OL Matt Dimon, RB Keith Ford, OL Nick Hardaway, QB Trevor Knight, OL Kyle Marrs, DB L.J. Moore, DL Chaz Nelson, RB Alex Ross, DL Quincy Russell, OL Dionte Savage, DB Ahmad Thomas, DL Jordan Wade and WR Derrick Woods.

Shutouts under Stoops

 Including the season-opening 34-0 win over ULM (8/31), OU has 14 shutouts under Bob Stoops.

(
Date	Opponent	Score
09/11/99	Indiana State	49-0
11/06/99	Missouri	37-0
11/03/01	Tulsa	58-0
08/30/02	Tulsa	37-0
09/14/02	UTEP	68-0
11/08/03	Texas A&M	77-0
10/09/04	Texas	12-0
11/20/04	Baylor	35-0
09/23/06	Mid. Tenn. State	59-0
09/12/09	Idaho State	64-0
09/19/09	Tulsa	45-0
11/28/09	Oklahoma State	27-0
10/16/10	lowa State	52-0
08/31/13	ULM	34-0

- It was the first shutout by OU in a season opener since a 37-0 win over Tulsa (8/30/02).
- OU forced six three-and-outs. Of ULM's 15 drives, 11 were four plays or fewer and none went for more than eight plays.
- OU allowed nine first downs, the fewest since the Sooners allowed nine in last year's home opener vs. Florida A&M (9/8/12). ULM had zero first downs rushing.
- OU held ULM QB Kolton Browning, the preseason Sun Belt Offensive Player of the Year, to 128 yards passing and no touchdowns. Browning totaled 131 yards of total offense vs. OU after averaging 295 yards last season.
- OU held ULM to 38 rushing yards, the lowest total by an OU opponent since Texas (10/8/11) had 36 yards. No Warhawk had more than nine yards rushing on the night.

Knight Wins in Sooners' Debut

•

•

- QB Trevor Knight started for OU against ULM (8/31), becoming the first freshman to get the nod in a season opener since Sam Bradford started in a 79-10 win vs. North Texas (9/1/07).
- Knight is the 14th freshman QB overall to start a game at Oklahoma, and the fourth to start a season opener. OU freshman QBs are 4-0 all-time in season openers.
- Against ULM, Knight ran 13 times for 103 yards and was 11-28 passing for 86 yards and 3 TDs.
- Knight becomes just the second QB in the Stoops era to run for 100+ yards, joining Jason White who rushed for 117 yards on 12 carries at Kansas (10/13/01).
- Knight is the first OU freshman QB to rush for 100 yards since Steven Collins had 135 yards vs. Kansas State (11/11/89).
- Knight's 103 rushing yards were the second-most by an OU QB in his first-career start, just behind Steve Davis's 110 yards vs. Baylor (9/15/73).
- Knight is the 10th player and third QB in Sooner history to rush for 100+ yards in a career debut.
 - Knight threw his first-career TD pass on a 12-yard throw to Jalen Saunders at the 11:15 mark in the second quarter. He became the second OU freshman QB to throw a TD pass in a season opener, joining Bradford in 2007.
- Knight's three TD passes tied Sam Bradford for the most by an OU freshman QB in a career debut.
- With the victory, Knight became one of five freshman QBs to start and win in week 1 of 2013.

Mobile Quarterbacks

- Oklahoma QBs (Trevor Knight 5, Blake Bell 1) combined for six runs of 10+ yards vs. ULM (8/31).
- Knight followed that up with a pair of 14-yard runs against West Virginia (9/7), while Bell had a 10-yard run and 11-yard run.
- Knight has seven runs of 10 yards or more, while Bell has three of the same. OU QBs had four runs of 10+ yards during the entire 2012 season.

Fab Frosh Four

MODERN ERA OU QBS TO START A SEASON OPENER QB Trevor Knight became the fourth OU freshman signalcaller to start in the first game of the season and the fourth to win in a 34-0 win vs. ULM (8/31).

	San Antonio, Texas M (8/31/13) Rush	RS-Freshman 13-103, Pass: 3 TDs
		la. RS-Freshman 21-23, 363 yds, 3 TDs
Eric Moore	Dallas, Texas In Diego St. (9/9/95)	
VV 30-22 VS. 3d	in Diego St. (9/9/95)	Pass: 11-22, 143 yds



OKLAHOMA'S R		
	2013	Stoops
August	1-0	5-0
September October	1-0 0-0	41-6 46-12
November	0-0	44-10
December	0-0	11-3
January	0-0	4-6
Total	2-0	151-37
In Conference		
at home	1-0	48-3
on the road	0-0	36-14
neutral	0-0	9-5
Total	1-0	93-22
In Non-Conference at home	1.0	25.2
on the road	1-0 0-0	35-2 9-4
neutral (includes bowls)	0-0	14-9
Total	1-0	58-15
Versus Ranked Opponents		50 15
at home	0-0	15-2
on the road	0-0	11-7
neutral (includes postseason)	0-0	20-13
Total	0-0	46-22
In Games		
decided by 3 pts or less	0-0	11-10
decided by 7 pts or less	0-0	25-18
decided by 14 points or more	1-0	106-11
decided by 28 points or more	1-0	67-4
Leading at halftime When Scoring	2-0	134-9
less than 20 points	1-0	10-18
20+ points	1-0	141-19
30+ points	1-0	121-6
40+ points	0-0	77-1
50+ points	0-0	42-0
60+ points	0-0	18-0
When Allowing		
10 or fewer points	2-0	59-1
20 or fewer points	2-0	104-6
25+ points With	0-0	26-25
400+ yards total offense	2-0	104-11
500+ yards total offense	2-0 0-0	56-2
600+ yards total offense	0-0	19-1
less than 100 yards rush	0-0	26-18
100+ yards rushing	2-0	125-19
200+ yards rushing	2-0	56-1
300+ yards rushing	2-0	15-0
100-yard rusher	2-0	73-6
100-yard rusher/receiver	0-0	31-0
less than 200 yards pass	2-0	34-9
300+ yards passing	0-0	65-12
400+ yards passing	0-0	18-2
500+ yards passing 300-yard passer	0-0 0-0	3-0 57-9
400-yard passer	0-0	14-2
500-yard passer	0-0	3-0
no turnovers	0-0	33-2
When Allowing		
less than 200 total yards	1-0	26-1
less than 300 total yards	1-0	88-4
less than 400 total yards	2-0	130-17
400+ yards total offense	0-0	21-20
less than 100 yards rush	1-0	84-5
100+ yards rush	1-0	67-32
less than 100 yards pass	0-0	26-1 84 8
less than 200 yards pass less than 300 yards pass	1-0 2-0	84-8 138-24
300+ yards pass	2-0 0-0	13-13
	00	.5 15

OU Seeks 10th Straight Big 12 Win

With a 16-7 win over West Virginia (9/7), the Sooners extended their conference winning streak to nine games dating back to last season.

Date	Opponent	Score
10/06/12	at Texas Tech	41-20
10/13/12	vs. Texas	63-21
10/20/12	Kansas	52-7
11/03/12	at Iowa State	35-20
11/10/12	Baylor	42-34
11/17/12	at West Virginia	50-49
11/24/12	Oklahoma State	51-48 (OT)
12/01/12	at TCU	24-17
09/07/13	West Virginia	16-7

Sooners Rush for Over 300 Yards

• OU is 15-0 when rushing for over 300 yards under Stoops. The Sooners totaled 305 yards in the opener against ULM (8/31) and followed that with 316 against West Virginia (9/7).

 OU recorded back-to-back 300-yard rushing games for the first time since doing so against Texas (321) and Baylor (397) in October 1997.

Date	Opponent	Att.	Yds.	Avg.	TD
11/13/99	Iowa State	39	301	7.7	2
08/30/02	Tulsa	42	378	9.0	4
11/23/02	Texas Tech	61	329	5.4	5
11/08/03	Texas A&M	61	342	5.6	5
10/09/04	Texas	52	301	5.8	1
11/20/04	Baylor	47	302	6.4	3
11/26/05	Oklahoma St.	43	354	8.2	3
09/15/07	Utah State	39	343	8.8	3
11/24/07	Oklahoma St.	56	307	5.5	3
11/08/08	Texas A&M	38	328	8.6	4
10/16/10	lowa State	56	325	5.8	4
09/08/12	Florida A&M	41	349	8.5	8
10/13/12	Texas	51	343	6.7	6
08/31/13	ULM	50	305	6.1	1
09/07/13	West Virginia	57	316	5.5	0

About the Offense

 Under Stoops, OU has produced career leaders in passing, receiving, total offense and all-purpose yards, four top-10 career rushers and season record holders in rushing, passing, total offense and receiving yards.

Stoops' teams have set over 65 OU school records.

- OU has scored in 190 straight games (11/7/98).
- Since Stoops' arrival, Oklahoma has scored 6,894 points an average of 36.7 per game.
- OU is the highest-scoring team in history. The Sooners have 32,497 points in 1,196 games, while Nebraska is next with 31,299 points in 1,251 games.

Clay Tops 1,000-Yard Mark in Career

- With a 33-yard rush in the first quarter against West Virginia (9/7), Brennan Clay eclipsed the 1,000-yard career rush mark, becoming the 70th Sooner to do so.
- Clay finished with 22 rushes for a career-high 170 yards on the night, the second 100-yard game of his career, and he now has 1,169 career rush yards.
- The marks broke the previous career best from Clay of 157 rushing yards set last year at lowa State (11/3/12).
- The 170 yards were the most by a Sooner since DeMarco Murray went for 208 yards in the season opener against Utah State (9/4/10).

Williams Passes 1,000 Career Yards

- Senior running back Damien Williams rushed for 66 yards on 16 carries against ULM (8/31) to go over the 1,000 yard mark for his career.
- He became the 69th Sooner to do so, and he now has 1,107 rushing yards in his career.

Saunders Scores Twice in Opener

- Senior wide receiver Jalen Saunders caught the 19th and 20th TD receptions of his career against ULM (8/31), his fourth and fifth as a Sooner. Saunders' TD receptions went for 12 and 18 yards, respectively.
 - It was his first multi-TD reception game as a Sooner and fourth of his career. He finished with 30 yards receiving on three catches to lead OU.
- Despite missing four games in 2012 after transferring from Fresno State, Saunders finished third on the team in receptions (62) and yards (829), while his 92.1 receiving yards/game led OU.
 With seven catches for 108 yards and a TD at TCU
 - With seven catches for 108 yards and a TD at TCU (12/1/12), Saunders recorded his ninth career 100-yard game and fourth of the 2012 season.
 - Saunders had an 81-yard punt return for a score vs. OSU (11/24/12), his first-career punt return TD, earning himself Big 12 Special Teams Player of the Week honors.
- Against Notre Dame (10/27/12), Saunders tied an OU record with 15 catches and had a career-high 181 yards.

15-Reception Games in OU History

Date	Player	Opp.	Rec./Yds./TD
10/16/10	Ryan Broyles	lowa State	15/182/1
10/27/12	Jalen Saunders	Notre Dame	e 15/181/0
11/24/12	Justin Brown	Okla. State	15/146/0

About the Defense

•

•

- OU has forced at least one turnover in 164 of 188 games over the last 15 seasons 87.2% of games played in that span.
- The Sooner defense has at least one interception in 73.4% of its games (138 of 188) under Stoops.



STOOPS' ERA DEFENSIVE TDs

2012

Javon Harris
2011
2011
Jamell Fleming
David King 19-vd FR vs Texas (10/8)

Demontre Hurst 55-yd INT vs. Texas (10/8)

2010

Tony Jefferson.....22-yd INT vs. Connecticut (1/1/11) Jamell Fleming. . 55-yard INT vs. Connecticut (1/1/11) Ronnell Lewis 12-yard INT at Baylor (11/20)

2009

 Brian Jackson
 52-yard FR vs. Texas A&M (11/14)

 Dominique Franks
 5-yard INT at Kansas (10/24)

 Frank Alexander
 FR in end zone vs. Idaho State (9/12)

2008

Dominque Franks.... 39-yard FR at Texas A&M (11/8) Dominque Franks.... 18-yard INT vs. Nebraska (11/1)

2007

Lendy Holmes 63-yard INT vs. Texas Tech (11/17)
Curtis Lofton
Curtis Lofton 45-yard INT vs. Utah State (9/15)
Reggie Smith
Nic Harris

2006

Marcus Walker 33-yd. INT vs. Boise State (1/1/07) Reggie Smith 42-yd. INT vs. Baylor (11/18) Zach Latimer.... 22-yd. INT vs. Middle Tenn. St. (9/23)

2005

Chijioke Onyenegecha	63-yd. INT vs. Neb. (10/29)
D.J. Wolfe	65-yd. INT vs. Kansas (10/15)
Clint Ingram	48-yd. INT vs. Tulsa (9/10)

2004

Lance Mitchell 28-yd. FR vs. Kansas (10/23)

2003

Derrick Strait	17-yd. FR vs. Texas A&M (11/8)
Jonathan Jackson	21-yd. INT vs. Texas (10/11)
Eric Bassey	34-yd. INT vs. UCLA (9/20)

2002

Derrick Strait	75-yd. INT vs. Baylor (11/16)
Antonio Perkins	50-yd. INT vs. UTEP (9/14)
Michael Hawkins	45-yd. INT vs. UTEP (9/14)
Fric Bassey	45-vd FR vs Alahama (9/7)

2001

Teddy Lehman	
Roy Williams	. 18-yd. FR vs. Kansas State (9/29)
Cory Heinecke	69-yd. FR vs. Air Force (9/1)
Rocky Calmus	14-yd. FR vs. North Carolina (8/25)
Derrick Strait4	7-vd. INT vs. North Carolina (8/25)

2000

2000
J.T. Thatcher
Torrance Marshall 41-yd. INT vs. Texas A&M (11/11)
Derrick Strait 32-yd. INT vs. Nebraska (10/28)
Rocky Calmus
Roy Williams
1999
Mike Woods43-yd. INT vs. Oklahoma State (11/27)

- Under Stoops, the OU defense has given up an average of just 18.6 points per game.
- OU has not allowed a score in the red zone this season, with both ULM and WVU going 0 for 1 in each respective game.

Stoops Guides Defense

- OU associate head coach and defensive coordinator Mike Stoops is back for his second season on the coaching staff after previously guiding the OU 'D' from 1999-03.
- With the shutout in the 2013 opener over ULM,
 Stoops' defenses have posted six shutouts,
 including five in his first stint in Norman.
- In his first stint at OU, four of Stoops' five defenses finished No. 7 or better nationally in scoring defense and top 10 for total defense.
 From 2000-03 Stoops' defenses also finished
- From 2000-03, Stoops' defenses also finished in the top 25 in pass defense and rush defense every season and in pass efficiency defense and turnovers forced twice.
- In addition, Stoops is the only coach to have an athlete win both the Nagurski and Thorpe awards in the same season, doing so twice with Roy Williams in 2001 and Derrick Strait in 2003.

Staying Strong on 3rd Down

 After holding WVU (9/7) to just 3 of 13 on third down, OU has held opponents to a combined 5 of 29 in its two games this season to rank fifth in the country.

Team	Conversions	Attempts	Pct.
Florida	2	24	.083
Kentucky	3	26	.115
Michigan Sta	ite 5	33	.152
Troy	4	25	.160
Oklahoma	5	29	.172

Colvin Leading at Corner

- Senior Aaron Colvin finds his name littered on the preseason watch lists: Bednarik, Lott IMPACT, Nagurski and Thorpe. He was also named a preseason Second-Team All-American and preseason All-Big 12 First Team honoree by Phil Steele.
- An All-Big 12 First Team selection by AP and the coaches in 2012, Colvin led the team with 11 pass breakups, finished second on the squad with four interceptions and was third on the team with 61 tackles (47 solo).
- The Owasso, Okla., native has played in 39 career games (26 starts) with the Sooners. He opened all 13 games at cornerback for OU in 2012 after starting 12 games at safety in 2011.
- He owns 179 career tackles (126 solo), 10.0 tackles for loss, four interceptions, 2.5 sacks, two fumble recoveries and 20 pass breakups.

Defensive TDs at 43 in Stoops Era

- Oklahoma has recorded 43 defensive touchdowns under Bob Stoops.
- Thirteen of those TDs have come via fumble return.
- The defense has scored at least one touchdown in all of Stoops' 14 seasons.

About the Special Teams

Oklahoma's special teams under Bob Stoops ...

- There have been 30 special teams touchdowns.
 Those 29 have come via five different kinds of plays -- punt returns, fake field goals, blocked punts, kickoff returns and a fake punt. Special teams also owns four safeties in that span.
- Oklahoma has returned eight kickoffs and 18 punts for touchdowns and has blocked 28 kicks.

Many Happy Returns

Information on returns during the Stoops era ...

- Kickoff Returns --119 returns of 25 yards or more with eight touchdowns.
- Punt Returns -- 76 returns of 15 or more yards with 18 touchdowns.
- Interception Returns -- 95 returns of 10 or more yards with 25 touchdowns.
- Fumble Returns -- 10 returns of 15 or more yards with 12 touchdowns.

Hunnicutt Through the Uprights

- Against West Virginia (9/7), Michael Hunnicutt hit a season-long 44-yard field goal in the first quarter, a 21-yarder in the second and a 32-yarder in the fourth. He's 5-6 this year.
- He is now 43 of 51 (.843) for his career.
- It was the 13th multi-field goal game of Hunnicutt's career and his third straight multi-FG game dating back to the Cotton Bowl.
- Hunnicutt's field goals give him 43 for his career, tied for fifth in the OU record book with Trey DiCarlo (2002-04).

Boomers from Barnett

- Jed Barnett, a transfer from Laney College, has averaged 44.0 yards per punt in 2013.
- Nine of his 12 punts have been fair caught and seven have landed inside the 20-yard line.
- Three of Barnett's punts have gone for at least 50 yards, including a career-long 54-yarder in the opener against ULM (8/31).

SPECIAL TEAMS SCORING PLAYS

During the Stoops era ...

2012

Jalen Saunders 81-yard PR vs. Oklahoma State (11/24) (TD)
 Justin Brown 90-yard PR vs. Kansas (10/20) (TD)
 Roy Finsh 100-yard KOR vs. Kansas (10/20) (TD)

2010

Fumble on KOR out of end zone at Baylor (11/20) (safety)
 Corey Nelson blocked punt at Texas A&M (11/6) (safety)
 Javon Harris blocked punt vs. Colorado (10/30) (safety)

2009

• R. Broyles 87-yd. PR vs. Oklahoma State (11/28) (TD)

2008

• Ryan Broyles 68-yard PR vs. Kansas State (10/25) (TD)

2007

DeMarco Murray 91-yard KOR vs. Baylor (11/10) (TD)
 DeMarco Murray 81-yard KOR vs. Tulsa (9/20) (TD)

2006

Juaquin Iglesias 88-yard KOR vs. Baylor (11/18) (TD)
 Jason Carter blocked punt vs. Missouri (10/28) (safety)
 Reggie Smith 61-yard PR vs. Middle Tenn. (9/23) (TD)

2004

• Mark Clayton 50-yard PR vs. Oklahoma State (10/30) (TD) • Antonio Perkins 51-yard PR vs. Houston (9/11) (TD)

2003

Antonio Perkins 69-yard PR vs. Missouri (10/18) (TD)
 Mark Bradley 100-yard KOR vs. Iowa State (10/4) (TD)
 Antonio Perkins three PR for TD (74, 84, 65) vs. UCLA (9/20)
 Faked PAT, Matt McCoy rush vs. Fresno State (9/13) (2 pt.)

2002

Antonio Perkins 51-yard PR vs. Wash. St. (1/1/03) (TD)
 Will Peoples recovered BP vs. Texas Tech (11/23) (TD)
 Terrance Simms recovered BP vs. Iowa State (10/19) (TD)
 Fake FG, C. Chester 14-pass fr. H M. McCoy vs. MU (10/5) (TD)
 Antonio Perkins 82-yard PR vs. UTEP (9/14) (TD)
 Antonio Perkins 91-yard PR vs. Tulsa (8/30) (TD)

2001

Fake FG, K Tim Duncan 10-run vs. Texas A&M (11/10) (TD)
 Fake P, H. Wall 33-pass fr. A. Savage vs. KSU (9/29) (TD)
 Antwone Savage 88-yard KOR vs. N. Carolina (8/25) (TD)

2000

• J.T. Thatcher 60-yard PR vs. Baylor (11/4) (TD) • J.T. Thatcher 66-yard PR vs. Arkansas State (9/9) (TD)

1999

Brandon Daniels 89-yd. KOR at Notre Dame (10/2) (TD)
 Fake FG, K T. Duncan 4-pass fr. P. Fletcher vs. Texas (10/9) (TD)
 Jarrail Jackson 70-yard PR vs. Missouri (11/6) (TD)
 J.T. Thatcher 81-yard PR vs. Oklahoma State (11/27) (TD)



SOONERS IN THE NFL

With NFL rosters reduced to 53 players on Aug. 31, 27 former Sooners made the final cut or were placed on the team's practice squad.

Frank Alexander Sam Bradford **Justin Brown Ryan Broyles Quinton Carter Chris Chester** Keenan Clayton **Jamell Fleming Dominique Franks** Jermaine Gresham James Hanna Garrett Hartlev **Demontre Hurst** Tony Jefferson Lane Johnson Landry Jones **Davin Joseph** Travis Lewis **Phil Loadholt Curtis Lofton** Gerald McCoy Stacy McGee **DeMarco Murray** Adrian Peterson **Donald Stephenson Kenny Stills Trent Williams**

Carolina Panthers St. Louis Rams Pittsburgh Steelers (PS) **Detroit Lions** Denver Broncos (IR) Washington Redskins **Oakland Raiders Arizona Cardinals** Atlanta Falcons **Cincinnati Bengals Dallas Cowboys New Orleans Saints** Chicago Bears (PS) Arizona Cardinals **Philadelphia Eagles Pittsburgh Steelers Tampa Bay Buccaneers Detroit Lions Minnesota Vikings New Orleans Saints Tampa Bay Buccaneers Oakland Raiders Dallas Cowboys** Minnesota Vikings Kansas City Chiefs **New Orleans Saints** Washington Redskins

.

Drafted players | IR - Injured Reserve | PS - Practice Squad

Stoops on SiriusXM

- Head coach Bob Stoops does a weekly segment on SiriusXM at 2:30 p.m. CT on Tuesdays. A rebroadcast of Sooner Sports Talk with Coach Stoops can be heard at 8 p.m. CT on Wednesday.
- Both interviews can be heard on College Nation -SiriusXM channel 91.



Sooner Sports TV

- In 2012, Oklahoma and FOX Sports agreed to a 10year multimedia programming partnership featuring "Sooner Sports TV powered by FOX Sports."
- This multi-platform network that provides for immediate and wide distribution of at least 1,000 hours of Sooner sports programming annually on a variety of FOX Sports outlets
- "Sooner Sports TV powered by FOX Sports" has an immediate distribution reach of approximately 9 million TV homes in Oklahoma, Texas, Arkansas and Louisiana with potential for future growth."
- OU Director of Athletics Joe Castiglione: "This really gives us the best of all possible worlds. We'll have substantial OU branding and programming along with immediate and full distribution for fans throughout Oklahoma, Texas, our region through a variety of FOX platforms. The exciting part is it also gives us a chance to grow along with our media partner. We really thought this approach would serve our fans the best way possible."

OU Football on Sooner Sports TV

Date	Time	Program	Channel
9/9	9 a.m.	OU Review: FB vs. WVU	FSOK/FCS
	12 p.m.	FB Press Conference	FSOK/FCS
9/10	10 p.m.	Sooner Sports Talk	FSOK/FCS
9/11	5 p.m.	Sooner Playbook	FSOK
9/12	7 p.m.	Coach's Corner	FSOK/FCS
9/14	10 a.m.	Sooner Sports Game Day	FSOK/FCS
	2:30 p.m	. Sooner Sports Overtime	FCS
9/15	7 p.m.	Sooner FB w/ Bob Stoops	FSSW

FSOK - Fox Sports Oklahoma; FCS - Fox College Sports; FSSW - Fox Sports Southwest

15 Years Together - BCS

As Bob Stoops enters his 15th year as head coach at Oklahoma, he has worked the entire time with President David Boren and Director of Athletics Joe Castiglione. It's the longest active pairing between an FBS president, athletics director and head football coach.







Best Program of the BCS Era

The Sept. 17, 2012, "Franchise Issue" of *ESPN The Magazine* sought to find the best program in the BCS era. Sooners fans will be pleased with the results as Oklahoma was chosen as the No. 1 team.



Top 5 Progams of the BCS Era

- 1. OKLAHOMA
- 2. Ohio State
- 3. Alabama
- 4. LSU
- 5. Texas

ESPN the Magazine created three major categories of FBS success (on-field success, off-field success, traditions of success), then split them into nine factors (see below). Oklahoma ranked near the top in almost every category:

- Strength of Schedule (No. 1) Average strength of schedule since 2003.
- Stadium Edge (No. 2) SportsNation poll results for game-day experience; home win percentage; differential between home and road win percentages.
- Title Track (No. 2) National titles [since 1936, emphasizing BCS era]; BCS bowl bids and wins; league titles; years in final AP Top 25 poll and AP top 10.
- Head Coach (No. 3) Tenure [CFB and NFL]; winning percentage; average turnover margin and average penalties per game [all since 2001].
- Player Success (No. 7) NFL draft picks [weighted by round]; Heisman winners [all].
- Recruiting (No. 10) Total ESPN 150 signees [since 2007].
- Football Revenue (No. 12) 2010 figures, per U.S. Department of Education.
- Academics (No. 33) US News and World Report ranking in 2012; Academic Progress Rate in 2010-11.
- NCAA Violations (Grade: B) Grade based on severity of sanctions since 1998.



THE PROGRAM

- Oklahoma's all-time record stands at 833-310-53 (.719) in 119 seasons.
- Since WWII, OU leads the nation with 589 victories.
- The Sooners have captured seven national championships (1950, 1955, 1956, 1974, 1975, 1985, 2000).
- OU has 46 bowl appearances (No. 7 nationally) with 27 bowl victories (No. 4 nationally) and an all-time record of 27-18-1 (.598).
- OU has 44 conference championships, including eight Big 12 titles overall (no other school has more than three).
- Oklahoma is the only program in FBS history to have four coaches with 100 or more wins.
- With a 69-13 win over Florida A&M (9/8/12), Oklahoma became the first program in college football history to break the 32,000-mark in all-time points scored. No program has scored more points than OU.
- OU has 153 All-Americans and 73 consensus All-Americans, including NCAA career receptions leader Ryan Broyles in 2011.
- Under Stoops, OU has had 33 All-Americans, including 23 consensus. Of the 33 players, 15 were on offense, 16 on defense and two on special teams spanning 14 different positions.
- Oklahoma boasts five Heisman winners.
 Sooners have also won the Bednarik (1), Butkus (4), Camp (4), Lombardi (3), Maxwell (2), Nagurski (2), O'Brien (3), Outland (5), Tatupu (1), Thorpe (3) and Unitas (1).

- Sooner teams have gone undefeated 14 times in program history, the latest being in 2000.
- Oklahoma's 47-game win streak from 1953-57
 is still the NCAA D-I record.
- Oklahoma has had 116 Academic All-Big 12 honorees under Stoops.
- The Sooners have gone 83-5 at home in Stoops' 15 seasons. In all, Oklahoma has won 81 percent of its home games since Gaylord Family – Oklahoma Memorial opened in 1923.
- Oklahoma has played in front of 88 consecutive home sellouts every game of Stoops' tenure.
- Including the six Sooners picked in the 2013 NFL Draft, OU has had 363 players picked alltime in the draft.
- Oklahoma has 43 first-round picks, including three No. 1 overall selections.
- In 2010, Sooners were chosen with three of the first four picks in the draft, with QB Sam Bradford at No. 1, DT Gerald McCoy at No. 3 and OT Trent Williams at No. 4.
- Bob Stoops' career average of 10.6 wins per year is tops among active FBS head coaches with at least 10 years of experience.
- Stoops is the only active head coach on the FBS level to have reached a bowl game in each of his first 14 seasons. Georgia's Mark Richt (12) comes in second.
- Of the 14 bowls, eight have been BCS bowl games and four have been for the BCS title.

GAYLORD FAMILY – OKLAHOMA MEMORIAL STADIUM

Field Name	Owen Field
Field	Natural Grass
Official Capacity	82,112
Capacity Rank (nation)	15th
Capacity Rank (Big 12)	2nd
First Year	1923
OU's Record at Stadium	366-81-15 (.808)
Record Under Stoops	83-5 (.943)
Most Consecutive Wins	39 (2005-11)
Sellout Streak	88 (1999-pres.)

SCORING MARGIN AT HOME

00	Орр.	Margin
25.0	3.5	+21.5
41.0		+15.0
42.0	20.0	+22.0
40.8		+27.1
46.0	7.8	+38.2
52.7		+33.0
52.9		+39.9
35.3		+23.1
33.2	21.2	+12.0
38.8		+27.1
50.3		+38.9
45.3		+33.6
35.9		+19.2
39.0		+26.0
44.4	4.6	+39.8
	OU 25.0 41.0 42.0 40.8 46.0 52.7 52.9 35.3 33.2 38.8 50.3 45.3 35.9 39.0	OU Opp. 25.0

15-2 AT HOME AGAINST RANKED FOES UNDER STOOPS

Prior to a 24-19 loss to No. 15 Kansas State (9/22), Oklahoma had won 14 straight games against AP ranked teams at home, a streak that began in head coach Bob Stoops' first season. OU had outscored its opponents by an average score of 43-16 entering the matchup against the Wildcats.

11/24/12 #22.0k/abama Stata W/ 51.40 (OT)
11/24/12#22 Oklahoma State W 51-48 (OT)
10/27/12#5 Notre DameL
9/22/12#15 Kansas StateL
9/11/10#17 Florida StateW
11/28/09#11 Oklahoma State W
11/22/08#2 Texas Tech W 65-21
10/18/08#16 Kansas W 45-31
9/27/08#24 TCU W 35-10
10/13/07#11 Missouri W 41-31
11/1/03#14 Oklahoma State W
10/18/03#24 Missouri W 34-13
11/23/02#24 Texas Tech W 60-15
11/2/02#13 ColoradoW
10/19/02#9 Iowa State W 49-3
9/29/01#11 Kansas State W
10/28/00#1 Nebraska W 31-14
10/23/99#13 Texas A&M W 51-6

TOP TEN CROWDS

AttnOpponent (Result)	Date
86,031Notre Dame (L, 30-13)	0/27/12
85,824Oklahoma State (W, 51-48, OT)1	1/24/12
85,709Texas A&M (W, 41-25)	11/5/11
85,646Texas Tech (W, 65-21)1	1/24/08
85,630Florida State (W, 47-17)	9/11/10
85,6060klahoma State (W, 27-0)1	1/28/09
85,547Missouri (W, 38-28)	9/24/11
85,357Miami (W, 51-13)	9/8/07
85,313Texas Tech (W, 34-24)	11/4/06
85,276Kansas State (L, 24-19)	9/22/12

GAYLORD FAMILY – OKLAHOMA MEMORIAL STADIUM

Home Dominance Under Stoops Records

- The Sooners are 83-5 on Owen Field under Stoops.
- OU is 72-5 when ranked and 11-0 when unranked at home.
- Oklahoma is 35-2 in non-conference games at home under Stoops and 48-3 in Big 12 games.
- OU is 50-0 under Stoops when scoring 40 points or more at home and 38-0 at home when allowing 10 points or fewer.

Streaks

- Oklahoma has wins over top 10 teams including
 No. 1 Nebraska (2000), No. 2 Texas Tech (2008) and
 No. 9 Iowa State (2002) during that time.
- From 2005-11, Oklahoma won 39 straight home games, a stadium record.
- The streak was the fifth-longest home win streak in the modern football era. OU has been sold out at home for every game of the Stooops era, a school-record of 86 consecutive games.
- Under Stoops, OU won its first 17 home games stretching almost over his first three seasons from 1999-01.
- The Sooners also had a 19-game streak under Stoops from 2002-04.

Margin of Victory

- The Sooners have posted 11 shutouts against incoming opponents, including three against Big 12 foes.
- Oklahoma's biggest wins are a 77-0 defeat of Texas A&M (11/8/03) and a 68-0 win over UTEP (9/14/02).
- OU's average margin of victory at home has been 22 points or higher six of the past seven seasons and 11 of 14 seasons under Stoops.
- OU's five losses at home in the last 14 seasons have come by a combined 35 points, an average of 7.0 points per game.
- Only two games have gone into overtime, a 37-30 win vs. Baylor (10/22/05) and a 51-48 triumph over Oklahoma State (11/24/12).

Attendance Lately

- OU's average attendance in 2012 was 103.8% of Memorial Stadium's official capacity.
- Only Oregon (106.5), Nebraska (105.5) and Texas A&M (105.4) had higher percentages than the Sooners.
- In 2012, Oklahoma ranked No. 13 nationally in average attendance at 85,243.

Record-Setting Attendance

- Oklahoma has drawn 6,708,703 fans for Bob Stoops' 88 home games (started in 1999) and all have been sold out.
- The current string of sellouts is the longest in school history, eclipsing a mark of 69 from 1971-84.
- A school-record 86,031 fans witnessed Oklahoma's home game against Notre Dame (10/27/12), the largest crowd ever to witness a sporting event in the state of Oklahoma.
- In 2012, Oklahoma fans set a record for average season attendance at 85,243. That broke the mark of 85,161 that was set last season.
- OU has exceeded the seating capacity of 82,112 at Gaylord Family – Oklahoma Memorial Stadium in 54 straight games.
- The top 10 seasons for home attendance at Oklahoma have been during Stoops' tenure as head coach.
- Of the top 10 crowds at Gaylord Family Oklahoma Memorial Stadium, all have come in the past six years.

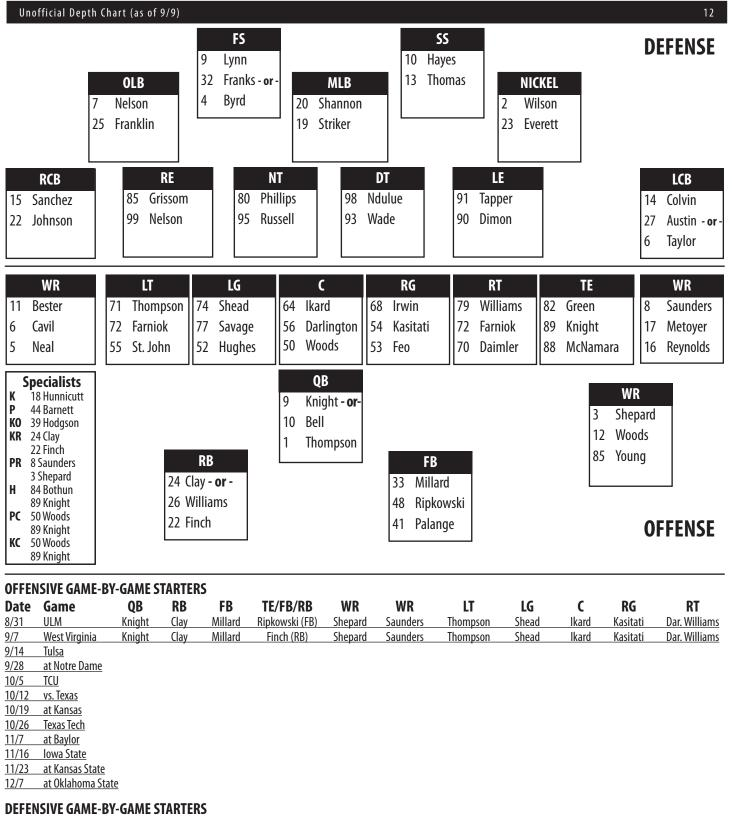
Home Winning Percentage

Since the start of the 1999 season, Bob Stoops' first season at OU, Oklahoma is second nationally in home winning percentage at .943, holding a record of 82-5 over that span.

	Team	Record	Win %
1.	Boise State	85-3	.966
2.	OKLAHOMA	83-5	.943
3.	Ohio State	88-13	.871
4.	Virginia Tech	80-13	.860
5.	TCU	70-12	.854







Date	Game	DE	DT	DT/DE	DE/OLB	MLB	OLB	LB/NB	CB	SS	FS	CB
8/31	ULM	Grissom	Phillips	Tapper (DE)	Nelson (OLB)	Shannon	Striker	Wilson (NB)	Sanchez	Hayes	Lynn	Colvin
<u>9/7</u>	West Virginia	Grissom	Phillips	Tapper (DE)	Nelson (OLB)	Shannon	Striker	Wilson (NB)	Sanchez	Hayes	Lynn	Colvin
<u>9/14</u>	Tulsa											
<u>9/28</u>	at Notre Dame											
10/5	TCU											
10/12	vs. Texas											
<u>10/19</u>	at Kansas											
10/26	Texas Tech											
<u>11/7</u>	at Baylor											
<u>11/16</u>	lowa St.											
<u>11/23</u>	<u>at Kansas St.</u>											
12/7	at Oklahoma St.											

Position-by-Position Notes



QUARTERBACKS

#9 TREVOR KNIGHT

- One of five FBS freshman QBs to win a season opener. Became the 4th freshman QB to start and win a
- season opener, doing so vs. ULM (8/31). With 103 yards vs. ULM (8/31) became the 1st OU
- QB to rush for 100+ yards since Jason White had 103 vs. Kansas (10/13/01).
- Also threw 3 TD passes vs. ULM (8/31), tying Sam Bradford (North Texas, 9/1/07) for the most by an OU freshman in a career debut.
- Has seven rushes of 10+ yards this season.
- No. 5 QB in the country out of Reagan HS (San Antonio, Texas) by Rivals.com.
- Threw for 2,092 yards with 27 TDs and three INTs as a prep senior, rushing for 943 yards and 15 TDs.
- Ran for 1,050 and 22 TDs to go along with 1,629 passing yards and 11 TDs.
- Fraternal twin brother, Connor, is a TE and long snapper for the Sooners.

#10 BLAKE BELL

- Has played in 22 career games, completing 13 for 26 passes for 153 yards, adding 108 rushes for 403 yards and 24 TDs.
- Entered the game in the second half vs. WVU (9/7).
- Played in all 13 games last season, tying for the team lead with 11 rushing TDs.
- Rushed for four TDs vs. Texas (10/13/12).
- Had a 4-yard TD run with four seconds left in regulation to force OT in a 51-48 win vs. OSU (11/24/12).
- Father, Mark (D4 '79, Seattle) played DE for six seasons for the Seahawks and Colts. Uncle, Mike (D1 - '79) played 12 seasons as a DE for the Chiefs.
- Studied in Ireland this summer.

KENDAL THOMPSON #1

- Suffered a right foot fracture in practice on Aug. 1.
- Did not play in 2012 after redshirting in 2011.
- Son of former OU QB Charles Thompson ('87-88)
- During his junior season at Southmoore HS (Moore, Okla.), completed 166 of 259 passes for 2,793 yards and 29 TDs and rushed for 466 yards and 10 TDs.

#14 CODY THOMAS

- Four-star recruit and No. 7 QB (Rivals.com). Threw for 4,154 yards and 51 TDs as a senior at
- Heritage HS (Frisco, Texas).

RUNNING BACKS

ψj **#26 DAMIEN WILLIAMS**

- Had 21 rushes for 95 yards vs. WVU (9/7).
- Had 16 rushes for 66 yards vs. ULM (8/31).
- Named All-Big 12 Second Team and Big 12 Offensive Newcomer of the Year HM in 2013.
- Has played in all 14 games (9 starts) of his career, totaling 1,107 rushing yards on 213 carries.
- Is the 69th player in OU history to rush for over 1,000 career yards.
- Was the only FBS player to have four runs of 65 yards or more in 2012.

#24 BRENNAN CLAY

- SR Had 22 rushes for a career high 170 yards vs. WVU (9/7).
- Had 8 rushes for 43 yards and a TD run vs. ULM (8/31).
- Has 224 rushes for 1,169 yards in his career.
- Led the Big 12 in kickoff return average in 2012.
- Had a game-winning 18-yard TD run in a 51-48 OT win vs. Oklahoma State (11/24/12).
- Is the 70th player in OU history to rush for over 1,000 career yards.

#22 ROY FINCH

RS-FR

RS-JR

RS-SO

FR

SR

- Had four rushes for 42 yards vs. ULM (8/31).
 - Had 372 yards on 12 KO returns (31.0 avg.), including a school-record 100-yard TD vs. Kansas (10/20/12).
- In 36 career games has 1,107 rushing yards and 353 • receiving yards.

FULLBACKS

#33 TREY MILLARD

- Had a 1-yard TD catch vs. WVU (9/7).
- Named All-Big 12 First Team by coaches and All-Big 12 Second Team as a TE by AP.
- Has 83 rushes for 451 yards and 5 TDs and 62 receptions for 611 yards and seven TDs in his career.
- Caught a career-high five passes for 119 yards, including a 73-yard reception and a 24-yard TD vs. Texas (10/13/12).
- Studied in Ireland this summer.

#48 AARON RIPKOWSKI

- Earned second career start vs. ULM (8/31).
- Earned the Derrick Shepard Award as the club's top walk-on in 2012.

WIDE RECEIVERS

#8 JALEN SAUNDERS

Q

- SR Tied a career high with two TD catches vs. ULM (8/31), leading OU with three catches for 30 yards.
- Finished third on the team with 62 receptions and 829 yards in nine games (eight starts) in 2012.
- Tied a school record with 15 catches vs. Notre Dame (10/27/12), finishing with 181 yards.
- Had a game-changing 81-yard punt return for a TD vs. Oklahoma State (11/24/12) in addition to catching 10 passes for 162 yards.
- Has played in 37 career games (19 starts), totaling 149 receptions for 2,446 yards and 20 TDs.

#3 STERLING SHEPARD

- Has played in 15 games (6 starts) with 48 receptions for 644 yards and three touchdowns in his career.
- Big 12 Offensive Freshman of the Year HM in 2012.
- Finished with the third-most receiving yards by a freshman and the fourth-most receptions by a freshman in program history.
- Wears the same jersey number as his late father, • Derrick, who lettered at WR for OU from 1983-86.

#17 TREY METOYER

- Caught a 13-yard TD vs. ULM (8/31), the second TD reception of his career.
- Has 18 receptions for 161 yards and 2 TDs in his career. SR

#11 LACOLTAN BESTER

- Played in 12 games, recording three receptions for 29 yards in 2012.
- Had 93 receptions for 1,286 yards and 19 TDs in two seasons at East Mississippi CC.

#16 JAZ REYNOLDS

- **RS-SR** Had a 12-yard catch vs. ULM (8/31), his first reception since 2011 after sitting out the 2012 campaign.
- Has played in 20 games with six starts, totaling 54 receptions, 971 yards and five TDs.
- Needs 17 yards to become the 29th player in OU history with 1,000 career receiving yards.

#5 DURRON NEAL

- Had 2 receptions for 27 yards vs. ULM (8/31).
- Played in 10 games as a true freshman last season, • grabbing five catches for 75 yards.

SOONERSPORTS.COM

#6 DANNON CAVIL SR

Q

SR

SO

SO

SO

SO

- Four-star recruit & No. 35 wide receiver (ESPN.com).
- Recorded 33 catches, 720 yards and seven TDs as a senior at James Madison HS in San Antonio.

TIGHT ENDS

#82 BRANNON GREEN

- Has played in 12 career games, catching three passes for 45 yards and a touchdown.
- First career reception was an 18-yard TD at UTEP (9/1/12)
- Joined OU from Fort Scott Community College.

#89 CONNOR KNIGHT

- Walk-on redshirted in 2012.
- Also works at long snapper.

2012 Wuerffel Trophy finalist.

Fraternal twin brother of OU QB Trevor Knight.

#88 TAYLOR MCNAMARA

Played in two games last season with one start before receiving a medical redshirt (shoulder).

OFFENSIVE LINE

2012 All-Big 12 First Team by AP and coaches.

Has started two games at center in 2013.

Graduated with a perfect 4.0 GPA in

2012 All-Big 12 Honorable Mention.

multidisciplinary studies in May.

2012 Capital One Academic All-America First Team.

Studied in Ireland over the summer as he pursues a

Started at RT in first two games of the season.

season's final three games with a knee injury.

Started at LT in first two games of the season.

Started at LG in first two games of the season. Has played in 24 career games with 20 starts.

Started at RG in first two games of the season.

Played in four games in 2012 before suffering a

Started all 13 games at right guard in 2012.

offensive line as a redshirt freshman.

with one start vs. Baylor (11/10/12).

treated for Hodgkin's lymphoma.

Has seen action in 35 career games at RG and RT.

Played in 10 games in 2012 on special teams and

Played in nine games in 2012 as a true freshman

Backup left guard and starting deep snapper played

Finished chemotherapy on 10/1/12 after being

Was told his cancer was in remission on 11/1/12.

season-ending knee injury at Texas Tech (10/6/12).

Was diagnosed and treated for arrhythmia in 2012.

Has played in 20 career games with seven starts.

Started 10 games in 2012 at RT before missing the

Has started 21 games at center and 20 games at

#64 GABE IKARD

and ESPN.

left guard.

master's degree.

#79 DARYL WILLIAMS

#71 TYRUS THOMPSON

#74 ADAM SHEAD

#54 NILA KASITATI

#68 BRONSON IRWIN

#72 DEREK FARNIOK

#56 TY DARLINGTON

#50 AUSTIN WOODS

in all 13 games in 2012.

Q

RS-SR Preseason All-American pick by Sports Illustrated

RS-JR

RS-JR

RS-JR

RS-SO

SR

RS-SO

SO

SR

13

FR

SR

RS-FR

SO

Position-by-Position Notes



DEFENSIVE LINE

#98 CHUKA NDULUE

- RS-JR Played in 13 games (10 starts) in 2012, totaling 45 tackles.
- Led the Sooners with 5.0 sacks and tied for the team lead with 6.0 TFL in 2012
- Has played in 20 career games (10 starts), totaling 48 tackles, 7.0 TFL, 6.0 sacks a FF and a FR.

#85 GENEO GRISSOM

- Has made the first two starts of his career this season.
- Has seen duty in 19 career games.
- Also saw duty at tight end in 2012.

#80 JORDAN PHILLIPS

- Has started two games at DT this season.
- Played in 11 games as a redshirt freshman last season, posting 12 tackles.
- Multi-purpose prep standout was a four-star recruit by ESPN.com out of Circle HS (Towanda, Kan.).

#91 CHARLES TAPPER

- Had a career high five tackles vs. WVU (9/7).
- Made first-career start at DE vs. ULM (8/31), totaling three tackles.
- Played in five games as a true freshman in 2012. Started playing football his junior year at City College HS (Baltimore, Md.), finishing his senior year with 100 tackles and five sacks.

#93 JORDAN WADE

- **RS-FR** Played in his first career game vs. ULM (8/31), garnering two tackles.
- Redshirted in 2012.
- No. 8-ranked DT by ESPN.com out of Stony Point HS (Round Rock, Texas).

#94 TORREA PETERSON

- Saw playing time vs. Kansas (10/20/12).
- Has played in six career games as a backup defensive tackle totaling three tackles and 1.0 TFL.

#95 QUINCY RUSSELL

- Played in first-career game vs. ULM (8/31).
- Began practicing with the team on Aug. 16.
- 2012 NJCAA First-Team All-American at Trinity Valley CC in San Antonio.

#90 MATT DIMON

- Has played in two games at DE.
- Four-start recruit out of Katy HS (Katy, Texas).

#84 MIKE ONUOHA

- Expected to miss the season's first three games with a shoulder injury.
- Played in four games as a freshman in 2012, totaling four tackles.

LINEBACKERS

COREY NELSON #7

Ŷ,

- Leads the team with 15 tackles (8 solo) and 2.0 TFL with 1.0 sack, two QBH and one PBU.
- Led the team with eight tackles, a sack and 2.0 TFL vs. ULM (8/31).
- Had seven tackles, QBH, PBU vs. West Virginia (9/7).
- Played in all 13 games (11 starts) in 2012.
- Finished second among LBs and sixth on the team with 47 tackles in 2012.
- Has played in 42 career games (24 starts), totaling 141 tackles, 16.5 TFL, 5.5 sacks, and seven PBU.

#20 FRANK SHANNON

- Had seven tackles and 1.0 TFL vs. ULM (8/31/13).
- Played in 12 games with two starts in 2012.

Totaled 47 tackles, 4.5 TFL, 2.0 sacks and a fumble recovery during his career.

#25 AARON FRANKLIN

- Played in all 13 games in 2012, racking up 21 tackles, including 1.0 sack.
- Led team with career-high six tackles vs. Florida A&M (9/8/12), adding 1.0 TFL.
- Has played in 24 games, posting 26 tackles.

#19 ERIC STRIKER

RS-JR

RS-SO

SO

RS-JR

JR

FR

S0

SR

RS-SO

- Had a career high five tackles with 1.0 TFL vs. WVU (9/7).
- Made his first-career start at OLB vs. ULM (8/31).
- Played in all 13 games last season, tallying six tackles.
- Had a career-high six tackles vs. Kansas (10/20/12). •

CORNERBACKS

#14 AARON COLVIN

- Left the game in the second half vs. WVU (9/7).
- Had four tackles and a PBU vs. ULM (8/31).
- 2012 All-Big First Team by AP and coaches.
- Started all 13 games at right CB in 2012, totaling 61 tackles, 2.5 TFL, two sacks, four INTs and 11 PBU.
- Ranked second in the Big 12 with four INTs in 2012.
- Had eight tackles, 3 PBU and an INT at WVU (11/17/12)
- Has 187 tackles, 10.5 TFL, 2.5 sacks, 21 PBU and four • INTs in his career.

#15 ZACH SANCHEZ

- Started at left CB in his first career appearance vs. ULM (8/31) and again vs. WVU (9/7).
- Redshirted in 2012.
- AP All-State First Team as a senior at Central HS in • Keller, Texas.

#22 CORTEZ JOHNSON

- **RS-JR** Played in first career game vs. WVU (9/7), totaling three tackles and a PBU.
- Did not play in 2012 after transferring from Arizona.
- Played in eight games with two starts in one season at Arizona with 16 total tackles.
- Recruited to Arizona by then-head coach Mike Stoops.

#27 DAKOTA AUSTIN

Three-star recruit out of Lancaster HS in Texas.

#6 STANVON TAYLOR

2013 Gatorade Player of the Year was ranked as the top recruit out of Óklahoma.

SAFETIES

#9 GABE LYNN

- Named Big 12 Defensive Player of the Week after posting three tackles, a 27-yard fumble return and an INT vs. WVU (9/7).
- Has played in 32 career games with 13 starts, totaling 62 tackles, 4.5 TFL, six PBU and two fumble recoveries.
- Played in every game in 2012 with 10 starts, racking up 37 tackles, 2.5 TFL and three PBU.

#2 JULIAN WILSON

- Started at nickelback vs. ULM (8/31), earning his first career INT in the third quarter.
- Played in all 13 games with two starts in 2012, • totaling 31 tackles, 2.0 TFL and five PBU.
- Had career-high six tackles at WVU (11/17/12). **RS-JR**

#10 QUENTIN HAYES

- Ranks second on the team with 10 tackles (4 solo) with 0.5 TFL and a forced fumble.
- Had a team high eight tackles with 0.5 TFL and a forced fumble vs. WVU (9/7).
- Started his first career game at SS vs. ULM (8/31).
- Saw duty in eight games as a RS freshman in 2011.

SOONERSPORTS.COM

#32 TREY FRANKS

JR

S0

SR

RS-FR

FR

FR

RS-SR

RS-JR

#4

Q

Had a fumble recovery on special teams vs. WVU (9/7).

14

SR

FR

FR

RS-JR

JR

JR

SR

SO

SR

SR

SR

RS-JR

- Made his defensive debut vs. ULM (8/31).
- Redshirted in 2012.
- Played in 25 career games (six starts) as a wide receiver and on special teams in 2010-11, totaling 51 catches for 459 yards and a TD along with 27 kick returns for 641 yards.

Played in 12 games in his career, totaling six tackles,

Played two seasons at Pierce College (Los Angeles).

Early enrollee out of Miami Central HS (Miami, Fla.).

Four-star recruit out of Central East HS (Fresno, Calif.).

SPECIALISTS

Posted 97 tackles, two INTs, three forced fumbles

and two fumble recoveries as a prep senior.

Hit three field goals, including a season high

Hit field goals of 41 and 35 yards and hit four PATs

Has converted 43 of 51 (.843) field goals and 117 of

Connected on 15 of 19 FGs and 56 of 58 PATs in 2012.

Has 12 punts for 528 yards (44.0 avg.) with seven

inside the 20 and three over 50 yards, including a

Transfer from Laney College (Oakland, Calif.)

Began collegiate career at Cal in 2011.

Averaged 41.3 yards per punt on 65 attempts.

Has 12 kickoffs for 778 yards (64.8 avg.) with 75%

Sent all seven kickoffs into the end zone for

Handles both the long snaps and kick snaps.

RETURN MEN

Totaled a team-high 20 kick returns for 507 yards in 2012.

Led the Big 12 in kickoff return average at 25.4 yards

Totaled 372 yards on just 12 kickoff returns (31.0

avg.), including a school-record 100-yard TD return vs.

Has seven punt returns for 80 vards (11.4 avg.) with

Returned four punts for 55 yards, including a 45-

Had a game-changing 81-yard punt return for a

touchdown vs. Oklahoma State (11/24/12).

touchbacks vs. ULM (8/31) in his first game as

#23 KASS EVERETT Had a sack and forced fumble vs. WVU (9/7).

#13 AHMAD THOMAS

HATARI BYRD

#18 MICHAEL HUNNICUTT

vs. ULM (8/31).

#44 JED BARNETT

#39 NICK HODGSON

#50 AUSTIN WOODS

#84 GRANT BOTHUN

#24 BRENNAN CLAY

per return.

Kansas (10/20/12).

a long of 45 yards this season.

yard long, vs. ULM (8/31).

#8 JALEN SAUNDERS

#22 ROY FINCH

Q

going for touchbacks.

the primary kickoff specialist.

Two-time Academic All-Big 12.

Will work as a holder this season.

44-yarder, vs. WVU (9/7).

120 (.975) PATs in his career.

54-yard long vs. ULM (8/31).

1.0 TFL and a forced fumble.

Played in both games this season.

Pos	Ht	Wt	Yr	Hometown (Previous School)	1	55	Josiah St. John	0L	6-6	305	Jr.	Toronto, Canada (Trinity Valley CC)
DB	6-1	166	Fr.	Fresno, Calif. (Central East HS)		56	Ty Darlington	0L	6-3	288	So.	Apopka, Fla. (Apopka HS)
QB	6-1	199	R-So.	Moore, Okla. (Southmoore HS)		59	Tony Feo	0L	6-4	292	R-Jr.F	Pago Pago, American Samoa (Fullerton College)
DB	6-2	199	R-Jr.	Oklahoma City, Okla. (Southmoore HS)		60	Brendan Northcutt	DS	6-7	220	Fr.	Frisco, Texas (Frisco HS)
WR	5-10	193	So.	Oklahoma City, Okla. (Heritage Hall HS)		64	Gabe Ikard	0L	6-3	298	R-Sr.	Oklahoma City, Okla. (Bishop McGuiness HS)
DB	6-1	198	Fr.	Fresno, Calif. (Central East HS)		65	Nick Hardaway	0L	6-4	315	Fr.	Moore, Okla. (Westmoore HS)
WR	5-11	199	So.	St. Louis, Mo. (De Smet Jesuit HS)		66	Riley Nolan	0L	6-3	283	R-Fr.	Norman, Okla. (Missouri Southern State)
WR	6-5	214	Fr.	San Antonio, Texas (James Madison HS)		67	Robert Hollis	DT	6-4	330	R-So.	Tulsa, Okla. (Edison HS)
DB	5-11	173	Fr.	Tulsa, Okla. (East Central HS)		68	Bronson Irwin	0L	6-5	314	Sr.	Mustang, Okla. (Mustang HS)
LB	6-1	226	Sr.	Dallas, Texas (Skyline HS)		70	Christian Daimler	0L	6-6	279	Fr.	Houston, Texas (Stratford HS)
WR	5-9	157	Sr.	Elk Grove, Calif. (Fresno State)		71	Tyrus Thompson	0L	6-5	320	R-Jr.	Pflugerville, Texas (Pflugerville HS)
QB	6-1	201	R-Fr.	San Antonio, Texas (Reagan HS)		72	Derek Farniok	0L	6-9	325	R-So.	Sioux Falls, S.D. (Washington HS)
DB	6-0	204	R-Sr.	Tulsa, Okla. (Jenks HS)		73	Dylan Hartsook	0L	6-5	299	R-Fr.	Midwest City, Okla. (Choctaw HS)
QB	6-6	252	R-Jr.	Wichita, Kan. (Bishop Carroll HS)		74	Adam Shead	0L	6-4	316	R-Jr.	Cedar Hill, Texas (Cedar Hill HS)
DB	6-0	193	Jr.	Lancaster, Texas (Lancaster HS)		75	Tyler Evans	0L	6-5	305	R-Sr.	Strafford, Mo. (Strafford HS)
WR	6-3	195	Sr.	Scooba, Miss. (East Mississippi CC)		77	Dionte Savage	0L	6-5	339	Jr.	Flint, Mich. (Arizona Western CC)
WR	6-1	188	R-Fr.	Inglewood, Calif. (Inglewood HS)		78	Kyle Marrs	0L	6-5	307	R-Fr.	San Antonio, Texas (Brandeis HS)
DB	6-1	215	Fr.	Miami, Fla. (Miami Central HS)		79	Daryl Williams	0L	6-6	321	R-Jr.	Lake Dallas, Texas (Lake Dallas HS)
DB	6-0	192	Sr.	Tulsa, Okla. (Owasso HS)		80	Jordan Phillips	DT	6-6	324	R-So.	Towanda, Kan. (Circle HS)
QB	6-5	209	Fr.	Colleyville, Texas (Heritage HS)		80	Jordan Smallwood	WR	6-2	202	Fr.	Jenks, Okla. (Jenks HS)
DB	5-11	176	R-Fr.	Keller, Texas (Central HS)		81	Austin Brown	WR	6-3	201	R-So.	Buffalo, S.D. (Sioux Falls)
WR	6-2	198	R-Sr.	Houston, Texas (Eisenhower HS)		81	Sam Grant	TE	6-7	258	R-Fr.	North Royalton, Ohio (St. Edward HS)
WR	6-1	185	So.	Whitehouse, Texas (Hargrave Academy)		82	Brannon Green	TE	6-2	256	Sr.	Altamont, Kan. (Fort Scott CC)
K	6-1	176	R-Jr.	Richardson, Texas (Pearce HS)		82	Ogbonnia Okoronkwo	DE	6-3	214	Fr.	Houston, Texas (Alief Taylor HS)
LB	6-0	219	So.	Seffner, Fla. (Armwood HS)		83	Cody Barrow	WR	5-10	185	So.	McKinney, Texas (Allen HS)
LB	6-1	229	R-So.	Dallas, Texas (Skyline HS)		83	Austin Bennett	WR	6-0	163	Fr.	Manvel, Texas (Manvel HS)
RB	5-11	205	Fr.	Cypress, Texas (Cypress Ranch HS)		84	Mike Onuoha	DE	6-5	235	So.	Edmond, Okla. (Santa Fe HS)
RB	5-7	167	Sr.	Niceville, Fla. (Niceville HS)		85	Geneo Grissom	DE	6-4	263	R-Jr.	Hutchinson, Kan. (Hutchinson HS)
DB	6-2	201	R-So.	New Orleans, La. (Arizona)		85	K.J. Young	WR	6-1	176	Fr.	Perris, Calif. (Citrus Hill HS)
DB	5-10	189	Sr.	Philadelphia, Pa. (Pierce College)		86	Brandon Kitchens	WR	5-11	161	R-Fr.	Jenks, Okla. (Jenks HS)
RB	5-11	201	Sr.	San Diego, Calif. (Scripps Ranch HS)		87	Zach Long	WR	5-11	173	Fr.	Norman, Okla. (Norman HS)
LB	6-1	222	R-Jr.	Marshall, Texas (Marshall HS)		87	D.J. Ward	DE	6-2	245	Fr.	Moore, Okla. (Southmoore HS)
RB	5-10	199	R-Fr.	Midlothian, III. (Bremen HS)		88	Cody Chancellor	WR	6-3	177	Fr.	Oklahoma City, Okla. (Bishop McGuinness HS)
LB	6-3	216	Fr.	Norman, Okla. (Norman North HS)		88	Taylor McNamara	TE	6-5	246	R-Fr.	San Diego, Calif. (Westview HS)
RB	5-11	211	Sr.	San Diego, Calif. (Arizona Western)		89	Ashton Bennett	WR	5-10	160	R-Fr.	Manvel, Texas (Manvel HS)
DB	5-11	151	Fr.	Lancaster, Texas (Lancaster HS)		89 89	Connor Knight	TE	6-4	226	R-Fr.	San Antonio, Texas (Reagan HS)
RB	6-1	209	R-Fr.	Jenks, Okla. (Jenks HS)		90	Matt Dimon	DE	6-2	268	Fr.	Katy, Texas (Katy HS)
WR	5-11	188	So.	Rowlett, Texas (Rowlett HS)		91 02	Charles Tapper	DE	6-4	261	So.	Baltimore, Md. (City College HS)
DE	6-1	261	R-Jr.	Fort Worth, Texas (Dunbar HS)		92 02	Matthew Romar	DT	6-3	286	Fr.	Port Arthur, Texas (Memorial HS)
DB	6-2	193	Fr.	Allen, Texas (Allen HS)		93	Jordan Wade	DT	6-4	296	R-Fr.	Round Rock, Texas (Stony Point HS)
LB	6-0	213	R-So.	Vian, Okla. (Rose State College)		94 07	Torrea Peterson	DT	6-3	295	R-Jr.	San Antonio, Texas (East Central HS)
DB	5-11	186	Sr.	Wichita Falls, Texas (Rider HS)		95 06	Quincy Russell	DT	6-4	315	Jr.	San Antonio, Texas (Trinity Valley CC)
DB	5-10	200	R-Jr.	Orange, Texas (West Orange-Stark HS)		96 07	Mitch Tate	DE	6-4	245	R-So.	
FB	6-2	253	Sr. R-Fr.	Columbia, Mo. (Rock Bridge HS)		97 98	Charles Walker Chuka Ndulue	DT DT	6-3 6-3	281 274	Fr. R-Jr.	Garland, Texas (South Garland HS) Dallas, Texas (Dallas Jesuit Prep)
DB	5-8 6-2	176 183	к-Fr. Fr.	Port Lavaca, Texas (Calhoun HS) Lawton, Okla. (MacArthur HS)		98 99	Chaz Nelson	DE	6-3 6-2	274	R-Jr. R-Sr.	Columbus, Ohio (Garden City CC)
K P	6-2 6-5	183 210				77		VE	0-2	237	n-Jí.	
DB	о-о 5-10	178	R-Fr. Jr.	Katy, Texas (Cinco Ranch HS)								
				Frisco, Texas (Frisco HS)		(OKLAHOMA COA	снім	6 ST/	FF		
K DE	6-2 6-2	193 254	Jr. R-So.	N. Richland Hills, Texas (N. Richland Hills HS) Round Rock, Texas (Stony Point HS)								
WR	0-2 5-11	254 169	к-зо. Sr.	Sacramento, Calif. (Christian Brothers HS)			ob Stoops					
WN	J-11	107	וכ.	Saciamento, cam. (Cimsuan Divenets DS)		Ν	Nike Stoops		Asso	ciate H	ead Coa	ach/Defensive Coordinator/Safeties

Numerical Roster

Kendal Thompson

Sterling Shepard

Julian Wilson

Hatari Byrd **Durron Neal**

Dannon Cavil

Stanvon Taylor

Corey Nelson

Jalen Saunders

Trevor Knight

Quentin Hayes

Lacoltan Bester

Derrick Woods Ahmad Thomas

Aaron Colvin

Cody Thomas 15 Zack Sanchez 16 Jaz Reynolds

> Trey Metoyer Michael Hunnicutt

Eric Striker

Keith Ford Roy Finch 22 22

Frank Shannon

Cortez Johnson

Kass Everett 24 Brennan Clay Aaron Franklin

David Smith

Jordan Evans

Dakota Austin

Grant Bothun **Rashod Favors**

Londell Taylor 32 Seth Carter 32

Trey Franks

Trey Millard 34 Daniel Brooks Daniel Schwarz

Jack Steed

Brandon Young

Nick Hodgson 40 P. L. Lindley 40

Julian Winters

42 Dominique Alexander

Ruben Hunter

Caleb Gastelum

Aaron Ripkowski

David Driskill

Austin Woods

54 Nila Kasitati

John-Philip Hughes

Jed Barnett

Jack Braught

FB

LB 6-2

LB

Р 6-2 227 Jr.

LB 6-2 222 Jr.

Κ

Κ

FB

DE

0L 6-4 311 Sr.

0L 6-4 281 R-So.

0L

6-2

6-2

6-3

5-10 153 R-So.

6-1

6-1

6-4

224 R-Fr.

216

204 Fr.

170

254 Jr.

244 Jr.

312

Fr.

Fr.

R-So.

41 Joe Palange

Thaddeus LaGrone

Damien Williams

Gabe Lynn

L.J. Moore

Player

1

1

2

3

4

5 6

6

7

8

9

9

10 Blake Bell

10

11

12

13 14

14

17

18

19 20

21

23

25 25

26

26

27

28 Alex Ross

29

29 30

31

33

36 38

38

39

43

44

45

46

47 Eric Hosek

48

49

50

52

15

Cleveland, Ohio (William & Mary)

Camas, Wash. (Laney College) Claremore, Okla. (Home School)

Duncan, Okla. (Duncan HS)

Dayton, Texas (Dayton HS)

Tulsa, Okla. (Edison HS)

Euless, Texas (Trinity HS)

Sherman, Texas (Sherman HS)

Oklahoma City, Okla. (Casady HS)

Rockwall, Texas (Rockwall-Heath HS)

Tulsa, Okla. (Booker T. Washington HS)

Oklahoma City, Okla. (Putnam City North HS)

16

|--|

	Diama	D		14/4	V	Harrison (Densions Calase)
# 42	Player Dominique Alexander	Pos LB	Ht 6-2	Wt 216	Yr Fr.	Hometown (Previous School) Tulsa, Okla. (Booker T. Washington HS)
27	Dominique Alexander Dakota Austin	DB	0-2 5-11	151	Fr.	Lancaster, Texas (Lancaster HS)
44	Jed Barnett	P			гı. Jr.	Camas, Wash. (Laney College)
83	Cody Barrow	WR	6-2 5-10	227 185	Ji. So.	McKinney, Texas (Allen HS)
10	Blake Bell	QB	6-6	252	R-Jr.	Wichita, Kan. (Bishop Carroll HS)
89	Ashton Bennett	WR	0-0 5-10	160	R-Fr.	Manvel, Texas (Manvel HS)
83	Austin Bennett	WR	6-0	163	Fr.	Manvel, Texas (Manvel HS)
11	Lacoltan Bester	WR	6-3	195	Sr.	Scooba, Miss. (East Mississippi CC)
29	Grant Bothun	WR	5-11	188	So.	Rowlett, Texas (Rowlett HS)
46	Jack Braught	K	6-3	170	Fr.	Duncan, Okla. (Duncan HS)
34	Daniel Brooks	DB	5-8	176	R-Fr.	Port Lavaca, Texas (Calhoun HS)
81	Austin Brown	WR	6-3	201	R-So.	, , , ,
4	Hatari Byrd	DB	6-1	198	Fr.	Fresno, Calif. (Central East HS)
32	Seth Carter	DB	5-11	186	Sr.	Wichita Falls, Texas (Rider HS)
6	Dannon Cavil	WR	6-5	214	Fr.	San Antonio, Texas (James Madison HS)
88	Cody Chancellor	WR	6-3	177	Fr.	Oklahoma City, Okla. (Bishop McGuinness HS)
24	Brennan Clay	RB	5-11	201	Sr.	San Diego, Calif. (Scripps Ranch HS)
14	Aaron Colvin	DB	6-0	192	Sr.	Tulsa, Okla. (Owasso HS)
70	Christian Daimler	OL	6-6	279	Fr.	Houston, Texas (Stratford HS)
56	Ty Darlington	OL	6-3	288	So.	Apopka, Fla. (Apopka HS)
90	Matt Dimon	DE	6-2	268	Fr.	Katy, Texas (Katy HS)
49	David Driskill	DE	6-1	244	Jr.	Oklahoma City, Okla. (Casady HS)
26	Jordan Evans	LB	6-3	216	Fr.	Norman, Okla. (Norman North HS)
75	Tyler Evans	OL	6-5	305	R-Sr.	Strafford, Mo. (Strafford HS)
23	Kass Everett	DB	5-10	189	Sr.	Philadelphia, Pa. (Pierce College)
72	Derek Farniok	0L	6-9	325	R-So.	
29	Rashod Favors	DE	6-1	261	R-Jr.	Fort Worth, Texas (Dunbar HS)
59	Tony Feo	0L	6-4	292	R-Jr.I	Pago Pago, American Samoa (Fullerton College)
22	Roy Finch	RB	5-7	167	Sr.	Niceville, Fla. (Niceville HS)
21	Keith Ford	RB	5-11	205	Fr.	Cypress, Texas (Cypress Ranch HS)
25	Aaron Franklin	LB	6-1	222	R-Jr.	Marshall, Texas (Marshall HS)
32	Trey Franks	DB	5-10	200	R-Jr.	Orange, Texas (West Orange-Stark HS)
45	Caleb Gastelum	LB	6-2	222	Jr.	Claremore, Okla. (Home School)
81	Sam Grant	TE	6-7	258	R-Fr.	North Royalton, Ohio (St. Edward HS)
82	Brannon Green	TE	6-2	256	Sr.	Altamont, Kan. (Fort Scott CC)
85	Geneo Grissom	DE	6-4	263	R-Jr.	Hutchinson, Kan. (Hutchinson HS)
65	Nick Hardaway	0L	6-4	315	Fr.	Moore, Okla. (Westmoore HS)
73	Dylan Hartsook	0L	6-5	299	R-Fr.	Midwest City, Okla. (Choctaw HS)
10	Quentin Hayes	DB	6-0	193	Jr.	Lancaster, Texas (Lancaster HS)
39	Nick Hodgson	Κ	6-2	193	Jr.	N. Richland Hills, Texas (N. Richland Hills HS)
67	Robert Hollis	DT	6-4	330	R-So.	Tulsa, Okla. (Edison HS)
47	Eric Hosek	Κ	5-10	153	R-So.	Sherman, Texas (Sherman HS)
18	Michael Hunnicutt	Κ	6-1	176	R-Jr.	Richardson, Texas (Pearce HS)
52	John-Philip Hughes	0L	6-4	281	R-So.	Tulsa, Okla. (Edison HS)
43	Ruben Hunter	LB	6-2	204	Fr.	Oklahoma City, Okla. (Putnam City North HS)
64	Gabe Ikard	0L	6-3	298	R-Sr.	Oklahoma City, Okla. (Bishop McGuiness HS)
68	Bronson Irwin	0L	6-5	314	Sr.	Mustang, Okla. (Mustang HS)
22	Cortez Johnson	DB	6-2	201	R-So.	New Orleans, La. (Arizona)
54	Nila Kasitati	0L	6-4	312	R-So.	Euless, Texas (Trinity HS)
86	Brandon Kitchens	WR	5-11	161	R-Fr.	Jenks, Okla. (Jenks HS)
89	Connor Knight	TE	6-4	226	R-Fr.	San Antonio, Texas (Reagan HS)
9	Trevor Knight	QB	6-1	201	R-Fr.	San Antonio, Texas (Reagan HS)
30	Thaddeus LaGrone	DB	6-2	193	Fr.	Allen, Texas (Allen HS)
40	P. L. Lindley	DE	6-2	254	R-So.	Round Rock, Texas (Stony Point HS)
87	Zach Long	WR	5-11	173	Fr.	Norman, Okla. (Norman HS)
9	Gabe Lynn	DB	6-0	204	R-Sr.	Tulsa, Okla. (Jenks HS)
78	Kyle Marrs	0L	6-5	307	R-Fr.	San Antonio, Texas (Brandeis HS)
88	Taylor McNamara	TE	6-5	246	R-Fr.	San Diego, Calif. (Westview HS)
17	Trey Metoyer	WR	6-1	185	So.	Whitehouse, Texas (Hargrave Academy)
33	Trey Millard	FB	6-2	253	Sr.	Columbia, Mo. (Rock Bridge HS)
1	L.J. Moore	DB	6-1	166	Fr.	Fresno, Calif. (Central East HS)
1						

	98	Chuka Ndulue	DT	6-3	274	R-Jr.	Dallas, Texas (Dallas Jesuit Prep)
	5	Durron Neal	WR	5-11	199	So.	St. Louis, Mo. (De Smet Jesuit HS)
	99	Chaz Nelson	DE	6-2	237	R-Sr.	Columbus, Ohio (Garden City CC)
	7	Corey Nelson	LB	6-1	226	Sr.	Dallas, Texas (Skyline HS)
	66	Riley Nolan	0L	6-3	283	R-Fr.	Norman, Okla. (Missouri Southern State)
	60	Brendan Northcutt	DS	6-7	220	Fr.	Frisco, Texas (Frisco HS)
	82	Ogbonnia Okoronkwo	DE	6-3	214	Fr.	Houston, Texas (Alief Taylor HS)
	84	Mike Onuoha	DE	6-5	235	So.	Edmond, Okla. (Santa Fe HS)
	41	Joe Palange	FB	6-2	235	R-Fr.	Cleveland, Ohio (William & Mary)
		5					
	94	Torrea Peterson	DT	6-3	295	R-Jr.	San Antonio, Texas (East Central HS)
	80	Jordan Phillips	DT	6-6	324	R-So.	Towanda, Kan. (Circle HS)
	16	Jaz Reynolds	WR	6-2	198	R-Sr.	Houston, Texas (Eisenhower HS)
	48	Aaron Ripkowski	FB	6-1	254	Jr.	Dayton, Texas (Dayton HS)
	92	Matthew Romar	DT	6-3	286	Fr.	Port Arthur, Texas (Memorial HS)
	28	Alex Ross	RB	6-1	209	R-Fr.	Jenks, Okla. (Jenks HS)
	95	Quincy Russell	DT	6-4	315	Jr.	San Antonio, Texas (Trinity Valley CC)
	15	Zack Sanchez	DB	5-11	176	R-Fr.	Keller, Texas (Central HS)
	8	Jalen Saunders	WR	5-9	157	Sr.	Elk Grove, Calif. (Fresno State)
	77	Dionte Savage	0L	6-5	339	Jr.	Flint, Mich. (Arizona Western CC)
	36	Daniel Schwarz	K	6-2	183	Fr.	Lawton, Okla. (MacArthur HS)
	20	Frank Shannon	LB	6-1	229	R-So.	Dallas, Texas (Skyline HS)
	25	David Smith	RB	5-10	199	R-Fr.	Midlothian, III. (Bremen HS)
	74	Adam Shead	0L	6-4	316	R-Jr.	Cedar Hill, Texas (Cedar Hill HS)
	3	Sterling Shepard	WR	5-10	193	So.	Oklahoma City, Okla. (Heritage Hall HS)
	80	Jordan Smallwood	WR	6-2	202	Fr.	Jenks, Okla. (Jenks HS)
	55	Josiah St. John	0L	6-6	305	Jr.	Toronto, Canada (Trinity Valley CC)
	38	Jack Steed	Р	6-5	210	R-Fr.	Katy, Texas (Cinco Ranch HS)
	19	Eric Striker	LB	6-0	219	So.	Seffner, Fla. (Armwood HS)
	91	Charles Tapper	DE	6-4	261	So.	Baltimore, Md. (City College HS)
	96	Mitch Tate	DE	6-4	245	R-So.	Bartlesville, Okla. (Bartlesville HS)
	31	Londell Taylor	LB	6-0	213	R-So.	Vian, Okla. (Rose State College)
	6	Stanvon Taylor	DB	5-11	173	Fr.	Tulsa, Okla. (East Central HS)
	13	Ahmad Thomas	DB	6-1	215	Fr.	Miami, Fla. (Miami Central HS)
	14	Cody Thomas	QB	6-5	209	Fr.	Colleyville, Texas (Heritage HS)
	1	Kendal Thompson	QB	6-1	199	R-So.	Moore, Okla. (Southmoore HS)
	71	Tyrus Thompson	0L	6-5	320	R-Jr.	Pflugerville, Texas (Pflugerville HS)
	93	Jordan Wade	DT	6-4	296	R-Fr.	Round Rock, Texas (Stony Point HS)
		Charles Walker				Fr.	Garland, Texas (South Garland HS)
	97 07		DT	6-3	281		
	87	D.J. Ward	DE	6-2	245	Fr.	Moore, Okla. (Southmoore HS)
	26	Damien Williams	RB	5-11	211	Sr.	San Diego, Calif. (Arizona Western)
	79	Daryl Williams	0L	6-6	321	R-Jr.	Lake Dallas, Texas (Lake Dallas HS)
	2	Julian Wilson	DB	6-2	199	R-Jr.	Oklahoma City, Okla. (Southmoore HS)
	40	Julian Winters	WR	5-11	169	Sr.	Sacramento, Calif. (Christian Brothers HS)
	50	Austin Woods	0L	6-4	311	Sr.	Rockwall, Texas (Rockwall-Heath HS)
	12	Derrick Woods	WR	6-1	188	R-Fr.	Inglewood, Calif. (Inglewood HS)
	38	Brandon Young	DB	5-10	178	Jr.	Frisco, Texas (Frisco HS)
	85	K.J. Young	WR	6-1	176	Fr.	Perris, Calif. (Citrus Hill HS)
1							

OKLAHOMA PRONUNCIATION GUIDE

Hatari Byrd	Hah-taree
Dannon Cavil	cah-VIL
Christian Damiler	DIME-ler
Matt Dimon	DIE-mon
Kass Everett	Kahss
Derek Farniok	FAR-nee-ock
Caleb Gastelum	Gas-tee-limb
Geneo Grissom	GENO
Gabe Ikard	EYE-curd
Nila Kasitati	NEE-luh kah-sih-TAH-tee

Houston, Texas (Alief Taylor HS)
Edmond, Okla. (Santa Fe HS)
Cleveland, Ohio (William & Mary)
San Antonio, Texas (East Central HS)
Towanda, Kan. (Circle HS)
Houston, Texas (Eisenhower HS)
Dayton, Texas (Dayton HS)
Port Arthur, Texas (Memorial HS)
Jenks, Okla. (Jenks HS)
San Antonio, Texas (Trinity Valley CC)
Keller, Texas (Central HS)
Elk Grove, Calif. (Fresno State)
Flint, Mich. (Arizona Western CC)
Lawton, Okla. (MacArthur HS)
Dallas, Texas (Skyline HS)
Midlothian, III. (Bremen HS)
Cedar Hill, Texas (Cedar Hill HS)
Oklahoma City, Okla. (Heritage Hall HS)
Jenks, Okla. (Jenks HS)
Toronto, Canada (Trinity Valley CC)
Katy, Texas (Cinco Ranch HS)
Seffner, Fla. (Armwood HS)
Baltimore, Md. (City College HS)
Bartlesville, Okla. (Bartlesville HS)
Vian, Okla. (Rose State College)
Tulsa, Okla. (East Central HS)
Miami, Fla. (Miami Central HS)
Colleyville, Texas (Heritage HS)
Moore, Okla. (Southmoore HS)
Pflugerville, Texas (Pflugerville HS)
Round Rock, Texas (Stony Point HS)
Garland, Texas (South Garland HS)
Moore, Okla. (Southmoore HS)
San Diego, Calif. (Arizona Western)
Lake Dallas, Texas (Lake Dallas HS)
Oklahoma City, Okla. (Southmoore HS)
cramento, Calif. (Christian Brothers HS)
Rockwall, Texas (Rockwall-Heath HS)
Inglewood, Calif. (Inglewood HS)
Frisco, Texas (Frisco HS)
Perris, Calif. (Citrus Hill HS)

muh-TWY-er
MILL-erd
CHOO-kuh en-DOO-loo-ay
der-RON
Oag-BON-ya oak-RON-quo
oh-NO-hah
Pah-lang
Torrie-ah
Shed

SOONERSPORTS.COM

Career Bests

<u>#10 QB BLAKE BELL</u>

Completions	4, Florida A&M (9/8/12)
Attempts	5, 3x, MR: ULM (8/31/13)
Passing yards	61, Florida A&M (9/8/12)
Long pass	28, Florida A&M (9/8/12)
Rushes	12, vs. Texas A&M (11/5/11)
Rushing yards	
Rushing TDs	. 4, 2x, MR: vs. Texas (10/13/12)
Long rush	

#83 WR AUSTIN BENNETT

Receptions	1, ULM (8/31/13)
Receiving yards	.11, ULM (8/31/13)
Long reception	.11, ULM (8/31/13)

#81 WR LACOLTAN BESTER

Receptions	3, West Virginia (9/7/13)
Receiving yards	46, West Virginia (9/7/13)
Long reception	32, West Virginia (9/7/13)

#24 RB BRENNAN CLAY

Rushes	24, at Iowa State (11/3/12)
Rushing yards	170, West Virginia (9/7/13)
Rushing TDs	2, Florida A&M (9/8/12)
Long rush	41, Kansas (10/20/12)
Receptions	4, 2x, MR: at Baylor (11/19/11)
Receiving yards	41, vs. Tulsa (9/3/11)
Long reception	16, vs. Tulsa (9/3/11)
Kickoff returns 3, 3x, N	NR: at West Virginia (11/17/12)
Kickoff return yards	96, vs. Texas (10/13/12)
Long kickoff return	46, at West Virginia (11/17/12)

#14 DB AARON COLVIN

Tackles	
TFL	. 2.0, 3x, MR: Oklahoma State (11/24/12)
Sacks	2.0, Oklahoma State (11/24/12)
Fumbles forced	
Fumbles recovered	d1, 2x, MR: Iowa St. (11/26/11)
PBU	3, 2x, MR: at West Virginia (11/17/12)
Interceptions	1, 4x, MR: Oklahoma State (11/24/12)

#23 DB KASS EVERETT

Tackles	2, Oklahoma State (11/24/12)
Sack	1.0, West Virginia (9/7/13)
TFL	1.0, West Virginia (9/7/13)
Fumbles forced	.1, 2x, MR: West Virginia (9/7/13)

#29 DE RASHOD FAVORS

Tackles	4, 2x, MR: Kansas (9/20/12)
TFL	. 1.0, 2x, MR: Kansas (10/20/12)
Sacks	. 1.0, 2x, MR: Kansas (10/20/12)

#22 RB ROY FINCH

Rushes	26, vs. Texas A&M (11/5/11)
Rushing yards	99, vs. Texas A&M (11/5/11)
Long rush	55, vs. Texas Tech (10/22/11)
Rush TDs	1, 6x, MR: Florida A&M (9/8/12)
Receptions	7, at Kansas State (10/29/11)
Receiving yards	. 69, at Kansas State (10/29/11)
Long reception	47, Ball State (10/1/11)
Kickoff returns	4, Texas Tech (10/22/11)
Kickoff return yards	112, Kansas (10/20/12)
Long kickoff return	100, Kansas (10/20/12)
Kickoff return TDs	1, Kansas (10/20/12)

<u>#21 RB KEITH FORD</u>

Rushes	4, ULM (8/31/13)
Rushing yards	20, ULM (8/31/13)
Long rush	7, ULM (8/31/13)

#25 LB AARON FRANKLIN

Tackles	
TFL	1.0, Florida A&M (9/8/12)
	1.0, Florida A&M (9/8/12)
QBH	1, Notre Dame (10/27/12)

#45 LB CALEB GASTELUM

#82 TE BRANNON GREEN

Receptions	1, 3x, MR: Kansas State (9/8/12)
Receiving yards	18, 2x, MR: Florida A&M (9/8/12)
Long reception	18, 2x, MR: Florida A&M (9/8/12)
Receiving TDs	1, at UTEP (9/1/12)

#85 DE GENEO GRISSOM

Tackles	3, 2x, MR: West Virginia (9/7/13)
TFL	1.0, 2x, MR: ULM (8/31/13)

#10 DB QUENTIN HAYES

Tackles	
TFL	0.5, West Virginia (9/7/13)

#39 K NICK HODGSON

#18 K MICHAEL HUNNICUTT

Field goals made	4, 2x, MR: Iowa State (11/26/11)
Long field goal	. 53, at Kansas State (10/29/11)
PATs made	

#22 DB CORTEZ JOHNSON

<u>#9 QB TREVOR KNIGHT</u>

Completions	11, ULM (8/31/13)
Attempts	
Passing yards	119, West Virginia (9/7/13)
Long pass	. 32, West Virginia (9/7/13)
Passing TDs	3, ULM (8/31/13)
Rushes	13, ULM (8/31/13)
Rushing yards	103, ULM (8/31/13)
Long rush	24, ULM (8/31/13)

#40 DE P.L. LINDLEY

Tackles......2, 2x, MR: Kansas (10/20/12)

#9 DB GABE LYNN

Tackles	7, Texas Tech (10/22/11)
TFL	2.0, at UTEP (9/1/12)
Interception	1, West Virginia (9/7/13)
PBU	2, Baylor (11/10/12)

#17 WR TREY METOYER

Receptions	4, at UTEP (9/1/12)
Receiving yards	.39, Kansas State (9/22/12)
Long reception	.27, Kansas State (9/22/12)
Receiving TDs	1, 2x, MR: ULM (8/31/13)

#33 FB TREY MILLARD

Rushes	. 5, 3x, MR: Oklahoma State (11/24/12)
Rushing yards	61, at Kansas State (10/29/11)
Long rush	61, at Kansas State (10/29/11)
Rushing TDs	
Receptions	5, vs. Texas (10/13/12)
Receiving yards	119, vs. Texas (10/13/12)
Long reception	
Receiving TDs	1, 7x, MR: West Virginia (9/7/13)
Tackles	5, at Kansas (10/15/11)

#98 DE CHUKA NDULUE

Tackles	7, at UTEP (9/1/12)
TFL	1, 5x, MR: at TCU (12/1/12)
Sacks	1, 4x, MR: at TCU (12/1/12)
QBH	2, at UTEP (9/1/12)

#13 WR DURRON NEAL

Receptions	. 2, 3x, MR: ULM (8/31/13)
Receiving yards	38, Texas Tech (10/6/12)
Long reception	25, Texas Tech (10/6/12)

#7 LB COREY NELSON

Tackles	9, 2x, MR: Notre Dame (10/27/12)
TFL	
Sacks	
PBU	1, 6x, MR: vs. Texas (10/13/12)
QBH	

#84 DE MIKE ONUOHA

Tackles	 12)

<u>#94 DT TORREA PETERSON</u>

Tackles	1, 3x, MR: vs. Texas (10/8/11)
TFL	1.0, vs. Texas (10/8/11)

#80 DT JORDAN PHILLIPS

Tackles 4, 2x, MR: at Iowa State (11/3/12)

<u>#16 WR JAZ REYNOLDS</u>

Receptions	7, at Baylor (11/19/11)
Receiving yards	141, Ball State (10/1/11)
Long reception	62, Ball State (10/1/11)
Receiving TDs	. 2, at Kansas State (10/29/11)

<u>#28 RB ALEX ROSS</u>

Rushes	1, ULM (8/31/13)
Rushing yards	8, ULM (8/31/13)
Long rush	8, ULM (8/31/13)

#15 DB ZACK SANCHEZ

#18 WR JALEN SAUNDERS

Receptions	15, Notre Dame (10/27/12)
Receiving yards	. 181, Notre Dame (10/27/12)
Long reception88	, at San Diego State (12/3/11)
Receiving TDs	2, 4x, MR: ULM (8/31/13)
Punt returns	4, ULM (8/31/13)
Punt return yards8	9, Oklahoma State (11/24/12)
	1, Oklahoma State (11/24/12)
Long punt return8	1, Oklahoma State (11/24/12)

#20 LB FRANK SHANNON

Tackles	
TFL	1.0, 3x, MR: ULM (8/31/13)
Sacks	1.0, 2x, MR: Baylor (11/10/12)

#3 WR STERLING SHEPARD

Receptions	7, Kansas State (9/22/12)
Receiving yards	108, Kansas State (9/22/12)
Long reception	52, at West Virginia (11/17/12)
Receiving TDs	1, 3x, MR: at Iowa State (11/3/12)

#41 LB ERIC STRIKER

Tackles	6, Kansas (10/20/12)
TFL	1.0, West Virginia (9/7/13)

#91 DE CHARLES TAPPER

#26 RB DAMIEN WILLIAMS

Rushes	
Rushing yards	167, vs. Texas (10/13/12)
Long rush	95, vs. Texas (10/13/12)
Rushing TDs	4, Florida A&M (9/8/12)
Receptions 6, 2x, N	AR: at West Virginia (11/17/12)
Receiving Yards	
Receiving TDs	1, TCU (12/1/12)

#2 DB JULIAN WILSON

Tackles	6, 2x, MR: at West Virginia (11/17/12)
TFL	. 1.0, 2x, MR: Oklahoma State (11/24/12)
PBU	
Interception	1, ULM (8/31/13)

GOAL-TO-GO SITUATIONS

			UVAL-IV-U	U JITUATIUN J	
Date	GA Opponent	ME-BY-GAME Offense	Defense		SUMMAR
3/31	ULM	None	None	Totals	Offense
/7	WVU	TD	End of Game	Goal-to-Go Situations	1
				Scores	1
				Total Points	6
				Touchdowns	1
				Field Goals	0
				Fumbles	0
				Interceptions	0
				Missed Field Goals	0
				Lost on Downs	0
				End of Half/Game	0
				Ran Out Clock	0
				End of Half/Game	0



Scoring Summaries

Oklahoma

Qtr.	Opp.	Time	Scoring Play	Conversion	Play-Yards	тор	Score
2	ULM	11:15	Jalen Saunders 12 yd pass from Trevor Knight	Hunnicutt kick	14-78	4:06	7-0
2	ULM	5:34	Michael Hunnicutt 41 yd field goal		13-53	3:00	10-0
2	ULM	0:39	Michael Hunnicutt 33 yd field goal		11-56	4:12	13-0
3	ULM	10:42	Brennan Clay 8 yd run	Hunnicutt kick	5-47	1:39	20-0
3	ULM	3:07	Jalen Saunders 18 yd pass from Trevor Knight	Hunnicutt kick	1-18	0:09	27-0
3	ULM	0:38	Trey Metoyer 13 yd pass from Trevor Knight	Hunnicutt kick	3-20	1:24	34-0
1	WVU	4:22	Michael Hunnicutt 44 yd field goal		12-51	4:32	3-7
2	WVU	13:35	Trey Millard 1 yd pass from Trevor Knight	Hunnicutt kick	5-32	1:29	10-7
2	WVU	11:00	Michael Hunnicutt 21 yd field goal		13-83	3:58	13-7
4	WVU	10:16	Michael Hunnicutt 32 yd field goal		9-45	4:34	16-7

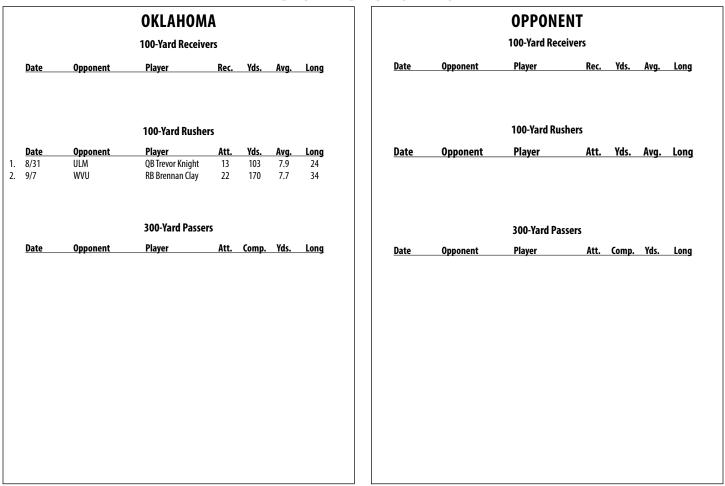
Opponent

Qtr.	Орр.	Time	Scoring Play	Conversion	Play-Yards	тор	Score
1	WVU	8:54	Dreamius Smith 75 yd run	Lambert kick	3-85	0:47	7-0





BIG YARDAGE GAMES



SPECIAL TEAMS TACKLES

Player	Total	UA/A	ULM	wvu	TLSA	UND	тси	TEX	KAN	Π	BAY	ISU	KSU	OKST
Trey Millard	1	1/0	-	1/0										
Trey Franks	1	1/0	-	1/0										
Aaron Franklin	1	1/0	-	1/0										

TURNOVER CHART

OKLAHOMA TAKEAWAYS

OKLAHOMA GIVEAWAYS

Date 8/31 9/7 9/7 9/7	Opponent ULM WVU WVU WVU WVU	Takeaway J. Wilson - INT C. Ndulue - FUM G. Lynn - INT G. Lynn - FUM	Qtr. 3rd 2nd 3rd 3rd	Yd-Line ULM47 0U49 0U37 0U14	Result TD FUM INT Punt	7 7	Opponent ULM WVU WVU WVU WVU WVU	Giveaway C. Smith - INT D. Cook - FUM W. Clarke - FUM D. Cook - INT K. Joseph - INT	Qtr. 4th 2nd 2nd 3rd 3rd	Yd-Line ULM43 WVU18 WVU38 WVU0 WVU0	Result Downs Punt Punt INT Fumble

SPECIAL TEAMS Date Opponent Takeaway Qtr. Yd-Line Result Date Opponent Giveaway Qtr. Yd-Line Result 9/7 WVU T. Franks - FUM 1st WVU32 TD

TURNOVER SUMMARY									
Date	Opponent	Takeaways	Points Off	Giveaways	Points Off	TO Margin	Points Off Margin		
8/31	ULM	1	7	1	0	0	+7		
9/7	West Virginia	4	7	4	0	0	+7		
9/14	Tulsa								
9/28	at Notre Dame								
10/5	TCU								
10/12	vs. Texas								
10/19	at Kansas								
10/26	Texas Tech								
11/7	at Baylor								
11/16	lowa State								
11/23	at Kansas State								
12/7	at Oklahoma State								
Totals		5	14	5	0	0	+14		



BIG PLAY SUMMARY

RUSHES (10+ YARDS)

			OFFENSE	
	Date	Opponent	Oklahoma Player	Yards
1.	8/31	ULM	QB Trevor Knight	24
2.	8/31	ULM	RB Brennan Clay	13
3.	8/31	ULM	RB Roy Finch	11
4.	8/31	ULM	RB Roy Finch	21
5.	8/31	ULM	QB Trevor Knight	11
6.	8/31	ULM	QB Trevor Knight	17
7.	8/31	ULM	QB Trevor Knight	15
8.	8/31	ULM	QB Trevor Knight	18
9.	8/31	ULM	QB Blake Bell	15
10.	9/7	WVU	RB Brennan Clay	33
11.	9/7	WVU	QB Trevor Knight	14
12.	9/7	WVU	RB Damien Williams	16
13.	9/7	WVU	QB Trevor Knight	14
14.	9/7	WVU	RB Damien Williams	11
15.	9/7	WVU	RB Damien Williams	12
16.	9/7	WVU	RB Brennan Clay	34
17.	9/7	WVU	RB Brennan Clay	26
18.	9/7	WVU	RB Brennan Clay	32
19.	9/7	WVU	QB Blake Bell	10
20.	9/7	WVU	RB Brennan Clay	14
21.	9/7	WVU	RB Damien Williams	17
22.	9/7	WVU	QB Blake Bell	11
23.	9/7	WVU	RB Brennan Clay	14

DEFENSE							
	Date	Opponent	Opponent Player	Yards			
1.	9/7	WVU	RB Dreamius Smith	75			
2.	9/7	WVU	RB Charles Sims	11			
3.	9/7	WVU	RB Charles Sims	10			
4.	9/7	WVU	RB Charles Sims	16			
5.	9/7	WVU	RB Wendell Smallwood	16			
6.	9/7	WVU	RB Dustin Garrison	14			

PASS PLAYS (20+ YARDS)

OFFENSE

	Date	Opponent	Oklahoma Players	Yards
1.	9/7	WVU	Lacoltan Bester from Knight	32
2.	9/7	WVU	Jalen Saunders from Knight	30

DateOpponentOpponent PlayersYards1.9/7WVURonald Carswell from Millard33

DEFENSE



INDIVIDUAL

Rushed 30 times OU: 30, Dominique Whaley at Kansas (10/15/11) Opp.: 32, Jordan Todman, Connecticut (1/1/11) **Rushed 40 times** OU: 55, Steve Owens at Oklahoma State (11/29/69) Opp.: 40, Ricky Williams, Texas (10/11/97) Rushed 50 times OU: 55, Steve Owens at Oklahoma State (11/29/69) **Opp.: Under research Rushed for 100 yards** OU: 170, Brennan Clay, West Virginia (9/7/13) Opp.: 229, Johnny Manziel vs. Texas A&M (1/4/13) Quarterback rushed for 100 yards OU: 103, Trevor Knight, ULM (8/31/13) Opp.: 229, Johnny Manziel vs. Texas A&M (1/4/13) **Rushed for 200 yards** OU: 208, DeMarco Murray vs. Utah State (9/4/10) Opp.: 229, Johnny Manziel vs. Texas A&M (1/4/13) Rushed for 250 yards OU: 291, De'Mond Parker vs. Texas (10/11/97) Opp.: 344, Tavon Austin at West Virginia (11/17/12) Two 100-yard rushers OU: 122, Chris Brown and 114, Mossis Madu vs. Missouri (12/6/08) Opp.: 151, Joseph Randle and 119, Jeremy Smith, Oklahoma St. (12/3/11) Three 100-yard rushers OU: 122, Kenyon Rasheed, 110, Ike Lewis and 107, Dewell Brewster vs. Pittsburgh (9/15/90) Opp.: Never Quarterback rushed for 100 yards OU: 103, Trevor Knight, ULM (8/31/13) Opp.: 229, Johnny Manziel vs. Texas A&M (1/4/13) Had a 70-yard run from scrimmage OU: 95, Damien Williams, vs. Texas, (10/13/12) Opp.: 75, Dreamius Smith, West Virginia (9/7/13) **Rushed for three touchdowns** OU: 4, Blake Bell, vs. Texas (10/13/12) Opp.: 4, Joseph Randle, Oklahoma State (11/24/12) **Rushed for four touchdowns** OU: 4, Blake Bell, vs. Texas (10/13/12) Opp.: 4, Joseph Randle, Oklahoma State (11/24/12) **Rushed for five touchdowns** OU: 5, DeMarco Murray vs. North Texas (9/1/07) **Opp.:** Never **Rushed for six touchdowns** OU: 6, Quentin Griffin vs. Texas (10/7/00) **Opp.:** Never Passed for 300 yards OU: 500, Landry Jones, Oklahoma State (11/24/12) Opp.: 320, Geno Smith at West Virginia (11/17/12) Passed for 400 yards OU: 500, Landry Jones, Oklahoma State (11/24/12) Opp.: 479, Robert Griffin III, Baylor (11/19/11) Passed for 500 yards OU: 500, Landry Jones, Oklahoma State (11/24/12) Opp.: Never **Attempted 40 passes** OU: 48, Landry Jones vs. Texas A&M (1/4/13) Opp.: 41, Paul Millard vs. West Virginia (9/7/13) **Attempted 50 passes** OU: 71, Landry Jones, Oklahoma State (11/24/12) Opp.: 64, Ryan Tannehill, Texas A&M (11/5/11) Attempted 60 passes OU: 71, Landry Jones, Oklahoma State (11/24/12) Opp.: 64, Ryan Tannehill, Texas A&M (11/5/11) Threw three touchdown passes OU: 3, Trevor Knight, ULM (8/31/13) Opp.: 4, Geno Smith at West Virginia (11/17/12)

Threw four touchdown passes OU: 6, Landry Jones at West Virginia (11/17/12) Opp.: 4, Geno Smith at West Virginia (11/17/12) Threw five touchdown passes OU: 6, Landry Jones at West Virginia (11/17/12) Opp.: 5, Matt Leinart, USC (1/4/05) Threw six touchdown passes

OU: 6, Landry Jones at West Virginia (11/17/12) Opp.: Under research

Non-quarterback touchdown pass OU: 17, Mark Bradley to Mark Clayton vs. Oklahoma State (11/1/03) Opp.: 5, Rex Burkhead to Kyler Reed, Nebraska (12/4/10) Caught 10 passes OU: 15, Justin Brown & 10, Jalen Saunders, Oklahoma State (11/24/12) Opp.: 11, Josh Stewart, Oklahoma State (11/24/12) Had 100 yards receiving OU: 108, Jalen Saunders at TCU (12/1/12) Opp.: 104, Ryan Swope vs. Texas A&M (1/4/13) Had 150 yards receiving OU: 162, Jalen Saunders, Oklahoma State (11/24/12) Opp.: 150, Josh Stewart, Oklahoma State (11/24/12) Had 200 yards receiving OU: 217, Ryan Broyles at Kansas (10/15/11) Opp.: 205, Stedman Bailey at West Virginia (11/17/12) Had a 70-yard pass completion OU: 76, Landry Jones to Jalen Saunders at West Virginia (11/17/12) Opp.: 75, Clint Chelf to Josh Stewart, Oklahoma State (11/24/12) Caught two touchdown passes OU: 2, Jalen Saunders, ULM (8/31/13) Opp.: 4, Stedman Bailey at West Virginia (11/17/12) Caught three touchdown passes OU: 4, Kenny Stills at West Virginia (11/17/12) Opp.: 4, Stedman Bailey at West Virginia (11/17/12) Caught four touchdown passes OU: 4, Kenny Stills at West Virginia (11/17/12) Opp.: 4, Stedman Bailey at West Virginia (11/17/12) Two 100-yard receivers OU: 162, Jalen Saunders & 146, Justin Brown & 103, Kenny Stills, OK State (11/24/12) Opp.: 176, Ernie Pierce and 145, Brandon Banks, Kansas State (10/25/08) 100-yard rusher and 100-yard receiver OU: 115 (rush), Damien Williams, 108 (rec.), Jalen Saunders at TCU (12/1/12) Opp.: 229 (rush), Johnny Manziel, 104 (rec.), Ryan Swope vs. Texas A&M (1/4/13) Returned a punt for a touchdown OU: 81, Jalen Saunders (11/24/12) Opp.: 80, Jeremy Bloom, Colorado (12/7/02) Returned a kickoff for a touchdown OU: 100, Roy Finch, Kansas (10/20/12) Opp.: 100, Fozzy Whittaker, Texas (10/8/11) Returned an interception for a touchdown OU: 46, Javon Harris vs. Texas Tech (10/6/12) Opp.: 28, Carring Byndom vs. Texas (10/13/12) Returned a fumble for a touchdown OU: 56, Jamell Fleming and 19, David King vs. Texas (10/8/11) Opp.: 1, Jarell Childs, Kansas State (9/22/12) Returned a blocked field goal for a touchdown OU: 48, Darryl Bright vs. Texas Tech (11/21/98) **Opp.: Under research** Returned a blocked punt for a touchdown OU: 0, Will Peoples vs. Texas Tech (11/23/02) Opp.: 24, Nathan Jeffery at UTEP (9/1/12) Had 10 tackles OU: 14, Tony Jefferson, Oklahoma State (11/24/12) Opp.: 11, Darwin Cook & 11, Nick Kwiatkoski, West Virginia (9/7/13) Had 15 tackles OU: 17, Quinton Carter vs. Texas Tech (11/13/10)



Blocked a punt OU: Corey Nelson vs. Texas A&M (11/6/10) Opp.: Richard Spencer at UTEP (9/1/12) **Blocked a field goal** OU: Brodney Pool vs. Oregon (9/18/04) Opp.: Horace Miller at UTEP (9/1/12) Blocked an extra point attempt OU: Adrian Taylor vs. Kansas State (10/31/09) Opp.: Chris Whaley vs. Texas (10/13/12) **Recorded a safety** OU: Team vs. Texas (10/13/12) (Tackled runner) Opp.: Team, Texas A&M (11/6/10) (Bad snap thru end zone) **Kicked three field goals** OU: 3, Michael Hunnicutt, West Virginia (9/7/13) Opp.: 3, Kyle Brindza, Notre Dame (10/27/12) Had 50-yard field goal OU: 53, Michael Hunnicutt at Kansas State (10/29/11) Opp.: 58, Aaron Jones, Baylor (11/10/12) Had a 70-yard punt OU: 75, Tress Way at TCU (12/1/12) Opp.: 73, Mike Brandtner, Iowa State (10/14/06) **Converted a two-point PAT** OU: Landry Jones to Justin Brown, Oklahoma State (11/24/12) Opp.: Ryan Tannehill to Malcome Kennedy, Texas A&M (11/5/11)

TEAM

Scored 40 points OU: 51-48, Oklahoma State (11/24/12) Opp: 41-13, Texas A&M (1/4/13) Scored 50 points OU: 51-48, Oklahoma State (11/24/12) Opp.: 55-19, USC (1/4/05) Scored 60 points OU: 63-21, vs. Texas (10/13/12) Opp.: 69-7, Nebraska (11/1/97) Scored 70 points OU: 79 vs. North Texas (9/1/07) Opp.: 73-21, Nebraska (11/2/96) Posted a shutout OU: 34-0, ULM (8/31/13) Opp.: 29-0, at Texas A&M (11/7/98) Rushed for 200 yards OU: 316, West Virginia (9/7/13) Opp.: 326, vs. Texas A&M (1/4/13) **Rushed for 300 yards** OU: 316, West Virginia (9/7/13) Opp.: 326, vs. Texas A&M (1/4/13) **Rushed for 400 yards** OU: 411 vs. Louisville (9/27/97) Opp.: 458 at West Virginia (11/17/12) **Rushed for 500 yards** OU: 518 vs. New Mexico State (9/2/89) **Opp.:** Never Rushed for 600 yards OU: 768 vs. Kansas State (10/15/88) **Opp.:** Never Rushed for 700 yards OU: 768 vs. Kansas State (10/15/88) **Opp.:** Never Rushed for less than 100 yards OU: 15, Notre Dame (10/27/12) Opp.: 38, ULM (8/31/13) **Rushed for five touchdowns** OU: 6, vs. Texas (10/13/12) Opp.: 5, Oklahoma State (11/24/12) **Rushed for six touchdowns** OU: 6, vs. Texas (10/13/12) Opp.: 8, Nebraska (11/1/97)

Opp.: 8, Nebraska (11/1/97) **Rushed for eight touchdowns** OU: 8, Florida A&M (9/8/12) Opp.: 8, Nebraska (11/1/97) Passed for 300 yards OU: 500, Oklahoma State (11/24/12) Opp.: 307, vs. Texas A&M (1/4/13) Passed for 400 yards OU: 500, Oklahoma State (11/24/12) Opp.: 485, Baylor (11/19/11) Passed for 500 yards OU: 500, Oklahoma State (11/24/12) **Opp.:** Never Passed for less than 100 yards OU: 77 at Oklahoma State (11/25/06) Opp.: 48 at UTEP (9/1/12) Passed for five touchdowns OU: 6, at West Virginia (11/17/12) Opp.: 5, USC (1/4/05) Passed for six touchdowns OU: 6, at West Virginia (11/17/12) **Opp.:** Never Gained 500 yards total offense OU: 618, Oklahoma State (11/24/12) Opp.: 633, vs. Texas A&M (1/4/13) Gained 600 yards total offense OU: 618, Oklahoma State (11/24/12) Opp.: 633, vs. Texas A&M (1/4/13) Gained 700 yards total offense OU: 829 vs. Kansas State (10/15/88) Opp.: 778, at West Virginia (11/17/12) Gained 800 yards total offense OU: 829 vs. Kansas State (10/15/88) Opp.: Never Held under 100 total yards OU: 83 vs. Navy (10/2/65) Opp.: 44 vs. Idaho State (9/12/09) Held under 200 total yards OU: 183 vs. Iowa State (10/16/10) Opp.: 166, ULM (8/31/13) Gained 30 first downs OU: 44 vs. Oklahoma State (11/24/12) Opp.: 32 at West Virginia (11/17/12)

Rushed for seven touchdowns

OU: 8, Florida A&M (9/8/12)



8.31.13 • Gaylord Family - Oklahoma Mem. Stadium (84,911) • Norman, Okla.



NORMAN, Okla. -- Trevor Knight rushed for 103 yards on 13 carries and threw three touchdown passes -- two to Jalen Saunders -- in his first start, and No. 16 Oklahoma beat ULM 34-0.

Oklahoma gave coach Bob Stoops his 150th career win, putting him seven behind Barry Switzer on the Sooners' career coaching wins list. Oklahoma is 5-0 under Stoops in August games and 14-1 in home openers

The shutout was the 14th under Stoops and the first in a season opener since doing it in a 37-0 win vs. Tulsa (8/30/02).

Knight became the first Oklahoma quarterback to rush for 100 or more yards in a game since Jason White had 117 yards rushing against Kansas on Oct. 13, 2001. A redshirt freshman, Knight was the fourth freshman quarterback to start a season for Oklahoma in modern times, joining Steve Collins (1989), Eric Moore (1995) and Sam Bradford (2007).

ULM upset then-No. 8 Arkansas on the road to open the 2012 season, but the Warhawks didn't get untracked offensively against a revamped Oklahoma defense. The Warhawks crossed midfield only twice and recorded only nine first downs and 166 yards of offense.

Score by Quarters	1	2	3	4	Score	
ULM	0	0	0	0	- 0	Record: (0-1)
Oklahoma	0	13	21	0	- 34	Record: (1-0)

Scoring Summary:

- 2nd 11:15 OU Saunders, Jalen 12 yd pass from Knight, Trevor (Hunnicutt, Mike kick), 14-78 4:06 05:34 OU - Hunnicutt, Mike 41 yd field goal, 13-53 3:00
- 00:39 OU Hunnicutt, Mike 33 yd field goal, 11-56 4:12
- 10:42 OU Clay, Brennan 8 yd run (Hunnicutt, Mike kick), 5-47 1:39 3rd 03:07 OU - Saunders, Jalen 18 yd pass from Knight, Trevor (Hunnicutt, Mike kick), 1-18 0:09 00:38 OU - Metoyer, Trey 13 yd pass from Knight, Trevor (Hunnicutt, Mike kick), 3-20 1:24

	ULM	00
FIRST DOWNS	9	25
RUSHES-YARDS (NET)	22-38	50-305
PASSING YDS (NET)	128	124
Passes Att-Comp-Int	39-20-1	33-14-1
TOTAL OFFENSE PLAYS-YARDS	61-166	83-429
Fumble Returns-Yards	0-0	0-0
Punt Returns-Yards	0-0	4-55
Kickoff Returns-Yards	0-0	0-0
Interception Returns-Yards	1-0	1-0
Punts (Number-Avg)	10-46.2	7-43.6
Fumbles-Lost	0-0	2-0
Penalties-Yards	2-21	7-78
Possession Time	27:21	32:39
Third-Down Conversions	2 of 16	7 of 17
Fourth-Down Conversions	0 of 2	0 of 0
Red-Zone Scores-Chances	0-1	5-5
Sacks Bv: Number-Yards	2-14	1-1

RUSHING: ULM-Edwards, Jyruss 3-9; Washington, M 7-7; Brown, Brayle 1-6; Davis, Cortney 3-4; Manton, Justin 1-3; Browning, K 4-3; Meadors Jr., N 2-3; McNeal, D 1-3.

OU-Knight, Trevor 13-103; Williams, Damien 16-66; Clay, Brennan 8-43; Finch, Roy 4-42; Ford, Keith 4-20; Bell, Blake 2-10; Shepard, Sterling 1-9; Ross, Alex 1-8; Millard, Trey 1-4.

PASSING: ULM-Browning, K 20-39-1-128. Oklahoma-Knight, Trevor 11-28-1-86; Bell, Blake 3-5-0-38.

RECEIVING: ULM-Ceaser, Rashon 5-39; Hamm, Je'Ron 5-38; Maye, Tavarese 3-19; Washington, M 2-7; Cook, Tony 1-11; Scioneaux, H 1-7; Jackson, Kenzee 1-4; Davis, Cortney 1-3; Edwards, Jyruss 1-0. OU-Saunders, Jalen 3-30; Neal, Durron 2-27; Millard, Trey 2-11; Finch, Roy 2-2; Metoyer, Trey 1-13; Reynolds, Jaz 1-12; Shepard, Sterling 1-11; Bennett, Austin 1-11; Bester, LaColtan 1-7.

INTERCEPTIONS: ULM-Smith, Cordero 1-0, Oklahoma-Wilson, Julian 1-0,

FUMBLES: ULM-None. Oklahoma-Millard, Trey 1-0; Knight, Trevor 1-0.

SACKS (UA-A): ULM-Blakes, Cameron 1-1; Caldwell, K 0-1. Oklahoma-Nelson, Corey 1-0.

TACKLES (UA-A): ULM-Blakes, Cameron 9-7; Smith, Cordero 4-6; Lane, Mitch 3-4; Stovall, Ray 5-1; Backus, Justin 5-1; Johnson, M 3-3; Lewis, R 3-0; Newsome, Isaiah 2-1; Caldwell, Trey 2-1; Moss, Austin 1-2; Pipkins, Lenzy 0-3; Kissinger, H 2-0; Eddie, Vincent 2-0; Gautney, Joey 1-1; Cagins, Tevyn 1-1; Jefferies, E 0-2; Johnson, G 0-2; Caldwell, K 0-1; Edmond, Malcolm 0-1; Tharp, Madison 0-1. OU-Nelson, Corey 5-3; Shannon, Frank 4-3; Colvin, Aaron 4-0; Gastelum, Caleb 3-0; Sanchez, Zack 2-1; Tapper, Charles 2-1; Lynn, Gabe 2-0; Grissom, Geneo 2-0; Phillips, Jordan 1-1; Hayes, Quentin 1-1; Wade, Jordan 1-1; Russell, Quincy 0-2; Clay, Brennan 1-0; Striker, Eric 1-0; Alexander, Dominique 0-1.

9.7.13 • Gaylord Family - Oklahoma Mem. Stadium (84,692) • Norman, Okla.

	WEST VIRGINIA	7
N	#16 OKLAHOMA	16

NORMAN, Okla. -- A pounding rushing attack, and a relentless defense gave No. 16 Oklahoma a 16-7 win over West Virginia to open Big 12 play.

Brennan Clay had a career-high 170 yards rushing to lead the Sooner ground attack that went for 316 yards. Clay finished with 22 carries and topped his previous best of 157 yards rushing against lowa State (11/3/12) and rushed for the most yardage by an OU player since DeMarco Murray had 208 yards vs. Utah State (9/4/10).

The No. 16 Sooners (2-0, 1-0 Big 12) scored the game's final 16 points after trailing 7-0 in the first quarter. Senior fullback Trey Millard caught a 1-yard touchdown and junior kicker Michael Hunnicutt tacked on three field goals.

The win was the ninth straight for the Sooners over Big 12 opponents and gave OU its 12th season starting 2-0 in the last 15 seasons under head coach Bob Stoops.

Score by Quarters	1	2	3	4	Score	
West Virginia	7	0	0	0	- 7	Record: (1-1
Oklahoma	3	10	0	3	- 16	Record: (2-0

Scoring Summary:

- 08:54 WVU Smith,Dreamius 75 yd run (Lambert,Josh kick), 3-85 0:47 1st 04:22 OU - Hunnicutt, Mike 44 yd field goal, 12-51 4:32
- 13:35 OU Millard, Trey 1 yd pass from Knight, Trevor (Hunnicutt, Mike kick), 5-32 1:29 2nd
- 00:11 OU Hunnicutt, Mike 21 yd field goal, 13-83 3:58 10:16 OU - Hunnicutt, Mike 32 yd field goal, 9-45 4:34 4th

	WVU	OU
FIRST DOWNS	19	21
RUSHES-YARDS (NET)	24-169	57-316
PASSING YDS (NET)	218	119
Passes Att-Comp-Int	41-21-1	21-10-2
TOTAL OFFENSE PLAYS-YARDS	65-387	78-435
Fumble Returns-Yards	0-0	1-27
Punt Returns-Yards	12	3-25
Kickoff Returns-Yards	3-45	1-20
Interception Returns-Yards	2-11	1-6
Punts (Number-Avg)	7-45.3	5-44.6
Fumbles-Lost	3-3	3-2
Penalties-Yards	8-66	9-53
Possession Time	25:34	34:26
Third-Down Conversions	3 of 13	5 of 17
Fourth-Down Conversions	0 of 1	0 of 0
Red-Zone Scores-Chances	0-1	3-5
Sacks By: Number-Yards	1-6	1-9

RUSHING: WVU-Smith, Dreamius 3-77; Sims, Charles 11-57; Smallwood, Wendell 5-25; Garrison, Dustin 3-16; TEAM 1-minus 3; Millard, Paul 1-minus 3. Oklahoma-Clay, Brennan 22-170; Williams, Damien 21-95; Knight, Trevor 7-42; Bell, Blake 2-21; Millard, Trey 1-6; Finch, Roy 3-0; team 1-minus 18.

PASSING: WVU-Millard, Paul 21-41-1-218. Oklahoma-Knight, Trevor 10-20-2-119; Bell, Blake 0-1-0-0.

RECEIVING: WVU-White,Kevin 7-80; Carswell,Ronald 3-44; McCartney,Ivan 3-26; Sims,Charles 2-26; Wendell Smallwood 2-24; Alford, Mario 2-11; Thompson, Jordan 1-5; Clay, Cody 1-2. Oklahoma-Saunders, Jalen 4-60; Bester, Lacoltan 3-46; Shepard, Sterling 2-12; Millard, Trey 1-1.

INTERCEPTIONS: WVU-Joseph, Karl 1-11; Cook, Darwin 1-0. Oklahoma-Lynn, Gabe 1-6.

FUMBLES: WVU-Alford, Mario 1-1; White, Kevin 1-1; Millard, Paul 1-1. Oklahoma-Knight, Trevor 1-1; Bester, LaColtan 1-1; team 1-0.

SACKS (UA-A): WVU-Golson, Brandon 2-0. Oklahoma-Everett, Kass 1-0.

TACKLES (UA-A): WVU-Cook, Darwin 9-2; Nick Kwiatkoski 6-5; Joseph, Karl 5-1; Rigg, Doug 3-3; Barber, Jared 3-2; Banks, Ishmael 4-0; Rose, Kyle 3-1; Tonkery, Wes 2-2; Golson, Brandon 3-0; Rowell, Shaq 2-1; Dillon,KJ 2-1; Anderson,Tyler 2-1; Kinsey,Eric 2-1; Bruce,Isaiah 1-2; Bell,Travis 1-2; Rumph,Ricky 0-3; Spain,Quinton 2-0; Clarke,Will 1-1; Brown,Christian 0-2; Hyman,Dontrill 1-0; Millard,Paul 0-1; Harper, Jarrod 0-1; Worley, Daryl 0-1; Gross, Marvin 0-1. Oklahoma-Hayes, Quentin 3-5; Nelson, Corey 3-4; Sanchez, Zack 4-2; Wilson, Julian 2-3; Tapper, Charles 2-3; Striker, Eric 1-4; Colvin, Aaron 3-1; Lynn, Gabe 2-1; Johnson, Cortez 1-2; Grissom, Geneo 1-2; Shannon, Frank 1-1; Franklin, Aaron 1-0; Williams, Damien 1-0; Franks, Trey 1-0; Millard, Trey 1-0; Ndulue, Chuka 1-0; Everett, Kass 1-0; Phillips, Jordan 0-1; Alexander, Dominique 0-1.



BIG 12 TELECONFERENCE

This call is available to media only each Monday., August 26-December 2. Each coach is available for approximately 10 minutes. To receive the media dial-in number, please email Joni Lehmann at joni@ big12sports.com. Here is the order of participants:

- 9:50 Mack Brown, Texas
- 10:00 Charlie Weis, Kansas
- 10:10 Bob Stoops, Oklahoma
- 10:20 Mike Gundy, Oklahoma State
- 10:30 Bill Snyder, Kansas State10:40 Dana Holgorsen, West Virginia
- 10:50 Kliff Kingsbury, Texas Tech
- 11:00 Art Briles, Baylor
- 11:10 Paul Rhoads, Iowa State
- 11:20 Gary Patterson, TCU

The call will be available live and archived on www. Big12Sports.com. A replay will also be provided for 48 hours, beginning at 4 p.m. CT on Mondays at 866-243-0021.



BIG 12 MEDIA PRESEASON POLL

1. Oklahoma State (15)	365
2. Oklahoma (8)	. 355
3. TCU (9)	347
4. Texas (8)	337
5. Baylor (2)	282
6. Kansas State (1)	240
7. Texas Tech	161
8. West Virginia	126
9. Iowa State	96
10. Kansas	56

BIG 12 NOTES

- Four Big 12 teams are ranked this week in the Top 25 polls. The Big 12 is also the only league with 70 percent of its teams ranked or receiving votes in the coaches poll.
- Big 12 teams opened the season with 69 players making their first career starts, including six quarterbacks.
- Ten players have registered 100-yard receiving performances, and six have posted 100-yard rushing games through the season's first two weeks.
- Of the 86 touchdowns scored by Big 12 teams, 14 have been scoring plays of at least 50 yards.

COVERING THE SOONERS

CREDENTIALS

Requests for credentials are accepted online at SoonerSportsMedia.com. Requests must be submitted by a sports director/editor at least eight days prior to the contest. Media must show government issued photo identification upon entering the stadium. If the name on the credential and the photo ID do not match, the credential is void.

PRACTICE

All practice sessions are closed to media and public unless otherwise posted. On days when post-practice interviews are conducted, media should gather at Gate 1 under the Asp Avenue parking garage. Members of the athletics communications staff will escort media into the practice facility at the appropriate time.

ON THE INTERNET - SOONERSPORTS.COM

- Live video of Bob Stoops' Monday media conference (Live air at 12:05 p.m.).
- Live audio and live/archived video of Sooner Sports Talk with Bob Stoops (Tuesday nights at 7 p.m. CT).
- Archived video of the Sooner Playbook show (airs Wednesday nights each week).
- Live audio and live/archived video of Coaches' Corner radio show (Thursday nights at 7 p.m. CT).
- Live second-screen experience with studio analysis, in-game stats and audio from the Sooner Radio Network.
- Live/archived video of Bob Stoops' postgame press conference.
- Highlights, archived full-game video and Bob Stoops'TV review show (airs Sunday nights each week).
- Roster, schedules, media guides, game notes, depth chart and more at Sooner Gameday Central.

DAILY MEDIA AVAILABILITY (SUBJECT TO CHANGE)

Monday - Bob Stoops participates on the Big 12's weekly teleconference at 10:10 a.m. A weekly media luncheon will begin at 11:15 a.m. at the east-side stadium club on the third floor. Select players will be available at media tables at approximately 11:15 a.m with lunch served at 11:30 a.m. Coach Stoops' comments at the podium will begin at 12:05 p.m. Defensive players are available following practice at approximately 5:40 p.m. Please wait at the SW corner of the stadium to be escorted to the Adrian Peterson Team Meeting Room for interviews.**

Tuesday - Offensive players will be available for post-practice interviews at approximately 5:40 p.m. Please wait at the SW corner of the stadium to be escorted to the Adrian Peterson Team Meeting Room for interviews.**

Wednesday - Head coach Bob Stoops will be available for a five-minute, off-camera media briefing immediately following practice at approximately 5:40 p.m. Media wishing to utilize this opportunity should advise Pete Moris on Wednesdays if they have a need to participate.

Thursday, Friday - No availability

Saturday - Postgame availability only. Members of the OU Athletics Communications staff will escort media representatives to the appropriate postgame interview areas with five minutes remaining in the game. The Oklahoma locker room, home or away, is closed to the media at all times. Coach Stoops and several Sooner players will be brought to a designated interview area; for home games that area is the Adrian Peterson Team Meeting Room.

- *Players available at the luncheon will be unavailable the remainder of the week.
- **Some players may have evening classes and will not available. Coach Stoops' radio show is Tuesday evenings and he may not be available after practice that evening.

The communications office

you to Mike Brooks. The

Blanchard, Okla., resident

possesses what is likely

the most comprehensive

statistical database on OU

football. His assistance

and tireless research on

game day and numerous

other research projects is

greatly appreciated.

extends a special thank

2013 Oklahoma Football Oklahoma Combined Team Statistics (as of Sep 09, 2013) All games

Date Aug 31, 2013 * Sep 07, 2013	Opponent ULM WEST VIRGINIA		W	Score 34-0 16-7	Att. 84911 84692
Rushing Clay, Brennan Williams, Dam. Knight, Trevor Finch, Roy Bell, Blake Ford, Keith Millard, Trey Shepard, S. Ross, Alex team Total Opponents	gp att 2 30 2 37 2 20 2 7 2 4 1 4 2 2 2 1 1 1 2 107 2 46	gain loss 231 18 162 1 167 22 48 6 36 5 20 0 10 0 9 0 8 0 0 18 691 70 230 23	net avg 213 7.1 161 4.4 145 7.2 42 6.0 31 7.8 20 5.0 10 5.0 9 9.0 8 8.0 -18 -18.0 621 5.8 207 4.5	0 17 0 24 0 21 0 21 0 15 0 7 0 0 7 0 0 8 0 0 9 0 8 0 0 8 0 17 0 17 0 17 0 17 0 17 0 24 0 24 0 21 0 21 0 24 0 21 0 21 0 25 0 24 0 21 0 21 0 21 0 21 0 21 0 21 0 21 0 21	106.5 80.5 72.5 21.0 15.5 20.0 4.5 4.5 4.6 4.6 1.5 1.6 1.6 1.6 1.6 1.6 1.6 1.6 1.6 1.6 1.6
Passing Knight, Trevor Bell, Blake Total Opponents	gp effi 2 94.6 2 103.2 2 95.5 2 82.5	2 21'-48-3 0 3-6-0 8 24-54-3	t pct 43.8 50.0 44.4 51.2	yds td 205 4 38 0 243 4 346 0	lg avg/g 32 102.5 16 19.0 32 121.5 33 173.0
Receiving Saunders, Jalen Bester, L. Shepard, S. Millard, Trey Neal, Durron Finch, Roy Metoyer, Trey Reynolds, Jaz Bennett, Austin Total Opponents	gp no. 2 7 2 4 2 3 2 2 2 2 2 1 2 1 1 1 2 24 2 41	yds avg 90 12.9 53 13.2 23 7.7 12 4.0 27 13.5 2 1.0 13 13.0 12 12.0 11 11.0 243 10.1 346 8.4	td lg 2 30 0 32 0 11 1 8 0 16 5 1 13 0 12 0 11 4 32 0 33	26.5 11.5 6.0 13.5 1.0 6.5 6.0 11.0 121.5	
Field Goals Hunnicutt, Mike			-29 30-39 -1 2-3		0-99 lg blk)-0 44 0
Scoring Hunnicutt, Mike Saunders, Jalen Clay, Brennan Millard, Trey Metoyer, Trey Total Opponents	td fg - 5-6 2 - 1 - 1 - 1 - 5 5-6 1 -	kick r 5-5 - - - 5-5 1-1	PAT rush rcv 	pass dxp	- 20 - 12 - 6
Score by Quarte Oklahoma Opponents	r <u>s 1st</u> 3 7	2nd 3rd 23 21 0 0	4th OT 3 0 0 0	Total 50 7	

Record: All games Conference Non-Conference	Overall 2-0 1-0 1-0	Hom 2-0 1-0 1-0	e Awa 0-(0-(0-(0 [°] 0-0 0 0-0
Team Statistics FIRST DOWNS Rushing Passing Penalty RUSHING YARDAG	E		OU 46 34 11 1 621	OPP 28 6 18 4 207
Rushing Attempts Average Per Rush Average Per Game TDs Rushing PASSING YARDAG	E		107 5.8 310.5 1 243	46 4.5 103.5 1 346
Comp-Att-Int Average Per Pass Average Per Catch Average Per Game TDs Passing			24-54-3 4.5 10.1 121.5 4	41-80-2 4.3 8.4 173.0 0
TOTAL OFFENSE Average Per Play Average Per Game KICK RETURNS: #- PUNT RETURNS: #-	Yards		864 5.4 432.0 1-20 7-80	553 4.4 276.5 3-45 12
INT RETURNS: #-Ya FUMBLES-LOST PENALTIES-Yards PUNTS-AVG TIME OF POSSESS 3RD-DOWN Convers 4TH-DOWN Convers	ION/Game sions		2-6 5-2 16-131 12-44.0 33:33 12/34 0/0	3-11 3-3 10-87 17-45.8 26:28 5/29 0/3
Interceptions Lynn, Gabe Wilson, Julian	no. 1 1	6 6	td 5.0 0 0.0 0	lg 6 0
Punting Barnett, Jed		yds avg 528 44.0	3	fc i20 50+ blk 9 7 3 0
Punt Returns Saunders, Jalen Total Opponents	no. 7 7 1	80 1	1.4 0 4 1.4 0 4	lg 15 15 0
Kick Returns Clay, Brennan Total Opponents	no. 1 1 3	20 20 20 20	0.0 0 2 0.0 0 2	lg 20 20 26
Clay, Brennan Saunders, Jalen Total	g rush 2 213 2 0 2 621 2 207	0 90 8 243 8	0 20	ir total avg/g 0 233 116.5 0 170 85.0 6 970 485.0 1 607 303.5
Total Offense Knight, Trevor Clay, Brennan Total Opponents	9 1 2 2 2 2 2	68 1 30 2 161 6	shpass452051302124307346	totalavg/g350175.0213106.5864432.0553276.5
Sacks Pass defe p-yds int-yds b 1.0-1 .	ense rup qbh 1 2	1	mbles yds ff	blkd kick saf
			1	

				Та	ackles		Sacks	Pass defense			Fumbles		blkd	
##	Defensive Leaders	gp	ua	а	tot	tfl/yds	no-yds	int-yds	brup	qbh	rcv-yds	ff	kick	saf
7	Nelson, Corey	2	8	7	15	2.0-5	1.0-1		1	2				
1H	Hayes, Quentin	2	4	6	10	0.5-1						1		
	Total	2	58	44	102	7-26	2-10	2-6	7	10	3-27	2		<u> </u>
	Opponents	2	95	72	167	13-66	3-20	3-11	8	2	2-0	4		

2013 Oklahoma Football Oklahoma Overall Team Statistics (as of Sep 09, 2013) All games

Team Statistics	OU	OPP
SCORING	50	7
Points Per Game	25.0	3.5
FIRST DOWNS	46	28
Rushing	34	6
Passing	11	18
Penalty	1	4
RUSHING YARDAGE	621	207
Yards gained rushing	691	230
Yards lost rushing	70	23
Rushing Attempts	107	46
Average Per Rush	5.8	4.5
Average Per Game	310.5	103.5
TDs Rushing	1	1
PASSING YARDAGE	243	346
Comp-Att-Int	24-54-3	41-80-2
Average Per Pass	4.5	4.3
Average Per Catch	10.1	8.4
	121.5	173.0
Average Per Game	4	0
TDs Passing TOTAL OFFENSE	864	553
		126
Total Plays	161	4.4
Average Per Play	5.4	
Average Per Game	432.0	276.5
KICK RETURNS: #-Yards	1-20	3-45
PUNT RETURNS: #-Yards	7-80	12
INT RETURNS: #-Yards	2-6	3-11
KICK RETURN AVERAGE	20.0	15.0
PUNT RETURN AVERAGE	11.4	-2.0
INT RETURN AVERAGE	3.0	3.7
FUMBLES-LOST	5-2	3-3
PENALTIES-Yards	16-131	10-87
Average Per Game	65.5	43.5
PUNTS-Yards	12-528	17-779
Average Per Punt	44.0	45.8
Net punt average	44.2	39.9
KICKOFFS-Yards	12-778	3-193
Average Per Kick	64.8	64.3
Net kick average	46.2	41.0
TIME OF POSSESSION/Game	33:33	26:28
3RD-DOWN Conversions	12/34	5/29
3rd-Down Pct	35%	17%
4TH-DOWN Conversions	0/0	0/3
4th-Down Pct	0%	0%
SACKS BY-Yards	2-10	3-20
MISC YARDS	0	0
TOUCHDOWNS SCORED	5	1
FIELD GOALS-ATTEMPTS	5-6	0-0
ON-SIDE KICKS	0-0	0-0
RED-ZONE SCORES	(8-10) 80%	(0-2) 0%
RED-ZONE TOUCHDOWNS	(5-10) 50%	(0-2) 0%
PAT-ATTEMPTS	(5-5) 100%	(1-1) 100%
ATTENDANCE	169603	0
Games/Avg Per Game	2/84802	0/0
Neutral Site Games		0/0
		0,0
Score by Quarters 1st 2nd 3rd 4th OT Total		
Oklahoma 3 23 21 3 0 50		
Opponents 7 0 0 0 7		

2013 Oklahoma Football Oklahoma Overall Individual Statistics (as of Sep 09, 2013) All games

Rushing	gp	att	qain	loss	net	avg	td	lq	avg	/q
Clay, Brennan	2	30	231	18	213	7.1	1	34	106	.5
Williams, Dam.	2	37	162	1	161	4.4	0	17	80	.5
Knight, Trevor	2	20	167	22	145	7.2	0	24	72	.5
Finch, Roy	2	7	48	6	42	6.0	0	21	21	.0
Bell, Blake	2	4	36	5	31	7.8	0	15	15	.5
Ford, Keith	1	4	20	0	20	5.0	0	7	20	.0
Millard, Trey	2	2	10	0	10	5.0	0	6	5	.0
Shepard, S.	2	1	9	0	9	9.0	0	9	4	.5
Ross, Alex	2	1	8	0	8	8.0	0	8	4	.0
team	1	1	0	18	-18 -	18.0		0	-18	.0
Total	2	107	691	70	621	5.8	1	34	310	.5
Opponents	2	46	230	23	207	4.5	1	75	103	.5
Passing	gp	effic	com	np-att-in	t p	ct	yds	td	lg	avg/g
Knight, Trevor	2	94.62	2 2	1-48-3	43	.8	205	4	32	102.5
Bell, Blake	2	103.20) (3-6-0	50	.0	38	0	16	19.0
Total	2	95.58	3 24	4-54-3	44	.4	243	4		121.5
Opponents	2	82.58	3 4 ⁻	1-80-2	51	.2	346	0	33	173.0
Receiving	gp	no.	yds	avg	td	lg				
Saunders, Jalen	2	7	90	12.9	2	30	45	.0		
Bester, L.	2	4	53	13.2	0	32	26			
Shepard, S.	2	3	23	7.7	0	11	11	.5		
Millard, Trey	2	3	12	4.0	1	8		.0		
Neal, Durron	2	2	27	13.5	0	16	13	.5		
Finch, Roy	2	2	2	1.0	0	5	1	.0		
Metoyer, Trey	2	1	13	13.0	1	13	6	.5		
Reynolds, Jaz	2	1	12	12.0	0	12	6	.0		
Bennett, Austin	1	1	11	11.0	0	11	11	.0		
Total	2	24	243	10.1	4	32	121			
Opponents	2	41	346	8.4	0	33	173	.0		

Punt Returns	no.	yds avg	td	lg
Saunders, Jalen	7	80 11.4	0	45
Total	7	80 11.4	0	45
Opponents	1	-2 -2.0	0	0
Interceptions	no.	yds avg	td	lg
Wilson, Julian	1	0 0.0	0	0
Lynn, Gabe	1	6 6.0	0	6
Total	2	6 3.0	0	6
Opponents	3	11 3.7	0	11
Kick Returns	no.	yds avg	td	lg
Clay, Brennan	1	20 20.0	0	20
Total	1	20 20.0	0	20
Opponents	3	45 15.0	0	26
Fumble Returns	no.	yds avg	td	lg
Lynn, Gabe	1	27 27.0	0	27
Total	1	27 27.0	0	27
	1	21 21.0	0	21
Opponents	0	0 0.0	0	0

2013 Oklahoma Football Oklahoma Overall Individual Statistics (as of Sep 09, 2013) All games

		1	1		_		i											
				PA			Ι.											
Scoring	td	fg	kick	rush	rcv	pass	dxp s	sat	<u>pts</u>	Total Offense	g	plays		-	pass			avg/g
Hunnicutt, Mike	-	5-6	5-5	-	-	-	-	-	20	Knight, Trevor 2		68			205			75.0
Saunders, Jalen	2	-	-	-	-	-	-	-	12	Clay, Brennan	2	30) 21	13	C) 21	3 1	06.5
Metoyer, Trey	1	-	-	-	-	-	-	-	6	Williams, Dam.	2	37	16	51	C) 16	1	80.5
Millard, Trey	1	-	-	-	-	-	-	-	6	Bell, Blake	2	1() 3	31	38	86	9	34.5
Clay, Brennan	1	-	-	-	-	-	-	-	6	Finch, Roy	2	7	/ /	12	C) 4	2	21.0
Total	5	5-6	5-5	-	-	-	-	-	50	Ford, Keith	1	Z	1 2	20	C) 2	20	20.0
Opponents	1	-	1-1	-	-	-	-	-	7	Millard, Trey	2	2	2 1	10	C) 1	0	5.0
							1			Shepard, S.	2	1		9	C)	9	4.5
										Ross, Alex	2	1		8	C)	8	4.0
										team	1	1	-1	18	C		8	-18.0
										Total	2	161			243			132.0
										Opponents	2	126			346			276.5
										opponente	-				0.0			
Field Goals	fg	pct.	01-19	20-29	30-39	40-49	9 50-9	9	lg blk	Punting	no.	yds	avg	lg	tb	fc i2	20 5	0+ blk
Hunnicutt, Mike	5-6	83.3	0-0	1-1	2-3	2-2	0-0)	44 0	Barnett, Jed	12	528	44.0	54	0	9	7	3 0
·										Total	12	528	44.0	54	0	9	7	3 0
FG Sequence	Oklaho	oma			Oppo	nents				Opponents	17		45.8	61	1	6	6	4 0
ULM	(41),(3				-					opponente				0.	•	•	•	
West Virginia		21),(32)	25		_					Kickoffs	no.	yds	avg	tb	ob	retn	no	t ydln
west virginia	(++),(2	.1),(32)	1,55							Hodgson, Nick	10.	778	J	9	0	TCIT	пс	t yun
Numbors in (narontho	coc) indi	cata fic		lwoc m	ada					Total	12	778		9 9	-	15.0	10 '	3 22
Numbers in (parenthe	ses) inui		eiu yoa	1 Was 11	aue.						12	110		9		15.0		

Total	12	528	44.0	54	0	9	7	3 0
Opponents	17	779	45.8	61	1	6	6	4 0
Kickoffs	no.	yds	avg	tb	ob	retn	net	ydln
Hodgson, Nick	12	778	64.8	9	0			
Total	12	778	64.8	9	0	15.0	42.3	22
Opponents	3	193	64.3	2	0	20.0	41.0	24

2013 Oklahoma Football Oklahoma Overall Individual Statistics (as of Sep 09, 2013) All games

All Purpose	g	rush	rcv	pr	kr	ir	total	avg/g
Clay, Brennan	2	213	0	0	20	0	233	116.5
Saunders, Jalen	2	0	90	80	0	0	170	85.0
Williams, Dam.	2	161	0	0	0	0	161	80.5
Knight, Trevor	2	145	0	0	0	0	145	72.5
Bester, L.	2	0	53	0	0	0	53	26.5
Finch, Roy	2	42	2	0	0	0	44	22.0
Shepard, S.	2	9	23	0	0	0	32	16.0
Bell, Blake	2	31	0	0	0	0	31	15.5
Neal, Durron	2	0	27	0	0	0	27	13.5
Millard, Trey	2	10	12	0	0	0	22	11.0
Ford, Keith	1	20	0	0	0	0	20	20.0
Metoyer, Trey	2	0	13	0	0	0	13	6.5
Reynolds, Jaz	2	0	12	0	0	0	12	6.0
Bennett, Austin	1	0	11	0	0	0	11	11.0
Ross, Alex	2	8	0	0	0	0	8	4.0
Lynn, Gabe	2	0	0	0	0	6	6	3.0
team	1	-18	0	0	0	0	-18	-18.0
Total	2	621	243	80	20	6	970	485.0
Opponents	2	207	346	-2	45	11	607	303.5

2013 Oklahoma Football Oklahoma Overall Defensive Statistics (as of Sep 09, 2013) All games

			Та	ckles		Sacks	Pass o	defens	e	Fumbles	5	blkd	
# Defensive Leaders	gp	ua	а	tot	tfl/yds	no-yds	int-yds	brup	qbh	rcv-yds	ff	kick	saf
7 Nelson, Corey	2	8	7	15	2.0-5	1.0-1		1	2				
1H Hayes, Quentin	2	4	6	10	0.5-1						1		
15 Sanchez, Zack	2	6	3	9				1					
20 Shannon, Frank	2	5	4	9	1.0-3				2				
14 Colvin, Aaron	2	7	1	8	0.5-2			1					
91 Tapper, Charles	2	4	4	8					2				
19 Striker, Eric	2	2	4	6	1.0-5				2				
85 Grissom, Geneo	2	3	2	5	1.0-1			1					
9L Lynn, Gabe	2	4	1	5			1-6	1		1-27			
2 Wilson, Julian	2	2	3	5			1-0	1					
45 Gastelum, Caleb	2	3		3									
80 Phillips, J.	2	1	2	3					1				
2J Johnson, Cortez	1	1	2	3				1					
93 Wade, Jordan	1	1	1	2									
42 Alexander, D.	2		2	2									
95 Russell, Quincy	1		2	2					1				
33 Millard, Trey	2	1		1									
23 Everett, Kass	2	1		1	1.0-9	1.0-9					1		
25 Franklin, Aaron	2	1		1									
32 Franks, Trey	2	1		1						1-0			
26 Williams, Dam.	2	1		1									
98 Ndulue, Chuka	1	1		1						1-0			
24 Clay, Brennan	2	1		1									<u>.</u>
Total	2	58	44	102	7-26	2-10	2-6	7	10	3-27	2		
Opponents	2	95	72	167	13-66	3-20	3-11	8	2	2-0	4		

2013 Oklahoma Football Oklahoma Team Game-by-Game (as of Sep 09, 2013) All games

TEAM STATISTICS

		Ru	ishing	1	Receiving			Pas	sing		Kicl	k Retu	rns	F	unt R	eturns	;	tot
Date Opponent		no.	yds td	lg no.	yds to	d Ig	cmp-at	tt-int	yds	td Ig	no.	yds	td	lg no	. yd	s td	lg	off
Aug 31 ULM		50	305 1	24 14	124 3	3 18	14-3	33-1	124	3 18	0	0	0	0	45	50	45	429
Sep 07 WEST VIRGINIA		57	316 0	34 10	119 ⁻	1 32	10-2	21-2	119	1 32	1	20	0	20 🔅	32	5 0	17	435
Oklahoma		107	621 1	34 24	243 4	4 32	24-5	54-3	243	4 32	1	20	0	20	78	0 0	45	864
		46	207 1	75 41	346 () 33	41-8	80-2	346	0 33	3	45	0	26	1 -	2 0	0	553
Games played: 2																		
Avg per rush: 5.8																		
Avg per catch: 10.1																		
Pass efficiency: 95.58																		
Kick ret avg: 20.0																		
Punt ret avg: 11.4																		
All purpose avg/game: 485.0																		
Total offense avg/gm: 432.0																		
		Тас	ckles	I	Sacks	s	Fumble		Pass	S Defense	e	Blk	d	PAT At	tempts	s		
Date Opponent	ua	а	total	tfl-yds	no-yds	S	ff fr-y	ds	int-yds	qbh	brup	kicl		kick r		rcv	saf	pts
Aug 31 ULM	29	14	43	4.0-9	1.0-1)-0	1-0		4		0	4-4	0	0	0	34
Sep 07 WEST VIRGINIA	29	30	59	3.0-17	1.0-9	9	2 3-	27	1-6	4	3	(0	1-1	0	0	0	16
Oklahoma	58	44	102	7.0-26	2.0-10)	2 3-	27	2-6	10	7	(0	5-5	0	0	0	50
	95	72	167	13.0-66	4.0-38	3	4 2	2-0	3-11	2	8	(0	1-1	0	0	0	7
				Pun	tina				I	Fiel	d Goal	ls	1		Kic	koffs		
Date Opponent	no.	yds	avg	long	blkd	tb	fc	50+	i20	md-at			d r	10. V	ds	avg	tb	ob
Aug 31 ULM	7	305	43.6	54	0	0	5	1	4	2-2		<u> </u>	0		55	65.0	7	0
Sep 07 WEST VIRGINIA	5	223	44.6	50	0	0	4	2	3	3-4			0		23	64.6	2	0
Oklahoma	12	528	44.0	54	0	0	9	3	7	5-6			0		78	64.8	9	0
	17	770	45.0	/1	0	1	,	4		0.0					00	(1)	2	0

45.8

0-0

12 778 3 193

64.3 2

2013 Oklahoma Football Oklahoma Opponent Game-by-Game (as of Sep 09, 2013) All games

OPPONENT STATISTICS

		Rı	ushing		Receiving		Pa	ssing	1	Kicl	k Retu	ms	Pu	unt Reti	urns		tot
Date Opponent		no.	yds td	lg no.	yds to	l Ig	cmp-att-int	yds	td Ig	no.	yds	td I	g no.	yds	td	Ig	off
Aug 31 ULM		22	38 0	6 20	128 0) 14	20-39-1	128	0 14	0	0	0	0 0	0	0	0	166
Sep 07 WEST VIRGINIA			169 1	75 21	218 0) 33	21-41-1	218	0 33	3	45	0 2	6 1	-2	0	0	387
Opponents		46	207 1	75 41	346 0) 33	41-80-2	346	0 33	3	45	0 2	6 1	-2	0	0	553
		107	621 1	34 24	243 4	32	24-54-3	243	4 32	1	20	0 2	0 7	80	0	45	864
Games played: 2 Avg per rush: 4.5 Avg per catch: 8.4 Pass efficiency: 82.58 Kick ret avg: 15.0 Punt ret avg: -2.0 All purpose avg/game: 303.5 Total offense avg/gm: 276.5																	
		Та	ckles		Sacks		Fumble		Defense		Blk		PAT Atte				
Date Opponent	ua	<u>a</u>	total	tfl-yds	no-yds	-	ff fr-yds	int-yds	dbh	brup			kick ru			saf	<u>pts</u>
Aug 31 ULM	43	38	81	3.0-17	2.0-14		1 0-0	1-0		5	()	0-0	0	0	0	0
Sep 07 WEST VIRGINIA	52	34	86	10.0-49	1.0-24	_	3 2-0	2-11	1	3	()	1-1	0	0	0	
Opponents	95	72	167	13.0-66	4.0-38		4 2-0	3-11	2	8)	1-1	0	0	0	7
	58	44	102	7.0-26	2.0-10)	2 3-27	2-6	10	7	(D	5-5	0	0	0	50
				Pur	iting				Fiel	d Goal	ls			Kicko	offs		
Date Opponent	no.	yds	avg	long	blkd	tb	fc 50+	i20	md-att	t lon	g blka	d no	o. yd	S	avg	tb	ob
Aug 21 LILM	10	162	16.2	61	0	1	1 2	2	0.0)	0 (ן ור	1 6	5 6	50	1	Ο

Date Opponent	no.	yds	avg	long	blkd	tb	fc	50+	i20	md-att	long blkd	no.	yds	avg	tb	ob
Aug 31 ULM	10	462	46.2	61	0	1	4	2	3	0-0	0 0	1	65	65.0	1	0
Sep 07 WEST VIRGINIA	7	317	45.3	54	0	0	2	2	3	0-0	0 0	2	128	64.0	1	0
Opponents	17	779	45.8	61	0	1	6	4	6	0-0	0 0	3	193	64.3	2	0
	12	528	44.0	54	0	0	9	3	7	5-6	44 0	12	778	64.8	9	0

2013 Oklahoma Football Oklahoma Game Superlatives (as of Sep 09, 2013) All games

INDIVIDUAL GAME HIGHS

Rushes	22	Clay, Brennan vs West Virginia (Sep 07, 2013)
Yards Rushing	170	Clay, Brennan vs West Virginia (Sep 07, 2013)
TD Rushes	1	Clay, Brennan vs ULM (Aug 31, 2013)
Long Rush	34	Clay, Brennan vs West Virginia (Sep 07, 2013)
Pass attempts	28	Knight, Trevor vs ULM (Aug 31, 2013)
Pass completions	11	Knight, Trevor vs ULM (Aug 31, 2013)
Yards Passing	119	Knight, Trevor vs West Virginia (Sep 07, 2013)
TD Passes	3	Knight, Trevor vs ULM (Aug 31, 2013)
Long Pass	32	Knight, Trevor vs West Virginia (Sep 07, 2013)
Receptions	4	Saunders, Jalen vs West Virginia (Sep 07, 2013)
Yards Receiving	60	Saunders, Jalen vs West Virginia (Sep 07, 2013)
TD Receptions	2	Saunders, Jalen vs ULM (Aug 31, 2013)
Long Reception	32	Bester, L. vs West Virginia (Sep 07, 2013)
Field Goals	3	Hunnicutt, Mike vs West Virginia (Sep 07, 2013)
Long Field Goal	44	Hunnicutt, Mike vs West Virginia (Sep 07, 2013)
Punts	7	Barnett, Jed vs ULM (Aug 31, 2013)
Punting Avg	44.6	Barnett, Jed vs West Virginia (Sep 07, 2013)
Long Punt	54	Barnett, Jed vs ULM (Aug 31, 2013)
Punts inside 20	4	Barnett, Jed vs ULM (Aug 31, 2013)
Long Punt Return	45	Saunders, Jalen vs ULM (Aug 31, 2013)
Long Kickoff Return	20	Clay, Brennan vs West Virginia (Sep 07, 2013)
Tackles	8	Nelson, Corey vs ULM (Aug 31, 2013)
	8	Hayes, Quentin vs West Virginia (Sep 07, 2013)
Sacks	1.0	Nelson, Corey vs ULM (Aug 31, 2013)
	1.0	Everett, Kass vs West Virginia (Sep 07, 2013)
Tackles For Loss	2.0	Nelson, Corey vs ULM (Aug 31, 2013)
Interceptions	1	Wilson, Julian vs ULM (Aug 31, 2013)
	1	Lynn, Gabe vs West Virginia (Sep 07, 2013)

2013 Oklahoma Football Oklahoma Game Superlatives (as of Sep 09, 2013) All games

TEAM GAME HIGHS

	1	
Rushes	57	vs West Virginia (Sep 07, 2013)
Yards Rushing	316	vs West Virginia (Sep 07, 2013)
Yards Per Rush	6.1	vs ULM (Aug 31, 2013)
TD Rushes	1	vs ULM (Aug 31, 2013)
Pass attempts	33	vs ULM (Aug 31, 2013)
Pass completions	14	vs ULM (Aug 31, 2013)
Yards Passing	124	vs ULM (Aug 31, 2013)
Yards Per Pass	5.7	vs West Virginia (Sep 07, 2013)
TD Passes	3	vs ULM (Aug 31, 2013)
Total Plays	83	vs ULM (Aug 31, 2013)
Total Offense	435	vs West Virginia (Sep 07, 2013)
Yards Per Play	5.6	vs West Virginia (Sep 07, 2013)
Points	34	vs ULM (Aug 31, 2013)
Sacks By	1	vs ULM (Aug 31, 2013)
	1	vs West Virginia (Sep 07, 2013)
First Downs	25	vs ULM (Aug 31, 2013)
Penalties	9	vs West Virginia (Sep 07, 2013)
Penalty Yards	78	vs ULM (Aug 31, 2013)
Turnovers	4	vs West Virginia (Sep 07, 2013)
Interceptions By	1	vs ULM (Aug 31, 2013)
	1	vs West Virginia (Sep 07, 2013)
Punts	7	vs ULM (Aug 31, 2013)
Punting Avg	44.6	vs West Virginia (Sep 07, 2013)
Long Punt	54	vs ULM (Aug 31, 2013)
Punts inside 20	4	vs ULM (Aug 31, 2013)
Long Punt Return	45	vs ULM (Aug 31, 2013)

2013 Oklahoma Football Oklahoma Game Superlatives (as of Sep 09, 2013) All games

OPPONENT INDIVIDUAL GAME HIGHS

Rushes	11	Sims,Charles, vs West Virginia (Sep 07, 2013)
Yards Rushing	77	Smith, Dreamius, vs West Virginia (Sep 07, 2013)
TD Rushes	1	Smith, Dreamius, vs West Virginia (Sep 07, 2013)
Long Rush	75	Smith,Dreamius, vs West Virginia (Sep 07, 2013)
Pass attempts	41	Millard,Paul, vs West Virginia (Sep 07, 2013)
Pass completions	21	Millard,Paul, vs West Virginia (Sep 07, 2013)
Yards Passing	218	Millard,Paul, vs West Virginia (Sep 07, 2013)
Long Pass	33	Millard,Paul, vs West Virginia (Sep 07, 2013)
Receptions	7	White,Kevin, vs West Virginia (Sep 07, 2013)
Yards Receiving	80	White,Kevin, vs West Virginia (Sep 07, 2013)
Long Reception	33	Carswell,Ronald, vs West Virginia (Sep 07, 2013)
Punts	10	Manton, Justin, vs ULM (Aug 31, 2013)
Punting Avg	46.2	Manton, Justin, vs ULM (Aug 31, 2013)
Long Punt	61	Manton, Justin, vs ULM (Aug 31, 2013)
Punts inside 20	3	Manton, Justin, vs ULM (Aug 31, 2013)
	3	O'Toole,Nick, vs West Virginia (Sep 07, 2013)
Long Kickoff Return	26	Alford,Mario, vs West Virginia (Sep 07, 2013)
Tackles	16	Blakes, Cameron, vs ULM (Aug 31, 2013)
Sacks	2.0	Golson,Brandon, vs West Virginia (Sep 07, 2013)
Tackles For Loss	2.0	Rose,Kyle, vs West Virginia (Sep 07, 2013)
	2.0	Golson,Brandon, vs West Virginia (Sep 07, 2013)
Interceptions	1	Smith, Cordero, vs ULM (Aug 31, 2013)
	1	Joseph,Karl, vs West Virginia (Sep 07, 2013)
	1	Cook,Darwin, vs West Virginia (Sep 07, 2013)

2013 Oklahoma Football Oklahoma Game Superlatives (as of Sep 09, 2013) All games

OPPONENT TEAM GAME HIGHS

Rushes	24	vs West Virginia (Sep 07, 2013)
Yards Rushing	169	vs West Virginia (Sep 07, 2013)
Yards Per Rush	7.0	vs West Virginia (Sep 07, 2013)
TD Rushes	1	vs West Virginia (Sep 07, 2013)
Pass attempts	41	vs West Virginia (Sep 07, 2013)
Pass completions	21	vs West Virginia (Sep 07, 2013)
Yards Passing	218	vs West Virginia (Sep 07, 2013)
Yards Per Pass	5.3	vs West Virginia (Sep 07, 2013)
Total Plays	65	vs West Virginia (Sep 07, 2013)
Total Offense	387	vs West Virginia (Sep 07, 2013)
Yards Per Play	6.0	vs West Virginia (Sep 07, 2013)
Points	7	vs West Virginia (Sep 07, 2013)
Sacks By	2	vs ULM (Aug 31, 2013)
First Downs	19	vs West Virginia (Sep 07, 2013)
Penalties	8	vs West Virginia (Sep 07, 2013)
Penalty Yards	66	vs West Virginia (Sep 07, 2013)
Turnovers	4	vs West Virginia (Sep 07, 2013)
Interceptions By	2	vs West Virginia (Sep 07, 2013)
Punts	10	vs ULM (Aug 31, 2013)
Punting Avg	46.2	vs ULM (Aug 31, 2013)
Long Punt	61	vs ULM (Aug 31, 2013)
Punts inside 20	3	vs ULM (Aug 31, 2013)
	3	vs West Virginia (Sep 07, 2013)

2013 Oklahoma Football Oklahoma Rushing/Receiving Game-by-Game (as of Sep 09, 2013) All games

RUSHING	No-Yds/TD	ULM	WVU
Clay, Brennan RB	30-213/1	8-43/1	22-170/0
Williams, Dam. RB	37-161/0	16-66/0	21-95/0
Knight, Trevor QB	20-145/0	13-103/0	7-42/0
Finch, Roy RB	7-42/0	4-42/0	3-0/0
Bell, Blake QB	4-31/0	2-10/0	2-21/0
Ford, Keith RB	4-20/0	4-20/0	DNP
Millard, Trey FB	2-10/0	1-4/0	1-6/0
Shepard, S. WR	1-9/0	1-9/0	-
Ross, Alex RB	1-8/0	1-8/0	-
team	118/0	DNP	118/0

RECEIVING	No-Yds/TD	ULM	WVU
Saunders, Jalen WR	7-90/2	3-30/2	4-60/0
Bester, L. WR	4-53/0	1-7/0	3-46/0
Neal, Durron WR	2-27/0	2-27/0	-
Shepard, S. WR	3-23/0	1-11/0	2-12/0
Metoyer, Trey WR	1-13/1	1-13/1	-
Reynolds, Jaz WR	1-12/0	1-12/0	-
Millard, Trey FB	3-12/1	2-11/0	1-1/1
Bennett, Austin WR	1-11/0	1-11/0	DNP
Finch, Roy RB	2-2/0	2-2/0	-

2013 Oklahoma Football Oklahoma Passing Game-by-Game (as of Sep 09, 2013) All games

#9 Knight, Trevor	Comp	Att	Int	Pct	Yards	TD L	ong	Sacked	Effic
ULM	11	28	1	39.3	86	3	18	1-9	93.30
West Virginia	10	20	2	50.0	119	1	32	1-6	96.48
TOTALS	21	48	3	43.8	205	4	32	2-15	94.62
#10 Bell, Blake	Comp	Att	Int	Pct	Yards	TD L	ong	Sacked	Effic
ULM	3	5	0	60.0	38	0	16	1-5	123.84
West Virginia	0	1	0	0.0	0	0	0	0-0	0.00
TOTALS	3	6	0	50.0	38	0	16	1-5	103.20

2013 Oklahoma Football Oklahoma Total Tackles Game-by-Game (as of Sep 09, 2013) All games

Total Tackles	UA-A	Total	ULM	WVU
Nelson, Corey LB	8-7	15	5-3	3-4
Hayes, Quentin DB	4-6	10	1-1	3-5
Shannon, Frank LB	5-4	9	4-3	1-1
Sanchez, Zack DB	6-3	9	2-1	4-2
Colvin, Aaron DB	7-1	8	4-0	3-1
Tapper, Charles DE	4-4	8	2-1	2-3
Striker, Eric LB	2-4	6	1-0	1-4
Wilson, Julian DB	2-3	5	-	2-3
Grissom, Geneo DE	3-2	5	2-0	1-2
Lynn, Gabe DB	4-1	5	2-0	2-1
Phillips, J. DT	1-2	3	1-1	0-1
Johnson, Cortez DB	1-2	3	DNP	1-2
Gastelum, Caleb LB	3-0	3	3-0	-
Russell, Quincy DT	0-2	2	0-2	DNP
Alexander, D. LB	0-2	2	0-1	0-1
Wade, Jordan DT	1-1	2	1-1	DNP
Everett, Kass DB	1-0	1	-	1-0
Clay, Brennan	1-0	1	1-0	-
Franklin, Aaron LB	1-0	1	-	1-0
Williams, Dam.	1-0	1	-	1-0
Franks, Trey DB	1-0	1	-	1-0
Millard, Trey	1-0	1	-	1-0
Ndulue, Chuka DE	1-0	1	DNP	1-0

2013 Oklahoma Football Oklahoma Sacks Game-by-Game (as of Sep 09, 2013) All games

SACKS	UA-A	Total	ULM	WVU	
Everett, Kass DB	1-0	1.0	-	1.0-9	
Nelson, Corey LB	1-0	1.0	1.0-1	-	

2013 Oklahoma Football Oklahoma Tackle For Loss Game-by-Game (as of Sep 09, 2013) All games

TACKLES FOR LOSS	UA-A	Total	ULM	WVU
Nelson, Corey LB	2-0	2.0	2.0-5	-
Grissom, Geneo DE	1-0	1.0	1.0-1	-
Shannon, Frank LB	1-0	1.0	1.0-3	-
Striker, Eric LB	0-2	1.0	-	1.0-5
Everett, Kass DB	1-0	1.0	-	1.0-9
Hayes, Quentin DB	0-1	0.5	-	0.5-1
Colvin, Aaron DB	0-1	0.5	-	0.5-2

2013 Oklahoma Football Oklahoma Return Stats Game-by-Game (as of Sep 09, 2013) All games

PUNT RETURNS	No-Yds	ULM	WVU
Saunders, Jalen	7-80	4-55	3-25
KICK RETURNS	No-Yds	ULM	WVU
Clay, Brennan	1-20	-	1-20
INT. RETURNS	No-Yds	ULM	WVU
INT. RETURNS Lynn, Gabe	No-Yds 1-6	ULM -	WVU 1-6
		ULM - 1-0	
Lynn, Gabe	1-6	-	
Lynn, Gabe	1-6	-	

2013 Oklahoma Football Oklahoma Games Played (as of Sep 09, 2013) All games

##	PLAYER	GP-GS	ULM	WVU
42	Alexander, D.	2/-	XXX	XXX
27	Austin, Dakota	1/-		XXX
44	Barnett, Jed	2/-	XXX	XXX
10	Bell, Blake	2/-	XXX	XXX
83	Bennett, Austin	1/-	XXX	
11	Bester, L.	2/-	XXX	XXX
8G	Bothun, Grant	1/-		XXX
24	Clay, Brennan	2/2	START	START
14	Colvin, Aaron	2/2	START	START
56	Darlington, Ty	1/-	XXX	
90	Dimon, Matt	2/-	XXX	XXX
2E	Evans, Jordan	1/-		XXX
23	Everett, Kass	2/1	START	XXX
29	Favors, Rashod	1/-		XXX
59	Feo, Tony	1/-		XXX
22	Finch, Roy	2/1	XXX	START
21	Ford, Keith	1/-	XXX	
25	Franklin, Aaron	2/-	XXX	XXX
32	Franks, Trey	2/-	XXX	XXX
45	Gastelum, Caleb	2/-	XXX	XXX
82	Green, Brannon	2/-	XXX	XXX
85	Grissom, Geneo	2/2	START	START
65	Hardaway, Nick	1/-	XXX	
1H	Hayes, Quentin	2/2	START	START
39	Hodgson, Nick	2/-	XXX	XXX
52	Hughes, JP	2/-	XXX	XXX
18	Hunnicutt, Mike	2/-	XXX	XXX
64	Ikard, Gabe	2/2	START	START
68	Irwin, Bronson	2/-	XXX	XXX
2J	Johnson, Cortez	1/-		XXX
54	Kasitati, Nila	2/2	START	START
9	Knight, Trevor	2/2	START	START
40	Lindley, P.L.	1/-	XXX	
9L	Lynn, Gabe	2/2	START	START
78	Marrs, Kyle	2/-	XXX	XXX
17	Metoyer, Trey	2/-	XXX	XXX
33	Millard, Trey	2/2	START	START
1M	Moore, LJ	1/-	XXX	
98	Ndulue, Chuka	1/-		XXX
5	Neal, Durron	2/-	XXX	XXX
99	Nelson, Chaz	2/-	XXX	XXX
7	Nelson, Corey	2/2	START	START
84	Onuoha, Mike	1/-	XXX	
94	Peterson, T.	1/-		XXX
80	Phillips, J.	2/2	START	START
16	Reynolds, Jaz	2/-	XXX	XXX
48	Ripkowski, A.	2/1	START	XXX

2013 Oklahoma Football Oklahoma Games Played (as of Sep 09, 2013) All games

##	PLAYER	GP-GS	ULM	WVU
28	Ross, Alex	2/-	XXX	XXX
95	Russell, Quincy	1/-	XXX	
15	Sanchez, Zack	2/1	XXX	START
8	Saunders, Jalen	2/2	START	START
77	Savage, Dionte	2/-	XXX	XXX
20	Shannon, Frank	2/2	START	START
74	Shead, Adam	2/2	START	START
3	Shepard, S.	2/2	START	START
19	Striker, Eric	2/2	START	START
91	Tapper, Charles	2/2	START	START
6T	Taylor, Stanvon	1/-		XXX
13	Thomas, Ahmad	2/-	XXX	XXX
71	Thompson, Tyrus	2/2	START	START
93	Wade, Jordan	1/-	XXX	
26	Williams, Dam.	2/-	XXX	XXX
79	Williams, Daryl	2/2	START	START
2	Wilson, Julian	2/2	START	START
50	Woods, Austin	2/-	XXX	XXX
12	Woods, Derrick	2/-	XXX	XXX

2013 Oklahoma Football Oklahoma By-Quarter Statistics (as of Sep 09, 2013) All games

3rd-Down Conversions

Date	Opponent		Score	Overa	all	1st Q	1st Qtr 2nd (2nd Qtr 3rd Qtr		tr	4th Qtr		Overtime	
Aug 31, 2013	ULM	W	34-0	7-17	41.2	1-5	20.0	4-6	66.7	2-3	66.7	0-3	0.0		
Sep 07, 2013	WEST VIRGINIA	W	16-7	5-17	29.4	2-6	33.3	2-5	40.0	0-3	0.0	1-3	33.3		
	Oklahoma			12-34	35.3	3-11	27.3	6-11	54.5	2-6	33.3	1-6	16.7	0-0	0.0
	Opponents			5-29	17.2	0-6	0.0	2-7	28.6	3-10	30.0	0-6	0.0	0-0	0.0
	4th-Down Conversions														
Date	Opponent		Score	Overa	all	1st Q	tr	2nd C)tr	3rd Q	tr	4th Q	tr	Overtin	ne
Aug 31, 2013	ULM	W	34-0	0-0	0.0	0-0	0.0	0-0	0.0	0-0	0.0	0-0	0.0		
Sep 07, 2013	WEST VIRGINIA	W	16-7	0-0	0.0	0-0	0.0	0-0	0.0	0-0	0.0	0-0	0.0		
·	Oklahoma			0-0	0.0	0-0	0.0	0-0	0.0	0-0	0.0	0-0	0.0	0-0	0.0
	Opponents			0-3	0.0	0-0	0.0	0-0	0.0	0-1	0.0	0-2	0.0	0-0	0.0
					Tin	ne of Pos	session	۱							
Date	Opponent		Score		Overall		1st Qtr	2	2nd Qtr		3rd Qtr		4th Qtr	Ov	ertime
Aug 31, 2013	ULM	W	34-0		32:39		6:25		10:57		7:13		8:04		
Sep 07, 2013	WEST VIRGINIA	W	16-7		34:26		9:13		8:30		6:48		9:55		
·	Oklahoma		Total		67:05		15:38		19:27		14:01		17:59		0:00
			Avg.		33:32		7:49		9:43		7:00		8:59		0:00
	Opponents		Total		52:55		14:22		10:33		15:59		12:01		0:00
			Avg.		26:27		7:11		5:16		7:59		6:00		0:00

2013 Oklahoma Football Oklahoma Red-Zone Results (as of Sep 09, 2013) All games

Oklahoma Inside Opponent Red-Zone

				Times	Times	Total		Rush	Pass	FGs	Failed to score inside RZ					
Date	Opponent		Score	In RZ	Scored	Pts	TDs	TDs	TDs	Made	FGA	Down	Int	Fumb	Half	Game
Aug 31, 2013	ULM	W	34-0	5	5	31	4	1	3	1	0	0	0	0	0	0
Sep 07, 2013	WEST VIRGINIA	W	16-7	5	3	13	1	0	1	2	1	0	1	0	0	0
	Totals			10	8	44	5	1	4	3	1	0	1	0	0	0
	8 of 10 (80.0%)		•							•						

Opponents Inside Oklahoma Red-Zone

				Times	Times	Total		Rush	Pass	FGs	Failed to score inside RZ					
Date	Opponent		Score	In RZ	Scored	Pts	TDs	TDs	TDs	Made	FGA	Down	Int	Fumb	Half	Game
Aug 31, 2013	ULM	W	34-0	1	0	0	0	0	0	0	0	1	0	0	0	0
Sep 07, 2013	WEST VIRGINIA	W	16-7	1	0	0	0	0	0	0	0	0	0	0	1	0
	Totals			2	0	0	0	0	0	0	0	1	0	0	1	0
	0 of 2 (0.0%)															

Contact Us

National Rankings

- <u>Football</u> |
- <u>2013-14</u> | <u>FBS</u>

- |
- <u>Thru Games 09/07/2013</u>
- <u>Individual</u>
 <u>Individual Game Highs</u>
- Team
 Team Game Highs
 Ranking Summary
 Misc Reports

| Select Conference | Select Region | Postseason Summaries | Select Custom Rank Summary 📀 Oklahoma

Big 12 - Conference Ranking Summary

National Rankings | Active Career Leaders | Teams |

Statistic	National Rank	Conference Rank	Value National Leader	Value Conference V Leader V	/alue
3rd Down Conversion Pct (122 ranked)	83	9	0.353 Georgia Tech	0.889 <u>Baylor</u> 0).609
3rd Down Converstion Pct Defense (123 ranked)	5	1	0.172 Florida	0.083 <u>Oklahoma</u> 0).172
4th Down Conversion Pct (84 ranked)			Auburn	1.000 <u>Baylor</u> 0).667
			Wyoming	1.000	
			Bowling Green	1.000	
			UCLA	1.000	
			East Carolina	1.000	
			Kentucky Michigan	1.000 1.000	
			Minnesota	1.000	
			Boston College	1.000	
			North Carolina St.	1.000	
			Penn St.	1.000	
			Texas St.	1.000	
			<u>Utah St.</u>	1.000	
			Vanderbilt	1.000	
			Virginia Tech	1.000	
			Western Ky.	1.000	
4th Down Conversion Pct Defense (70 ranked)			Oregon).333).333
Fewest Penalties Per Game (123 ranked)	99	7	8.00 Tennessee	1.00 Kansas St.	3.00
			Arizona St.	1.00	
Fewest Penatly Yards Per Game (123 ranked)	94	6	65.50 <u>Arizona St.</u>	5.00 <u>Kansas St.</u> 2	24.50
First Downs Defense (123 ranked)	33	3	28 Arizona St.	6 <u>Kansas</u>	15
First Downs Offense (123 ranked)	39	5	46 Houston	67 <u>Texas Tech</u>	66
Fumbles Lost (123 ranked)	76	7	2 Alabama	0 Iowa St.	0
			Wyoming	0 Kansas St.	0
			Bowling Green UCF	0 <u>Oklahoma St.</u> 0	0
			Eastern Mich.	0	
			Florida St.	0	
			Georgia Tech	Ő	
			Hawaii	0	
			Iowa St.	0	
			Kansas St.	0	
			Louisville	0	
			Marshall	0	
			<u>Miami (OH)</u> Miami (FL)	0 0	
			Michigan	0	
			Minnesota	0	
			Mississippi St.	0 0	
			Notre Dame	0	
			Oklahoma St.	0	
			Oregon St.	0	
			Oregon	0	
			Pittsburgh Rice	0 0	
			NICE	U	

			<u>San Jose St.</u> <u>UTEP</u> <u>Toledo</u> Navy	0 0 0 0
			<u>Vanderbilt</u> <u>Washington</u> Wisconsin	0 0 0
	<i>.</i>		Arizona St.	0
Fumbles Recovered (56 ranked)	6	1	3 North Carolina St.	6 <u>Texas</u> 3 <u>Oklahoma</u> 3 Baylor 3
Kickoff Return Defense (123 ranked)	5	1	15.00 LaMonroe	6.33 Oklahoma 15.00
Kickoff Returns (121 ranked) Net Punting (120 ranked)	72 6	4 2	20.00 <u>Alabama</u> 44.17 <u>Texas A&M</u>	54.50 TCU 36.29 52.00 West Virginia 45.17
Pass Sacks Allowed (122 ranked)	44	2	1.50 <u>Auburn</u>	0.00 <u>Oklahoma St.</u> 1.00
			<u>Georgia Tech</u> Indiana	0.00 0.00
			Stanford	0.00
			<u>Northern Ill.</u> Oregon	0.00 0.00
			Nebraska	0.00
Passes Had Intercepted (121 ranked)	96	9	3 <u>SMU</u> Houston	0 <u>Oklahoma St.</u> 0 0 Baylor 0
			East Carolina	$0 \overline{\text{Iowa St.}} 0$
			<u>Clemson</u> Ball St.	0 <u>Kansas</u> 0 0
			<u>Oklahoma St.</u> Troy	0 0
			Kentucky	0
			<u>Nevada</u> Idaho	0 0
			Michigan St.	0
			<u>UAB</u> Louisiana Tech	0 0
			Kent St.	0
			<u>Oregon</u> <u>Arkansas St.</u>	0 0
			<u>Baylor</u> Utah	0 0
			LSU	0
			<u>Texas St.</u> UCF	0 0
			South Carolina	0
			<u>Missouri</u> Northern Ill.	0 0
			<u>Arkansas</u> Auburn	0 0
			Arizona St.	0
			<u>UCLA</u> Arizona	0 0
			Iowa St.	0
			<u>Maryland</u> Florida St.	0 0
			Air Force Stanford	0 0
			Memphis	0
			<u>New Mexico</u> Kansas	0 0
			UTEP	0
			<u>Georgia Tech</u> Navy	0 0
Passes Intercepted (63 ranked)	35	3	2 <u>Tennessee</u> Northwestern	7 <u>Oklahoma St.</u> 4 7
Passing Offense (123 ranked)	110	9	121.5 <u>California</u>	472.5 <u>Texas Tech</u> 453.5
Passing Yards Allowed (123 ranked) Passing Yards per Completion (123 ranked)	35 96	4 10	173 <u>Alabama</u> 10.13 Navy	59 Kansas 67 35.50 Baylor 20.55
Punt Return Defense (123 ranked)	98 4	10	-2.00 <u>Air Force</u>	-5.00 <u>Oklahoma</u> -2.00
Punt Returns (113 ranked)	30	5	11.43 Kansas St.	47.00 <u>Kansas St.</u> 47.00
Red Zone Defense (73 ranked) Red Zone Offense (123 ranked)	79	7	Texas St. 0.800 Akron	0.286 <u>Iowa St.</u> 0.500 1.000 Iowa St. 1.000
Red Zone Offense (123 ranked)	19	/	Vanderbilt	1.000 Kansas St. 1.000
			<u>Auburn</u> Ball St.	1.000 <u>Oklahoma St.</u> 1.000 1.000
			Alabama	1.000
			<u>Utah St.</u>	1.000

<u>Air Force</u>	1.000	
<u>Tulane</u> Toledo	1.000 1.000	
Syracuse	1.000	
Stanford	1.000	
Texas St.	1.000	
<u>South Fla.</u> Rice	1.000 1.000	
Boston College	1.000	
Bowling Green	1.000	
BYU	1.000	
<u>California</u> UCLA	1.000 1.000	
Colorado	1.000	
Connecticut	1.000	
Eastern Mich.	1.000	
<u>Florida St.</u> Georgia Tech	1.000 1.000	
Hawaii	1.000	
Iowa St.	1.000	
Kansas St.	1.000	
<u>Kent St.</u> LSU	1.000 1.000	
Louisville	1.000	
Maryland	1.000	
Massachusetts	1.000	
<u>Michigan</u> Minnesota	1.000 1.000	
Nebraska	1.000	
Nevada	1.000	
Northern Ill.	1.000	
Northwestern Ohio St.	1.000 1.000	
Oklahoma St.	1.000	
Oregon St.	1.000	
Penn St.	1.000	05.5
103.5 <u>Southern California</u>	15.0 <u>Texas Tech</u>	85.5 210.5
310.5 <u>Navy</u> 3.5 Wisconsin	444.0 <u>Oklahoma</u> 0.0 Oklahoma	310.5 3.5
Arizona St.	0.0 <u>Oktanoma</u> 0.0	5.5
Georgia Tech	0.0	
25.0 Georgia Tech	70.0 <u>Baylor</u>	69.5
13 Arizona St.	2 Kansas	7
UTEP Stanford	2 2	
<u>Stanford</u> Georgia Tech	2	
1.00 Southern California	5.50 <u>Baylor</u>	4.00
95.58 Georgia Tech		253.38
82.6 <u>Alabama</u>	30.6 Oklahoma	82.6
3.5 Baylor	13.0 Baylor	13.0
33 <u>Florida</u>	39 Oklahoma	33
276.5 Wisconsin	504.5 Oklahoma	276.5
432.0 <u>Baylor</u>	736.5 <u>Baylor</u>	736.5
0.0 Georgia Tech	4.0 Oklahoma St.	2.0
Arizona St.	4.0 <u>Iowa St.</u>	2.0
5 <u>Tennessee</u> Tuluno	9 <u>Baylor</u> 9 Oklahoma	5
Tulane	9 <u>Oklahoma</u> Texas	5 5
	West Virginia	5
5 <u>Arizona St.</u>	0 Oklahoma St.	0
Florida St.	0 <u>Iowa St.</u>	0
Georgia Tech	0	
<u>Navy</u> UTEP	0 0	
Oregon	0	
Oklahoma St.	0	
<u>Iowa St.</u>	0 0	
<u>UCF</u> 1 Alabama	1 <u>Baylor</u>	1
Wisconsin	1 Kansas	1
Arizona	1 Oklahoma St.	1
Arkansas	1 Oklahoma	1
<u>Auburn</u> Ball St.	1 <u>Texas Tech</u> 1	1
Baylor	1	

Rushing Defense (123 ranked)	
Rushing Offense (123 ranked)	
Scoring Defense (123 ranked)	

Scoring Offense (123 ranked)
Tackles for Loss Allowed (12	23 ranked)

Team Pass Sacks (104 ranked)
Team Passing Efficiency (123 ranked)
Team Passing Efficiency Defense (123 ranked)
Team Tackles for Loss (121 ranked)
Time of Possession (123 ranked)
Total Defense (123 ranked)
Total Offense (123 ranked)
Turnover Margin (123 ranked)

Turnovers Gained (104 ranked)

Turnovers Lost (123 ranked)

Winning Percentage (1 ranked)

Boston College
Bowling Green
Fresno St.
UCLA
UCF
Clemson
Colorado
Duke
East Carolina
Florida St.
Georgia Tech
Houston
<u>Illinois</u>
Kansas
LSU
Louisville
Marshall
Maryland
<u>Miami (FL)</u>
Michigan St.
<u>Michigan</u>
<u>Minnesota</u>
<u>Ole Miss</u>
Missouri
<u>Nebraska</u>
North Carolina St.
Northern Ill.
Northwestern
Ohio St.
Oklahoma St.
Oklahoma
Oregon
Penn St.
Texas St.
Stanford
Tennessee
Texas A&M
Texas Tech
Troy
Navy
<u>Utah</u> Washington
Washington
<u>Arizona St.</u>

Big 12 - Conference Ranking Summary

Statistic	Player	National Rank	Conference Rank	Value N	ational Leader	Value Conference Leader	Value
All Purpose (250 ranked)	Brennan Clay	91	6		dell Beckham, Jr., LSU	302 Tramaine Thompson, Kansas St.	180
	Jalen Saunders	189		85			
	Damien Williams			81			
	Trevor Knight	250		73			
Completions Per Game (133 ranked)	Trevor Knight	99	8	10.50 <u>G</u>	arrett Gilbert, SMU	38.00 Baker Mayfield, Texas Tech	32.00
Field Goals Per Game (85 ranked)	Mike Hunnicutt	6	1		ichie Leone, Houston iklas Sade, North Carolina St.	3.5 <u>Mike Hunnicutt, Oklahoma</u> 3.5	2.5
Forced Fumbles (23 ranked)	Kass Everett	23	3	0.50 <mark>D</mark>	eon Broomfield, Iowa St.	2.00 Deon Broomfield, Iowa St.	2.00
	Quentin Hayes	23	3	0.50			
Fumbles Recovered (25 ranked)	Chuka Ndulue	2	2	1.00 D	eon Broomfield, Iowa St.	2.00 Deon Broomfield, Iowa St.	2.00
	Trey Franks	25	5	0.50			
	Gabe Lynn	25	5	0.50			
Interceptions (37 ranked)	Gabe Lynn	37	3	0.5 <mark>T</mark> i	ra'Mayne Bondurant, Arizona	1.5 Darwin Cook, West Virginia	1.0
	Julian Wilson	37	3	0.5 <u>C</u>	iante Evans, Nebraska	1.5 Keon Stowers, Kansas	1.0
Kickoff Returns (97 ranked)				<u>C</u>	hristion Jones, Alabama	54.5 B.J. Catalon, TCU	38.6
Pass Sacks (68 ranked)				Z	a'Darius Smith, Kentucky	2.0 Sam Holl, Baylor	1.3
				K	eenan Graham, UCLA	2.0	
					lartin Ifedi, Memphis	2.0	
					amarcus Joyner, Florida St.	2.0	
				$\underline{\mathrm{Tr}}$	rent Murphy, Stanford	2.0	
Passes Defended (35 ranked)				B	ene Benwikere, San Jose St.	3.0 Jason Verrett, TCU	2.0
				Te	errence Brooks, Florida St.	3.0 Kevin White, TCU	2.0
						Dexter McDonald, Kansas	2.0
Passing Efficiency (114 ranked)	Trevor Knight	95	10	94.6 <mark>Ja</mark>	meis Winston, Florida St.	252.2 Bryce Petty, Baylor	249.5
Passing Yards (135 ranked)	Trevor Knight	107	9	205 <mark>Ja</mark>	ared Goff, California	935 Baker Mayfield, Texas Tech	780
Passing Yards Per Game (135 ranked)	Trevor Knight	109	10	102.5 Ja	red Goff, California	467.5 Baker Mayfield, Texas Tech	390.0
Passing Yards per Completion (114 ranked	1) Trevor Knight	93	10	9.76 <mark>B</mark>	ryce Petty, Baylor	20.31 Bryce Petty, Baylor	20.31

Points Responsible For (253 ranked)	Trevor Knight	32	3	24 Derek Carr, Fresno St.	48 Baker Mayfield, Texas Tech	42
	Mike Hunnicutt	63	8	20 Brett Smith, Wyoming	48	
				Nate Sudfeld, Indiana	48	
Punt Returns (80 ranked)	Jalen Saunders	21	2	11.4 Brelan Chancellor, North Texas	34.5 Connor Embree, Kansas	23.0
Punting (81 ranked)	Jed Barnett	25	5	44.0 Cody Webster, Purdue	49.9 Nick O'Toole, West Virginia	47.5
Receiving Yards (398 ranked)	Jalen Saunders	174	17	90 Paul Richardson, Colorado	417 Tevin Reese, Baylor	227
	Lacoltan Bester	338	34	53		
Receiving Yards Per Game (397 ranked)	Jalen Saunders	191	17	45.0 Paul Richardson, Colorado	208.5 Tevin Reese, Baylor	113.5
	Lacoltan Bester	342	34	26.5		
Receptions Per Game (354 ranked)	Jalen Saunders	179	16	3.5 Darius Joseph, SMU	11.5 Eric Ward, Texas Tech	8.0
	Lacoltan Bester	354	30	2.0		
Rushing Yards (300 ranked)	Brennan Clay	29	2	213 Kasey Carrier, New Mexico	345 Lache Seastrunk, Baylor	261
	Damien Williams	52	4	161		
	Trevor Knight	67	5	145		
Rushing Yards Per Game (300 ranked)	Brennan Clay	34	2	106.5 Kasey Carrier, New Mexico	172.5 Lache Seastrunk, Baylor	130.5
	Damien Williams	60	5	80.5		
	Trevor Knight	77	7	72.5		
Scoring (148 ranked)	Mike Hunnicutt	61	5	10.0 Christion Jones, Alabama	18.0 Lache Seastrunk, Baylor	15.0
	Jalen Saunders	148	12	6.0 Nick O'Leary, Florida St.	18.0	
				Keenan Reynolds, Navy	18.0	
				Charles Ross, Rice	18.0	
Solo Tackles (83 ranked)				Sam E. Richardson, Iowa St.	10.0 Sam E. Richardson, Iowa St.	10.0
Tackles For Loss (81 ranked)				Daniel Cobb, Louisiana Tech	3.5 Shawn Oakman, Baylor	2.8
Total Offense (300 ranked)	Trevor Knight	83		175.0 Jared Goff, California	458.0 Baker Mayfield, Texas Tech	431.0
	Brennan Clay	147		106.5		
	Damien Williams	180	18	80.5		
Total Tackles (364 ranked)	Corey Nelson	141	14	7.5 Yawin Smallwood, Connecticut	16.0 Sam E. Richardson, Iowa St.	13.0

© 2013 NCAA Terms and Conditions | Privacy