KLAHOMA

Oklahoma Football Media Contacts

Pete Moris, Assistant Athletics Director - Communications 0: (405) 325-0096 | pmoris@ou.edu Karl Anderson, Assistant Director 0: (405) 325-8571 | karl.anderson@ou.edu Jordan Christiansen, Graduate Assistant 0: (405) 325-8413 | jordanc@ou.edu

153 FIRST-TEAM ALL-AMERICANS | 454 FIRST-TEAM ALL-CONFERENCE SELECTIONS | 5 HEISMAN WINNERS | 64 NATIONAL AWARD RECIPIENTS

2013 Schedule

Date	Opponent	Time	e/Result	TV
8/31	ULM	W	34-0	PPV
9/7	WEST VIRGINIA	W	16-7	FOX
9/14	TULSA	W	51-20	ESPN2
9/28	at #22 Notre Dame	W	35-21	NBC
10/5	TCU	W	20-17	FOX
10/12	vs. Texas*	L	36-20	ABC
10/19	at Kansas	W	34-19	ESPN
10/26	#10 TEXAS TECH	2:3	0 p.m.	FOX
11/7	at Baylor	6:30	0 p.m.	FS1
11/16	IOWA STATE	TB/	4	TBA
11/23	at Kansas State	TBA	1	TBA
12/7	at Oklahoma State	TBA	1	TBA

* - Cotton Bowl (Dallas, Texas)

All times Central, home games in ALL CAPS

COUNTDOWN TO HISTORY 3

Wins needed by head coach Bob Stoops to bypass Barry Switzer (157) for the most coaching victories in Oklahoma history. Oklahoma is the only college football program in history to have four coaches with 100 or more career victories.

Coach	Years	Record	Pct.
Barry Switzer	1973-88	157-29-4	.837
BOB STOOPS	1999-13	155-38-0	.803
Bud Wilkinson	1947-63	145-29-4	.826
Bennie Owen	1905-26	122-54-16	.677

STAT OF THE WEEK

3-0

OU is 3-0 at home under Bob Stoops vs. Big 12 teams visiting Norman with an undefeated 5-0 record or better.


Date **Opponent** Result #2 Texas Tech (10-0) W 65-21 11/22/08 Of Note - QB Sam Bradford went 14-19 for 304 yards with 4 TDs. RBs DeMarco Murray (125 yds, 2 TDs) & Chris Brown 108 yds, 3 TDs) each posted 100-yard games. OU outscored Texas Tech by a 35-7 margin in the second quarter.

Date	Opponent	Res	ult	
10/13/07	#11 Missouri (5-0)	W	41-31	
Of Note -	Mizzou led 24-23 late in	the thir	d quarter	
before RB Chris Brown ran for the second of three TDs.				
OU's Curtis Lofton then returned a fumble for a 12-yard				
score to giv	e OU a 35-24 edge.			

Data	0	D		Baylo
Date	Opponent	Kes	sult	
10/28/00	#1 Nebraska (7-0)	W	31-14	Color
Of Note - QE	3 Josh Heupel went 20-3	84 for 30	0 yards (1 TD, 1	lowa
INT). Nebrask	a jumped out to a 14-() first-q	uarter lead, but	
wouldn't scor	e again. OU took a lea	d it wou	ıldn't relinquish	Kans
when it score	d 24 straight second-qu	arter poi	ints.	
			2	



Support provided to OU Athletics Communications by STATS, LLC. Miss



The Game At A Glance

Date:Saturday, Oct. 26, 20	013
Time: 2:30 p.m.	CT
Location:Norman, Ol	kla.
Venue: Gaylord Fami	ily -
Oklahoma Memorial Stadi	um
Oklahoma Memorial Stadii Surface: Gr	
	ass



No. 10 Texas Tech (7-0, 4-0 Big 12) **RED RAIDERS**

OU head coach Bob Stoops will face Texas Tech head coach Kliff

Date

10/28/00 11/13/04

11/1/08

11/24/01 11/26/05

11/8/03 11/8/08 12/1/12 11/18/00

11/13/10 11/17/12

Sooners Seek Seventh Straight Home Win, Fourth Home Win Over 7-0 or Better Opponent Under Stoops

- Oklahoma is coming off a 34-19 victory at Kansas (10/19), while Texas Tech won 37-27 at West Virginia (10/19).
- Oklahoma owns a 6-1 record under Bob Stoops in contests against Texas Tech played in Norman. The Sooners are 17-1 (.944) in Big 12 home games in October under Stoops. That lone loss was a 41-38 setback vs. Texas Tech (10/22/11).
- The Sooners are No. 12 in the USA Today Coaches Poll, 15th in the BCS Rankings and are No. 17 in the AP Poll. The Sooners are 15-2 (.882) against ranked opponents at home under Stoops. Among one-loss teams, only #8 Stanford (6-1), #10 Clemson (6-1) and #11 UCLA (5-1) are ranked ahead of #12 Oklahoma in the USA Today Coaches Poll.

Oklahoma Leads the Nation in Pass Defense, Red Raiders Rank Second in FBS in Pass Offense

- Oklahoma (149.7 ypg) leads the nation in pass defense, while Texas Tech (416.4 ypg) ranks second in the FBS in pass offense, trailing only Oregon State (442.1 ypg).
- The Sooners are ninth in the FBS in total defense (293.4 ypg). Texas Tech is sixth in the FBS in total offense (548.1 ypg).
- OU allowed 16 passing yards at Kansas (10/19), the second-lowest total permitted in 15 seasons under Bob Stoops. The Sooners allowed 13 passing yards vs. Arkansas (1/1/02) in a 10-3 Cotton Bowl victory.
- Oklahoma QBs have thrown 12 TDs and one INT (157.5 rating) in their last three meetings with Texas Tech, while the Red Raiders have thrown five TDs and five INTs (118.0 rating) in those contests.
- The Sooners are 59-1 (.983) under Stoops (5-0 in 2013) when rushing for 200+ yards, including 31 straight wins.
- OU has averaged 213.4 rushing ypg in seven home games vs. TTU under Stoops. OU is second in the Big 12 in rushing (227.9 ypg). Texas Tech ranks third in the Big 12 in rushing defense (123.1 ypg).

More Key Stats in Oklahoma-Texas Tech Match-Up

- Oklahoma is 124-6 (.954) under Stoops when scoring 30+ points, including a 7-1 mark vs. Texas Tech.
- The Sooners are 78-1 (.987) under Stoops when scoring 40+ points, going 5-0 vs. Texas Tech.
- OU has won 30 straight when allowing 21 points or less and has won 21 straight when allowing 17 points or less.
- The Sooners are tied for ninth in the FBS in scoring defense (17.1 ppg). Since 2010, Texas Tech is 0-5 when being held to 17 points or less, including a 45-7 loss at Oklahoma (11/13/10).
- Oklahoma has won 39 straight games when leading at halftime, the third-longest active streak in the nation, and has a 115-57 first-half scoring edge in 2013. OU has also outscored its foes 51-27 in the fourth guarter in 2013.
- Oklahoma is eighth in the nation permitting 105 first downs. The Sooners allowed one first down and 28 yards of offense in the second half at Kansas (10/19). TTU is second in the nation with 201 first downs.
- Among AP Top 25 teams, only #7 Miami has allowed fewer TD passes (4) than #18 Oklahoma (5).
- K Michael Hunnicutt leads the FBS in FG pct. among players with minimum 12 attempts. (15-16, 93.8%).

STOOPS SIZZLES IN INITIAL MEETINGS

Kingsbury on Saturday. Stoops has registered a 22-1 record the last 22-1 IN HIS FIRST MEETING WITH BIG 12 COACHES SINCE 2000 23 times he has faced a coach for the initial time in a Big 12 games.

Big 12 Opp.	Opp. Coach	Re	sult	Date	Big 12 Opp.	Opp. Coach	Res	ult	Dat
Baylor	Guy Morriss	W	41-3	11/15/03	Nebraska	Frank Solich	W	31-14	10/2
	Art Briles	W	49-14	10/4/08		Bill Callahan	W	30-3	11/1
Colorado	Dan Hawkins	W	24-3	10/21/06		Bo Pelini	W	62-28	11/1
Iowa State	Gene Chizik	W	17-7	10/20/07	Oklahoma State	Les Miles	L	13-16	11/2
	Paul Rhoads	W	52-0	10/16/10		Mike Gundy	W	42-14	11/2
Kansas	Terry Allen	W	34-16	9/30/00	Texas A&M	D. Franchione	W	77-0	11/8
	Mark Mangino	W	41-10	10/23/04		Mike Sherman	W	66-28	11/8
	Turner Gill	W	47-17	10/15/11	TCU	Gary Patterson	W	24-17	12/1
	Charlie Weis	W	52-7	10/20/12	Texas Tech	Mike Leach	W	58-3	11/1
Kansas State	Bill Snyder	W	41-31	10/14/00		Tommy Tuberville	W	45-7	11/1
	Ron Prince	W	58-35	10/25/08	West Virginia	Dana Holgorsen	W	50-49	11/1
Missouri	Gary Pinkel	W	31-24	10/5/02	Total Points	OU 985, Opp. 346	Avg	. Score 42.8	-15.0



FOLLOW THE GAME

Television (FOX)	SPORTS
Gus Johnson	play-by-play
Charles Davis	analyst
Kristina Pink	sideline reporter

Radio (Sooner Network)

Flagship: KOKC AM-1520	NUL.
Internet: SoonerSports.com (subs	scription)
Sirius/XM: 119/191	
Toby Rowland	play-by-play
Merv Johnson	analyst
Chris Plank	sideline
Dusty Dvoracek/Teddy Lehman	sideline analysts
	pre/postgame hosts

Sooner Sports TV - Saturdays Sooner Sports Gameday 1:30 p.m. Official pregame show on FS Oklahoma **Sooner Sports Overtime** After game Official postgame show on FS Oklahoma

> **TEAM COMPARISON** (GAMES THROUGH 10/19)

00	TTU
30.0	41.1
17.1	18.7
21.9	28.7
227.9	131.7
143.7	123.1
194.1	416.4
149.7	234.9
422.0	548.1
293.4	358.0
6/7	10/5
11/12	18/12
39.4/33.7	49.2/30.0
84.3/85.7	88.4/73.7
25.8	26.8
9.5	7.4
4/4	6/7
5.9/46.6	8.0/75.1
15-16	16-19
	30.0 17.1 21.9 227.9 143.7 194.1 149.7 422.0 293.4 6/7 11/12 39.4/33.7 84.3/85.7 25.8 9.5 4/4 5.9/46.6

NCAA RANKING COMPARISON (GAMES THROUGH 10/19)

	00	TTU
Scoring Offense	63rd	14th
Scoring Defense	T-9th	16th
First Downs	T-43rd	2nd
First Downs Defense	8th	T-62nd
Rushing Offense	17th	98th
Rushing Defense	43rd	24th
Passing Offense	T-97th	2nd
Passing Defense	1st	71st
Total Offense	60th	6th
Total Defense	9th	30th
Sacks	T-85th	T-39th
Sacks Allowed	T-47th	T-47th
Turnover Margin	T-59th	T-98th
Third Down Offense	69th	23rd
Third Down Defense	29th	10th
Red Zone Offense	T-59th	29th
Red Zone Defense	T-80th	T-22nd
Kickoff Return Avg.	14th	11th
Punt Return Avg.	51st	T-65th



of six OU players with at 100 rushing yards or more on the year.

The passing game has been spread around to 12 different

Sterling Shepard (28, 348 yards, 5 TDs).

players, led by Jalen Saunders (29 rec., 278 yards, 3 TDs) and

The Oklahoma defense ranks ninth in the country, allowing

293.4 yards per game. Even better, the Sooners boast the na-

tion's top-ranked pass defense. Opponents are averaging only

149.7 pass yards per game against OU. LB Frank Shannon leads

the unit with 52 tackles, while DE Charles Tapper leads the team

in both sacks (4.5) and tackles for loss (6.0). DBs Gabe Lynn and

Michael Hunnicutt has hit on 15-16 field goals this year, leading

the nation in conversion percentage among those with 11

attempts. Nick Hodgson has recorded touchbacks on 30 of his

44 kickoffs. Punter Jed Barnett is averaging 41.7 yards per kick.

Jalen Saunders has averaged 9.2 yards on his 12 punt returns,

while Roy Finch has a team-best 32.2 yards on five kick returns.

OKLAHOMA LEADERS

Total 5

496

8

29

348

52

2

4.5

110

161

Player

Shepard

Saunders

Shepard

Shannon

Tapper

Finch

Saunders

AWARD WINNERS

CBSSports.com - Gabe Ikard and Michael Hunnicutt

@OU_Football

@0UontheAir

• Big 12 Defensive Player of the Week - DB Gabe Lynn (9/9/13) Interception, fumble recovery and three tackles vs. WVU • Big 12 Offensive Player of the Week - QB Blake Bell (9/16/13) 27-of-37 for 413 yards, 0 INTs and four TDs vs. Tulsa

Lynn/Wilson

Clay

Bell

Julian Wilson each have two interceptions this year.

THE TEAMS AT A GLANCE



TEXAS TECH Red Raiders

Fresh off a 37-27 win over West Virginia (10/19), Texas Tech is 7-0 overall and 4-0 in the Big 12. It's just the fourth time in program

history that the Red Raiders are 7-0 to start the season and their first since 2008. Head coach Kliff Kingsbury is the first coach in Big 12 history to start his career with a 7-0 mark.

Offense

Texas Tech enters Saturday's game with the nation's No. 2 passing attack, averaging 416.4 passing yards per game. In five games QB Baker Mayfield has completed 66 percent of his passes for 1,488 yards, eight TDs and five INTs, while in six games Davis Webb is similar with 61 percent completions for 1,427 yards, 11 TDs and five INTs. Jace Amaro leads the Big 12 with 8.0 receptions per game and has 56 catches for 742 yards and 3 TDs.

Defense

The Texas Tech defense, which ranks 30th in the country with 358.0 yards allowed per game, is led by linebacker Will Smith, who leads the team with 47 tackles and 3.5 sacks. Defensive lineman Kerry Hyder is second in the Big 12 with 10.0 tackles for loss on the year, while defensive back J.J. Gaines has two INTs.

Special Teams

No kicker in the country as made as many field goals as the Red Raiders' Ryan Bustin, who has made 16 on 19 attempts (84.2 percent). Ryan Erxleben is averaging 44.4 yards per punt. The kickoff return unit ranks 11th in the country with an average of 26.8 yards per kick return, led by Jakeem Grant's 141 return yards. SaDale Foster has brought back 12 punts for an average of 7.9 yards per return.

TEXAS TECH LEADERS

Category	Player	Total
Touchdowns	Williams	7
Rushing Yards	Williams	256
Passing Touchdowns	Webb	11
Receptions	Amaro	56
Receiving Yards	Amaro	742
Tackles	Smith	47
Interceptions	Gaines	2
Sacks	Smith	3.5
Punt Return Yards	Foster	95
Kick Return Yards	Grant	141

OU-TTU SERIES (14-6) (STOOPS ERA AT OU, 9-5)

Date	Result	Of Note
11/20/99	L, 28-38	Kingsbury throws for 259 yards and 3 TDs
11/18/00	W, 27-13	Sooners improve to 10-0 with victory
11/17/01	W, 30-13	Hybl completes 33-of-50, 274 yards, 3 TDs
11/23/02	W, 60-15	Q. Griffin runs for 207 yards, 3 TDs
11/22/03	W, 56-25	White: 394 yds., 4 TDs; K. Jones 5 TDs (4 rush)
10/02/04	W, 28-13	White throws 3 TD passes, sets OU career mark
11/19/05	L, 21-23	Henderson scores winning TD on game's last play
11/11/06	W, 34-24	C. Brown runs for 2 scores in 4th QTR in relief
11/17/07	L, 27-34	Harrell throws for 420 yards, TTU upsets No. 3 OU
11/22/08	W, 65-21	No. 5 Sooners rout undefeated, No. 2 TTU
11/21/09	L, 13-41	Texas Tech's most lopsided win over OU
11/13/10	W, 45-7	Broyles: 8 rec., 119 yds., 3 TDs; Jones: 5 TD passes
10/22/11	L, 38-41	OU's 39-game home win streak snapped
10/06/12	W, 41-20	Sooners intercept 3 passes en route to win

Offense Blake Bell has started five of the team's seven games, completing just under 64 percent of his passes for 1,099 yards with eight touchdowns and three interceptions. Running back Brennan Clay leads the ground attack (496 yards), and he is one

Q SOONER SPORTS

ATH.



Defense

Special Teams

Category

Touchdowns

Rushing Yards

Receptions

Tackles

Sacks

Receiving Yards

Interceptions

Punt Return Yards

Kick Return Yards

Midseason All-Americans

USA Today - Gabe Ikard

Twitter @OU_Athletics

@SoonerSportsTV

Instagram

Passing Touchdowns

OKLAHOMA



Coaching Notes

QUICK FACTS

	Oklahoma	Texas Tech	
Location	Norman, OK	Lubbock, TX	
Founded	1890	1923	_
Enrollment	30,754	32,000	_
Nickname	Sooners	Red Raiders	
Colors	Crimson, Cream	Scarlet, Black	_
Conference	Big 12	Big 12	_
Stadium Capacity	82,112	60,454	
All-time Record	836-311-53	539-410-32	_
Bowls (Record)	46 (27-18-1)	35 (13-22)	_
Lettermen Ret/Lost	45/22	53/19	
2012 Record	10-3	8-5	_
2012 Conf. Record	8-1	4-5	_
2012 Conf. Finish	T-1st	6th	
2012 Final AP Ranki	ng 15th	Not Ranked	
			- 1

ACTIVE WIN LIST

Head coach Bob Stoops is one of the winningest active head coaches in college football with at least 10 years experience (games at FBS schools only).

By Percentage

.842 (123-23)	Urban Meyer	Ohio State
.803 (155-38)	BOB STOOPS	OKLAHOMA
.748 (119-40)	Gary Patterson	TCU
.743 (204-70-2)	Brian Kelly	Notre Dame
.739 (122-43)	Mark Richt	Georgia
By Total Wins		

234	. Mack Brown	Texas
222	. Frank Beamer	Virginia Tech
213	. Steve Spurrier	South Carolina
172	. Bill Snyder	Kansas State
170	. Gary Pinkel	Missouri
161	. Nick Saban	Alabama
155	.BOB STOOPS	.OKLAHOMA

<u>By Wins Per Year (Entering 2013 Season)</u>

10.6	.BOB STOOPS	OKLAHOMA
10.5	Urban Meyer	Ohio State
9.8	Mark Richt	Georgia
9.7	Gary Patterson	TCU
9.4	Les Miles	LSU

COACHING LONGEVITY

Only three active FBS coaches have been at their schools for more consecutive seasons than Bob Stoops at OU.

Frank Beamer	Virginia Tech	1987
Larry Blakeney	Troy	1991
Mack Brown	Texas	1998
BOB STOOPS	OKLAHOMA	1999
Kirk Ferentz	lowa	

HAYDEN FRY COACHING TREE

Current FBS coaches who were assistants under Hayden Fry at Iowa:

Bret Bielema	Arkansas
Kirk Ferentz	lowa
Dan McCarney	North Texas
Bo Pelini	Nebraska
Bill Snyder	Kansas State
Bob Stoops	
•	



THE HEAD COACHES

Bob Stoops Oklahoma

Bob Stoops has registered 155 career wins, needing only three more to pass Barry Switzer (157) for the most victories in Oklahoma history, meaning the Sooners' head coach is poised to

attain another historic milestone in 2013.

The only head coach to reach all four BCS games and the BCS National Championship Game, Stoops has guided the Sooners to four appearances in a national title contest, claiming college football's crown in 2000. Of Stoops' 14 bowl appearances with the Sooners, eight of those games have been of the BCS variety.

Along the way, he has picked up 17 coach of the year citations, including eight on the national level (only five coaches nationally have won more conference coach of the year awards), and watched five assistant coaches move into Football Bowl Subdivision head coaching positions.

From 1999-2012, no team from a BCS conference owned more victories or a better winning percentage than Oklahoma (149-37, .801). Under his direction, OU is one of two FBS schools with 11 seasons of at least 10 wins since 2000.

Among schools from BCS conferences, only Alabama (61) and Oregon (56) compiled more victories from 2008-12 than Oklahoma (52), while only LSU and Stanford can join those three schools in boasting 10 or more victories in each of the past three campaigns.

Two Heisman winners and five Heisman finalists have been characteristic of the talent Stoops and his staff have attracted. The offenses have been among the best in college football history (the 2008 team was the first to score 60 or more points in five straight games en route to scoring an NCAA record 716 points).

The defense has been stingy and is the only program to produce two players who won the Thorpe and Nagurski Awards in the same season.

The son of a coach, Stoops was a four-year starter at lowa. He began his coaching career in 1983 as a volunteer in the Hawkeye program under Hayden Fry, working through the ranks until he became co-defensive coordinator at Kansas State (1991-95).

Eventually, he left for Florida and a three-year stint as Steve Spurrier's defensive coordinator. It was with the Gators, and a national championship team in 1996, that the spotlight found Stoops and made him one of the hottest names in the profession.

STOOPS SUMMARY

OU Head Coach15	th Season, 155-38 (.803)
Big 12 Record	
Bowl Game Record	
Home Record	85-5 (.944)
Away Record	45-18 (.714)
Neutral Record	25-15 (.625)
vs. Ranked Opponents	47-22 (.681)
vs. Non-Conference Opponents	54-14 (.794)
vs. Texas Tech	
Alma Mater	lowa (1983)



Kliff Kingsbury Texas Tech

Kliff Kingsbury, Texas Tech's second all-time leading passer, returned to his alma mater and became the 15th head football coach in school history. At age 33, Kingsbury is the youngest head coach in a BCS conference and the

second-youngest in the FBS behind Toledo's Matt Campbell.

Kingsbury returns after a one-year stint as the offensive coordinator at Texas A&M where he played a huge role in leading freshman quarterback Johnny Manziel to the Heisman Trophy. Under his guidance, the Aggie offense finished third nationally in total offense by averaging 552.33 yards per-game. The Aggies ranked 14th nationally in passing offense and 13th nationally in rushing offense, making Texas A&M one of the most balanced attacks in college football. For the second consecutive year Kingsbury was named the national offensive coordinator of the year.

Kingsbury made the move to Texas A&M from the University of Houston where he played a key role in the Cougars' recordsetting 13-win season in 2011. The Cougars finished 2011 with a 13-1 record and posted the program's highest final BCS finish in school history (No. 19).

Kingsbury served as co-offensive coordinator and quarterbacks coach for the Cougars, and was named the 2011 Offensive Coordinator of the Year by FootballScoop.com. The Cougars led the nation in total offense, passing offense and scoring in 2011, while record-setting quarterback Case Keenum placed seventh in the Heisman Trophy voting and won the Sammy Baugh Award.

In his first season as QB coach at Houston in 2010, Kingsbury prepped true freshman David Piland to an average of 330.1 yards passing per game, which ranked No. 3 in the nation.

After an eight-year playing career, Kingsbury entered the coaching ranks in the spring of 2008 when he joined Sumlin's staff as an offensive quality control assistant. A sixth-round draft pick in 2003 by the New England Patriots, Kingsbury played for five NFL teams and also saw action in the Canadian Football League and the All-American Football League.

Kingsbury was drafted by the New England Patriots after a record-setting career at Texas Tech. He received multiple honors including Associated Press Big 12 Offensive Player of the Year as a quarterback for the Red Raiders. In addition, he set 39 school records, 16 Big 12 marks and 17 NCAA records during his career at Tech (1999-2002). As a senior he was awarded the Sammy Baugh Trophy, presented annually to the nation's best college quarterback.

KINGSBURY SUMMARY

Texas Tech Head Coach	1st Season, 7-0 (1.000)
Overall Head Coach	1st Season, 7-0 (1.000)
Bowl Game Record	0-0 ()
vs. OU	0-0 ()
Alma Mater	Texas Tech (2002)



THE LAST TIME VS. TEXAS TECH

Oklahoma beat Texas Both of Jones' tou at quarterback, score Javon Harris put interception 46 yards The Red Raiders I in ranked No. 1 in the	s Tech uchdo ed his the g	41	T nes p	EX	-	(LAH Teci	IOMA		41
Oklahoma beat Texas Both of Jones' tou at quarterback, score Javon Harris put interception 46 yards The Red Raiders I in ranked No. 1 in the	s Tech uchdo ed his the g	41	ies p		AS	TF(-		
Oklahoma beat Texas Both of Jones' tou at quarterback, score Javon Harris put interception 46 yards The Red Raiders I in ranked No. 1 in the	s Tech uchdo ed his the g	41				ILU	1		20
OU's 39-game win stu It also upped the	had t e natio et for reak i Soor	tou am TD heii on. r th in N ners	n pas ichd e ou to p r wo e So lorm s' rec	aven sses v own: t of r out th rst de oner: an. l ord t	ging a vent fo from each n e Soor efensiv s, who t was t o 19-0	home los or 13 yard a yard out hidway th hers (3-1, re perforn lost 41-3 he first th following	rough the third quarter when h	n. nd Kenr ne retur otal yar n a de c since 2 y lost a	ny Stills. Bell, i ned an ds after comir efeat that brok 2003. t home 24-19
,	1 2			4		Score			
Oklahoma	 7 1 7 6	17	17	 0 7		41 20	Record: (3-1, 1-1) Record: (4-1, 1-1)		
00:31 OU - Hur 3rd 09:13 OU - Bell 08:40 OU - Har 00:47 OU - Hur	ls,Ker nnicut I,Blak rris,Ja nnicut	nny tt,N xe 1 von tt,N	13 y Nike yd r 146 y Nike	vá pa 33 ya un (H yd in 42 ya	ss from I field Iunnic tercept I field	i Jones,La goal, 6-25 utt,Mike F tion return goal, 10-3	ndry (Hunnicutt,Mike kick), 8-7 i 1:07 ick), 6-54 3:08 n (Hunnicutt,Mike kick)	75 3:31	
	, 5	, a b	ure s	,)	0		TTU		
RUSHES-YARDS (NET) PASSING YDS (NET) Passes Att-Comp-Int. TOTAL OFFENSE PLAY Fumble Returns-Yards Kickoff Returns-Yards Interception Returns- Punts (Number-Avg). Fumbles-Lost Penalties-Yards Possession Time Third-Down Conversi Fourth-Down Conversi Fourth-Down Conversi	S-YAF ls -Yards ons sions	 RDS 			25 40 69 0- 1- 2- 3- 4- 2- 5- 29 8)-25-0)-380 0 -3 28 65 45.2 1 42 9:38 of 14 of 0	32-89 271 41-26-3 73-360 0-0 0-0 3-63 0-0 4-41.0 1-0 4-33 30:22 9 of 15 0 of 1 3-3		

RUSHING: Oklahoma-Williams, Damie 14-48; Whaley,Dom 2-22; Millard,Trey 4-19; Bell,Blake 7-17; Stills,Kenny 1-13; Clay,Brennan 1-2. Texas Tech-Foster, SaDale 11-44; Stephens, Eric 11-39; Williams, Kenny 7-24; Ward, Eric 1-0; Doege, Seth 2-minus 18.

PASSING: Oklahoma-Jones, Landry 25-40-0-259. TTU-Doege, Seth 22-36-3-203; Brewer, Michael 4-5-0-68.

RECEIVING: Oklahoma-Stills,Kenny 7-43; Williams, Damie 6-82; Shepard, S. 4-41; Brown, Justin 3-19; Neal, Durron 2-38; Millard,Trey 2-26; Bester, L. 1-10. Texas Tech-Moore, Darrin 5-80; Bell, Javon 3-55; Amaro, Jace 3-29; Foster, SaDale 3-26; Ward, Eric 3-20; Stephens, Eric 3-6; Williams, Tyson 2-15; Ontiveros, Omar 1-19; Williams, Kenny 1-10; Marquez, Brad 1-7; Torres, Alex 1-4.

INTERCEPTIONS: Oklahoma-Harris, Javon 1-46; McFarland, Jama 1-13; Colvin, Aaron 1-6. TTU-None.

FUMBLES: Oklahoma-Shepard, S. 1-0; McFarland, Jama 1-1. Texas Tech-Ontiveros, Omar 1-0.

SACKS (UA-A): Oklahoma-Shannon, Frank 1-0; Nelson, Corey 1-0. Texas Tech-None.

TACKLES (UA-A): Oklahoma-Nelson,Corey 6-0; Colvin,Aaron 6-0; Shannon, Frank 5-1; Wilson,Julian 5-1; Washington,R.J. 5-0; Jefferson,Tony 4-1; Ndulue,Chuka 4-0; Franklin,Aaron 3-1; Hurst,Demontre 3-0; Lynn,Gabe 2-1; Harris,Javon 2-0; Lindley, PL. 2-0; Harris,Lamar 1-0; Paulsen,Jesse 1-0; Anderson, M. 1-0; Simon, Gary 1-0; Walker,Casey 1-0; Finch,Roy 1-0; Wort,Tom 1-0; Ibiloye,Joseph 0-1. Texas Tech-Johnson, D. 9-1; Davis, Cody 9-0; Douglas, Corne. 7-0; Smith, Will 1-2; Wesley, Dennell 2-0; Bullitt, Terr. 2-0; Porter, Tre' 2-0; Hyder, Kerry 2-0; Phillips, Jarv. 2-0; Neboh, Eugene 2-0; Simmons, Delvon 1-1; Awe, Micah 1-0.

OKLAHOMA FBS RANKINGS DURING THE STOOPS ERA (among teams in FBS since 1999; through games as of 10/19/13)

Rank	Category	Total
No. 1	3rd-Down Conversions	1,256
T-No. 1	Safeties Recorded	18
No. 2	Wins	155
No. 2	Fewest Losses	38
No. 2	Winning Percentage	.803
No. 2	Touchdowns Scored	910
No. 2	Total Points Scored	7,102
No. 2	Total First Downs	4,399
No. 2	Offensive Touches	11,786
No. 2	3rd-Down Defense	31.5%
No. 2	Punt Returns	587
No. 3	Pass Attempts	6,996
No. 3	Pass Completions	4,384
No. 3	Yards From Scrimmage	84,588
No. 3	Points Per Game	36.8
No. 3	Turnovers Forced	421

Players DE Cha

OL DF

0L

0L

DT

0L

К

DB

LB

DB

WR

DE

0L

DE

0L

DT

I B

0L

RB DB

RB

DB

WR

LB

OB

TE

DR

DB

DB

DT

D

Charles Tapper

Nila Kasitati

P.L. Lindley

Derek Farniok

Ty Darlington

Torrea Peterson

Nick Hodgson

Zack Sanchez

Stanvon Taylor

Jed Barnett

Grant Bothun

Matt Dimon

Chaz Nelson

Dionte Savage

Jordan Wade

Jordan Evans

Ahmad Thomas

Cortez Johnson

Derrick Woods

Londell Taylor

Trevor Knight

Dakota Austin

Quincy Russell

Hatari Byrd

L.J. Moore

Taylor McNamara

Tony Feo

Keith Ford

Alex Ross

WR Austin Bennett

DE Mike Onuoha

Kyle Marrs

John-Philip Hughes

Dominique Alexander

Career Games/Starts

	leel Games		
Play	ers	GP/GS	
FB	Trey Millard	47/17	
0L	Gabe Ikard	46/44	
DB	Aaron Colvin	45/32	
LB	Corey Nelson	45/27	
0L	Austin Woods	43/0	
WR	Jalen Saunders	42/28	
0L	Bronson Irwin	41/16	
RB	Roy Finch	41/9	
RB	Brennan Clay	40/12	
DB	Gabe Lynn Ó	38/20	
DB	Trey Franks	32/6	
DB	Julian Wilson	31/8	
	Michael Hunnicutt	31/0	
0L	Adam Shead	29/25	
LB	Aaron Franklin	29/0	
FB	Aaron Ripkowski	28/2	
	Blake Bell	27/5	
LB	Caleb Gastelum	27/0	
	Daryl Williams	26/18	
DE	Chuka Ndulue	26/13	
WR	Jaz Reynolds	26/9	
0L	Tyrus Thompson	25/12	
DE	Geneo Grissom	24/5	
WR	Sterling Shepard	20/11	
LB	Eric Striker	20/7	
LB	Frank Shannon	19/9	
TE	Brannon Green	19/0	
RB		18/8	
WR		18/4	
WR		17/1	
DB		17/0	
DE	Rashod Favors	16/0	
DB		15/7	
WR	Trey Metoyer	15/4	
DT	Jordan Phillips	15/4	

BIG 12 STANDINGS

TEAM	BIG 12	PCT.	OVERALL	PCT.
Texas Tech	4-0	1.000	7-0	1.000
Baylor	3-0	1.000	6-0	1.000
Texas	3-0	1.000	4-2	.667
OKLAHOMA	3-1	.750	6-1	.857
Oklahoma St.	2-1	.667	5-1	.833
TCU	1-3	.250	3-4	.429
West Virginia	1-3	.250	3-4	.429
Kansas	0-3	.000	2-4	.333
Kansas St.	0-3	.000	2-4	.333
lowa St.	0-3	.000	1-5	.167

BIG 12 SCHEDULE (All time Central)

#10 Texas Tech at #17 Oklahoma, FOX, 2:30 p.m.
#19 Okahoma State at Iowa State, 11 a.m.
West Virginia at Kansas State, FS1, 2:45 p.m.
#6 Baylor at Kansas, ESPNU, 6 p.m.
Texas at TCU, FS1, 6:30 p.m.

GP/GS

11/7

11/4

11/1

11/0

10/1

10/0

9/0

8/0

7/7

7/2

7/1

7/0

7/0

7/0

7/0

7/0

7/0

6/3 6/0

6/0

6/0

6/0

5/0

5/0

5/0

4/0 4/0

4/0

3/2

2/1

2/0

2/0

2/0

2/0

ACTIVE SOONER STREAKS

195 - Games in which OU has scored
145 - Televised games
90 - Home sellouts
39 - Consecutive wins when leading at halftime
31 - Wins with 200 or more rushing yards
14 - Seasons OU won at least five Big 12 games
14 - Seasons in a bowl game
11 - Seasons in which at least three OU players drafted
6 - Wins at home when scoring at least 30 points

ALL-TIME WINS

TEAM	RECORD	GAMES
Michigan	909-316-36	1,261
Texas	871-336-33	1,240
Notre Dame	870-303-42	1,215
Nebraska	861-354-40	1,255
Ohio State	844-316-53	1,213
OKLAHOMA	837-311-53	1,201
Alabama	834-321-43	1,199
Tennessee	803-357-53	1,213
USC	790-322-54	1,166
Georgia	764-405-54	1,223
	Michigan Texas Notre Dame Nebraska Ohio State OKLAHOMA Alabama Tennessee USC	Michigan 909-316-36 Texas 871-336-33 Notre Dame 870-303-42 Nebraska 861-354-40 Ohio State 844-316-53 OKLAHOMA 837-311-53 Alabama 834-321-43 Tennessee 803-357-53 USC 790-322-54

ALL-TIME AP POLL LEADERS

	TEAM	TOTAL WEEKS	AVG. RANK
1.	Ohio State	812	8.5
2.	Michigan	793	9.2
3.	OKLAHOMA	744	7.4
4.	Notre Dame	735	8.2
5.	USC	720	8.9

POLL POSITION

In the 239 AP polls since Bob Stoops became head coach: Weeks at No. 1 30 Weeks in the top 5 111 Weeks in the top 10 145 206 Total weeks Longest streak 88 Weeks OU was unranked 28 Weeks OU was unranked in his first season (1999) 15 Weeks unranked in nine seasons prior to Stoops 79

OU BY THE NUMBERS

9,347 - Seats added to stadium in Stoops era
334 - TV games that showed OU
148 - Wins since 2000
125 - Double-digit wins in the Stoops era
101 - Weeks ranked No. 1 by AP (leads nation)
91 - Years played in its current stadium, including 2013
65 - NFL draft picks under Stoops
64 - National award winners produced by OU
37 - Scoring average under Stoops
36 - Undefeated home seasons
33 - All-Americans under Stoops (2.4/year)
15 - States represented on Oklahoma roster
5 - OU has played in all five BCS games

Ties to the Teams

Sooners from Texas: There are 45 players on the OU roster from the stats of Texas.

Red Raiders from Oklahoma: DB Tre' Porter hails from Midwest City and attended Carl Albert High School, while WRs Jordan Davis (Southwestern Oklahoma State) and Brandon DeFrance (SE Oklahoma State) played in the state before attending TTU.

10-Win Seasons

OU leads the nation with 34 seasons in which the program has won 10 or more games.

	Team	10-Win Seasons
1.	OKLAHOMA	34
2.	Alabama	32
3.	Nebraska	27
4.	Michigan	26
5.	Southern Cal	24

- Stoops ' 11 double-digit win seasons in his first 14 as a head coach are unmatched among active FBS coaches.
- Since Stoops' first season in 1999, only Boise State (12) has more 10-win seasons than the Sooners (11).

	Team	10-Win Seasons
1.	Boise State	12
2.	OKLAHOMA	11
	Virginia Tech	11

In the 13 seasons prior to Stoops' arrival, the Sooners registered just two 10-win seasons, doing it in 1986 & 1987 under Barry Switzer

Fastest Coaches to 150 Wins

With the season-opening win against ULM (8/31), head coach Bob Stoops won his 150th career game. It took him 187 contests to get there, putting himself as the sixth-fastest coach to reach 150 career wins.

Games to 150 Wins 180
100
180
<u> Aichigan 1901-23, 25-26</u>
180
Washington 1908-16;
; Boston College 1936-38
184
186
187

Big 12 Conference Domination

• Oklahoma has won eight Big 12 Conference titles (2000, 02, 04, 06, 07, 08, 10, 12), twice as many as the next program in the league (Texas).

- Since 2000, Oklahoma is 90-20 (.818) in Big 12 play, the best mark in the conference. Texas is next with an 82-27 (.752) record.
- Among BCS-automatic qualifier conference teams since 2000, OU has the best conference winning percentage, with the next-best records at Ohio State of the Big Ten, which has an 85-22 (.794) conference record, followed by Texas.

Sooners Face Tough 2013 Schedule

 With teams combining for a record of 96-60 in 2012, Oklahoma faces one of the toughest schedules in the 2013 season. In fact, college football expert Phil Steele called it the secondtoughest in the country.

Team	0pp. 2012 Record	Win Pct.
1. Kentucky	103-50	.673
2. Arkansas	99-54	.647
3. Purdue	96-56	.632
3. Missouri	96-56	.632
5. Kansas	96-57	.627
6. Akron	97-58	.626
7. Florida	96-58	.623
8. Oklahoma	96-60	.615
9. Cal	93-60	.608
South Caro	ina 93-60	.608
Opponent	2012 Record	2013 Record
opponent		LUID Metora
ULM	8-5	3-4
••		
ULM	8-5	3-4
ULM West Virginia	8-5 7-6	3-4 3-4
ULM West Virginia Tulsa	8-5 7-6 11-3	3-4 3-4 2-4
ULM West Virginia Tulsa Notre Dame	8-5 7-6 11-3 12-1	3-4 3-4 2-4 5-2
ULM West Virginia Tulsa Notre Dame TCU	8-5 7-6 11-3 12-1 7-6	3-4 3-4 2-4 5-2 3-4
ULM West Virginia Tulsa Notre Dame TCU Texas	8-5 7-6 11-3 12-1 7-6 9-4	3-4 3-4 2-4 5-2 3-4 4-2
ULM West Virginia Tulsa Notre Dame TCU Texas Kansas	8-5 7-6 11-3 12-1 7-6 9-4 1-11	3-4 3-4 2-4 5-2 3-4 4-2 2-4
ULM West Virginia Tulsa Notre Dame TCU Texas Kansas Texas Tech	8-5 7-6 11-3 12-1 7-6 9-4 1-11 8-5	3-4 3-4 2-4 5-2 3-4 4-2 2-4 7-0
ULM West Virginia Tulsa Notre Dame TCU Texas Kansas Texas Tech Baylor	8-5 7-6 11-3 12-1 7-6 9-4 1-11 8-5 8-5	3-4 3-4 5-2 3-4 4-2 2-4 7-0 6-0
ULM West Virginia Tulsa Notre Dame TCU Texas Kansas Texas Tech Baylor Iowa St.	8-5 7-6 11-3 12-1 7-6 9-4 1-11 8-5 8-5 6-7 11-2	3-4 3-4 2-4 5-2 3-4 4-2 2-4 7-0 6-0 1-5

Different QBs, Same Results BIG 12 CHAMPIONSHIP QBS UNDER STOOPS

Under head coach Bob Stoops, Oklahoma has won eight Big 12 titles with six different starting guarterbacks.

		ente bitan tim	g quai ter ba ensi
Year	Quarterback	Record	Bowl Game
2000	Josh Heupel	13-0	Orange*
2002	Nate Hybl	12-2	Rose
2004	Jason White	12-1	Orange**
2006	Paul Thompson	11-3	Fiesta
2007	Sam Bradford	11-3	Fiesta
2008	Sam Bradford	12-2	BCS Champ**
2010	Landry Jones	12-2	Fiesta
2012	Landry Jones	10-3	Cotton
*Won N	lational Champ **	BCS Nation	al Champion App.



Team Notes

SOONERS IN THE RANKINGS

Date	Record	AP	Coaches	BCS	Harris
Pre.	0-0	16	16	N/A	N/A
Sept. 3	1-0	16	15	N/A	N/A
Sept. 8	2-0	14	13	N/A	N/A
Sept. 15	3-0	14	12	N/A	N/A
Sept. 22	3-0	14	12	N/A	N/A
Sept. 29	4-0	11	10	N/A	N/A
0ct. 6	5-0	12	10	N/A	N/A
Oct. 13	5-1	18	18	N/A	17
Oct. 20	6-1	17	12	15	14
0ct. 27					
Nov. 3					
Nov. 10					
Nov. 17					
Nov. 24					
Dec. 1					
Final					

OKLAHOMA COACHING STAFF

- During Bob Stoops' tenure at OU, six of his assistant coaches have gone on to become head coaches at other FBS programs.
- Four former Stoops' assistants are now head coaches: Mike Leach (Washington State), Bo Pelini (Nebraska), Kevin Sumlin (Texas A&M) and Kevin Wilson (Indiana).
- Mike Stoops returned to Oklahoma in 2012 as the defensive coordinator after a sevenyear stint as head coach at Arizona.
- Two current assistants played for Oklahoma, including Cale Gundy (1990-93) and Josh Heupel (1999-00).
- OU's coaches have a cumulative 48 years on the sidelines in Norman and 209 years experience total.
- The OU staff has been involved in 148 bowl games, with 133 coming as coaches and 15 as players.
- Heupel is the offensive playcaller from the press box. All other assistant coaches are on the field during the game.

Bob Stoops Head Coach
Mike Stoops Assoc. HC/Def. Coord./Safeties
Bobby Jack Wright Asst. HC/CB
Cale GundyDir. of Recruiting/RB
Josh Heupel Co-Off. Coord./QB
Jay Norvell Co-Off. Coord./WR
Tim Kish Asst. Def. Coord./LB
Bill Bedenbaugh Offensive Line
Jerry MontgomeryDefensive Line
Jay Boulware TE/Special Teams
Joe Jon Finley Offensive Quality Control
Ryan McKim Special Teams Quality Control
Chad Walker Defensive Quality Control

OU Boasts No. 1 Pass Defense

 With opponents averaging just 149.7 passing yards per game, OU has the nation's No. 1 pass defense.
 FEWEST PASSING YARDS ALLOWED PER GAME

FEWEST PASSING YARDS ALLOWED PER GAM

Team	Yds/Game	TDs	Yds/Comp.	Yds/Att.
Oklahoma	149.7	5	10.38	5.27
Florida St.	158.0	7	10.42	5.45
Virginia Tech	165.0	6	12.16	5.83
Michigan St.	168.9	8	10.37	4.67
W. Kentucky	170.1	5	12.81	7.09

- Only two teams have thrown for over 200 yards against the Sooners this year: West Virginia with 218 (9/7) and Tulsa with 226 (9/14).
- The Sooners' strong pass defense was on display in their 34-19 win at Kansas (10/19) as they limited the Jayhawks to just 16 pass yards. It was the lowest total allowed by OU since Arkansas threw for 13 yards in the Cotton Bowl (1/1/2002).
- The 16 pass yards are also the fewest allowed by any team against a BCS opponent since Kentucky limited Tennessee to 15 pass yards on 11/26/11.

FEWEST PASS YARDS VS. BCS TEAM, SINCE 2012 Defense Onnonent Date Vards Comp /Att

Detense	opponent	Date	rarus	Comp./Att
Oklahoma	Kansas	10/19/13	16	5/13
Michigan	Illinois	10/13/12	29	7/16
Texas Tech	Kansas	11/10/12	29	6/15
South Carolina	Arkansas	10/12/13	30	4/13
Army	Temple	11/17/12	31	2/4

OU Welcomes Unbeaten Red Raiders

 No. 10 Texas Tech enters Saturday's game with a 7-0 record. Under Bob Stoops, five teams have come to Norman after Oct. 1 with an unblemished record and only one has left with a win.

UNBEATEN TEAMS AT OU AFTER OCT. 1

Date	Opponent	Record (AP Rank) OU Result
10/27/12	Notre Dame	7-0 (5)	L, 13-30
11/22/08	Texas Tech	10-0 (2)	W, 65-21
10/13/07	Missouri	5-0 (11)	W, 41-31
10/01/05	Kansas St.	3-0 (NR)	W, 43-21
10/28/00	Nebraska	7-0 (1)	W, 31-14

Unique Plays Lift OU Past Kansas

- In Oklahoma's 34-19 win over Kansas (10/19), the Sooners scored three times in unique ways.
- The first instance came when freshman DL Matt Dimon blocked a punt that resulted in a safety.
- It was the first punt block by OU since Corey Nelson did it against Texas A&M (11/6/10) and the first team safety since last year vs. Texas (10/13/12).
- On the Sooners' ensuing possession, WR Lacoltan Bester took a pitch on a reverse and threw a 49yard TD pass to fellow WR Sterling Shepard.
 It was OU's first TD pass by a non-QB since Mark
- Bradley threw a 17-yard TD pass to Mark Clayton vs. Oklahoma State (11/1/03).

- Bester was a quarterback at Kemper County High School. As a senior he completed 133-272 passes for 2,059 yards and 24 touchdowns.
- Lastly, In the fourth quarter after a Kansas TD, DT Jordan Wade blocked an extra point for the second game in a row. DB Aaron Colvin scooped the loose ball up and ran it back 98 yards for two points.

Last Thoughts from Lawrence

•

- Oklahoma is 9-0 vs. Kansas under Stoops, including a 4-0 mark in Lawrence.
- The Sooners are 15-0 in games immediately following the Red River Rivalry under Stoops, including 7-0 vs. Kansas.
- Oklahoma led Kansas 18-13 at halftime. OU is 138-9 all-time under Bob Stoops when leading at the half, including a 6-0 mark this season.
- The Sooners have won 39 consecutive games when leading at halftime, which is the third-longest active streak in the nation.

CONSECUTIVE WINS WHEN LEADING AT HALFTIME

Team	Win Streak
Oregon	58
Utah	49
Oklahoma	39
Kansas State	35
Alabama	32

DE Charles Tapper had a career-high 3.0 tackles for loss in the win and matched his career high in both tackles (6) and sacks (2.0). The 3.0 TFL by Tapper were the most by an OU player since Frank Alexander had 3.5 at Baylor (11/19/11).

Sooners Don't Get Beat Twice

After the 36-20 loss to Texas (10/12), Oklahoma bounced back with a 34-19 win at Kansas (10/19).
 OU has not lost back-to-back regular season games since Oct. 2 and 9, 1999, Bob Stoops' debut season.
 In that span, Oklahoma is a perfect 30-0 in the regular season following a regular season loss.

OU's Big 12 Win Streak Snapped

- With the 36-20 loss to Texas (10/12), OU's Big 12 win streak ended at 10 games dating back to 2012.
- The winning streak was the third-longest in program history, trailing a 17-game streak from 2003-05 and a 13-game run from 2000-01.

Tallying up the Tackles

- Against Texas (10/12), OU had three players with 10 or more tackles for the first time since a 27-24 win vs. Air Force (9/18/10).
- Freshman LB Dominique Alexander started for the first time, recording career highs of 19 tackles and 1.0 TFL. Alexander had 10 tackles and 0.5 TFL total entering the contest.



August 1-0 5-0 September 3-0 43-6 October 2-1 48-13 November 0-0 11-3 January 0-0 44-10 December 0-0 11-3 January 0-0 46 Total 6-1 155-38 In Conference at metral at home 2-0 49-3 on the road 1-0 1-6 Total 3-1 95-23 In Non-Conference at metral (includes bowls) 0-0 on the road 1-0 10-4 49-7 Total 3-0 60-15 Versus Ranked Opponents at home 0-0 15-2 on the road 1-0 47-22 In Games -0 47-22 In Games -0 26-18 decided by 3 pts or less 1-0 12-10 decided by 28 points or more 2-0 68-4 Leading athalftime 6-0 138-9 <th>OKLAHOMA'S RECO</th> <th>DRD WH 2013</th> <th></th>	OKLAHOMA'S RECO	DRD WH 2013	
September 3-0 43-6 October 2-1 48-13 November 0-0 44-10 December 0-0 44-10 December 0-0 4-6 Total 6-1 155-38 In Conference at non the road 1-0 at home 2-0 49-3 on the road 1-0 1-9 fotal 3-1 95-23 In Non-Conference at home at home 2-0 36-2 on the road 1-0 10-4 neutral (includes bowls) 0-0 14-9 Total 3-0 60-15 Versus Ranked Opponents at home 0-0 at home 0-0 12-10 decided by 3 pts or less 1-0 138-9 Leading at halftime <th>August</th> <th></th> <th>Stoops</th>	August		Stoops
October 2-1 48-13 November 0-0 44-10 December 0-0 11-3 January 0-0 4-6 Total 6-1 155-38 In Conference 3 1 at home 2-0 49-3 on the road 1-0 37-14 neutral 0-1 9-6 Total 3-0 10-4 neutral (includes bowls) 0-0 14-9 Total 3-0 10-4 neutral (includes bowls) 0-0 15-2 on the road 1-0 12-7 neutral (includes postseason) 0-0 20-13 Total 1-0 47-22 In Games decided by 3 pts or less 1-0 12-10 decided by 3 pts or less 1-0 26-18 4edided by 2 by points or more 2-0 68-4 Leading at halftime 6-0 138-9 1-46 40-points 1-0 178-1 20+ points 1-0			
November 0-0 44-10 December 0-0 11-3 January 0-0 4-6 Total 0-0 4-6 In Conference at at at home 2-0 49-3 on the road 1-0 37-14 neutral 0-1 9-6 Total 3-1 95-23 In Non-Conference at at at home 2-0 36-2 on the road 1-0 14-9 Total 3-0 60-15 Versus Ranked Opponents at at at home 0-0 15-2 on the road 1-0 12-7 neutral (includes postseason) 0-0 20-13 Total 1-0 12-70 decided by 3 pts or less 1-0 22-10 decided by 3 pts or less 1-0 26-18 decided by 2 points or more 4-0 146-71 When Scoring ueating after 3 quarters			
January 0-0 4-6 Total 6-1 155-38 In Conference at home 2-0 49-3 on the road 1-0 37-14 neutral 0-1 9-6 Total 3-1 95-23 In Non-Conference at home 2-0 36-2 on the road 1-0 10-4 neutral (includes bowls) 0-0 14-9 Total 3-0 0-1 Versus Ranked Opponents at home 0-0 15-2 on the road 1-0 12-7 neutral (includes postseason) 0-0 20-13 Total 1-0 47-22 In Games decided by 3 pts or less 1-0 26-18 decided by 3 pts or less 1-0 26-18 decided by 7 pts or less 1-0 7-1 50+ points 1-0 78-1 50+ points 2-0 59-1 20 or fewer points 2-0 10-18 20+ points 1-0 78-1 50+ points 0-0 10-18 20+ points 0-0 10-12-10 (by hand stotal offense 1-0 20-1 1ess than 100 yards rush 0-0 26-18 100+ yards rushing 2-0 15-0 100-yard rusher/receiver 0-0 31-0 100-yard passer 1-0 58-9 400-yards passing 1-0 19-2 500-yard passer 1-0 58-9 400-yards passing 1-0 19-2 500-yard passer 1-0 58-9 400-			
Total 6-1 155-38 In Conference at home 2-0 49-3 on the road 1-0 37-14 neutral 0-1 9-63 Total 3-1 95-23 In Non-Conference at home 2-0 36-2 on the road 1-0 10-4 neutral (includes bowls) 0-0 14-9 Total 3-0 60-15 Versus Ranked Opponents at home 0-0 15-2 on the road 1-0 12-7 neutral (includes postseason) 0-0 20-13 Total 1-0 47-22 In Games decided by 3 pts or less 1-0 12-10 decided by 3 pts or less 1-0 12-10 decided by 28 points or more 2-0 68-4 Leading at halftime 6-0 138-9 Leading ather 3 quarters 6-0 146-7 When Scoring Iess than 20 points 1-0 10-18 20+ points 2-1 145-20 30+ points 1-0	December	0-0	
In Conference at home 2-0 49-3 on the road 1-0 37-14 neutral 0-1 9-6 Total 3-1 95-23 In Non-Conference at at at home 2-0 36-20 on the road 1-0 10-4 neutral (includes bowls) 0-0 14-9 Total 3-0 60-15 Versus Ranked Opponents at home at home 0-0 15-2 on the road 1-0 47-22 In Games - 26-18 decided by 3 pts or less 1-0 27-10 decided by 3 pts or less 1-0 28-18 decided by 4 points or more 4-1 109-12 decided by 4 points or more 2-0 68-44 Leading at halftime 6-0 138-9 Leading at halftime 1-0 78-1 20+ points 1-0 78-1 20+ points 1-0 78-1	January	0-0	4-6
at home 2-0 49-3 on the road 1-0 37-14 neutral 0-1 9-6 Total 3-1 95-23 In Non-Conference at at home 2-0 36-2 on the road 1-0 10-4 neutral (includes bowls) 0-0 14-9 Total 3-0 60-15 Versus Ranked Opponents at home at home 0-0 15-2 on the road 1-0 12-7 neutral (includes postseason) 0-0 20-13 Total 1-0 47-22 In Games decided by 3 pts or less 1-0 26-18 decided by 7 pts or less 1-0 26-18 decided by 28 points or more 2-0 68-4 Leading at halftime 6-0 138-9 Leading athalftime 6-0 138-9 Leading at halftime 6-0 138-10 20+ points 5-1 145-20 30+ points 1-0 78-1 20+ points 2-0 59-1 20+ points 1-0	Total	6-1	155-38
an the road 1-0 37-14 neutral 0-1 9-6 Total 3-1 95-23 In Non-Conference at at home 2-0 36-2 on the road 1-0 10-4 neutral (includes bowls) 0-0 14-9 Total 3-0 60-15 Versus Ranked Opponents at nome at home 0-0 15-2 on the road 1-0 12-7 neutral (includes postseason) 0-0 20-13 Total 1-0 47-22 In Games -0 12-10 decided by 7 pts or less 1-0 26-18 decided by 4 points or more 4-1 109-12 decided by 14 points or more 2-0 68-4 Leading athalftime 6-0 138-9 Leading athalftime 6-0 138-9 Leading athalftime 6-0 18-20 20+ points 1-0 78-1 50+ points 1-0 <td></td> <td></td> <td></td>			
neutral 0-1 9-6 Total 3-1 95-23 In Non-Conference 36-2 at home 2-0 36-2 on the road 1-0 10-4 neutral (includes bowls) 0-0 14-9 Total 3-0 60-15-2 on the road 1-0 12-7 neutral (includes postseason) 0-0 20-13 Total 1-0 47-22 In Games - - decided by 3 pts or less 1-0 26-18 decided by 2 pts or less 1-0 26-18 decided by 2 spoints or more 4-1 109-12 decided by 2 spoints or more 2-0 68-4 Leading athalftime 6-0 138-9 Leading athalftime 6-0 146-7 When Scoring - 145-20 20+ points 1-0 178-1 20+ points 1-0 78-1 20+ points 1-0 78-1 20+ points 0-0			
Total 3-1 95-23 In Non-Conference 36-2 at home 2-0 36-2 on the road 1-0 10-4 neutral (includes bowls) 0-0 14-9 Total 3-0 60-15 Versus Ranked Opponents at home 0-0 15-2 on the road 1-0 12-7 neutral (includes postseason) 0-0 20-13 Total 1-0 47-22 In Games			
In Non-Conference at home 2-0 36-2 at home 2-0 10-4 neutral (includes bowls) 0-0 14-9 Total 3-0 60-15 Versus Ranked Opponents at home 0-0 at home 0-0 15-2 on the road 1-0 12-7 neutral (includes postseason) 0-0 20-13 Total 1-0 47-22 In Games decided by 3 pts or less 1-0 22-10 decided by 7 pts or less 1-0 26-18 decided by 14 points or more 4-1 109-12 decided by 28 points or more 2-0 68-4 Leading at halftime 6-0 138-9 Leading athalftime 6-0 146-7 When Scoring Iess than 20 points 1-0 18 20+ points 5-1 145-20 30+ points 30+ points 1-0 78-1 50+ points 0-0 18-0 When Allowing I 20-2			
at home 2-0 36-2 on the road 1-0 10-4 neutral (includes bowls) 0-0 14-9 Total 3-0 60-15 Versus Ranked Opponents at at at home 0-0 15-2 on the road 1-0 12-7 neutral (includes postseason) 0-0 20-13 Total 1-0 47-22 In Games decided by 3 pts or less 1-0 27-10 decided by 3 pts or less 1-0 26-18 decided by 14 points or more 4-1 109-12 decided by 28 points or more 2-0 68-4 Leading athalftime 6-0 138-9 Leading ather 3 quarters 6-0 146-7 When Scoring Iess than 20 points 1-0 18 20+ points 4-0 124-6 40+ points 5-0 107-6 25+ points 0-0 18-0 When Allowing I 0 10 or fewer points 2-0 59-1<		2-1	95-25
on the road 1-0 10-4 neutral (includes bowls) 0-0 14-9 Total 3-0 60-15 Versus Ranked Opponents at home 0-0 15-2 on the road 1-0 12-7 neutral (includes postseason) 0-0 20-13 Total 1-0 47-22 In Games decided by 3 pts or less 1-0 26-18 decided by 7 pts or less 1-0 26-18 decided by 28 points or more 2-0 68-4 Leading at halftime 6-0 138-9 Leading atfer 3 quarters 6-0 146-7 When Scoring Image: Stan 20 points 1-0 10-18 20+ points 1-0 17-10 78-1 20+ points 1-0 78-1 50+ points 1-0 78-1 20+ points 1-0 78-1 20-0 76-2 25+1 20.0 26-26 With 400+ points 0-0 20-1 26-26 With 400+ yards total		2-0	36-2
neutral (includes bowls) 0-0 14-9 Total 3-0 60-15 Versus Ranked Opponents at home 0-0 15-2 on the road 1-0 12-7 neutral (includes postseason) 0-0 20-13 Total 1-0 47-22 In Games decided by 3 pts or less 1-0 26-18 decided by 7 pts or less 1-0 26-18 decided by 28 points or more 4-1 109-12 decided by 28 points or more 2-0 68-4 Leading at halftime 6-0 138-9 Leading at payarters 6-0 146-7 When Scoring Image: Stan 20 points 1-0 10-18 20+ points 1-0 17-18 20+ points 2-0 59-1 20+ points 1-0 78-1 50+ points 1-0 43-0 60+ points 0-0 107-6 25+ points 0-1 26-26 With 10 or fewer points 2-0 59-1 20-1 26-26			
Total 3-0 60-15 Versus Ranked Opponents at home 0-0 15-2 on the road 1-0 12-7 neutral (includes postseason) 0-0 20-13 Total 1-0 47-22 In Games uecided by 3 pts or less 1-0 26-18 decided by 7 pts or less 1-0 26-18 decided by 14 points or more 4-1 109-12 decided by 28 points or more 2-0 68-4 Leading after 3 quarters 6-0 138-9 Leading after 3 quarters 6-0 146-7 When Scoring uests than 20 points 1-0 10-18 20+ points 1-0 10-18 20+ points 5-1 145-20 30+ points 1-0 78-1 50-6 107-6 25+ points 1-0 78-1 50-7 107-6 25+ points 0-0 18-0 When Allowing 100 72-2 10 or fewer points 2-0 59-1 20-7 107-6		0-0	
at home 0-0 15-2 on the road 1-0 12-7 neutral (includes postseason) 0-0 20-13 Total 1-0 47-22 In Games		3-0	60-15
Initial Initial <t< td=""><td>Versus Ranked Opponents</td><td></td><td></td></t<>	Versus Ranked Opponents		
Institution Image: Product of the second stress Image: Product of the second stress In Games Image: Product of the second stress Image: Product of the second stress decided by 3 pts or less Image: Product of the second stress Image: Product of the second stress decided by 7 pts or less Image: Product of the second stress Image: Product of the second stress decided by 7 pts or less Image: Product of the second stress Image: Product of the second stress decided by 7 pts or less Image: Product of the second stress Image: Product of the second stress decided by 7 pts or less Image: Product of the second stress Image: Product of the second stress decided by 7 pts or less Image: Product of the second stress Image: Product of the second stress decided stress Image: Product of the second stress Image: Product of the second stress generating stress Image: Product of the second stress Image: Product of the second stress Image: Product of the second stress Image: Product of the second stress Image: Product of the second stress Image: Product of the second stress Image: Product of the second stress Image: Product of the second stress Image: Product of the second stress	attionic		
Total 1-0 47-22 In Games decided by 3 pts or less 1-0 12-10 decided by 7 pts or less 1-0 26-18 decided by 14 points or more 4-1 109-12 decided by 28 points or more 2-0 68-4 Leading at halftime 6-0 138-9 Leading after 3 quarters 6-0 146-7 When Scoring 1-0 10-18 20+ points 5-1 145-20 30+ points 4-0 124-6 40+ points 1-0 78-1 50+ points 1-0 43-0 60+ points 0-0 18-0 When Allowing 10 10 r fewer points 20 or fewer points 2-0 59-1 20 or fewer points 5-0 107-6 25 + points 0-1 26-26 With 400+ yards total offense 1-0 20-1 10st fewer points 2-0 59-1 20 or fewer points 2-0 107-6 25 + points 0-1 26-26 With 400+ yards total offense 1-0	on the rout		
In Games decided by 3 pts or less 1-0 12-10 decided by 7 pts or less 1-0 26-18 decided by 14 points or more 4-1 109-12 decided by 28 points or more 2-0 68-4 Leading at halftime 6-0 138-9 Leading after 3 quarters 6-0 146-7 When Scoring Image: Scoring Image: Scoring less than 20 points 1-0 10-18 20+ points 5-1 145-20 30+ points 4-0 124-6 40+ points 1-0 78-1 50+ points 0-0 18-0 When Allowing Image: Scoring. Image: Scoring. 10 or fewer points 2-0 59-1 20 or fewer points 5-0 107-6 25+ points 0-1 26-26 With Image: Scoring. 1-0 400+ yards total offense 1-0 57-2 600+ yards total offense 1-0 20-1 less than 100 yards rushing <td< td=""><td></td><td></td><td></td></td<>			
decided by 3 pts or less 1-0 12-10 decided by 7 pts or less 1-0 26-18 decided by 14 points or more 4-1 109-12 decided by 28 points or more 2-0 68-4 Leading at halftime 6-0 138-9 Leading after 3 quarters 6-0 146-7 When Scoring Image: Comparison of the second seco		1-0	47-22
decided by 7 pts or less 1-0 26-18 decided by 14 points or more 4-1 109-12 decided by 28 points or more 2-0 68-4 Leading at halftime 6-0 138-9 Leading after 3 quarters 6-0 146-7 When Scoring Image: Stan 20 points 1-0 10-18 20+ points 5-1 145-20 30+ points 4-0 124-6 40+ points 1-0 78-1 50+ points 1-0 43-0 60+ points 0-0 18-0 When Allowing Image: Stan 20 59-1 20 or fewer points 2-0 59-1 20 or fewer points 5-0 107-6 25+ points 0-1 26-26 With Image: Stan 100 yards rush 0-0 26-18 100+ yards total offense 1-0 57-2 600+ yards rushing 5-0 107-11 500+ yards total offense 1-0 26-18 100+ yards rushing 5-0 129-20 200+ yards rushing 5-0 59-1 300+ yards rushing		1.0	12 10
decided by 14 points or more 4-1 109-12 decided by 28 points or more 2-0 68-4 Leading at halftime 6-0 138-9 Leading after 3 quarters 6-0 146-7 When Scoring Image: Stan 20 points 1-0 10-18 20+ points 5-1 145-20 30+ points 4-0 124-6 40+ points 1-0 78-1 50+ points 1-0 43-0 60+ points 0-0 18-0 When Allowing Image: Stan 20 points 2-0 59-1 20 or fewer points 2-0 59-1 20 or fewer points 5-0 107-6 25+ points 0-1 26-26 With Image: Stan 100 yards rush 0-0 26-26 With Image: Stan 100 yards rush 0-0 26-18 100-19 200-1 20 or fewer points 5-0 107-11 500+ yards rushing 5-0 107-11 500+ yards total offense 1-0 26-18 100+ yards rushing 2-0 15-0 100+ yar			
decided by 28 points or more 2-0 68-4 Leading at halftime 6-0 138-9 Leading after 3 quarters 6-0 146-7 When Scoring Image: Scoring Image: Scoring less than 20 points 1-0 10-18 20+ points 5-1 145-20 30+ points 4-0 124-6 40+ points 1-0 78-1 50+ points 0-0 18-0 When Allowing 10 10 or fewer points 10 or fewer points 2-0 59-1 20 or fewer points 5-0 107-6 25+ points 0-1 26-26 With 400+ yards total offense 1-0 57-2 600+ yards total offense 1-0 57-2 600+ yards total offense 1-0 20-1 less than 100 yards rush 0-0 26-18 100+ yards rushing 5-0 107-11 500+ yards rushing 5-0 59-1 300+ yards rushing 2-0 15-0 100+ yards rushing 2-0			
Leading at halftime 6-0 138-9 Leading after 3 quarters 6-0 146-7 When Scoring Iess than 20 points 1-0 10-18 20+ points 5-1 145-20 30+ points 4-0 124-6 40+ points 1-0 78-1 50+ points 1-0 43-0 60+ points 0-0 18-0 When Allowing 10 76-1 10 or fewer points 2-0 59-1 20 or fewer points 5-0 107-6 25+ points 0-1 26-26 With 400+ yards total offense 1-0 57-2 600+ yards total offense 1-0 57-2 600+ yards total offense 1-0 20-1 1ess than 100 yards rush 0-0 26-18 100+ yards rushing 5-0 107-11 500+ yards rushing 5-0 59-1 300+ yards rushing 2-0 15-0 100+ yards rushing 5-0 59-1 300+ yards passing 1-0 66-12			
Leading after 3 quarters 6-0 146-7 When Scoring less than 20 points 1-0 10-18 20+ points 5-1 145-20 30+ points 4-0 124-6 40+ points 1-0 78-1 50+ points 1-0 43-0 60+ points 0-0 18-0 When Allowing 10 76-1 10 or fewer points 2-0 59-1 20 or fewer points 5-0 107-6 25+ points 0-1 26-26 With 400+ yards total offense 5-0 107-11 500+ yards total offense 1-0 57-2 600+ yards total offense 1-0 20-1 less than 100 yards rush 0-0 26-18 100+ yards rushing 5-0 197-11 500+ yards rushing 5-0 15-0 100+ yards rushing 5-0 197-11 100+ yards rushing 5-0 59-1 300+ yards rushing 5-0 59-1 100+ yards rushing 5-0 59-1 300+ yar			
When Scoring less than 20 points 1-0 10-18 20+ points 5-1 145-20 30+ points 4-0 124-6 40+ points 1-0 78-1 50+ points 1-0 43-0 60+ points 0-0 18-0 When Allowing 10 76-1 10 or fewer points 2-0 59-1 20 or fewer points 5-0 107-6 25+ points 0-1 26-26 With 400+ yards total offense 5-0 107-11 500+ yards total offense 1-0 57-2 600+ yards total offense 1-0 20-1 less than 100 yards rush 0-0 26-18 100+ yards rushing 6-1 129-20 200+ yards rushing 5-0 59-1 300+ yards rushing 2-0 15-0 100+ yards rushing 2-0 15-0 100-yard rusher 3-0 74-6 100-yard rusher/receiver 0-0 31-0 16-12 400+ yards passing 1-0 5-2			
20+ points 5-1 145-20 30+ points 4-0 124-6 40+ points 1-0 78-1 50+ points 1-0 43-0 60+ points 0-0 18-0 When Allowing 10 or fewer points 2-0 59-1 20 or fewer points 5-0 107-6 25+ points 0-1 26-26 With 400+ yards total offense 5-0 107-11 500+ yards total offense 1-0 57-2 600+ yards total offense 1-0 26-26 With 400+ yards total offense 1-0 57-2 600+ yards total offense 1-0 26-18 100+ yards total offense 1-0 20-1 less than 100 yards rush 0-0 26-18 100+ yards rushing 5-0 59-1 300+ yards rushing 2-0 15-0 100-yard rusher 3-0 74-6 100-yard rusher/receiver 0-0 31-0 1ess than 200 yards passing 1-0 66-12 400+ yards passing 1-0 58-9			
30+ points 4-0 124-6 40+ points 1-0 78-1 50+ points 1-0 43-0 60+ points 0-0 18-0 When Allowing 10 or fewer points 2-0 59-1 20 or fewer points 5-0 107-6 25+ points 0-1 26-26 With 400+ yards total offense 1-0 57-2 600+ yards total offense 1-0 57-2 600+ yards total offense 1-0 26-26 With 400+ yards total offense 1-0 26-26 0 9-1 400+ yards total offense 1-0 26-26 0 9-1 26-26 With 400+ yards total offense 1-0 26-18 100-11 500+ yards total offense 1-0 26-18 100+ yards rushing 5-0 59-1 300+ yards rushing 2-0 15-0 100-yard rusher 3-0 74-6 100-yard rusher 3-0 74-6 100-yard rusher /receiver 0-0 31-0 16-12 <td></td> <td>1-0</td> <td>10-18</td>		1-0	10-18
40+ points 1-0 78-1 50+ points 1-0 43-0 60+ points 0-0 18-0 When Allowing 10 or fewer points 2-0 59-1 20 or fewer points 5-0 107-6 25+ points 0-1 26-26 With 400+ yards total offense 5-0 107-11 500+ yards total offense 1-0 57-2 600+ yards total offense 1-0 20-1 less than 100 yards rush 0-0 26-18 100+ yards rushing 6-1 129-20 200+ yards total offense 1-0 20-1 100+ yards rushing 5-0 59-1 100+ yards rushing 6-1 129-20 200+ yards rushing 5-0 59-1 200+ yards rushing 2-0 15-0 100-yard rusher 3-0 74-6 100-yard rusher 3-0 74-6 100-yard rusher 3-0 74-6 100-yard rusher /receiver 0-0 31-0 10 10-1 10-1 1ess than 200 yards passing 1-0 66-12 400+ yards passing 1-0 58-9	20+ points	5-1	145-20
50+ points 1-0 43-0 60+ points 0-0 18-0 When Allowing 10 or fewer points 5-0 107-6 20 or fewer points 5-0 107-6 25+ points 0-1 26-26 With 400+ yards total offense 5-0 107-11 500+ yards total offense 1-0 57-2 600+ yards total offense 1-0 27-2 600+ yards total offense 1-0 26-26 With 400+ yards total offense 1-0 57-2 600+ yards total offense 1-0 26-18 100+ yards total offense 1-0 26-18 100+ yards rushing 5-0 59-1 200+ yards rushing 5-0 59-1 300+ yards rushing 2-0 15-0 100-yard rusher 3-0 74-6 100-yard rusher 3-0 74-6 100-yard rusher/receiver 0-0 31-0 16est than 200 yards passing 1-0 16est 2 400+ yards passing 1-0 58-9 400-yard passer 1-0 58-9 400- yard passer			
60+ points 0-0 18-0 When Allowing 10 or fewer points 2-0 59-1 20 or fewer points 5-0 107-6 25+ points 0-1 26-26 With 400+ yards total offense 1-0 57-2 600+ yards total offense 1-0 27-2 600+ yards total offense 1-0 20-1 less than 100 yards rush 0-0 26-18 100+ yards rushing 6-1 129-20 200+ yards rushing 5-0 59-1 300+ yards rushing 2-0 15-0 100-yard rusher 3-0 74-6 100-yard rusher/receiver 0-0 31-0 less than 200 yards pass 4-1 36-10 300+ yards passing 1-0 66-12 400+ yards passing 1-0 58-9 400- yard passer 1-0 58-9 400-yard passer 1-0 55-2 500-yard passer 0-0 3-0 300-yard passer 0-0 3-0			
When Allowing 10 or fewer points 2-0 59-1 20 or fewer points 5-0 107-6 25 + points 0-1 26-26 With			
10 or fewer points 2-0 59-1 20 or fewer points 5-0 107-6 25 + points 0-1 26-26 With		0-0	18-0
20 or fewer points 5-0 107-6 25+ points 0-1 26-26 With		2_0	50_1
25+ points 0-1 26-26 With 400+ yards total offense 5-0 107-11 500+ yards total offense 1-0 57-2 600+ yards total offense 1-0 20-1 less than 100 yards rush 0-0 26-18 100+ yards rushing 6-1 129-20 200+ yards rushing 5-0 59-1 300+ yards rushing 2-0 15-0 100-yard rusher 3-0 74-6 100-yard rusher/receiver 0-0 31-0 less than 200 yards pass 4-1 36-10 300+ yards passing 1-0 66-12 400+ yards passing 1-0 19-2 500+ yards passing 1-0 19-2 500- yard passer 1-0 58-9 400-yard passer 1-0 58-9 400-yard passer 0-0 3-0 no turnovers 2-0 35-2 When Allowing Iess than 200 total yards 1-0 less than 200 total yards 1-0 26-1			
With 400+ yards total offense 5-0 107-11 500+ yards total offense 1-0 57-2 600+ yards total offense 1-0 20-1 less than 100 yards rush 0-0 26-18 100+ yards rushing 6-1 129-20 200+ yards rushing 5-0 59-1 300+ yards rushing 2-0 15-0 100-yard rusher 3-0 74-6 100-yard rusher/receiver 0-0 31-0 less than 200 yards pass 4-1 36-10 300+ yards passing 1-0 66-12 400+ yards passing 1-0 19-2 500+ yards passing 1-0 19-2 500+ yards passing 0-0 3-0 300-yard passer 1-0 58-9 400-yard passer 1-0 58-9 400-yard passer 0-0 3-0 no turnovers 2-0 35-2 When Allowing I I less than 200 total yards 1-0 26-1			
500+ yards total offense 1-0 57-2 600+ yards total offense 1-0 20-1 less than 100 yards rush 0-0 26-18 100+ yards rushing 6-1 129-20 200+ yards rushing 5-0 59-1 300+ yards rushing 2-0 15-0 100-yard rusher 3-0 74-6 100-yard rusher/receiver 0-0 31-0 less than 200 yards pass 4-1 36-10 300+ yards passing 1-0 66-12 400+ yards passing 1-0 19-2 500+ yards passing 0-0 3-0 300-yard passer 1-0 58-9 400-yard passer 1-0 15-2 500-yard passer 0-0 3-0 no turnovers 2-0 35-2 When Allowing Iess than 200 total yards 1-0 less than 200 total yards 1-0 26-1 less than 300 total yards 3-0 90-4 less than 400 total yards 6-0 134-17 400+ y			
600+ yards total offense 1-0 20-1 less than 100 yards rush 0-0 26-18 100+ yards rushing 6-1 129-20 200+ yards rushing 5-0 59-1 300+ yards rushing 2-0 15-0 100-yard rusher 3-0 74-6 100-yard rusher/receiver 0-0 31-0 less than 200 yards pass 4-1 36-10 300+ yards passing 1-0 66-12 400+ yards passing 1-0 19-2 500+ yards passing 0-0 3-0 300-yard passer 1-0 58-9 400-yard passer 1-0 58-9 400-yard passer 0-0 3-0 300-yard passer 0-0 3-0 no turnovers 2-0 35-2 When Allowing Iess than 200 total yards 1-0 less than 200 total yards 1-0 26-1 less than 400 total yards 6-0 134-17 400+ yards total offense 0-1 21-21 less than 100 ya		5-0	107-11
less than 100 yards rush 0-0 26-18 100+ yards rushing 6-1 129-20 200+ yards rushing 5-0 59-1 300+ yards rushing 2-0 15-0 100-yard rusher 3-0 74-6 100-yard rusher 0-0 31-0 less than 200 yards pass 4-1 36-10 300+ yards passing 1-0 66-12 400+ yards passing 1-0 19-2 500+ yards passing 0-0 3-0 300-yard passer 1-0 58-9 400-yard passer 1-0 15-2 500-yard passer 0-0 3-0 300-yard passer 0-0 3-0 no turnovers 2-0 35-2 When Allowing Iess than 200 total yards 1-0 less than 200 total yards 1-0 26-1 less than 300 total yards 3-0 90-4 less than 400 total yards 6-0 134-17 400+ yards total offense 0-1 21-21 less than 100 yards rush	500+ yards total offense	1-0	57-2
100+ yards rushing 6-1 129-20 200+ yards rushing 5-0 59-1 300+ yards rushing 2-0 15-0 100-yard rusher 3-0 74-6 100-yard rusher/receiver 0-0 31-0 less than 200 yards pass 4-1 36-10 300+ yards passing 1-0 66-12 400+ yards passing 1-0 19-2 500+ yards passing 0-0 3-0 300-yard passer 1-0 58-9 400-yard passer 1-0 15-2 500-yard passer 0-0 3-0 300-yard passer 0-0 3-0 no turnovers 2-0 35-2 When Allowing I I Iess than 200 total yards 1-0 26-1 less than 300 total yards 3-0 90-4 less than 400 total yards 6-0 134-17 400+ yards total offense 0-1 21-21 less than 100 yards rush 3-0 86-5 100+ yards rush 3-1			
200+ yards rushing 5-0 59-1 300+ yards rushing 2-0 15-0 100-yard rusher 3-0 74-6 100-yard rusher/receiver 0-0 31-0 less than 200 yards pass 4-1 36-10 300+ yards passing 1-0 66-12 400+ yards passing 1-0 19-2 500+ yards passing 0-0 3-0 300-yard passer 1-0 58-9 400-yard passer 1-0 15-2 500-yard passer 0-0 3-0 300-yard passer 0-0 3-0 no turnovers 2-0 35-2 When Allowing I Iess than 200 total yards less than 200 total yards 1-0 26-1 less than 300 total yards 3-0 90-4 less than 400 total yards 6-0 134-17 400+ yards total offense 0-1 21-21 less than 100 yards rush 3-0 86-5 100+ yards rush 3-1 69-33	less than 100 yards rush		
300+ yards rushing 2-0 15-0 100-yard rusher 3-0 74-6 100-yard rusher/receiver 0-0 31-0 less than 200 yards pass 4-1 36-10 300+ yards passing 1-0 66-12 400+ yards passing 1-0 19-2 500+ yards passing 0-0 3-0 300-yard passer 1-0 58-9 400-yard passer 1-0 15-2 500-yard passer 0-0 3-0 300-yard passer 0-0 3-0 no turnovers 2-0 35-2 When Allowing I 1-0 less than 200 total yards 1-0 26-1 less than 300 total yards 3-0 90-4 less than 400 total yards 6-0 134-17 400+ yards total offense 0-1 21-21 less than 100 yards rush 3-0 86-5 100+ yards rush 3-1 69-33			
100-yard rusher 3-0 74-6 100-yard rusher/receiver 0-0 31-0 less than 200 yards pass 4-1 36-10 300+ yards passing 1-0 66-12 400+ yards passing 1-0 19-2 500+ yards passing 0-0 3-0 300-yard passer 1-0 58-9 400-yard passer 1-0 15-2 500-yard passer 0-0 3-0 no turnovers 2-0 35-2 When Allowing Iess than 200 total yards 1-0 26-1 less than 200 total yards 3-0 90-4 Iess than 300 total yards 6-0 134-17 400+ yards total offense 0-1 21-21 Iess than 100 yards rush 3-0 86-5 100+ yards rush 3-1 69-33 -1 69-33 -1			
100-yard rusher/receiver 0-0 31-0 less than 200 yards pass 4-1 36-10 300+ yards passing 1-0 66-12 400+ yards passing 1-0 19-2 500+ yards passing 0-0 3-0 300-yard passer 1-0 58-9 400-yard passer 1-0 15-2 500-yard passer 0-0 3-0 no turnovers 2-0 35-2 When Allowing I Iess than 200 total yards less than 200 total yards 1-0 26-1 less than 300 total yards 3-0 90-4 less than 400 total yards 6-0 134-17 400+ yards total offense 0-1 21-21 less than 100 yards rush 3-0 86-5 100+ yards rush 3-1 69-33			
less than 200 yards pass 4-1 36-10 300+ yards passing 1-0 66-12 400+ yards passing 1-0 19-2 500+ yards passing 0-0 3-0 300-yard passer 1-0 58-9 400-yard passer 1-0 15-2 500-yard passer 0-0 3-0 no turnovers 2-0 35-2 When Allowing Iess than 200 total yards 1-0 26-1 less than 200 total yards 3-0 90-4 Iess than 400 total yards 6-0 134-17 400+ yards total offense 0-1 21-21 Iess than 100 yards rush 3-0 86-5 100+ yards rush 3-1 69-33 -5 -5			
300+ yards passing 1-0 66-12 400+ yards passing 1-0 19-2 500+ yards passing 0-0 3-0 300-yard passer 1-0 58-9 400-yard passer 1-0 15-2 500-yard passer 0-0 3-0 no turnovers 2-0 35-2 When Allowing Iess than 200 total yards 1-0 26-1 less than 200 total yards 3-0 90-4 184-17 400+ yards total offense 0-1 21-21 21-21 less than 100 yards rush 3-0 86-5 100+ yards rush 3-1 69-33			
400+ yards passing 1-0 19-2 500+ yards passing 0-0 3-0 300-yard passer 1-0 58-9 400-yard passer 1-0 15-2 500-yard passer 0-0 3-0 no turnovers 2-0 35-2 When Allowing Iess than 200 total yards 1-0 26-1 less than 200 total yards 3-0 90-4 Iess than 400 total yards 6-0 134-17 400+ yards total offense 0-1 21-21 Iess than 100 yards rush 3-0 86-5 100+ yards rush 3-1 69-33			
500+ yards passing 0-0 3-0 300-yard passer 1-0 58-9 400-yard passer 1-0 15-2 500-yard passer 0-0 3-0 no turnovers 2-0 35-2 When Allowing I 1-0 26-1 less than 200 total yards 1-0 26-1 less than 300 total yards 3-0 90-4 less than 400 total yards 6-0 134-17 400+ yards total offense 0-1 21-21 less than 100 yards rush 3-0 86-5 100+ yards rush 3-1 69-33		1-0	
300-yard passer 1-0 58-9 400-yard passer 1-0 15-2 500-yard passer 0-0 3-0 no turnovers 2-0 35-2 When Allowing less than 200 total yards 1-0 26-1 less than 300 total yards 3-0 90-4 less than 400 total yards 6-0 134-17 400+ yards total offense 0-1 21-21 less than 100 yards rush 3-0 86-5 100+ yards rush 3-1 69-33		0-0	
500-yard passer 0-0 3-0 no turnovers 2-0 35-2 When Allowing less than 200 total yards 1-0 26-1 less than 300 total yards 3-0 90-4 less than 400 total yards 6-0 134-17 400+ yards total offense 0-1 21-21 less than 100 yards rush 3-0 86-5 100+ yards rush 3-1 69-33	300-yard passer	1-0	58-9
no turnovers 2-0 35-2 When Allowing less than 200 total yards 1-0 26-1 less than 300 total yards 3-0 90-4 less than 400 total yards 6-0 134-17 400+ yards total offense 0-1 21-21 less than 100 yards rush 3-0 86-5 100+ yards rush 3-1 69-33		1-0	15-2
When Allowing I-0 26-1 less than 200 total yards 3-0 90-4 less than 300 total yards 6-0 134-17 400+ yards total offense 0-1 21-21 less than 100 yards rush 3-0 86-5 100+ yards rush 3-1 69-33			
less than 200 total yards 1-0 26-1 less than 300 total yards 3-0 90-4 less than 400 total yards 6-0 134-17 400+ yards total offense 0-1 21-21 less than 100 yards rush 3-0 86-5 100+ yards rush 3-1 69-33		2-0	35-2
less than 300 total yards 3-0 90-4 less than 400 total yards 6-0 134-17 400+ yards total offense 0-1 21-21 less than 100 yards rush 3-0 86-5 100+ yards rush 3-1 69-33		1.0	26.1
less than 400 total yards 6-0 134-17 400+ yards total offense 0-1 21-21 less than 100 yards rush 3-0 86-5 100+ yards rush 3-1 69-33			
400+ yards total offense 0-1 21-21 less than 100 yards rush 3-0 86-5 100+ yards rush 3-1 69-33			
less than 100 yards rush 3-0 86-5 100+ yards rush 3-1 69-33			
100+ yards rush 3-1 69-33			
	less than 100 yards pass	1-0	27-1
less than 200 yards pass 4-1 87-9		4-1	87-9
less than 300 yards pass 6-1 142-25			
300+ yards pass 0-0 13-13	300+ yards pass	0-0	13-13

Alexander's total was the highest by a Sooner since LB Travis Lewis had 19 vs. Texas (10/11/08) and are the most by a Big 12 player this season. LB Frank Shannon had a career-high 16 tackles • and also forced the first fumble of his career. DL Chuka Ndulue set a career high with 15 tackles. • The last time an OU defensive lineman had double-digit tackles was Jeremy Beal with 10 against Oklahoma State (11/28/10). • Ndulue's 15 tackles were the most by a Sooner defensive end since Reggie Barnes had 15 vs. Colorado (10/27/90). **Bell as the Starter** QB Blake Bell has completed over 64 percent of his

- passes in his first five starts, throwing eight TDs and three INTs, averaging 7.12 yards per attempt. **BELL'S GAME-BY-GAME STARTS** Opp. Yards Comp./Att. (%) TD INT Rate 202.4 Tulsa 413 27/37 (73.0%) 4 0 160.3 Notre Dame 232 22/30 (73.3%) 2 0
- TCU 152 20/31 (64.5%) 0 0 105.7 133 73.7 Texas 12/26 (46.2%) 0 2 Kansas 131 15/25 (60.0%) 2 122.4 1 TOTALS 1061 96/149 (65.3%) 8 3 137.9
- On the year, Bell is fifth in the conference in pass efficiency (136.6) and seventh in both total offense (185.7) and passing yards per game (157.0).
- In 2013, Bell has 13 runs of 10 yards or more, while fellow QB Trevor Knight has eight of his own. OU QBs had four runs of 10+ yards during the entire 2012 season.

Takeaways From TCU

.

- OU started 5-0 for the ninth time under Stoops, including three times in the last four years, with a 20-17 win over TCU (10/5).
- Dating back to the Notre Dame game (9/28/13) and into the third quarter against TCU (10/5), Oklahoma's defense forced 10 straight three-andouts. That's the longest streak by OU since at least before the 2003 season (drive charts not readily available prior to 2003 season).
- TCU ran just 53 plays, the fewest by an OU foe since Oklahoma State (11/28/09) ran 52.

Notes from Notre Dame

- OU started 4-0 for the ninth time under Stoops, including three times in the last four years, after a 35-21 win at Notre Dame (9/28).
 OU is now 2-9 all-time against Notre Dame,
- recording its first win against the Fighting Irish since a 40-0 win on Oct. 27, 1956. OU became the first current member of the Big 12
- to defeat Notre Dame since Texas posted a 21-17 win in the Cotton Bowl (1/1/70).

The victory snapped Notre Dame's 10-game home winning streak.

Defense Leads the Way at ND

•

•

.

.

- Oklahoma entered the Notre Dame game (9/28) with three INTs on the season and had three in the first half. The last time OU had three INTs in a game was last year vs. Texas Tech (10/6/12).
- LBs Corey Nelson and Frank Shannon each tallied the first INTs of their careers, while DB Julian Wilson had the second of his season and career.
- Nelson returned his INT 24 yards for a touchdown. It was the first INT for a TD by OU since Javon Harris returned a pick 46 yards against Texas Tech (10/6/12) and the first by an OU LB since Curtis Lofton's 45-yard return against Utah St. (9/15/07).
- With interceptions by Nelson and Shannon, it marked the first time OU had multiple linebackers with an INT in the same game since Ryan Reynolds and Keenan Clayton did it against BYU (9/5/09).

Avenging the Loss

Dating back to the 2009 season, Oklahoma has won nine straight games over opponents that it lost to in the previous season.

 Date
 Result
 Opponent
 Date
 Result

 10/17/09
 L,13-16
 Texas
 10/02/10
 W,28-20

 11/07/09
 L,3-10
 Nebraska
 12/04/10
 W,23-20

 11/21/09
 L,13-41
 Texas Tech
 11/13/10
 W,45-7

 10/02/10
 L,27-36
 Missouri
 09/24/11
 W,38-28

 10/06/10
 L,19-33
 Texas A&M
 11/05/11
 W,41-20

 10/22/11
 L,38-45
 Baylor
 11/10/12
 W,42-34

 12/03/11
 L,10-44
 Oklahoma S: 11/24/12
 W,51-48

 10/27/12
 L,13-30
 Notre Dam: 09/28/13
 W,35-21

Notes on Bell's Historic First Start

- Redshirt junior QB Blake Bell made the first start of his career against Tulsa (9/14) and completed 27 of 37 passes for 413 yards and four touchdowns, all career highs. He also ran 10 times for 24 yards.
- Bell's 413 pass yards were the most by an OU QB in his first career start, passing Sam Bradford's record of 363 yards vs. North Texas (9/1/07).

MOST PASS YARDS, FIRST START AT OU

Yds.	Player	Opponent	C/A	TD	INT
413	Blake Bell	Tulsa (9/14/13)	27/37	4	0
363	Sam Bradford	No. Texas (9/1/07)	39/60	4	0
353	Josh Heupel	Indiana St. (9/11/99)	31/40	5	1
343	Jason White	Baylor (10/20/01)	52/73	5	1
286	Landry Jones	ldaho St. (9/12/09)	23/33	4	0

Bell's 437 yards of total offense (413 pass, 24 rush) was the ninth-highest total in OU history. He joins Landry Jones and Sam Bradford as the only three OU players with 430 yards of total offense or more. The four passing touchdowns are tied for the most by a Big 12 player this season.

STOOPS' ERA DEFENSIVE TDs	• B
2013	1
Geneo Grissom 54-yd INT vs. Texas (10/12)	-
Corey Nelson 24-yd INT at Notre Dame (9/28)	a
	h
2012	• B
Javon Harris	f
	-
2011	J
Jamell Fleming 56-yd FR vs. Texas (10/8)	
David King	C
Demontre Hurst 55-yd INT vs. Texas (10/8)	Soor
Tom Wort	• 0
	u
Tony Jefferson22-yd INT vs. Connecticut (1/1/11)	t
Jamell Fleming 55-yard INT vs. Connecticut (1/1/11)	t
Ronnell Lewis 12-yard INT at Baylor (11/20)	• 0
2009	
Brian Jackson52-yard FR vs. Texas A&M (11/14)	g
Dominique Franks 85-yard INT at Kansas (10/24)	T
Frank Alexander FR in end zone vs. Idaho State (9/12)	300
	Date
2008	
Dominque Franks 39-yard FR at Texas A&M (11/8)	11/13/
Dominque Franks 18-yard INT vs. Nebraska (11/1)	08/30/
	11/23/
2007	
Lendy Holmes 63-yard INT vs. Texas Tech (11/17)	11/08/
Curtis Lofton	10/09/
Curtis Lofton 45-yard INT vs. Utah State (9/15)	11/20/
Reggie Smith	
Nic Harris	11/26/
	09/15/
2006	11/24/
Marcus Walker 33-yd. INT vs. Boise State (1/1/07)	11/08/
Reggie Smith	
Zach Latimer22-yd. INT vs. Middle Tenn. St. (9/23)	10/16/
	09/08/
2005	10/13/
Chijioke Onyenegecha63-yd. INT vs. Neb. (10/29)	
D.J. Wolfe 65-yd. INT vs. Kansas (10/15)	08/31/
Clint Ingram 48-yd. INT vs. Tulsa (9/10)	09/07/
2004	OU B
Lance Mitchell	
	• 0
2003	v
Derrick Strait 17-yd. FR vs. Texas A&M (11/8)	
Jonathan Jackson21-yd. INT vs. Texas (10/11)	n
Eric Bassey	ii
	• A
	5
Derrick Strait	
Antonio Perkins	p
Michael Hawkins	h
Eric Bassey45-yd. FR vs. Alabama (9/7)	S
2001	
2001 Taddy Lohman 2 yed INT ye Tayae (10/6)	p
Teddy Lehman	1
Roy Williams18-yd. FR vs. Kansas State (9/29)Cory Heinecke69-yd. FR vs. Air Force (9/1)	
Rocky Calmus 14-yd. FR vs. North Carolina (8/25)	Soor
Derrick Strait	
	• V
2000	9
J.T. Thatcher	iı
Torrance Marshall 41-yd. INT vs. Texas A&M (11/11)	
Derrick Strait	• 0
Rocky Calmus	• 0
Roy Williams	0
	• 0
1999	
Mike Woods43-yd. INT vs. Oklahoma State (11/27)	1
	n

- Bell's 281 passing yards in the first half were the 11th most in a first half by a Sooner guarterback and second-most by an OU QB in the first half of his first career start.
- Bell became the fourth OU guarterback to throw for over 400 yards in a game, joining Landry Jones, Sam Bradford and Josh Heupel.

ners Rush for Over 300 Yards

- OU is 15-0 when rushing for over 300 yards under Stoops. The Sooners totaled 305 yards in the opener against ULM (8/31) and followed that with 316 against West Virginia (9/7).
 - OU recorded back-to-back 300-yard rushing games for the first time since doing so against Texas (321) and Baylor (397) in October 1997.

D-YARD RUSHING GAMES UNDER STOOPS

Date	Opponent	Att.	Yds.	Avg.	TD
11/13/99	lowa State	39	301	7.7	2
08/30/02	Tulsa	42	378	9.0	4
11/23/02	Texas Tech	61	329	5.4	5
11/08/03	Texas A&M	61	342	5.6	5
10/09/04	Texas	52	301	5.8	1
11/20/04	Baylor	47	302	6.4	3
11/26/05	Oklahoma St.	43	354	8.2	3
09/15/07	Utah State	39	343	8.8	3
11/24/07	Oklahoma St.	56	307	5.5	3
11/08/08	Texas A&M	38	328	8.6	4
10/16/10	lowa State	56	325	5.8	4
09/08/12	Florida A&M	41	349	8.5	8
10/13/12	Texas	51	343	6.7	6
08/31/13	ULM	50	305	6.1	1
09/07/13	West Virginia	57	316	5.5	0

Beats WVU in Big 12 Opener

- Oklahoma opened the 2013 Big 12 schedule with a 16-7 win over West Virginia (9/7). OU is now 4-2 all-time against WVU and 3-1 vs. them in Norman.
- After combining for 99 points last season in a 50-49 OU win, OU and WVU combined for 23 points. The 76-point differential is the secondhighest in back-to-back seasons against the same opponent since going for a combined 90 points against Nebraska in 2008 followed by a 13-point combined output in 2009.

ners Win Season Opener

- With a 34-0 win over ULM (8/31), OU moved to 91-22-6 all-time in season openers and 48-9-5 in home openers overall.
- OU is 13-2 in season openers under Bob Stoops.
- OU is 5-0 under Stoops in the month of August, outscoring foes by a combined 206-32 margin.
- OU forced six three-and-outs. Of ULM's 15 drives, 11 were four plays or fewer and none went for more than eight plays.

- OU held ULM QB Kolton Browning, the preseason Sun Belt Offensive Player of the Year, to 128 yards passing and no touchdowns. Browning totaled 131 yards of total offense vs. OU after averaging 295 yards last season.
- OU held ULM to 38 rushing yards, the lowest total by an OU opponent since Texas (10/8/11) had 36 yards.

Shutouts Under Stoops

With the season-opening 34-0 win over ULM (8/31), OU has 14 shutouts under Bob Stoops.

Date	Opponent	Score
09/11/99	Indiana State	49-0
11/06/99	Missouri	37-0
11/03/01	Tulsa	58-0
08/30/02	Tulsa	37-0
09/14/02	UTEP	68-0
11/08/03	Texas A&M	77-0
10/09/04	Texas	12-0
11/20/04	Baylor	35-0
09/23/06	Middle Tenn. State	59-0
09/12/09	Idaho State	64-0
09/19/09	Tulsa	45-0
11/28/09	Oklahoma State	27-0
10/16/10	Iowa State	52-0
08/31/13	ULM	34-0

Knight Wins in Sooners' Debut

- QB Trevor Knight started for OU against ULM (8/31), becoming the first freshman to get the nod in a season opener since Sam Bradford started in a 79-10 win vs. North Texas (9/1/07).
- Knight was the 14th freshman QB overall to start a game at Oklahoma, and the fourth to start a season opener.

OU FRESHMAN QBS TO WIN A SEASON OPENER Trevor Knight San Antonio, Texas **RS-Freshman** 34-0 vs. ULM (8/31/13) Rush: 13-103, Pass: 3 TDs W

Sam Bradford Oklahoma City, Okla. **RS-Freshman** W 79-10 vs. N. Texas (9/1/07) Pass: 21-23, 363 yds, 3 TDs

Dallas, Texas RS-Freshman **Eric Moore** 38-22 vs. San Diego St. (9/9/95) Pass: 11-22, 143 yds W

Steve Collins Ennis, Texas RS-Freshman W 73-3 vs. NM St. (9/2/89) Pass: 3-6, 18 yards

- Against ULM, Knight ran 13 times for 103 yards and was 11-28 passing for 86 yards and 3 TDs.
- Knight became the second QB under Stoops to run for 100 yards, joining Jason White who had 117 yards on 12 rushes at Kansas (10/13/01).
- Knight is the first OU freshman QB to rush for 100 yards since Steven Collins had 135 yards vs. Kansas State (11/11/89).

- Knight's 103 rushing yards were the second-most by an OU QB in his first-career start behind Steve Davis's 110 yards vs. Baylor (9/15/73).
- Knight is the 10th player and third QB in Sooner history to rush for 100+ yards in a career debut.
- Knight's three TD passes tied Sam Bradford for the most by an OU freshman QB in a debut.

About the Offense

- Under Stoops, OU has produced career leaders in passing, receiving, total offense and all-purpose yards, four top-10 career rushers and season record holders in rushing, passing, total offense and receiving yards.
- Stoops' teams have set over 65 school records.
- OU has scored in 195 straight games (11/7/98).
- Since Stoops' arrival, Oklahoma has scored 7,054 points - an average of 36.5 per game.
- OU is the highest-scoring team in history. The Sooners have 32,692 points in 1,201 games, while Nebraska is next with 31,602 points in 1,254 games.

Big Plays for the "Claymaker"

- Senior RB Brennan Clay ranks sixth in the Big 12 with 70.9 rushing yards per game.
- Against TCU (10/5), Clay had a 76-yard TD run and finished with 111 yards on nine carries to earn the third 100-yard game of his career and second of the season.
- The 76-yard run was the longest of Clay's career, surpassing a 41-yarder he had last year against Kansas (10/20/12). It was also the longest run by an OU player since Damien Williams' 95-yard run last year vs. Texas (10/13/12).
- With a 33-yard rush in the first quarter against West Virginia (9/7), Brennan Clay eclipsed the 1,000-yard career rush mark, becoming the 70th Sooner to do so. Clay finished with 22 rushes for a career-high 170 yards on the night.
- The previous career best of 157 rushing yards by Clay came last year at lowa State (11/3/12).
- The 170 yards were the most by a Sooner since DeMarco Murray went for 208 yards in the season opener against Utah State (9/4/10).

Reynolds Joins 1,000-Yard Club

- Jaz Reynolds became the 29th OU player with 1,000 career receiving yards, doing so on an 82yard completion against Tulsa (9/14). Reynolds has 1,124 yards in his career.
- Reynolds' 109-yard receiving total was his third career 100-yard game and first since catching seven passes for 114 yards at Baylor (11/19/11).
- Reynolds' 82-yard reception was the longest non-scoring catch, and fifth longest non-scoring play, in Sooner history.

- Reynolds' reception was OU's longest since Cameron Kinney caught an 86-yard pass thrown by Landry Jones at Oklahoma State (11/27/10).
- The 82-yard reception was the second-longest all-time at Owen Field behind an 86-yard catch by Wahoo McDaniel vs. West Virginia (9/27/58).

Williams Over 1,000 Career Yards

- Senior RB Damien Williams rushed for 66 yards on 16 carries against ULM (8/31) to go over the 1,000 yard mark for his career, becoming the 69th Sooner to do so.
- He ranks second on the team with 52.5 rushing yards per game.

About the Defense

- OU has forced at least one turnover in 167 of 193 games over the last 15 seasons - 86.5% of games played in that span.
- The Sooner defense has at least one interception in 73.1% of its games (141 of 193) under Stoops.
- Under Stoops, the OU defense has given up an average of just 18.8 points per game.
- DE Charles Tapper is fourth in the Big 12 with 0.64 sacks per game and 12th with 0.86 TFL per contest ... DB Zack Sanchez has broken up 1.43 passes per game to rank fourth ... LB Frank Shannon ranks 10th with 7.4 tackles per game

Stoops Guides Defense

- OU associate head coach and defensive coordinator Mike Stoops is back for his second season on the coaching staff after previously guiding the OU 'D' from 1999-03.
- With the shutout in the 2013 opener over ULM, Stoops' defenses have posted six shutouts, including five in his first stint in Norman.
- In his first stint at OU, four of Stoops' five defenses finished No. 7 or better nationally in scoring defense and top 10 for total defense.
- From 2000-03, Stoops' defenses also finished in the top 25 in pass defense and rush defense every season and in pass efficiency defense and turnovers forced twice.
- In addition, Stoops is the only coach to have an athlete win both the Nagurski and Thorpe awards in the same season, doing so twice with Roy Williams in 2001 and Derrick Strait in 2003.

Defensive TDs at 45 in Stoops Era

- Oklahoma has recorded 45 defensive touchdowns under Bob Stoops.
 - Thirteen TDs have come via fumble return.
- The defense has scored at least one touchdown in all of Stoops' 15 seasons.

About the Special Teams

Oklahoma's special teams under Bob Stoops ...

- There have been 30 special teams touchdowns, which have come via five different kinds of plays -- punt returns, fake field goals, blocked punts, kickoff returns and a fake punt. Special teams also owns five safeties in that span and a defensive PAT.
- Oklahoma has returned eight kickoffs and 18 punts for touchdowns and has blocked 30 kicks.

Many Happy Returns

Information on returns during the Stoops era ...

- Kickoff Returns --123 returns of 25 yards or more with eight touchdowns.
- Punt Returns -- 77 returns of 15 or more yards with 18 touchdowns.
- Interception Returns -- 99 returns of 10 or more yards with 26 touchdowns.
- Fumble Returns -- 10 returns of 15 or more yards with 12 touchdowns.

Hunnicutt Through the Uprights

 Having made 15 of 16 field goals this year, junior kicker Michael Hunnicutt is tied for second in the FBS in field goals made.

MOST FIELD GOALS MADE, FBS PLAYERS

Player	Team	FGM	FGA	PCT.
Ryan Bustin	Texas Tech	16	19	.842
Michael Hunnicutt	Oklahoma	15	16	.938
Zane Gonzalez	Arizona St.	15	18	.833
Brad Craddock	Maryland	13	16	.813
Vincenzo D'Amato	Cal	13	15	.867

 Of players with at least 11 field goal attempts this year, no one has made a higher percentage than Hunnicutt's mark of 93.8 percent.

BEST FIELD GOAL PCT., MIN. 11 ATT.

Player	Team	FGM	FGA	PCT.
Michael Hunnicutt	Oklahoma	15	16	.938
Jeremiah Detmer	Toledo	12	13	.923
Chase Hover	SMU	12	13	.923
Jake Elliott	Memphis	11	12	.917
Jared Roberts	Colorado St.	11	12	.917

- Hunnicutt also ranks fourth in the Big 12 with 9.4 points per game.
- With two field goals against Texas (10/12), he now has 17 multi-field goal games in his career, extending his own school record. He has made at least two field goals in his last seven games.
- With a 39-yard field goal in the first quarter against TCU (10/5), Hunnicutt set the Oklahoma school record with his 49th career field goal. It broke a tie he held with Tim Duncan (1999-01) and Tim Lashar (1983-86).
- Hunnicutt is now 53-61 (.869) for his career on field goals.



SPECIAL TEAMS SCORING PLAYS

During the Stoops era ...

2013

• J. Wade XP Block, A. Colvin 98-yard Def. PAT at Kansas (10/19) (2 pts.) • Matt Dimon blocked punt at Kansas (10/19) (safety)

<u>2012</u>

Jalen Saunders 81-yard PR vs. Oklahoma State (11/24) (TD)
Justin Brown 90-yard PR vs. Kansas (10/20) (TD)
Roy Finsh 100-yard KOR vs. Kansas (10/20) (TD)

2010

Fumble on KOR out of end zone at Baylor (11/20) (safety)
 Corey Nelson blocked punt at Texas A&M (11/6) (safety)
 Javon Harris blocked punt vs. Colorado (10/30) (safety)

2009

• R. Broyles 87-yd. PR vs. Oklahoma State (11/28) (TD)

2008

• Ryan Broyles 68-yard PR vs. Kansas State (10/25) (TD)

2007

DeMarco Murray 91-yard KOR vs. Baylor (11/10) (TD)
 DeMarco Murray 81-yard KOR vs. Tulsa (9/20) (TD)

2006

Juaquin Iglesias 88-yard KOR vs. Baylor (11/18) (TD)
 Jason Carter blocked punt vs. Missouri (10/28) (safety)
 Reggie Smith 61-yard PR vs. Middle Tenn. (9/23) (TD)

2004

Mark Clayton 50-yard PR vs. Oklahoma State (10/30) (TD)
 Antonio Perkins 51-yard PR vs. Houston (9/11) (TD)

2003

Antonio Perkins 69-yard PR vs. Missouri (10/18) (TD)
 Mark Bradley 100-yard KOR vs. Iowa State (10/4) (TD)
 Antonio Perkins three PR for TD (74, 84, 65) vs. UCLA (9/20)
 Faked PAT, Matt McCoy rush vs. Fresno State (9/13) (2 pt.)

2002

Antonio Perkins 51-yard PR vs. Wash. St. (1/1/03) (TD)
 Will Peoples recovered BP vs. Texas Tech (11/23) (TD)
 Terrance Simms recovered BP vs. Iowa State (10/19) (TD)
 Fake FG, C. Chester 14-pass fr. H M. McCoy vs. MU (10/5) (TD)
 Antonio Perkins 82-yard PR vs. UTEP (9/14) (TD)
 Antonio Perkins 91-yard PR vs. Tulsa (8/30) (TD)

2001

Fake FG, K Tim Duncan 10-run vs. Texas A&M (11/10) (TD)
 Fake P, H. Wall 33-pass fr. A. Savage vs. KSU (9/29) (TD)
 Antwone Savage 88-yard KOR vs. N. Carolina (8/25) (TD)

2000

• J.T. Thatcher 60-yard PR vs. Baylor (11/4) (TD) • J.T. Thatcher 66-yard PR vs. Arkansas State (9/9) (TD)

1999

Brandon Daniels 89-yd. KOR at Notre Dame (10/2) (TD)
 Fake FG, K T. Duncan 4-pass fr. P. Fletcher vs. Texas (10/9) (TD)
 Jarrail Jackson 70-yard PR vs. Missouri (11/6) (TD)
 J.T. Thatcher 81-yard PR vs. Oklahoma State (11/27) (TD)



SOONERS IN THE NFL

There are currently 28 former Sooners on active NFL rosters, including injured reserve and practice squad.

Frank Alexander Sam Bradford Justin Brown **Ryan Broyles Quinton Carter Chris Chester** Keenan Clavton Jamell Fleming **Dominique Franks** Jermaine Gresham James Hanna Garrett Hartley **Demontre Hurst** Tony Jefferson Lane Johnson Landry Jones Davin Joseph Travis Lewis Phil Loadholt **Curtis Lofton** Gerald McCoy Stacy McGee **DeMarco Murray** Adrian Peterson **Donald Stephenson Kenny Stills Casey Walker Trent Williams**

Carolina Panthers St. Louis Rams Pittsburgh Steelers (PS) **Detroit Lions** Denver Broncos (IR) Washington Redskins **Oakland Raiders Jacksonville Jaguars Atlanta Falcons Cincinnati Bengals Dallas Cowboys New Orleans Saints** Chicago Bears (PS) Arizona Cardinals **Philadelphia Eagles Pittsburgh Steelers Tampa Bay Buccaneers Detroit Lions Minnesota Vikings New Orleans Saints Tampa Bay Buccaneers Oakland Raiders Dallas Cowboys** Minnesota Vikings Kansas City Chiefs **New Orleans Saints** Carolina Panthers (PS) Washington Redskins

Drafted players | IR - Injured Reserve | PS - Practice Squad

Stoops on SiriusXM

- Head coach Bob Stoops does a weekly segment on SiriusXM at 2:30 p.m. CT on Tuesdays. A rebroadcast of Sooner Sports Talk with Coach Stoops can be heard at 8 p.m. CT on Wednesday.
- Both interviews can be heard on College Nation -SiriusXM channel 91.



QSOONER SPORTS

Sooner Sports TV

.

.

- In 2012, Oklahoma and FOX Sports agreed to a 10year multimedia programming partnership featuring "Sooner Sports TV powered by FOX Sports."
- This multi-platform network that provides for immediate and wide distribution of at least 1,000 hours of Sooner sports programming annually on a variety of FOX Sports outlets
- "Sooner Sports TV powered by FOX Sports" has an immediate distribution reach of approximately 9 million TV homes in Oklahoma, Texas, Arkansas and Louisiana with potential for future growth."
- OU Director of Athletics Joe Castiglione: "This really gives us the best of all possible worlds. We'll have substantial OU branding and programming along with immediate and full distribution for fans throughout Oklahoma, Texas, our region through a variety of FOX platforms. The exciting part is it also gives us a chance to grow along with our media partner. We really thought this approach would serve our fans the best way possible."

OU Football on Sooner Sports TV

Date	Time	Program	Channel
10/21	9 a.m.	FB Review: OU at Kansas	FSOK/FCS
	12 p.m.	Sooner FB Press Conference	FSOK/FCS
10/22	7 p.m.	Sooner Sports Talk	FSOK/FCS
10/23	5 p.m.	Sooner Playbook	FSOK
10/24	6 p.m.	Coach's Corner	FSOK
10/26	1:30 p.m.	OU Sooner Game Day	FSSW+/FCS
	6 p.m.	Sooner Sports Overtime	FSSW+
10/27	7 p.m.	Sooner FB w/ Bob Stoops	FSSW

FSOK - Fox Sports Oklahoma; FCS - Fox College Sports; FSSW - Fox Sports Southwest; FSSW+ - Fox Sports Southwest Plus

15 Years Together - BCS

In his 15th year as head coach at Oklahoma, Bob Stoops has worked the entire time with President David Boren and Director of Athletics Joe Castiglione. It's the longest active pairing between an FBS president, athletics director and head football coach.



Best Program of the BCS Era

The Sept. 17, 2012, "Franchise Issue" of *ESPN The Magazine* sought to find the best program in the BCS era. Sooners fans will be pleased with the results as Oklahoma was chosen as the No. 1 team.



Top 5 Progams of the BCS Era

- 1. OKLAHOMA
- 2. Ohio State
- 3. Alabama
- 4. LSU
- 5. Texas

ESPN the Magazine created three major categories of FBS success (on-field success, off-field success, traditions of success), then split them into nine factors (see below). Oklahoma ranked near the top in almost every category:

- Strength of Schedule (No. 1) Average strength of schedule since 2003.
- Stadium Edge (No. 2) SportsNation poll results for game-day experience; home win percentage; differential between home and road win percentages.
- Title Track (No. 2) National titles [since 1936, emphasizing BCS era]; BCS bowl bids and wins; league titles; years in final AP Top 25 poll and AP top 10.
- Head Coach (No. 3) Tenure [CFB and NFL]; winning percentage; average turnover margin and average penalties per game [all since 2001].
- Player Success (No. 7) NFL draft picks [weighted by round]; Heisman winners [all].
- Recruiting (No. 10) Total ESPN 150 signees [since 2007].
- Football Revenue (No. 12) 2010 figures, per U.S. Department of Education.
- Academics (No. 33) US News and World Report ranking in 2012; Academic Progress Rate in 2010-11.
- NCAA Violations (Grade: B) Grade based on severity of sanctions since 1998.



- Oklahoma's all-time record stands at 837-311 53 (.719) in 119 seasons.
- Since WWII, OU leads the nation with 593 victories.
- The Sooners have captured seven national championships (1950, 1955, 1956, 1974, 1975, 1985, 2000).
- OU has 46 bowl appearances (No. 7 nationally) with 27 bowl victories (No. 4 nationally) and an all-time record of 27-18-1 (.598).
- OU has 44 conference championships, including eight Big 12 titles overall (no other school has more than three).
- Oklahoma is the only program in FBS history to have four coaches with 100 or more wins.
- With a 69-13 win over Florida A&M (9/8/12), Oklahoma became the first program in college football history to break the 32,000-mark in all-time points scored. No program has scored more points than OU.
- OU has 153 All-Americans and 73 consensus All-Americans, including NCAA career receptions leader Ryan Broyles in 2011.
- Under Stoops, OU has had 33 All-Americans, including 23 consensus. Of the 33 players, 15 were on offense, 16 on defense and two on special teams spanning 14 different positions.
- Oklahoma boasts five Heisman winners. Sooners have also won the Bednarik (1), Butkus (4), Camp (4), Lombardi (3), Maxwell (2), Nagurski (2), O'Brien (3), Outland (5), Tatupu (1), Thorpe (3) and Unitas (1).

- Sooner teams have gone undefeated 14 times in program history, the latest being in 2000.
- Oklahoma's 47-game win streak from 1953-57 is still the NCAA D-I record.
- Oklahoma has had 116 Academic All-Big 12 honorees under Stoops.
- The Sooners have gone 85-5 at home in Stoops' 15 seasons. In all, Oklahoma has won 81 percent of its home games since Gaylord Family – Oklahoma Memorial opened in 1923.
- Oklahoma has played in front of 90 consecutive home sellouts every game of Stoops' tenure.
- Including the six Sooners picked in the 2013 NFL Draft, OU has had 363 players picked all-time in the draft.
- Oklahoma has 43 first-round picks, including three No. 1 overall selections.
- In 2010, Sooners were chosen with three of the first four picks in the draft, with QB Sam Bradford at No. 1, DT Gerald McCoy at No. 3 and OT Trent Williams at No. 4.
- Bob Stoops' career average of 10.6 wins per year is tops among active FBS head coaches with at least 10 years of experience.
- Stoops is the only active head coach on the FBS level to have reached a bowl game in each of his first 14 seasons. Georgia's Mark Richt (12) comes in second.
- Of the 14 bowls, eight have been BCS bowl games and four have been for the BCS title.

GAYLORD FAMILY – OKLAHOMA MEMORIAL STADIUM

Field Name	Owen Field
Field	Natural Grass
Official Capacity	82,112
Capacity Rank (nation)	15th
Capacity Rank (Big 12)	2nd
First Year	1923
OU's Record at Stadium	368-81-15 (.809)
Record Under Stoops	85-5 (.944)
Most Consecutive Wins	39 (2005-11)
Sellout Streak	90 (1999-pres.)

SCORING MARGIN AT HOME

Year	OU	Opp.	 Margin
2013		11.0	
2012	. 41.0		.+15.0
2011	. 42.0	20.0	.+22.0
2010	. 40.8	13.7	.+27.1
2009	. 46.0	7.8	.+38.2
2008	. 52.7	19.7	.+33.0
2007	. 52.9	13.0	.+39.9
2006	. 35.3	12.2	.+23.1
2005	. 33.2	21.2	.+12.0
2004	. 38.8	11.7	.+27.1
2003	. 50.3	11.4	.+38.9
2002	. 45.3	11.7	.+33.6
2001	. 35.9	16.7	.+19.2
2000	. 39.0	13.0	.+26.0
1999	. 44.4	4.6	.+39.8

15-2 AT HOME AGAINST RANKED FOES UNDER STOOPS

Prior to a 24-19 loss to No. 15 Kansas State (9/22), Oklahoma had won 14 straight games against AP ranked teams at home, a streak that began in head coach Bob Stoops' first season. OU had outscored its opponents by an average score of 43-16 entering the matchup against the Wildcats.

11/24/12#22 Oklahoma State W51-48 (OT)
10/27/12#5 Notre DameL
9/22/12#15 Kansas StateL
9/11/10#17 Florida State W 47-17
11/28/09#11 Oklahoma State W
11/22/08#2 Texas TechW
10/18/08#16 Kansas W 45-31
9/27/08#24 TCUW
10/13/07#11 Missouri W 41-31
11/1/03#14 Oklahoma State W
10/18/03#24 Missouri W 34-13
11/23/02#24 Texas TechW
11/2/02#13 ColoradoW
10/19/02#9 Iowa State W 49-3
9/29/01#11 Kansas State W 38-37
10/28/00#1 Nebraska W 31-14
10/23/99#13 Texas A&M W 51-6

TOP TEN CROWDS

AttnOpponent (Result)Date	e
86,031Notre Dame (L, 30-13) 10/27/12	2
85,824Oklahoma State (W, 51-48, OT)11/24/12	2
85,709Texas A&M (W, 41-25)11/5/17	1
85,646Texas Tech (W, 65-21)11/24/08	3
85,630Florida State (W, 47-17)9/11/10)
85,606 Oklahoma State (W, 27-0) 11/28/09	9
85,547Missouri (W, 38-28)	1
85,357Miami (W, 51-13)	7
85,313Texas Tech (W, 34-24)11/4/06	ó
85,276Kansas State (L, 24-19)9/22/12	2

GAYLORD FAMILY – OKLAHOMA MEMORIAL STADIUM

.

Home Dominance Under Stoops Records

- The Sooners are 85-5 on Owen Field under Stoops.
- OU is 74-5 when ranked and 11-0 when unranked at home.
- Oklahoma is 36-2 in non-conference games at home under Stoops and 49-3 in Big 12 games.
- OU is 51-0 under Stoops when scoring 40 points or more at home and 38-0 at home when allowing 10 points or fewer.

Streaks

- Oklahoma has wins over top 10 teams including No. 1 Nebraska (2000), No. 2 Texas Tech (2008) and No. 9 Iowa State (2002) during that time.
- From 2005-11, Oklahoma won 39 straight home games, a stadium record.
- The streak was the fifth-longest home win streak in the modern football era. OU has been sold out at home for every game of the Stooops era, a school-record of 86 consecutive games.
- Under Stoops, OU won its first 17 home games stretching almost over his first three seasons from 1999-01.
- The Sooners also had a 19-game streak under Stoops from 2002-04.

Margin of Victory

- The Sooners have posted 11 shutouts against incoming opponents, including three against Big 12 foes.
- Oklahoma's biggest wins are a 77-0 defeat of Texas A&M (11/8/03) and a 68-0 win over UTEP (9/14/02).
- OU's average margin of victory at home has been 22 points or higher six of the past seven seasons and 11 of 14 seasons under Stoops.
- OU's five losses at home in the last 14 seasons have come by a combined 35 points, an average of 7.0 points per game.
- Only two games have gone into overtime, a 37-30 win vs. Baylor (10/22/05) and a 51-48 triumph over Oklahoma State (11/24/12).

Attendance Lately

- OU's average attendance in 2012 was 103.8% of Memorial Stadium's official capacity.
- Only Oregon (106.5), Nebraska (105.5) and Texas A&M (105.4) had higher percentages than the Sooners.
- In 2012, Oklahoma ranked No. 13 nationally in average attendance at 85,243.

Record-Setting Attendance

- Oklahoma has drawn 6,877,924 fans for Bob Stoops' 90 home games (started in 1999) and all have been sold out.
- The current string of sellouts is the longest in school history, eclipsing a mark of 69 from 1971-84.
- A school-record 86,031 fans witnessed Oklahoma's home game against Notre Dame (10/27/12). It was the largest crowd ever to witness a sporting event in the state of Oklahoma.
- In 2012, Oklahoma fans set a record for average season attendance at 85,243. That broke the mark of 85,161 that was set last season.
- OU has exceeded the seating capacity of 82,112 at Gaylord Family – Oklahoma Memorial Stadium in 55 straight games.
- The top 10 seasons for home attendance at Oklahoma have been during Stoops' tenure as head coach.
- Of the top 10 crowds at Gaylord Family Oklahoma Memorial Stadium, all have come in the past six years.

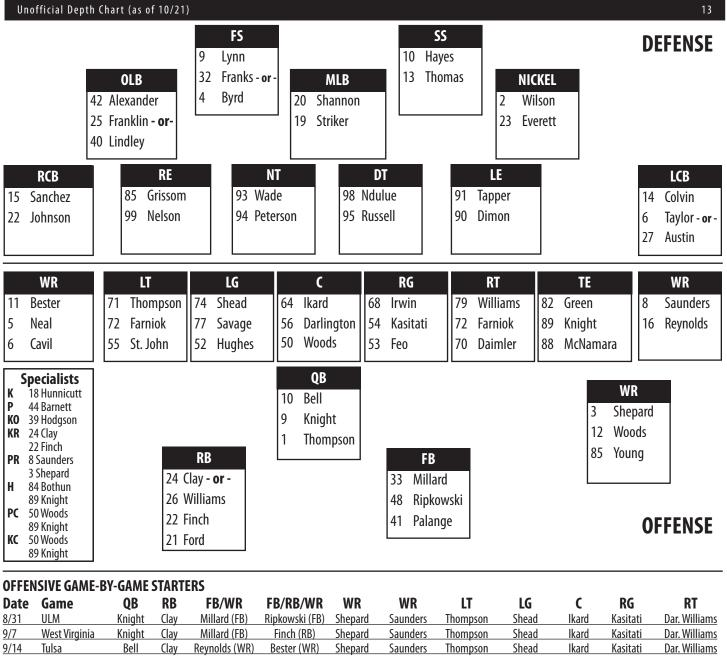
Home Winning Percentage

Since the start of the 1999 season, Bob Stoops' first at OU, Oklahoma is second nationally in home winning percentage at .944, holding a record of 85-5 over that span.

	Team	Record	Win %	
1.	Boise State	88-3	.967	
2.	OKLAHOMA	85-5	.944	
3.	Ohio State	91-13	.875	
4.	Virginia Tech	83-13	.865	
5.	TCU	72-12	.857	







9/7	West Virginia	Knight	Clay	Millard (FB)	Finch (RB)	Shepard	Saunders	Thompson	Shead	lkard	Kasitati	Dar. Williams
<u>9/14</u>	Tulsa	Bell	Clay	Reynolds (WR)	Bester (WR)	Shepard	Saunders	Thompson	Shead	Ikard	Kasitati	Dar. Williams
<u>9/28</u>	at Notre Dame	Bell	Clay	Reynolds (WR)	Bester (WR)	Shepard	Saunders	Thompson	Shead	Ikard	Kasitati	Dar. Williams
10/5	TCU	Bell	Clay	Reynolds (WR)	Bester (WR)	Shepard	Saunders	Thompson	Shead	Ikard	Irwin	Dar. Williams
10/12	vs. Texas	Bell	Clay	Millard (FB)	Bester (WR)	Shepard	Saunders	Thompson	Shead	lkard	Irwin	Dar. Williams
10/12	at Kansas	Bell	Clay	Millard (FB)	Neal (WR)	Shepard	Saunders	Thompson	Shead	Ikard	Irwin	Dar. Williams
10/26	Texas Tech											
11/7	at Baylor											
11/16	lowa State											

1

at Kansas State 11/23 at Oklahoma State

12/7

DEFENSIVE GAME-BY-GAME STARTERS

Date	Game	DE	DT	DT/DE	DE/OLB	MLB	OLB	LB/NB	CB	SS	FS	CB
<u>8/31</u>	ULM	Grissom	Phillips	Tapper (DE)	Nelson (OLB)	Shannon	Striker	Wilson (NB)	Sanchez	Hayes	Lynn	Colvin
9/7	West Virginia	Grissom	Phillips	Tapper (DE)	Nelson (OLB)	Shannon	Striker	Wilson (NB)	Sanchez	Hayes	Lynn	Colvin
<u>9/14</u>	Tulsa	Grissom	Phillips	Tapper (DE)	Nelson (OLB)	Shannon	Striker	Wilson (NB)	Sanchez	Hayes	Lynn	Taylor
<u>9/28</u>	at Notre Dame	Grissom	Phillips	Tapper (DE)	Nelson (OLB)	Shannon	Striker	Wilson (NB)	Sanchez	Hayes	Lynn	Colvin
10/5	TCU	Ndulue	Wade	Tapper (DE)	Nelson (OLB)	Shannon	Striker	Wilson (NB)	Sanchez	Hayes	Lynn	Colvin
10/12	vs. Texas	Ndulue	Wade	Tapper (DE)	Alexander (OLB)	Shannon	Striker	Wilson (NB)	Sanchez	Hayes	Lynn	Colvin
<u>10/19</u>	at Kansas	Ndulue	Wade	Tapper (DE)	Alexander (OLB)	Shannon	Striker	Lindley (LB)	Sanchez	Hayes	Lynn	Colvin
10/26	Texas Tech											

11/7 at Baylor

11/16 lowa St.

11/23 at Kansas St.

at Oklahoma St. 12/7

Position-by-Position Notes



QUARTERBACKS

#10 BLAKE BELL

- **RS-JR**
- Has played in 27 career games (five starts), completing 109 for 175 passes (62.3%) for 1,214 yards and eight TDs, adding 154 rushes for 600 yards and 24 TDs.
- Became the first OU QB to go 3-0 in his first three career starts since Sam Bradford in 2007.
- Had 124 straight pass attempts without an INT from 11/26/11 to 10/12/13.
- Went 22-30 (73.3%) for 232 yards and 2 TDs with 59 rushing yards at Notre Dame (9/28)
- Named Big 12 Offensive Player of the Week after setting career highs on 27 of 37 passing for 413 yards and four TDs with a 202.4 rating vs. Tulsa (9/14).
- His 413 yards and four TDs vs. Tulsa (9/14) were the most by an OU QB in a starting debut.
- Played in all 13 games last season, tying for the team lead with 11 rushing TDs.
- Had a four-yard TD run with four seconds left in regulation to force OT in a 51-48 win vs. OSU (11/24/12).
- Father, Mark (D4 '79, Seattle) played DE for six seasons for the Seahawks and Colts. Uncle, Mike (D1 - '79) played 12 seasons as a DE for the Chiefs. Studied in Ireland this summer.
- #9 **TREVOR KNIGHT**
- Had a 30-yard rush at Notre Dame (9/28).
- Sat out the game vs. Tulsa (9/14) due to a knee injury.
- One of five FBS freshman QBs to win a season opener.
- Became the 4th OU freshman QB to start and win a season opener, doing so vs. ULM (8/31).
- With 103 yards vs. ULM (8/31) became the 1st OU QB to rush for 100+ yards since Jason White had 103 vs. Kansas (10/13/01).
- Threw for 2,092 yards with 27 TDs and three INTs as a prep senior, rushing for 943 yards and 15 TDs.
- Fraternal twin brother, Connor, is a TE and long snapper for the Sooners.

KENDAL THOMPSON #1

- Suffered a right foot fracture in practice on Aug. 1.
- Returned fully to practice on Sep. 9.
- Did not play in 2012 after redshirting in 2011.
- Son of former OU QB Charles Thompson ('87-88).

RUNNING BACKS

#24 BRENNAN CLAY

Ŵ

- Ranks sixth in the Big 12, averaging 70.9 rush ypg. Scored a game-clinching, 76-yard TD vs. TCU (10/5),
- finishing with 111 rush yards. Had 22 rushes for a career high 170 yards vs. WVU (9/7).
- Has 264 rushes for 1,452 yards in his career.
- Led the Big 12 in kickoff return average in 2012.
- Had a game-winning 18-yard TD run in a 51-48 OT win vs. Oklahoma State (11/24/12).
- Has three career 100-yard games.
- 70th OU player to rush for over 1,000 career yards.

#26 DAMIEN WILLIAMS

- Scored a TD on a three-vard run vs. Texas (10/12) and a six-yard rush at Kansas (10/19).
- Had nine rushes for 42 yards, including an 11-yard TD and a season-long 17-yard catch at UND (9/28).
- Did not play vs. Tulsa (9/14).
- Had 21 rushes for 95 yards vs. WVU (9/7).
- Named All-Big 12 Second Team and Big 12 in 2013. Has played in 18 career games (9 starts), totaling
- 1,261 rushing yards on 254 carries. Has four career 100-yard games.
- One of 70 players in OU history to rush for over

1,000 career vards.

Was the only FBS player to have four runs of 65 yards or more in 2012.

#22 ROY FINCH

- Scored the first receiving TD of his career on a 29-yard catch vs. Tulsa (9/14).
- Had a school-record 100-yard TD vs. Kansas (10/20/12).
- In 41 career games has 1,255 rushing yards and 404
 - receiving vards.

#21 KEITH FORD

Ψ

RS-FR

RS-SO

SR

SR

- Rushed six times for 34 yards vs. Texas (10/12). Scored on a three-yard TD run vs. Tulsa (9/14),
- finishing with seven rushes for 46 yards.

FULLBACKS

#33 TREY MILLARD

- Had an eight-yard rush TD vs. TCU (10/5).
- Had a one-yard TD catch vs. WVU (9/7). Named All-Big 12 First Team by coaches and
- All-Big 12 Second Team as a TE by AP. Has 94 rushes for 525 yards and 6 TDs and 67
- receptions for 664 yards and seven TDs in his career.
- Caught a career-high five passes for 119 yards, including a 73-yard reception and a 24-yard TD vs. Texas (10/13/12).
- Studied in Ireland this summer.

#48 AARON RIPKOWSKI

Earned the Derrick Shepard Award as the club's top walk-on in 2012.

WIDE RECEIVERS

#8 JALEN SAUNDERS

Q

- Caught a 25-yard TD vs. Tulsa (9/14), finishing with three receptions for 47 yards.
- Tied a career high with two TDs vs. ULM (8/31).
- Finished third on the team with 62 receptions and 829 yards in nine games (eight starts) in 2012.
- Tied a school record with 15 catches vs. Notre Dame (10/27/12), finishing with 181 yards.
- Has played in 42 career games (24 starts), totaling ٠ 171 receptions for 2,634 yards and 21 TDs.

#3 STERLING SHEPARD

- Had seven catches for 82 yards and tied a career high with 2 TDs at Kansas (10/19).
- Had five catches for 83 yards at Notre Dame (9/28), including a career-long catch for a 54-yard TD.
- Set career highs with eight receptions for 123 yards • and two TDs vs. Tulsa (9/14).
- Has played in 20 games (11 starts) with 73 receptions for 969 yards and eight TDs in his career.
- Finished with the third-most receiving yards and • the fourth-most receptions by a freshman in program history.
- Wears the same jersey number as his late father. Derrick, who lettered at WR for OU from 1983-86.

#11 LACOLTAN BESTER

- Threw a 49-yard TD pass to Sterling Shepard at Kansas (10/19).
- Had a career high five receptions for 70 yards, including a 47-yard long vs. Texas (10/12).
- Caught a 26-yard TD at Notre Dame (9/28).
- Played in 13 games, recording three receptions for 29 yards in 2012.

#16 JAZ REYNOLDS

- Had a 16-yard TD catch at Kansas (10/19).
- . Had four catches for 109 yards vs. Tulsa (9/14), marking the third 100-yard game of his career.
- Did not play in 2012.
 - SOONERSPORTS.COM

- Has played in 25 games with nine starts, totaling
- 60 receptions, 1,124 yards and six TDs.
- Became the 29th player in OU history with 1,000 career receiving yards with 109 yards vs. Tulsa (9/14).

14

SO

SR

RS-FR

RS-SR

RS-JR

RS-JR

RS-JR

RS-SO

SR

SR

#5 DURRON NEAL

SR

FR

SR

SO

SR

SO

SR

RS-SR

- Had four receptions for 42 yards vs. TCU (10/5). Set career highs with four receptions for 64 yards vs. Tulsa (9/14).
- Played in 10 games as a true freshman last season. grabbing five catches for 75 yards.

#6 DANNON CAVIL

FR Four-star recruit & No. 35 wide receiver (ESPN.com).

TIGHT ENDS

Recorded 33 catches, 720 yards and seven TDs as a senior at James Madison HS in San Antonio.

Has played in 13 career games, catching three

Joined OU from Fort Scott Community College.

Fraternal twin brother of OU QB Trevor Knight.

Midseason All-American pick by USA Today, Sports

Preseason All-American pick by Sports Illustrated

2012 All-Big 12 First Team by AP and coaches.

Has started all seven games at center in 2013.

Started at RT in all seven games this season.

season's final three games with a knee injury.

Started at LT in all seven games this season.

Started at LG in all seven games this season.

Has played in 27 career games with 23 starts.

Started at RG in the first four games of the season.

season-ending knee injury at Texas Tech (10/6/12).

Played in four games in 2012 before suffering a

Was treated for heart arrhythmia in 2012.

Started all 13 games at right guard in 2012.

Has seen action in 40 career games at RG and RT.

Finished chemotherapy on 10/1/12 after being

Was told his cancer was in remission on 11/1/12.

Backup left guard and starting deep snapper played

Started the last three games at RG.

Has played in 23 career games with nine starts.

Started 10 games in 2012 at RT before missing the

Graduated with a perfect 4.0 GPA in

Studied in Ireland over the summer.

2012 All-Big 12 Honorable Mention.

multidisciplinary studies in May.

#79 DARYL WILLIAMS

#71 TYRUS THOMPSON

#74 ADAM SHEAD

#54 NILA KASITATI

#68 BRONSON IRWIN

#50 AUSTIN WOODS

in all 13 games in 2012.

treated for Hodgkin's lymphoma.

and ESPN and was a 2012 Wuerffel Trophy finalist.

2012 Capital One Academic All-America First Team.

Has started 25 games at center and 20 games at LG.

First career reception was an 18-yard TD at UTEP (9/1/12).

OFFENSIVE LINE

passes for 45 yards and a touchdown.

Walk-on also works at long snapper.

Illustrated and CBSSports.com.

Q

#82 BRANNON GREEN

#89 CONNOR KNIGHT

#64 GABE IKARD



DEFENSIVE LINE

#85 GENEO GRISSOM

- RS-JR Had a 54-yard INT return for a TD vs. Texas (10/12). Had a career-high six tackles and 0.5 TFL at Notre
- Dame (9/28).
- Started in four games this season.
- Has seen duty in 24 career games (four starts).
- Also saw duty at tight end in 2012.

#91 CHARLES TAPPER

- Had a career-high six tackles, 3.0 TFL and 2.0 sacks at Kansas (10/19).
- Had 2.0 sacks and five tackles vs. TCU (10/5).
- Former prep basketball phenom started playing football his junior year at City College HS in Baltimore, Md.

#98 CHUKA NDULUE

- Had a career-high 15 tackles vs. Texas (10/12).
- Had six tackles and 0.5 TFL vs. TCU (10/5).
- Led the Sooners with 5.0 sacks and tied for the team lead with 6.0 TFL in 13 games in 2012.
- Has played in 26 career games (13 starts), totaling 69 tackles, 7.5 TFL, 6.0 sacks a FF and a FR.

#93 JORDAN WADE

- Has started the past three games at NT.
- Had two tackles and blocked a PAT in each of the last two games vs. Texas (10/12) and at Kansas (10/19).
- Made his first career start vs. TCU (10/5), totaling two tackles and 1.0 sack.
- Played in his first career game vs. ULM (8/31), garnering two tackles.

#94 TORREA PETERSON

- Has played in four games this season.
- Has played in 10 career games as a backup defensive tackle totaling six tackles and 1.5 TFL.

#90 MATT DIMON

- Had two tackles and blocked a punt to force a safety at Kansas (10/19).
- Has played in all seven games this season at DE.

#95 QUINCY RUSSELL

- Played in first career OU game vs. ULM (8/31).
- Began practicing with the team on Aug. 16.
- Joined OU from Trinity Valley CC in San Antonio.

Q,

COREY NELSON

SR #7 Defensive co-captain tore his left pectoral muscle vs. TCU (10/5) and underwent surgery on Oct. 22.

LINEBACKERS

Had 27 tackles (13 solo) and 3.0 TFL with 1.0 sack, two QBH, an INT and three PBU this season.

#20 FRANK SHANNON

- RS-SO Leads the team and is tied for third in the Big 12 with 52 tackles (26 solo) this season.
- Had a career-high 16 tackles and a FF vs. Texas (10/12).
- Led the team with seven tackles vs. TCU (10/5).
- Had his first career INT (17 yds.) at Notre Dame (9/28), adding eight tackles.
- Had 10 tackles vs. Tulsa (9/14).
- Has totaled 90 tackles, 6.0 TFL, 2.0 sacks, a FF, a FR and an INT during his career.

#19 ERIC STRIKER

- Had six tackles and his first-career sack at Kansas (10/19).
- Had seven tackles and 1.0 TFL vs. Texas (10/12).
- Has started all seven games of this season at OLB, posting 27 tackles, 4.0 TFL, 1.0 sack and five QBH.
- Provided the QBH that led to a 24-yard INT return TD

by LB Corey Nelson at Notre Dame (9/28).

#42 DOMINIQUE ALEXANDER

- Ranks third on the team with 36 tackles (21 solo).
- In his first career start, led the team with 19 tackles . (13 solo) and 1.0 TFL vs. Texas (10/12), the highest tackle total by a Sooner since LB Travis Lewis had 19 vs. Texas (10/11/08).

FR

RS-SO

SR

FR

FR

RS-JR

RS-JR

#32 TREY FRANKS

#23 KASS EVERETT

#13 AHMAD THOMAS

HATARI BYRD

#18 MICHAEL HUNNICUTT

record with his 49th career FG.

136 (.978) PATs in his career.

54-yard long vs. ULM (8/31).

(30-44) resulting in touchbacks.

the primary kickoff specialist.

Sports Illustrated.

goals and 6-6 PATs.

#44 JED BARNETT

#39 NICK HODGSON

#50 AUSTIN WOODS

#84 GRANT BOTHUN

#24 BRENNAN CLAY

per return.

Kansas (10/20/12).

#8 JALEN SAUNDERS

#22 ROY FINCH

Ψ

#4

Q

Redshirted in 2012.

- Had seven tackles at Kansas (10/19).
- Has played in all seven games (two starts) this season. JR

#25 AARON FRANKLIN

- Played in all 13 games in 2012, racking up 21 tackles, including 1.0 sack.
- Led team with career-high six tackles vs. Florida A&M (9/8/12), adding 1.0 TFL.

#40 P.L. LINDLEY

SO

RS-JR

RS-FR

RS-JR

FR

JR

SO

- Had five tackles in his first career start at Kansas (10/19).
- Had two tackles and a FR vs. Texas (10/12).

CORNERBACKS

#14 AARON COLVIN

- Had a team-high eight tackles with 1.5 TFL at Kansas (10/19) and returned a blocked PAT for a 98-yard two-point play.
- Had nine tackles and 2.0 TFL vs. Texas (10/12).
- Had five tackles and 1.0 sack vs. TCU (10/5). •
- Sat out the game vs. Tulsa (9/14) due to injury.
- 2012 All-Big First Team by AP and coaches.
- Started all 13 games at right CB in 2012, totaling 61 tackles, 2.5 TFL, two sacks, four INTs and 11 PBU.
- Has 209 tackles, 15.0 TFL, 3.5 sacks, 22 PBU and four INTs in his career.

#15 ZACH SANCHEZ

- **RS-FR** Had a career high four PBU vs. TCU (10/5).
- Had three PBU with two tackles at Notre Dame (9/28). •
- Has started at left CB in all seven games this season.
- Redshirted in 2012.

#22 CORTEZ JOHNSON

- **RS-JR** Has seven tackles and a PBU in two games this season.
- Did not play in 2012 after transferring from Arizona.
- Played in eight games with two starts in one season • at Arizona with 16 total tackles.
- Recruited to Arizona by then-head coach Mike Stoops.

#6 STANVON TAYLOR

- Made his first career start vs. Tulsa (9/14), posting a career-high three tackles.
- Gatorade Oklahoma Player of the Year for 2012.

#27 DAKOTA AUSTIN

Recorded his first career tackle vs. Tulsa (9/14).

SAFETIES

Q, **#9 GABE LYNN**

- RS-SR Owns three takeaways in 2013 (2 INTs, 1 FR).
- Had an INT and 31-yard return vs. Tulsa (9/14).
- Named Big 12 Defensive POW after posting three tackles, a 27-yard FR and an INT vs. WVU (9/7).
- Has played in 37 career games (18 starts), totaling • 81 tackles, 4.5 TFL, eight PBU, two INTs and two FR.

#2 JULIAN WILSON

- Had an INT and 1.0 TFL at Notre Dame (9/28).
- Had career-high six tackles at WVU (11/17/12).
- Caught his first career INT. vs. ULM (8/31). •
- Has played in 31 games (nine starts) with 45 tackles, 3.5 TFL, an INT and eight PBU.

#10 QUENTIN HAYES

- Ranks second on the team with 37 tackles (16 solo) with 3.0 TFL and a forced fumble.
 - SOONERSPORTS.COM

Had a team high eight tackles with 0.5 TFL and a forced fumble vs. WVU (9/7).

Made his defensive debut vs. ULM (8/31).

Started his first career game at SS vs. ULM (8/31).

Saw duty in eight games as a RS freshman in 2011.

Had a fumble recovery on special teams vs. WVU (9/7).

Played in 26 career games (six starts) as a WR in

Had two tackles and a TFL at Kansas (10/19).

Had a sack and forced fumble vs. WVU (9/7).

tackles, 2.0 TFL and a forced fumble.

Played in four games this season.

Played in 15 games in his career, totaling nine

Early enrollee out of Miami Central HS (Miami, Fla.).

Had first three tackles of his career vs. Tulsa (9/14).

Four-star recruit out of Central East HS (Fresno, Calif.).

Midseason All-American pick by CBSSports.com and

Has 15 FGs in 2013, one behind the national leaders.

His 93.8 FG% (15-16) leads the FBS (min. 12 atts.)

His 53 career made FGs are the most in OU history.

With a 39-yard field goal vs. TCU (10/5), set the OU

Scored 15 points vs. Tulsa (9/14), hitting 3-3 field

Has converted 53 of 61 (.869) field goals and 133 of

Has 35 punts for 1,458 yards (41.7 avg.) with 12

inside the 20 and four over 50 yards, including a

Has 44 kickoffs for 2,830 yards (64.3 avg.) with 68%

Sent all seven kickoffs into the end zone for

Handles both the long snaps and kick snaps.

Has served as holder in seven games this season.

RETURN MEN

Totaled a team-high 20 kick returns for 507 yards in 2012.

Led the Big 12 in kickoff return average at 25.4 yards

Had a 73-yard kickoff return vs. Texas (10/12).

Totaled 372 yards on just 12 kickoff returns (31.0

Has nine punt returns for 108 yards (12.0 avg.).

Returned four punts for 55 yards, including a

season-long 45 yarder, vs. ULM (8/31).

avg.), including a school-record 100-vard TD return vs.

touchbacks vs. ULM (8/31) in his first game as

SPECIALISTS

2010-11, totaling 51 catches for 459 yards and a TD.

15

RS-JR

SR

FR

FR

RS-JR

JR

SR

SO

SR

SR

SR

JR

#	Player	Pos	Ht	Wt	Yr	Hometown (Previous School)	1	55	Josiah St. John	0L	6-6	305	Jr.	Toronto, Canada (Trinity Valley CC)
1	L.J. Moore	DB	п с 6-1	166	Fr.	Fresno, Calif. (Central East HS)		56	Ty Darlington	0L 0L	6-3	288	л. So.	Apopka, Fla. (Apopka HS)
1	Kendal Thompson	QB	6-1	199	гі. R-So.	Moore, Okla. (Southmoore HS)		60	Brendan Northcutt	DS	6-7	200	Fr.	ярорка, гна. (дрорка нэ) Frisco, Texas (Frisco HS)
2	Julian Wilson	DB	6-2	199	R-Jr.	Oklahoma City, Okla. (Southmoore HS)		64	Gabe Ikard	0L	6-3	220	R-Sr.	Oklahoma City, Okla. (Bishop McGuiness HS)
3	Sterling Shepard	WR	5-10	193	So.	Oklahoma City, Okla. (Heritage Hall HS)		65	Nick Hardaway	0L	6-4	315	Fr.	Moore, Okla. (Westmoore HS)
4	Hatari Byrd	DB	6-1	195	Fr.	Fresno, Calif. (Central East HS)		66	Riley Nolan	0L 0L	6-3	283	R-Fr.	Norman, Okla. (Missouri Southern State)
5	Durron Neal	WR	5-11	198	50.	St. Louis, Mo. (De Smet Jesuit HS)		67	Robert Hollis	DT	6-4	330	R-So.	Tulsa, Okla. (Edison HS)
6	Dannon Cavil	WR	6-5	214	50. Fr.	San Antonio, Texas (James Madison HS)		68	Bronson Irwin	0L	0-4 6-5	314	Sr.	Mustang, Okla. (Mustang HS)
6	Stanvon Taylor	DB	5-11	173	Fr.	Tulsa, Okla. (East Central HS)		70	Christian Daimler	0L 0L	6-6	279	Fr.	Houston, Texas (Stratford HS)
7	Corey Nelson	LB	6-1	226	Sr.	Dallas, Texas (Skyline HS)		70	Tyrus Thompson	0L 0L	6-5	320	R-Jr.	Pflugerville, Texas (Pflugerville HS)
8	Jalen Saunders	WR	5-9	157	Sr.	Elk Grove, Calif. (Fresno State)		72	Derek Farniok	0L 0L	6-9	325	R-So.	Sioux Falls, S.D. (Washington HS)
9	Trevor Knight	QB	6-1	201	R-Fr.	San Antonio, Texas (Reagan HS)		72	Dylan Hartsook	0L	6-5	299	R-Fr.	Midwest City, Okla. (Choctaw HS)
9	5	DB		201	R-Sr.	Tulsa, Okla. (Jenks HS)		73	Adam Shead	0L 0L	6-4	316	R-Jr.	Cedar Hill, Texas (Cedar Hill HS)
	Gabe Lynn Blake Ball		6-0					74		0L 0L		305	R-Sr.	
10	Blake Bell	QB	6-6	252	R-Jr.	Wichita, Kan. (Bishop Carroll HS)		75	Tyler Evans	0L 0L	6-5 6-5		Jr.	Strafford, Mo. (Strafford HS)
10	Quentin Hayes	DB	6-0	193	Jr.	Lancaster, Texas (Lancaster HS)			Dionte Savage			339	л. R-Fr.	Flint, Mich. (Arizona Western CC)
11	Lacoltan Bester	WR	6-3	195	Sr.	Scooba, Miss. (East Mississippi CC)		78	Kyle Marrs	0L OL	6-5	307	R-FI. R-Jr.	San Antonio, Texas (Brandeis HS)
12	Derrick Woods	WR	6-1	188	R-Fr.	Inglewood, Calif. (Inglewood HS)		79	Daryl Williams	0L DT	6-6	321		Lake Dallas, Texas (Lake Dallas HS)
13	Ahmad Thomas	DB	6-1	215	Fr.	Miami, Fla. (Miami Central HS)		80	Jordan Phillips	DT	6-6	324	R-So.	Towanda, Kan. (Circle HS)
14	Aaron Colvin	DB	6-0	192	Sr.	Tulsa, Okla. (Owasso HS)		80	Jordan Smallwood	WR	6-2	202	Fr.	Jenks, Okla. (Jenks HS)
14	Cody Thomas	QB	6-5	209	Fr.	Colleyville, Texas (Heritage HS)		81	Austin Brown	WR	6-3	201	R-So.	Buffalo, S.D. (Sioux Falls)
15	Zack Sanchez	DB	5-11	176	R-Fr.	Keller, Texas (Central HS)		81	Sam Grant	TE	6-7	258	R-Fr.	North Royalton, Ohio (St. Edward HS)
16	Jaz Reynolds	WR	6-2	198	R-Sr.	Houston, Texas (Eisenhower HS)		82	Brannon Green	TE	6-2	256	Sr.	Altamont, Kan. (Fort Scott CC)
17	Trey Metoyer	WR	6-1	185	So.	Whitehouse, Texas (Hargrave Academy)		82	Ogbonnia Okoronkwo	DE	6-3	214	Fr.	Houston, Texas (Alief Taylor HS)
18	Michael Hunnicutt	K	6-1	176	R-Jr.	Richardson, Texas (Pearce HS)		83	Cody Barrow	WR	5-10	185	So.	McKinney, Texas (Allen HS)
19	Eric Striker	LB	6-0	219	So.	Seffner, Fla. (Armwood HS)		83	Austin Bennett	WR	6-0	163	Fr.	Manvel, Texas (Manvel HS)
20	Frank Shannon	LB	6-1	229	R-So.	Dallas, Texas (Skyline HS)		84	Grant Bothun	WR	5-11	188	So.	Rowlett, Texas (Rowlett HS)
21	Keith Ford	RB	5-11	205	Fr.	Cypress, Texas (Cypress Ranch HS)		84	Mike Onuoha	DE	6-5	235	So.	Edmond, Okla. (Santa Fe HS)
22	,	RB	5-7	167	Sr.	Niceville, Fla. (Niceville HS)		85	Geneo Grissom	DE	6-4	263	R-Jr.	Hutchinson, Kan. (Hutchinson HS)
22	Cortez Johnson	DB	6-2	201	R-So.	New Orleans, La. (Arizona)		85	K.J. Young	WR	6-1	176	Fr.	Perris, Calif. (Citrus Hill HS)
23	Kass Everett	DB	5-10	189	Sr.	Philadelphia, Pa. (Pierce College)		86	Brandon Kitchens	WR	5-11	161	R-Fr.	Jenks, Okla. (Jenks HS)
24	Brennan Clay	RB	5-11	201	Sr.	San Diego, Calif. (Scripps Ranch HS)		87	Zach Long	WR	5-11	173	Fr.	Norman, Okla. (Norman HS)
25	Aaron Franklin	LB	6-1	222	R-Jr.	Marshall, Texas (Marshall HS)		87	D.J. Ward	DE	6-2	245	Fr.	Moore, Okla. (Southmoore HS)
25	David Smith	RB	5-10	199	R-Fr.	Midlothian, III. (Bremen HS)		88	Cody Chancellor	WR	6-3	177	Fr.	Oklahoma City, Okla. (Bishop McGuinness HS)
26	Jordan Evans	LB	6-3	216	Fr.	Norman, Okla. (Norman North HS)		88	Taylor McNamara	TE	6-5	246	R-Fr.	San Diego, Calif. (Westview HS)
26	Damien Williams	RB	5-11	211	Sr.	San Diego, Calif. (Arizona Western)		89	Ashton Bennett	WR	5-10	160	R-Fr.	Manvel, Texas (Manvel HS)
27	Dakota Austin	DB	5-11	151	Fr.	Lancaster, Texas (Lancaster HS)		89	Connor Knight	TE	6-4	226	R-Fr.	San Antonio, Texas (Reagan HS)
28	Alex Ross	RB	6-1	209	R-Fr.	Jenks, Okla. (Jenks HS)		90	Matt Dimon	DE	6-2	268	Fr.	Katy, Texas (Katy HS)
29	Rashod Favors	DE	6-1	261	R-Jr.	Fort Worth, Texas (Dunbar HS)		91	Charles Tapper	DE	6-4	261	So.	Baltimore, Md. (City College HS)
30	Thaddeus LaGrone	DB	6-2	193	Fr.	Allen, Texas (Allen HS)		92	Matthew Romar	DT	6-3	286	Fr.	Port Arthur, Texas (Memorial HS)
31	Londell Taylor	LB	6-0	213	R-So.	Vian, Okla. (Rose State College)		93	Jordan Wade	DT	6-4	296	R-Fr.	Round Rock, Texas (Stony Point HS)
32	Seth Carter	DB	5-11	186	Sr.	Wichita Falls, Texas (Rider HS)		94	Torrea Peterson	DT	6-3	295	R-Jr.	San Antonio, Texas (East Central HS)
32	Trey Franks	DB	5-10	200	R-Jr.	Orange, Texas (West Orange-Stark HS)		95	Quincy Russell	DT	6-4	315	Jr.	San Antonio, Texas (Trinity Valley CC)
33	Trey Millard	FB	6-2	253	Sr.	Columbia, Mo. (Rock Bridge HS)		96	Mitch Tate	DE	6-4	245	R-So.	Bartlesville, Okla. (Bartlesville HS)
34	Daniel Brooks	DB	5-8	176	R-Fr.	Port Lavaca, Texas (Calhoun HS)		97	Charles Walker	DT	6-3	281	Fr.	Garland, Texas (South Garland HS)
36	Daniel Schwarz	К	6-2	183	Fr.	Lawton, Okla. (MacArthur HS)		98	Chuka Ndulue	DT	6-3	274	R-Jr.	Dallas, Texas (Dallas Jesuit Prep)
38	Jack Steed	Р	6-5	210	R-Fr.	Katy, Texas (Cinco Ranch HS)		99	Chaz Nelson	DE	6-2	237	R-Sr.	Columbus, Ohio (Garden City CC)
38	Brandon Young	DB	5-10	178	Jr.	Frisco, Texas (Frisco HS)								
39	Nick Hodgson	Κ	6-2	193	Jr.	N. Richland Hills, Texas (N. Richland Hills HS)								
40	P. L. Lindley	DE	6-2	254	R-So.	Round Rock, Texas (Stony Point HS)			OKLAHOMA COA	CHIN	G ST/	\FF		
40	Julian Winters	WR	5-11	169	Sr.	Sacramento, Calif. (Christian Brothers HS)			Sob Stoops					Head Coach
41	Joe Palange	FB	6-2	224	R-Fr.	Cleveland, Ohio (William & Mary)								nch/Defensive Coordinator/Safeties
42	Dominique Alexander	LB	6-2	216	Fr.	Tulsa, Okla. (Booker T. Washington HS)								Assistant Head Coach/Cornerbacks
	.				_		1	1 1 4	search such might					Assistant freud couch, comerbucits

Numerical Roster

Ruben Hunter

Caleb Gastelum

Aaron Ripkowski

Jack Braught

Eric Hosek

David Driskill

Austin Woods

54 Nila Kasitati

John-Philip Hughes

Jed Barnett

LB

Р

LB 6-2 222 Jr.

Κ 6-3 170 Fr.

Κ

FB 6-1 254 Jr.

DE 6-1 244 Jr.

0L

0L 6-4 292 R-Jr.

0L 6-4 281 R-So.

0L

204 6-2

227

153

311 Sr.

312

6-2

5-10

6-4

6-4

Fr.

Jr.

R-So.

R-So.

43

44

45

46

47

48

49

50

53 Tony Feo

52

Don 2100h2	
Mike Stoops	Associate Head Coach/Defensive Coordinator/Safeties
Bobby Jack Wright	Assistant Head Coach/Cornerbacks
Cale Gundy	Director of Recruiting/Running Backs
Josh Heupel	Co-Offensive Coordinator/Quarterbacks
Jay Norvell	Co-Offensive Coordinator/Wide Receivers
Tim Kish	Assistant Defensive Coordinator/Linebackers
Bill Bedenbaugh	Offensive Line
Jerry Montgomery	Defensive Line
Jay Boulware	Tight Ends/Special Teams Coordinator
Joe Jon Finley	Offensive Quality Control
Chad Walker	Defensive Quality Control
Ryan McKim	Special Teams Quality Control

16



Oklahoma City, Okla. (Putnam City North HS)

Camas, Wash. (Laney College)

Duncan, Okla. (Duncan HS)

Dayton, Texas (Dayton HS)

Tulsa, Okla. (Edison HS)

Euless, Texas (Trinity HS)

Sherman, Texas (Sherman HS)

Oklahoma City, Okla. (Casady HS)

Rockwall, Texas (Rockwall-Heath HS)

Pago Pago, American Samoa (Fullerton College)

Claremore, Okla. (Home School)

17

						17
98	Chuka Ndulue	DT	6-3	274	R-Jr.	Dallas, Texas (Dallas Jesuit Prep)
5	Durron Neal	WR	5-11	199	So.	St. Louis, Mo. (De Smet Jesuit HS)
99	Chaz Nelson	DE	6-2	237	R-Sr.	Columbus, Ohio (Garden City CC)
7	Corey Nelson	LB	6-1	226	Sr.	Dallas, Texas (Skyline HS)
66	Riley Nolan	0L	6-3	283	R-Fr.	Norman, Okla. (Missouri Southern State)
60	Brendan Northcutt	DS	6-7	220	Fr.	Frisco, Texas (Frisco HS)
82	Ogbonnia Okoronkwo	DE	6-3	214	Fr.	Houston, Texas (Alief Taylor HS)
84	Mike Onuoha	DE	6-5	235	So.	Edmond, Okla. (Santa Fe HS)
41	Joe Palange	FB	6-2	224	R-Fr.	Cleveland, Ohio (William & Mary)
94	Torrea Peterson	DT	6-3	295	R-Jr.	San Antonio, Texas (East Central HS)
80	Jordan Phillips	DT	6-6	324	R-So.	Towanda, Kan. (Circle HS)
16	Jaz Reynolds	WR	6-2	198	R-Sr.	Houston, Texas (Eisenhower HS)
48	Aaron Ripkowski	FB	6-1	254	Jr.	Dayton, Texas (Dayton HS)
92	Matthew Romar	DT	6-3	286	Fr.	Port Arthur, Texas (Memorial HS)
28	Alex Ross	RB	6-1	209	R-Fr.	Jenks, Okla. (Jenks HS)
95	Quincy Russell	DT	6-4	315	Jr.	San Antonio, Texas (Trinity Valley CC)
15	Zack Sanchez	DB	5-11	176	R-Fr.	Keller, Texas (Central HS)
8	Jalen Saunders	WR	5-9	157	Sr.	Elk Grove, Calif. (Fresno State)
77	Dionte Savage	0L	6-5	339	Jr.	Flint, Mich. (Arizona Western CC)
36	Daniel Schwarz	К	6-2	183	Fr.	Lawton, Okla. (MacArthur HS)
20	Frank Shannon	LB	6-1	229	R-So.	Dallas, Texas (Skyline HS)
25	David Smith	RB	5-10	199	R-Fr.	Midlothian, III. (Bremen HS)
74	Adam Shead	0L	6-4	316	R-Jr.	Cedar Hill, Texas (Cedar Hill HS)
3	Sterling Shepard	WR	5-10	193	So.	Oklahoma City, Okla. (Heritage Hall HS)
80	Jordan Smallwood	WR	6-2	202	Fr.	Jenks, Okla. (Jenks HS)
55	Josiah St. John	0L	6-6	305	Jr.	Toronto, Canada (Trinity Valley CC)
38	Jack Steed	Р	6-5	210	R-Fr.	Katy, Texas (Cinco Ranch HS)
19	Eric Striker	LB	6-0	219	So.	Seffner, Fla. (Armwood HS)
91	Charles Tapper	DE	6-4	261	So.	Baltimore, Md. (City College HS)
96	Mitch Tate	DE	6-4	245	R-So.	Bartlesville, Okla. (Bartlesville HS)
31	Londell Taylor	LB	6-0	213	R-So.	Vian, Okla. (Rose State College)
6	Stanvon Taylor	DB	5-11	173	Fr.	Tulsa, Okla. (East Central HS)
13	Ahmad Thomas	DB	6-1	215	Fr.	Miami, Fla. (Miami Central HS)
14	Cody Thomas	QB	6-5	209	Fr.	Colleyville, Texas (Heritage HS)
1	Kendal Thompson	QB	6-1	199	R-So.	Moore, Okla. (Southmoore HS)
71	Tyrus Thompson	0L	6-5	320	R-Jr.	Pflugerville, Texas (Pflugerville HS)
93	Jordan Wade	DT	6-4	296	R-Fr.	Round Rock, Texas (Stony Point HS)
97	Charles Walker	DT	6-3	281	Fr.	Garland, Texas (South Garland HS)
87	D.J. Ward	DE	6-2	245	Fr.	Moore, Okla. (Southmoore HS)
26	Damien Williams	RB	5-11	211	Sr.	San Diego, Calif. (Arizona Western)
79	Daryl Williams	0L	6-6	321	R-Jr.	Lake Dallas, Texas (Lake Dallas HS)
2	Julian Wilson	DB	6-2	199	R-Jr.	Oklahoma City, Okla. (Southmoore HS)
40	Julian Winters	WR	5-11	169	Sr.	Sacramento, Calif. (Christian Brothers HS)
50	Austin Woods	0L	6-4	311	Sr.	Rockwall, Texas (Rockwall-Heath HS)
12	Derrick Woods	WR	6-1	188	R-Fr.	Inglewood, Calif. (Inglewood HS)
38	Brandon Young	DB	5-10	178	Jr.	Frisco, Texas (Frisco HS)
85	K.J. Young	WR	6-1	176	Fr.	Perris, Calif. (Citrus Hill HS)

OKLAHOMA PRONUNCIATION GUIDE

Hatari Byrd	Hah-taree
Dannon Cavil	cah-VIL
Christian Damiler	DIME-ler
Matt Dimon	DIE-mon
Kass Everett	Kahss
Derek Farniok	FAR-nee-ock
Caleb Gastelum	Gas-tee-limb
Geneo Grissom	GENO
Gabe Ikard	EYE-curd
Nila Kasitati	NEE-luh kah-sih-TAH-tee

Trey Metoyer	muh-TWY-er
Trey Milliard	MILL-erd
Chuka Ndulue	CHOO-kuh en-DOO-loo-ay
Durron Neal	der-RON
Ogbonnia Okoronkwo	Oag-BON-ya oak-RON-quo
Mike Onuoha	oh-NO-hah
Joe Palange	Puh-LAN-gee
Torrea Peterson	Torrie-ah
Adam Shead	Shed

#	Player	Pos	Ht	Wt	Yr	Hometown (Previous School)
42	Dominique Alexander	LB	6-2	216	Fr.	Tulsa, Okla. (Booker T. Washington HS)
27	Dakota Austin	DB	5-11	151	Fr.	Lancaster, Texas (Lancaster HS)
44	Jed Barnett	Р	6-2	227	Jr.	Camas, Wash. (Laney College)
83	Cody Barrow	WR	5-10	185	So.	McKinney, Texas (Allen HS)
10	Blake Bell	QB	6-6	252	R-Jr.	Wichita, Kan. (Bishop Carroll HS)
89	Ashton Bennett	WR	5-10	160	R-Fr.	Manvel, Texas (Manvel HS)
83	Austin Bennett	WR	6-0	163	Fr.	Manvel, Texas (Manvel HS)
11	Lacoltan Bester	WR	6-3	195	Sr.	Scooba, Miss. (East Mississippi CC)
84	Grant Bothun	WR	5-11	188	So.	Rowlett, Texas (Rowlett HS)
46	Jack Braught	К	6-3	170	Fr.	Duncan, Okla. (Duncan HS)
34	Daniel Brooks	DB	5-8	176	R-Fr.	Port Lavaca, Texas (Calhoun HS)
81	Austin Brown	WR	6-3	201	R-So.	Buffalo, S.D. (Sioux Falls)
4	Hatari Byrd	DB	6-1	198	Fr.	Fresno, Calif. (Central East HS)
32	Seth Carter	DB	5-11	186	Sr.	Wichita Falls, Texas (Rider HS)
6	Dannon Cavil	WR	6-5	214	Fr.	San Antonio, Texas (James Madison HS)
88	Cody Chancellor	WR	6-3	177	Fr.	Oklahoma City, Okla. (Bishop McGuinness HS)
24	Brennan Clay	RB	5-11	201	Sr.	San Diego, Calif. (Scripps Ranch HS)
14	Aaron Colvin	DB	6-0	192	Sr.	Tulsa, Okla. (Owasso HS)
70	Christian Daimler	0L	6-6	279	Fr.	Houston, Texas (Stratford HS)
56	Ty Darlington	0L	6-3	288	So.	Apopka, Fla. (Apopka HS)
90	Matt Dimon	DE	6-2	268	Fr.	Katy, Texas (Katy HS)
49 26	David Driskill	DE	6-1	244	Jr.	Oklahoma City, Okla. (Casady HS)
26	Jordan Evans	LB	6-3	216	Fr.	Norman, Okla. (Norman North HS)
75	Tyler Evans	0L	6-5	305	R-Sr.	Strafford, Mo. (Strafford HS)
23	Kass Everett	DB	5-10	189	Sr.	Philadelphia, Pa. (Pierce College)
72	Derek Farniok Rashod Favors	OL DE	6-9 6-1	325	R-So.	, , , ,
29		0L		261	R-Jr.	Fort Worth, Texas (Dunbar HS)
53 22	Tony Feo Roy Finch	RB	6-4 5-7	292 167	R-Jr. Sr.	Pago Pago, American Samoa (Fullerton College) Niceville, Fla. (Niceville HS)
22	Keith Ford	RB	5-7 5-11	205	Fr.	Cypress, Texas (Cypress Ranch HS)
25	Aaron Franklin	LB	6-1	205	R-Jr.	Marshall, Texas (Marshall HS)
32	Trey Franks	DB	5-10	200	R-Jr.	Orange, Texas (West Orange-Stark HS)
45	Caleb Gastelum	LB	6-2	222	Jr.	Claremore, Okla. (Home School)
81	Sam Grant	TE	6-7	258	R-Fr.	North Royalton, Ohio (St. Edward HS)
82	Brannon Green	TE	6-2	256	Sr.	Altamont, Kan. (Fort Scott CC)
85	Geneo Grissom	DE	6-4	263	R-Jr.	Hutchinson, Kan. (Hutchinson HS)
65	Nick Hardaway	0L	6-4	315	Fr.	Moore, Okla. (Westmoore HS)
73	Dylan Hartsook	0L	6-5	299	R-Fr.	Midwest City, Okla. (Choctaw HS)
10	Quentin Hayes	DB	6-0	193	Jr.	Lancaster, Texas (Lancaster HS)
39	Nick Hodgson	К	6-2	193	Jr.	N. Richland Hills, Texas (N. Richland Hills HS)
67	Robert Hollis	DT	6-4	330	R-So.	Tulsa, Okla. (Edison HS)
47	Eric Hosek	K	5-10	153	R-So.	Sherman, Texas (Sherman HS)
18	Michael Hunnicutt	K	6-1	176	R-Jr.	Richardson, Texas (Pearce HS)
52	John-Philip Hughes	0L	6-4	281	R-So.	Tulsa, Okla. (Edison HS)
43	Ruben Hunter	LB	6-2	204	Fr.	Oklahoma City, Okla. (Putnam City North HS)
64	Gabe Ikard	0L	6-3	298	R-Sr.	Oklahoma City, Okla. (Bishop McGuiness HS)
68	Bronson Irwin	0L	6-5	314	Sr.	Mustang, Okla. (Mustang HS)
22	Cortez Johnson	DB	6-2	201	R-So.	New Orleans, La. (Arizona)
54	Nila Kasitati	0L	6-4	312	R-So.	Euless, Texas (Trinity HS)
86	Brandon Kitchens	WR	5-11	161	R-Fr.	Jenks, Okla. (Jenks HS)
89	Connor Knight	TE	6-4	226	R-Fr.	San Antonio, Texas (Reagan HS)
9	Trevor Knight	QB	6-1	201	R-Fr.	San Antonio, Texas (Reagan HS)
30	Thaddeus LaGrone	DB	6-2	193	Fr.	Allen, Texas (Allen HS)
40	P. L. Lindley	DE	6-2	254	R-So.	Round Rock, Texas (Stony Point HS)
87	Zach Long	WR	5-11	173	Fr.	Norman, Okla. (Norman HS)
9	Gabe Lynn	DB	6-0	204	R-Sr.	
78	Kyle Marrs	0L	6-5	307	R-Fr.	San Antonio, Texas (Brandeis HS)
88	Taylor McNamara	TE	6-5	246	R-Fr.	San Diego, Calif. (Westview HS)
17	Trey Metoyer	WR	6-1	185	So.	Whitehouse, Texas (Hargrave Academy)
33	Trey Millard	FB	6-2	253	Sr.	Columbia, Mo. (Rock Bridge HS)
1	L.J. Moore	DB	6-1	166	Fr.	Fresno, Calif. (Central East HS)

Alphabetical Roster



Career Bests

#42 LB DOMINIQUE ALEXANDER #22 RB ROY FINCH

Tackles	19, vs. Texas (10/12/13)
TFL	1.0, vs. Texas (10/12/13)

#10 QB BLAKE BELL

"IV QU DEARE DEEE	
Completions	27, Tulsa (9/14/13)
Attempts	37, Tulsa (9/14/13)
Passing yards	413, Tulsa (9/14/13)
Long pass	82, Tulsa (9/14/13)
Passing TDs	4, Tulsa (9/14/13)
Pass Rating	
Rushes	14, TCU (10/5/13)
Rushing yards	74, Baylor (11/10/12)
Rushing TDs	. 4, 2x, MR: vs. Texas (10/13/12)
Long rush	55, Baylor (11/10/12)

#83 WR AUSTIN BENNETT

Receptions	1, 2x, MR: Tulsa (9/14/13)
Receiving yards	12, Tulsa (9/14/13)
Long reception	12, Tulsa (9/14/13)

#81 WR LACOLTAN BESTER

Receptions	5, vs. Texas (10/12/13)
Receiving yards	70, vs. Texas (10/12/13)
Long reception	47, vs. Texas (10/12/13)
Receiving TDs	1, at Notre Dame (9/28/13)
Long pass	49, at Kansas (10/19/13)
Passing TDs	1, at Kansas (10/19/13)

<u>#4 DB HATARI BYRD</u>

Tackles	3, Tulsa (9/14/13)
---------	--------------------

#24 RB BRENNAN CLAY

Rushes	. 24, at Iowa State (11/3/12)
Rushing yards	. 170, West Virginia (9/7/13)
Rushing TDs	2, Florida A&M (9/8/12)
Long rush	
Receptions	4, 3x, MR: TCU (10/5/13)
Receiving yards	41, Tulsa (9/3/11)
Long reception	16, Tulsa (9/3/11)
Kickoff returns 3, 3x, MF	R: at West Virginia (11/17/12)
Kickoff return yards	96, vs. Texas (10/13/12)
Long kickoff return 46	6, at West Virginia (11/17/12)

#14 DB AARON COLVIN

Tackles	13, vs. Texas Tech (10/22/11)
TFL	2.0, 4x, MR: vs. Texas (10/12/13)
Sacks	2.0, Oklahoma State (11/24/12)
Fumbles forced	
Fumbles recovered	1, 2x, MR: Iowa St. (11/26/11)
PBU 3	, 2x, MR: at West Virginia (11/17/12)
Interceptions1,	, 4x, MR: Oklahoma State (11/24/12)

<u>#90 DE MATT DIMON</u>

Tackles 2, at K	ansas (10/19/13)
-----------------	------------------

#26 LB JORDAN EVANS

Tackles 4,	Tulsa (9/14/13)
TFL0.5,	Tulsa (9/14/13)

#23 DB KASS EVERETT

Tackles	2, 2x, MR: at Kansas (10/19/13)
Sack	1.0, West Virginia (9/7/13)
TFL	1.0, 2x, MR: at Kansas (10/19/13)
Fumbles forced	1, 2x, MR: West Virginia (9/7/13)

#29 DE RASHOD FAVORS

Tackles	4, 2x, MR: Kansas (9/20/12)
TFL	. 1.0, 2x, MR: Kansas (10/20/12)
Sacks	. 1.0, 2x, MR: Kansas (10/20/12)

Rushes	
Rushing yards	
Long rush	55, vs. Texas Tech (10/22/11)
Rush TDs	. 1, 6x, MR: Florida A&M (9/8/12)
Receptions	7, at Kansas State (10/29/11)
Receiving yards	69, at Kansas State (10/29/11)
Receiving TDs	1, Tulsa (9/14/13)
Long reception	47, Ball State (10/1/11)
Kickoff returns	4, Texas Tech (10/22/11)
Kickoff return yards	112, Kansas (10/20/12)
Long kickoff return	100, Kansas (10/20/12)
Kickoff return TDs	1, Kansas (10/20/12)

#21 RB KEITH FORD

Rushes	7, Tulsa (9/14/13)
Rushing yards	46, Tulsa (9/14/13)
Long rush	23, Tulsa (9/14/13)
Rushing TDs	1, Tulsa (9/14/13)

#25 LB AARON FRANKLIN

Tackles	6, Florida A&M (9/8/12)
TFL	1.0, Florida A&M (9/8/12)
Sacks	1.0, Florida A&M (9/8/12)
QBH	1, Notre Dame (10/27/12)

#32 DB TREY FRANKS

Tackles	
Kickoff returns	6, Baylor (11/19/11)
Kickoff return yards	129, Baylor (11/19/11)
Long kickoff return	

#45 LB CALEB GASTELUM

<u>#82 TE BRANNON GREEN</u>

Receptions	1, 3x, MR: Kansas State (9/8/12)
Receiving yards	18, 2x, MR: Florida A&M (9/8/12)
Long reception	18, 2x, MR: Florida A&M (9/8/12)
Receiving TDs	1, at UTEP (9/1/12)

#85 DE GENEO GRISSOM

Tackles	6, at Notre Dame (9/28/13)
TFL	.1.0, 3x, MR: vs. Texas (10/12/13)
Interceptions	1, vs. Texas (10/12/13)

#10 DB QUENTIN HAYES

Tackles	8, 3x, MR: vs. Texas (10/12/13)
TFL	2.0, vs. Texas (10/12/13)

#39 K NICK HODGSON

<u>#18 K MICHAEL HUNNICUTT</u>

Field goals made4	I, 2x, MR: Iowa State (11/26/11)
Long field goal	. 53, at Kansas State (10/29/11)
PATs made	

#22 DB CORTEZ JOHNSON

<u>#9 QB TREVOR KNIGHT</u>

Completions	11, ULM (8/31/13)
Attempts	
Passing yards	119, West Virginia (9/7/13)
Long pass	32, West Virginia (9/7/13)
Passing TDs	
Rushes	13, ULM (8/31/13)
Rushing yards	103, ULM (8/31/13)
Long rush	24, ULM (8/31/13)

#40 DE P.L. LINDLEY

Tackles	. 5, at Kansas (10/19/13)
---------	---------------------------

#9 DB GABE LYNN

Tackles	7, Texas Tech (10/22/11)
TFL	2.0, at UTEP (9/1/12)
Interception	.1, 2x, MR: Tulsa (9/14/13)

#17 WR TREY METOYER

Receptions	4, at UTEP (9/1/12)
Receiving yards	
Long reception	27, Kansas State (9/22/12)
Receiving TDs	1, 2x, MR: ULM (8/31/13)

#33 FB TREY MILLARD

Rushes	
Rushing yards	. 61, at Kansas State (10/29/11)
Long rush	. 61, at Kansas State (10/29/11)
Rushing TDs	1, 6x, MR: TCU (10/5/13)
Receptions	5, vs. Texas (10/13/12)
Receiving yards	119, vs. Texas (10/13/12)
Long reception	
Receiving TDs	1, 7x, MR: West Virginia (9/7/13)
Tackles	5, at Kansas (10/15/11)

#98 DE CHUKA NDULUE

Tackles	15, vs. Texas (10/12/13)
TFL	. 1, 5x, MR: at TCU (12/1/12)
Sacks	. 1, 4x, MR: at TCU (12/1/12)
QBH	2, at UTEP (9/1/12)

#13 WR DURRON NEAL

Receptions	4, 2x, MR: TCU (10/5/13)
Receiving yards	64, Tulsa (9/14/13)
Long reception	41, Tulsa (9/14/13)

#7 LB COREY NELSON

Tackles	9, 2x, MR: Notre Dame (10/27/12)
TFL	
Sacks	
Interceptions	1, at Notre Dame (9/28/13)
PBU	2, Tulsa (9/14/13)
QBH	

<u>#84 DE MIKE ONUOHA</u>

#94 DT TORREA PETERSON

Tackles	
TFL	1.0, vs. Texas (10/8/11)

#80 DT JORDAN PHILLIPS

Tackles	4, 2x, MR: at Iowa State (11/3/12)
TFL	1.0, 2x, MR: at Notre Dame (9/28/13)
Sacks	1.0, at Notre Dame (9/28/13)

#16 WR JAZ REYNOLDS

Receptions	7, at Baylor (11/19/11)
Receiving yards	141, Ball State (10/1/11)
Long reception	82, Tulsa (9/14/13)
Receiving TDs	. 2, at Kansas State (10/29/11)

#28 RB ALEX ROSS

Rushes	1, ULM (8/31/13)
Rushing yards	8, ULM (8/31/13)
Long rush	8, ULM (8/31/13)

#15 DB ZACK SANCHEZ

Tackles	6, 2x, MR: Tulsa (9/14/13)
TFL	0.5, Tulsa (9/14/13)
PBU	4, TCU (10/5/13)

Career Bests / Goal to Go

#18 WR JALEN SAUNDERS

Receptions	15, Notre Dame (10/27/12)
Receiving yards	181, Notre Dame (10/27/12)
Long reception	88, at San Diego State (12/3/11)
Receiving TDs	
Punt returns	4, ULM (8/31/13)
Punt return yards	89, Oklahoma State (11/24/12)
Punt return TDs	1, Oklahoma State (11/24/12)
Long punt return	81, Oklahoma State (11/24/12)

#20 LB FRANK SHANNON

Tackles	16, vs. Texas (10/12/13)
TFL	1.0, 4x, MR: TCU, (10/5/13)
Sacks	1.0, 2x, MR: Baylor (11/10/12)
Interceptions	1, at Notre Dame (9/28/13)

#3 WR STERLING SHEPARD

	8, Tulsa (9/14/13)
Receiving yards	123, Tulsa (9/14/13)
Long reception	54, at Notre Dame (9/28/13)
Receiving TDs	2, Tulsa (9/14/13)
Rushes	. 1, 4x, MR: vs. Texas (10/12/13)
Rushing yards	
Long rush	24, vs. Texas (10/12/13)
#41 LB ERIC STRIKE	R

Tackles	
TFL	1.0, 4x, MR: at Kansas (10/19/13)
Sacks	1.0, at Kansas (10/19/13)
QBH	

<u>#91 DE CHARLES TAPPER</u>

#6 DB STANVON TAYLOR

Tackles	3, Tulsa (9/14/13)
РВИ	2, Tulsa (9/14/13)

#93 DT JORDAN WADE

#26 RB DAMIEN WILLIAMS

Rushes	23, Baylor (11/10/12)
Rushing yards	167, vs. Texas (10/13/12)
Long rush	95, vs. Texas (10/13/12)
Rushing TDs	4, Florida A&M (9/8/12)
Receptions 6, 2x, MF	R: at West Virginia (11/17/12)
Receiving Yards	82, Texas Tech (10/6/12)
Receiving TDs	1, TCU (12/1/12)

#2 DB JULIAN WILSON

Tackles	6, 2x, MR: at West Virginia (11/17/12)
TFL	1.0, 3x, MR: at Notre Dame (9/28/13)
PBU	
Interceptions	1, 2x, MR: at Notre Dame (9/28/13)

GOAL-TO-GO SITUATIONS

SUMMARY

GAME-BY-GAME								
Date	Opponent	Offense	Defense					
8/31	ULM	None	None					
9/7	WVU	TD	End of Game					
9/14	Tulsa	TD	TD					
		FG	FG					
		TD	FG					
		TD	TD					
9/28	at Notre Dame	FG	TD					
10/5	TCU	TD	FG					
			TD					
			TD					
10/12	vs. Texas	TD	None					
10/19	at Kansas	TD	TD					
		TD	TD					

	JUMMAN	
Totals	Offense	Defense
Goal-to-Go Situations	10	11
Scores	10	10
Total Points	54	51
Touchdowns	8	7
Field Goals	2	3
Fumbles	0	0
Interceptions	0	0
Missed Field Goals	0	0
Lost on Downs	0	0
End of Half/Game	0	1
Ran Out Clock	0	0

#12 WR DERRICK WOODS

Receptions	1, Tulsa (9/14/13)
Receiving Yards	9, Tulsa (9/14/13)
Long reception	9, Tulsa (9/14/13)



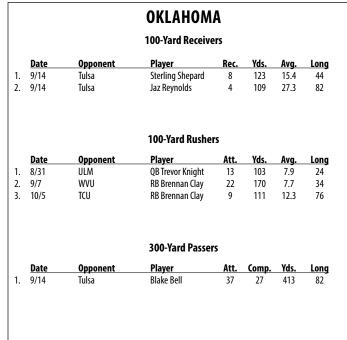
Okla	homa						
Qtr.	Opp.	Time	Scoring Play	Conversion	Play-Yards	TOP	Score
2	ULM	11:15	Jalen Saunders 12 yd pass from Trevor Knight	Hunnicutt kick	14-78	4:06	7-0
2	ULM	5:34	Michael Hunnicutt 41 yd field goal		13-53	3:00	10-0
2	ULM	0:39	Michael Hunnicutt 33 yd field goal		11-56	4:12	13-0
3	ULM	10:42	Brennan Clay 8 yd run	Hunnicutt kick	5-47	1:39	20-0
3	ULM	3:07	Jalen Saunders 18 yd pass from Trevor Knight	Hunnicutt kick	1-18	0:09	27-0
3	ULM	0:38	Trey Metoyer 13 yd pass from Trevor Knight	Hunnicutt kick	3-20	1:24	34-0
1	WVU	4:22	Michael Hunnicutt 44 yd field goal		12-51	4:32	3-7
2	WVU	13:35	Trey Millard 1 yd pass from Trevor Knight	Hunnicutt kick	5-32	1:29	10-7
2	WVU	11:00	Michael Hunnicutt 21 yd field goal		13-83	3:58	13-7
4	WVU	10:16	Michael Hunnicutt 32 yd field goal		9-45	4:34	16-7
1	Tulsa	10:10	Brennan Clay 4 yd run	Hunnicutt kick	12-72	4:50	7-0
1	Tulsa	5:09	Michael Hunnicutt 20 yd field goal		7-89	2:55	10-0
2	Tulsa	10:56	Sterling Shepard 3 yd pass from Blake Bell	Hunnicutt kick	9-75	4:22	17-7
2	Tulsa	7:12	Roy Finch 29 yd pass from Blake Bell	Hunnicutt kick	4-33	1:41	24-7
2	Tulsa	3:41	Michael Hunnicutt 30 yd field goal		9-60	2:42	27-7
3	Tulsa	12:34	Sterling Shepard 35 yd pass from Blake Bell	Hunnicutt kick	3-35	1:25	34-7
4	Tulsa	14:53	Michael Hunnicutt 36 yd field goal		14-56	4:53	37-13
4	Tulsa	9:33	Jalen Saunders 25 yd pass from Blake Bell	Hunnicutt kick	5-75	2:26	44-20
4	Tulsa	2:35	Keith Ford 3 yd run	Hunnicutt kick	11-84	5:35	51-20
1	at Notre Dame	14:11	Corey Nelson 24 yd interception return	Hunnicutt kick	-	-	7-0
1	at Notre Dame	12:15	Damien Williams 11 yd run	Hunnicutt kick	4-32	1:35	14-0
2	at Notre Dame	0:42	Lacoltan Bester 26 yd pass from Blake Bell	Hunnnicutt kick	10-88	4:43	21-7
3	at Notre Dame	8:11	Michael Hunnincutt 27 yd field goal		9-43	4:20	24-14
3	at Notre Dame	2:43	Michael Hunnnicutt 19 yd field goal		9-65	3:53	27-14
4	at Notre Dame	12:24	Sterling Shepard 54 yd pass from Blake Bell	Shepard pass from Bell	5-75	1:46	35-21
1	TCU	2:45	Michael Hunnicutt 39 yd field goal		11-42	4:54	3-0
2	TCU	2:29	Trey Millard 8 yd run	Hunnicutt kick	13-84	6:14	10-0
2	TCU	0:00	Michael Hunnicutt 37 yd field goal		8-48	1:15	13-0
4	TCU	4:37	Brennan Clay 76 yd run	Hunnicutt kick	2-82	0:53	20-10
1	vs. Texas	6:53	Michael Hunnicutt 34 yd field goal		10-58	3:20	3-3
2	vs. Texas	1:06	Damien Williams 3 yd run	Hunnicutt kick	7-20	2:45	3-20
3	vs. Texas	11:08	Michael Hunnicutt 37 yd field goal		8-55	3:52	13-23
4	vs. Texas	10:07	Geneo Grissom 54 yd interception return	Hunnicutt kick	-	-	20-36
2	at Kansas	7:05	Jaz Reynolds 16 yd pass from Bell	Kick failed	6-55	3:09	6-13
2	at Kansas	4:42	Safety		-	-	8-13
2	at Kansas	4:24	Sterling Shepard 49 yd pass from Bester	Hunnicutt kick	1-49	0:10	15-13
2	at Kansas	0:11	Michael Hunnicutt 37 yd field goal		8-28	2:07	18-13
3	at Kansas	10:47	Sterling Shepard 10 yd pass from Bell	Hunnicutt kick	6-58	2:18	25-13
4	at Kansas	10:15	Aaron Colvin PAT return		-	-	27-19
4	at Kansas	4:19	Damien Williams 6 yd run	Hunnicutt kick	11-75	5:56	34-19

Opponent

Qtr.	Opp.	Time	Scoring Play	Conversion	Play-Yards	TOP	Score
1	WVU	8:54	Dreamius Smith 75 yd run	Lambert kick	3-85	0:47	7-0
1	Tulsa	0:18	Trey Watts 2 yd run	Salazar kick	11-75	4:51	7-10
3	Tulsa	9:16	Carl Salazar 26 yd field goal		9-66	3:18	10-34
3	Tulsa	4:46	Carl Salazar 21 yd field goal		4-5	1:21	13-34
4	Tulsa	11:59	Ja'Terian Douglas 6 yd run	Salazar kick	10-75	2:54	20-37
1	at Notre Dame	4:03	TJ Jones 6 yd pass from Tommy Rees	Brindza kick	10-80	5:03	7-14
3	at Notre Dame	12:31	George Atkinson III 80 yd run	Brindza kick	1-80	0:13	14-21
4	at Notre Dame	14:10	Troy Niklas 30 yd pass from Tommy Rees	Brindza kick	7-75	3:33	21-24
3	TCU	3:32	Jaden Oberkrom 25 yd field goal		12-45	7:17	3-13
3	TCU	0:08	Trevone Boykin 2 yd run	Oberkrom kick	6-35	3:24	10-13
4	TCU	2:26	Trevone Boykin 8 yd run	Oberkrom kick	5-75	2:11	17-20
1	vs. Texas	10:13	Anthony Fera 31 yd field goal		15-61	4:47	3-0
1	vs. Texas	2:29	Chris Whaley 31 yd interception return	Fera kick	-	-	10-3
2	vs. Texas	8:46	Marcus Johnson 59 yd pass from Case McCoy	Fera kick	6-73	2:29	17-3
2	vs. Texas	3:22	Anthony Fera 50 yd field goal		7-20	2:45	20-3
2	vs. Texas	0:00	Anthony Fera 43 yd field goal		6-64	0:58	23-10
3	vs. Texas	7:22	Daje Johnson 85 yd punt return	Fera kick	-	-	29-13
3	vs. Texas	0:21	Mike Davis 38 yd pass from Case McCoy	Fera kick	9-70	3:56	36-13
1	at Kansas	8:23	Jimmay Mundine 1 yd pass from Jake Heaps	Wyman kick	10-70	4:44	7-0
2	at Kansas	14:49	James Sims 11 yd run	Kick failed	4-68	2:05	14-0
4	at Kansas	10:15	James Sims 6 yd run	Kick failed	1-6	0:04	19-25



BIG YARDAGE GAMES



	Date	Opponent	Player	Rec.	Yds.	Avg.	Long
	9/14	Tulsa	Jordan James	6	100	16.7	35
			100-Yard Rusher	s			
	Date	Opponent	Player	Att.	Yds.	Avg.	Long
	9/28	at Notre Dame	George Atkinson III	14	148	10.6	80
	10/12	vs. Texas	Johnathan Gray	29	123	4.2	38
	10/12	vs. Texas	Malcolm Brown	23	120	5.2	13
•	10/19	at Kansas	James Sims	23	129	5.6	20
			300-Yard Passers	5			
	Date	Opponent	Player	Att.	Comp.	Yds.	Long

OPPONENT

2013 SPECIAL TEAMS TACKLES

Player	Total	UA/A	ULM	WVU	TULSA	UND	TCU	TEX	KAN	π	BAY	ISU	KSU	OKST
Trey Franks	5	4/1	-	1/0	1/0	-	2/0	0/1	-					
Aaron Franklin	4	3/1	-	1/0	-	-	-	1/1	1/0					
Lacoltan Bester	3	2/1	-	-	1/0	0/1	1/0	-	-					
Aaron Colvin	3	3/0	-	-	-	1/0	-	1/0	1/0					
Kass Everett	2	2/0	-	-	-	-	-	1/0	1/0					
Keith Ford	2	1/1	-	-	0/1	-	-	1/0	-					
Trey Millard	2	2/0	-	1/0	-	-	1/0	-	-					
Dominique Alexander	1	0/1	-	-	0/1	-	-	-	-					
Jordan Evans	1	0/1	-	-	0/1	-	-	-	-					
Quentin Hayes	1	0/1	-	-	0/1	-	-	-	-					
Austin Woods	1	0/1	-	-	-	0/1	-	-	-					

CAREER BIG YARDAGE GAMES

100-Yard Rushers

RB DAMIEN WILLIAMS (4)

	Date	Opponent	Att.	Yds.	TD	Avg.	Long
1.	10/13/12	vs. Texas	22	167	1	7.6	95
2.	9/8/12	Florida A&M	10	156	4	15.6	89
3.	12/1/12	TCU	18	115	1	6.4	66
4.	9/1/12	at UTEP	10	103	1	10.3	65

RB BRENNAN CLAY (3)

	Date	Opponent	Att.	Yds.	TD	Avg.	Long
1.	9/7/13	West Virginia	22	170	0	7.7	34
2.	11/3/12	at Iowa State	24	157	1	6.5	18
3.	10/5/13	TCU	9	111	1	12.3	76

QB TREVOR KNIGHT (1)

	Date	Opponent	Att.	Yds.	TD	Avg.	Long
1.	8/31/13	ULM	13	103	0	7.9	24

100-Yard Receivers

WR JALEN SAUNDERS (4)

	Date	Opponent	Rec.	Yds.	TD	Avg.	Long
1.	10/27/12	Notre Dame	15	181	0	12.1	35
2.	11/24/12	Oklahoma State	10	162	1	16.2	33
3.	11/17/12	at West Virginia	7	123	1	17.6	76
4.	12/1/12	at TCU	7	115	1	16.4	24

WR JAZ REYNOLDS (3)

	Date	Opponent	Rec.	Yds.	TD	Avg.	Long
1.	10/1/11	Ball State	5	141	1	28.2	62
2.	11/19/11	Baylor	7	114	0	16.3	30
3.	9/14/13	Tulsa	4	109	0	27.3	82

WR STERLING SHEPARD (3)

	Date	Opponent	Rec.	Yds.	TD	Avg.	Long
1.	9/14/13	Tulsa	8	123	2	15.4	44
2.	9/22/12	Kansas State	7	108	1	15.4	24
3.	10/5/13	TCU	9	111	1	12.3	76

FB TREY MILLARD (1)

	Date	Opponent	Rec.	Yds.	TD	Avg.	Long
1.	10/13/12	vs. Texas	5	119	1	23.8	73



TURNOVER CHART

OKLAHOMA TAKEAWAYS

Date	Opponent	Takeaway	Qtr.	Yd-Line	Result
8/31	ULM	J. Wilson - INT	3rd	ULM47	TD
9/7	WVU	C. Ndulue - FUM	2nd	0U49	FUM
9/7	WVU	G. Lynn - INT	3rd	0U37	INT
9/7	WVU	G. Lynn - FUM	3rd	0U14	Punt
9/14	Tulsa	G. Lynn - INT	2nd	0U36	TD
9/28	at Notre Dame	C. Nelson - INT	1st	ND24	TD
9/28	at Notre Dame	F. Shannon - INT	1st	ND49	TD
9/28	at Notre Dame	J. Wilson - INT	2nd	0U12	TD
10/12	vs. Texas	P. Lindley - FUM	1st	0U19	INT
10/12	vs. Texas	G. Grissom - INT	4th	0U46	TD

OKLAHOMA GIVEAWAYS

Date	Opponent	Giveaway	Qtr.	Yd-Line	Result
8/31	ULM	C. Smith - INT	4th	ULM43	Downs
9/7	WVU	D. Cook - FUM	2nd	WVU18	Punt
9/7	WVU	W. Clarke - FUM	2nd	WVU38	Punt
9/7	WVU	D. Cook - INT	3rd	WVU0	INT
9/7	WVU	K. Joseph - INT	3rd	WVU4	Fumble
10/12	vs. Texas	C. Whaley - INT	1st	0U31	TD
10/12	vs. Texas	D. Thomas - INT	3rd	UT30	TD
10/19	at Kansas	J. Shepard - FUM	1st	KU32	TD
10/19	at Kansas	J. Shepard - INT	3rd	KU25	Punt

SPECIAL TEAMS											
Date 9/7	Opponent WVU	Takeaway T. Franks - FUM	Qtr. 1st	Yd-Line WVU32	Result TD	Date 10/5	Opponent TCU	Giveaway Team - FUM	Qtr. 3rd	Yd-Line 0U35	Result TD

TURNOVER SUMMARY										
Date	Opponent	Takeaways	Points Off	Giveaways	Points Off	TO Margin	Points Off Margin			
8/31	ULM	1	7	1	0	0	+7			
9/7	West Virginia	4	7	4	0	0	+7			
9/14	Tulsa	1	7	0	0	+1	+7			
9/28	at Notre Dame	3	21	0	0	+3	+21			
10/5	TCU	0	0	1	7	-1	-7			
10/12	vs. Texas	2	7	2	13	0	-6			
10/19	at Kansas	0	0	2	6	-2	-6			
10/26	Texas Tech									
11/7	at Baylor									
11/16	lowa State									
11/23	at Kansas State									
12/7	at Oklahoma State									
Totals		11	49	10	26	+1	+23			



BIG PLAY SUMMARY

RUSHES (10+ YARDS)

n	-	-	-	 c	-
	-	-	-	•	►

Opponent Player

RB Dreamius Smith

RB Charles Sims

RB Charles Sims

RB Charles Sims

RB Wendell Smallwood

RB Dustin Garrison

RB Trey Watts

RB Amir Carlisle

RB Tarean Folston

QB Trevone Boykin

RB Johnathan Gray

RB Malcolm Brown

RB Malcolm Brown

RB James Sims

RB James Sims

RB James Sims

RB James Sims

RB Darrian Miller

RB Darrian Miller

RB George Atkinson III

RB George Atkinson III

			OFFENSE	NODILI		00)	DEF
	Date	Opponent	Oklahoma Player	Yards		Date	Opponent
1.	8/31	ULM	QB Trevor Knight	24	1.	9/7	WVU
2.	8/31	ULM	RB Brennan Clay	13	2.	9/7	WVU
3.	8/31	ULM	RB Roy Finch	11	3.	9/7	WVU
4.	8/31	ULM	RB Roy Finch	21	4.	9/7	WVU
5.	8/31	ULM	QB Trevor Knight	11	5.	9/7	WVU
6.	8/31	ULM	QB Trevor Knight	17	6.	9/7	WVU
7.	8/31	ULM	QB Trevor Knight	15	7.	9/14	Tulsa
8.	8/31	ULM	QB Trevor Knight	18	8.	9/28	at Notre Dame
9.	8/31	ULM	OB Blake Bell	15	9.	9/28	at Notre Dame
10.	9/7	WVU	RB Brennan Clay	33	10.	9/28	at Notre Dame
11.	9/7	WVU	QB Trevor Knight	14	11.	9/28	at Notre Dame
12.	9/7	WVU	RB Damien Williams	16	12.	10/5	TCU
13.	9/7	WVU	QB Trevor Knight	10	12.	10/12	vs. Texas
14.	9/7	WVU	RB Damien Williams	11	15.	10/12	vs. Texas
15.	9/7	WVU	RB Damien Williams	12	15.	10/12	vs. Texas
16.	9/7	WVU	RB Brennan Clay	34	15.	10/12	at Kansas
17.	9/7	WVU	RB Brennan Clay	26	10.	10/19	at Kansas
17.	9/7	WVU	RB Brennan Clay	32	17.	10/19	at Kansas
10. 19.	9/7 9/7	WVU	QB Blake Bell	10	10.	10/19	at Kansas
20.	9/7 9/7	WVU	RB Brennan Clay	10	20.	10/19	at Kansas
20. 21.	9/7 9/7	WVU	RB Damien Williams	14	20.	10/19	
				17	21.	10/19	at Kansas
22.	9/7 0/7	WVU WVU	QB Blake Bell				
23.	9/7		RB Brennan Clay	14			
24.	9/14	Tulsa	QB Blake Bell	11			
25.	9/14	Tulsa	RB Roy Finch	48			
26.	9/14	Tulsa	RB Keith Ford	23			
27.	9/14	Tulsa	RB Roy Finch	11			
28.	9/28	at Notre Dame	RB Damien Williams	11			
29.	9/28	at Notre Dame	RB Damien Williams	19			
30.	9/28	at Notre Dame	QB Blake Bell	12			
31.	9/28	at Notre Dame	QB Blake Bell	10			
32.	9/28	at Notre Dame	QB Blake Bell	11			
33.	9/28	at Notre Dame	QB Trevor Knight	30			
34.	9/28	at Notre Dame	RB Brennan Clay	15			
35.	9/28	at Notre Dame	RB Brennan Clay	12			
35.	9/28	at Notre Dame	RB Brennan Clay	12			
36.	10/5	TCU	QB Blake Bell	12			
37.	10/5	TCU	RB Brennan Clay	11			
38.	10/5	TCU	QB Blake Bell	15			
39.	10/5	TCU	RB Brennan Clay	76			
40.	10/5	TCU	QB Blake Bell	13			
41.	10/5	TCU	QB Blake Bell	17			
43.	10/12	vs. Texas	WR Sterling Shepard	24			
44.	10/12	vs. Texas	RB Keith Ford	14			
45.	10/12	vs. Texas	RB Damien Williams	17			
46.	10/12	vs. Texas	RB Roy Finch	12			
47.	10/12	vs. Texas	RB Brennan Clay	18			
48.	10/19	at Kansas	QB Blake Bell	27			
49.	10/19	at Kansas	QB Blake Bell	15			
50.	10/19	at Kansas	FB Trey Millard	33			
51.	10/19	at Kansas	RB Damien Williams	13			
52.	10/19	at Kansas	RB Roy Finch	15			
53.	10/19	at Kansas	RB Roy Finch	23	1		

OFFENSE

PASS PLAYS (20+ YARDS)

DEFENSE

	Date	Opponent	Oklahoma Players	Yards		Date	Opponent	Opponent Players	Yards
1.	9/7	WVU	Lacoltan Bester from Knight	32	1.	9/7	WVU	Ronald Carswell from Millard	33
2.	9/7	WVU	Jalen Saunders from Knight	30	2.	9/14	Tulsa	Trey Watts from Green	25
3.	9/14	Tulsa	Jaz Reynolds from Bell	82	3.	9/14	Tulsa	Jordan James from Green	35
4.	9/14	Tulsa	Durron Deal from Bell	41	4.	9/14	Tulsa	Conner Floyd from Green	20
5.	9/14	Tulsa	Roy Finch from Bell	29	5.	9/14	Tulsa	Jordan James from Green	21
6.	9/14	Tulsa	Sterling Shepard from Bell	44	6.	9/28	at Notre Dame	Troy Niklas from Rees	30
7.	9/14	Tulsa	Sterling Shepard from Bell	35	7.	10/5	TCU	Cam White from Boykin	20
8.	9/14	Tulsa	Jalen Saunders from Bell	25	8.	10/5	TCU	David Porter from Boykin	45
9.	9/28	at Notre Dame	Lacoltan Bester from Bell	26	9.	10/5	TCU	B.J. Catalon from Boykin	21
10.	9/28	at Notre Dame	Sterling Shepard from Bell	54	10.	10/12	vs. Texas	Kendal Sanders from McCoy	22
11.	10/12	vs. Texas	Trey Millard from Bell	29	11.	10/12	vs. Texas	Jaxon Shipley from McCoy	21
12.	10/12	vs. Texas	Lacoltan Bester from Bell	47	12.	10/12	vs. Texas	Marcus Johnson from McCoy	59
13.	10/19	at Kansas	Jalen Saunders from Bell	25	13.	10/12	vs. Texas	Mike Davis from McCoy	38
14.	10/19	at Kansas	Sterling Shepard from Bester	49					

Yards

75

11

10

16

16

14

22

10

36

80

14

12

38

11

13

14

20

12

38

11

14



INDIVIDUAL

Rushed 30 times OU: 30, Dominique Whaley at Kansas (10/15/11) Opp.: 32, Jordan Todman, Connecticut (1/1/11) **Rushed 40 times** OU: 55, Steve Owens at Oklahoma State (11/29/69) Opp.: 40, Ricky Williams, Texas (10/11/97) Rushed 50 times OU: 55, Steve Owens at Oklahoma State (11/29/69) **Opp.: Under research Rushed for 100 yards** OU: 111, Brennan Clay, TCU (10/5/13) Opp.: 129, James Sims at Kansas (10/19/13) Quarterback rushed for 100 yards OU: 103, Trevor Knight, ULM (8/31/13) Opp.: 229, Johnny Manziel vs. Texas A&M (1/4/13) **Rushed for 200 yards** OU: 208, DeMarco Murray vs. Utah State (9/4/10) Opp.: 229, Johnny Manziel vs. Texas A&M (1/4/13) Rushed for 250 yards OU: 291, De'Mond Parker vs. Texas (10/11/97) Opp.: 344, Tavon Austin at West Virginia (11/17/12) Two 100-yard rushers OU: 122, Chris Brown and 114, Mossis Madu vs. Missouri (12/6/08) Opp.: 123, Johnathan Gray & 120, Malcolm Brown vs. Texas (10/12/13) Three 100-yard rushers OU: 122, Kenyon Rasheed, 110, Ike Lewis and 107, Dewell Brewster vs. Pittsburgh (9/15/90) Opp.: Never Quarterback rushed for 100 yards OU: 103, Trevor Knight, ULM (8/31/13) Opp.: 229, Johnny Manziel vs. Texas A&M (1/4/13) Had a 70-yard run from scrimmage OU: 76, Brennan Clay, TCU (10/5/13) Opp.: 80, George Atkinson III at Notre Dame (9/28/13) Rushed for three touchdowns OU: 4, Blake Bell, vs. Texas (10/13/12) Opp.: 4, Joseph Randle, Oklahoma State (11/24/12) **Rushed for four touchdowns** OU: 4, Blake Bell, vs. Texas (10/13/12) Opp.: 4, Joseph Randle, Oklahoma State (11/24/12) **Rushed for five touchdowns** OU: 5, DeMarco Murray vs. North Texas (9/1/07) **Opp.:** Never Rushed for six touchdowns OU: 6, Quentin Griffin vs. Texas (10/7/00) **Opp.:** Never Passed for 300 yards OU: 413, Blake Bell, Tulsa (9/14/13) Opp.: 320, Geno Smith at West Virginia (11/17/12) Passed for 400 yards OU: 413, Blake Bell, Tulsa (9/14/13) Opp.: 479, Robert Griffin III, Baylor (11/19/11) Passed for 500 yards OU: 500, Landry Jones, Oklahoma State (11/24/12) **Opp.:** Never Attempted 40 passes OU: 48, Landry Jones vs. Texas A&M (1/4/13) Opp.: 41, Paul Millard vs. West Virginia (9/7/13) Attempted 50 passes OU: 71, Landry Jones, Oklahoma State (11/24/12) Opp.: 64, Ryan Tannehill, Texas A&M (11/5/11) Attempted 60 passes OU: 71, Landry Jones, Oklahoma State (11/24/12) Opp.: 64, Ryan Tannehill, Texas A&M (11/5/11) Threw three touchdown passes OU: 4, Blake Bell, Tulsa (9/14/13) Opp.: 4, Geno Smith at West Virginia (11/17/12)

OU: 4, Blake Bell, Tulsa (9/14/13) Opp.: 4, Geno Smith at West Virginia (11/17/12) Threw five touchdown passes OU: 6, Landry Jones at West Virginia (11/17/12) Opp.: 5, Matt Leinart, USC (1/4/05) Threw six touchdown passes OU: 6, Landry Jones at West Virginia (11/17/12) Opp.: Under research Non-quarterback touchdown pass OU: 49, Lacoltan Bester to Sterling Shepard at Kansas (10/19/13) Opp.: 5, Rex Burkhead to Kyler Reed, Nebraska (12/4/10) Caught 10 passes OU: 15, Justin Brown & 10, Jalen Saunders, Oklahoma State (11/24/12) Opp.: 11, Josh Stewart, Oklahoma State (11/24/12) Had 100 yards receiving OU: 123, Sterling Shepard & 109, Jaz Reynolds, Tulsa (9/14/13) Opp.: 104, Ryan Swope vs. Texas A&M (1/4/13) Had 150 yards receiving OU: 162, Jalen Saunders, Oklahoma State (11/24/12) Opp.: 150, Josh Stewart, Oklahoma State (11/24/12) Had 200 yards receiving OU: 217, Ryan Broyles at Kansas (10/15/11) Opp.: 205, Stedman Bailey at West Virginia (11/17/12) Had a 70-yard pass completion OU: 82, Blake Bell to Jaz Reynolds, Tulsa (9/14/13) Opp.: 75, Clint Chelf to Josh Stewart, Oklahoma State (11/24/12) Caught two touchdown passes OU: 2, Sterling Shepard at Kansas (10/19/13) Opp.: 4, Stedman Bailey at West Virginia (11/17/12) Caught three touchdown passes OU: 4, Kenny Stills at West Virginia (11/17/12) Opp.: 4, Stedman Bailey at West Virginia (11/17/12) Caught four touchdown passes OU: 4, Kenny Stills at West Virginia (11/17/12) Opp.: 4, Stedman Bailey at West Virginia (11/17/12) Two 100-yard receivers OU: 123, Sterling Shepard & 109, Jaz Reynolds, Tulsa (9/14/13) Opp.: 176, Ernie Pierce and 145, Brandon Banks, Kansas State (10/25/08) 100-yard rusher and 100-yard receiver OU: 115 (rush), Damien Williams, 108 (rec.), Jalen Saunders at TCU (12/1/12) Opp.: 229 (rush), Johnny Manziel, 104 (rec.), Ryan Swope vs. Texas A&M (1/4/13) Returned a punt for a touchdown OU: 81, Jalen Saunders, Oklahoma State (11/24/12) Opp.: 85, Daje Johnson vs. Texas (10/12/13) Returned a kickoff for a touchdown OU: 100, Roy Finch, Kansas (10/20/12) Opp.: 100, Fozzy Whittaker, Texas (10/8/11) Returned an interception for a touchdown OU: 54, Geneo Grissom vs. Texas (10/12/13) Opp.: 31, Chris Whaley vs. Texas (10/12/13) Returned a fumble for a touchdown OU: 56, Jamell Fleming and 19, David King vs. Texas (10/8/11) Opp.: 1, Jarell Childs, Kansas State (9/22/12) Returned a blocked field goal for a touchdown OU: 48, Darryl Bright vs. Texas Tech (11/21/98) **Opp.: Under research** Returned a blocked punt for a touchdown OU: 0, Will Peoples vs. Texas Tech (11/23/02) Opp.: 24, Nathan Jeffery at UTEP (9/1/12) Had 10 tackles OU: 19, Dominique Alexander & 16, Frank Shannon & 15, Chuka Ndulue vs. Texas (10/12/13) Opp.: 11, Chris Hackett, TCU (10/5/13) Had 15 tackles OU: 19, Dominique Alexander & 16, Frank Shannon & 15, Chuka Ndulue vs. Texas (10/12/13) Opp.: 15, Shawn Jackson, Tulsa (9/14/13) Had 20 tackles OU: 22, Rocky Calmus at Colorado (10/30/99) **Opp.: Under research**

Threw four touchdown passes



Blocked a punt OU: Matt Dimon at Kansas (10/19/13) Opp.: Richard Spencer at UTEP (9/1/12) **Blocked a field goal** OU: Brodney Pool vs. Oregon (9/18/04) Opp.: Horace Miller at UTEP (9/1/12) Blocked an extra point attempt OU: Jordan Wade at Kansas (10/19/13) Opp.: Chris Whaley vs. Texas (10/13/12) **Recorded a safety** OU: Team at Kansas (10/19/13) (Blocked punt) Opp.: Team, Texas A&M (11/6/10) (Bad snap thru end zone) **Kicked three field goals** OU: 3, Michael Hunnicutt, West Virginia (9/7/13) Opp.: 3, Kyle Brindza, Notre Dame (10/27/12) Had 50-yard field goal OU: 53, Michael Hunnicutt at Kansas State (10/29/11) Opp.: 50, Anthony Fera vs. Texas (10/12/13) Had a 70-yard punt OU: 75, Tress Way at TCU (12/1/12) Opp.: 73, Mike Brandtner, Iowa State (10/14/06) Converted a two-point conversion OU: Blake Bell to Sterling Shepard at Notre Dame (9/28/13) Opp.: Ryan Tannehill to Malcome Kennedy, Texas A&M (11/5/11) Returned a blocked PAT for a two-point conversion: OU: 98, Aaron Colvin at Kansas (10/19/13) Opp.: 91, Quandre Diggs vs. Texas (10/13/12)

TEAM

Scored 40 points OU: 51-20, Tulsa (9/14/13) Opp: 41-13, Texas A&M (1/4/13) **Scored 50 points** OU: 51-20, Tulsa (9/14/13) Opp.: 55-19, USC (1/4/05) Scored 60 points OU: 63-21, vs. Texas (10/13/12) Opp.: 69-7, Nebraska (11/1/97) Scored 70 points OU: 79 vs. North Texas (9/1/07) Opp.: 73-21, Nebraska (11/2/96) Posted a shutout OU: 34-0, ULM (8/31/13) Opp.: 29-0, at Texas A&M (11/7/98) **Rushed for 200 yards** OU: 235, at Kansas (10/19/13) Opp.: 255, vs. Texas (10/12/13) **Rushed for 300 yards** OU: 316, West Virginia (9/7/13) Opp.: 326, vs. Texas A&M (1/4/13) **Rushed for 400 yards** OU: 411 vs. Louisville (9/27/97) Opp.: 458 at West Virginia (11/17/12) **Rushed for 500 yards** OU: 518 vs. New Mexico State (9/2/89) **Opp.:** Never Rushed for 600 yards OU: 768 vs. Kansas State (10/15/88) Opp.: Never Rushed for 700 yards OU: 768 vs. Kansas State (10/15/88) Opp.: Never Rushed for less than 100 yards 0U: 15, Notre Dame (10/27/12) Opp.: 44, TCU (10/5/13) **Rushed for five touchdowns** OU: 6, vs. Texas (10/13/12) Opp.: 5, Oklahoma State (11/24/12)

Rushed for six touchdowns OU: 6, vs. Texas (10/13/12) Opp.: 8, Nebraska (11/1/97) **Rushed for seven touchdowns** OU: 8, Florida A&M (9/8/12) Opp.: 8, Nebraska (11/1/97) **Rushed for eight touchdowns** OU: 8, Florida A&M (9/8/12) Opp.: 8, Nebraska (11/1/97) Passed for 300 yards OU: 413, Tulsa (9/14/13) Opp.: 307, vs. Texas A&M (1/4/13) Passed for 400 vards OU: 413, Tulsa (9/14/13) Opp.: 485, Baylor (11/19/11) Passed for 500 yards OU: 500, Oklahoma State (11/24/12) Opp.: Never Passed for less than 100 yards OU: 77 at Oklahoma State (11/25/06) Opp.: 16 at Kansas (10/19/13) Passed for five touchdowns OU: 6, at West Virginia (11/17/12) Opp.: 5, USC (1/4/05) Passed for six touchdowns OU: 6, at West Virginia (11/17/12) Opp.: Never Gained 500 yards total offense OU: 607, Tulsa (9/14/13) Opp.: 633, vs. Texas A&M (1/4/13) Gained 600 yards total offense OU: 607, Tulsa (9/14/13) Opp.: 633, vs. Texas A&M (1/4/13) Gained 700 yards total offense OU: 829 vs. Kansas State (10/15/88) Opp.: 778, at West Virginia (11/17/12) Gained 800 yards total offense OU: 829 vs. Kansas State (10/15/88) **Opp.:** Never Held under 100 total yards OU: 83 vs. Navy (10/2/65) Opp.: 44 vs. Idaho State (9/12/09) Held under 200 total yards OU: 183 vs. Iowa State (10/16/10) Opp.: 166, ULM (8/31/13) **Gained 30 first downs** OU: 44 vs. Oklahoma State (11/24/12) Opp.: 32 at West Virginia (11/17/12)

8.31.13 • Gaylord Family - Oklahoma Mem. Stadium (84,911) • Norman, Okla.



NORMAN, Okla. -- Trevor Knight rushed for 103 yards on 13 carries and threw three touchdown passes -- two to Jalen Saunders -- in his first start, and No. 16 Oklahoma beat ULM 34-0.

Oklahoma gave coach Bob Stoops his 150th career win, putting him seven behind Barry Switzer on the Sooners' career coaching wins list. Oklahoma is 5-0 under Stoops in August games and 14-1 in home openers

The shutout was the 14th under Stoops and the first in a season opener since doing it in a 37-0 win vs. Tulsa (8/30/02).

Knight became the first Oklahoma quarterback to rush for 100 or more yards in a game since Jason White had 117 yards rushing against Kansas on Oct. 13, 2001. A redshirt freshman, Knight was the fourth freshman quarterback to start a season for Oklahoma in modern times, joining Steve Collins (1989), Eric Moore (1995) and Sam Bradford (2007).

ULM upset then-No. 8 Arkansas on the road to open the 2012 season, but the Warhawks didn't get untracked offensively against a revamped Oklahoma defense. The Warhawks crossed midfield only twice and recorded only nine first downs and 166 yards of offense.

Score by Quarters	1	2	3	4	Score	
ULM	0	0	0	0	- 0	Record: (0-1)
Oklahoma	0	13	21	0	- 34	Record: (1-0)

Scoring Summary:

- 2nd 11:15 OU Saunders, Jalen 12 yd pass from Knight, Trevor (Hunnicutt, Mike kick), 14-78 4:06 05:34 OU - Hunnicutt, Mike 41 yd field goal, 13-53 3:00
- 00:39 OU Hunnicutt, Mike 33 yd field goal, 11-56 4:12
- 10:42 OU Clay, Brennan 8 yd run (Hunnicutt, Mike kick), 5-47 1:39 3rd 03:07 OU - Saunders, Jalen 18 yd pass from Knight, Trevor (Hunnicutt, Mike kick), 1-18 0:09 00:38 OU - Metoyer, Trey 13 yd pass from Knight, Trevor (Hunnicutt, Mike kick), 3-20 1:24

	ULM	00
FIRST DOWNS	9	25
RUSHES-YARDS (NET)	22-38	50-305
PASSING YDS (NET)	128	124
Passes Att-Comp-Int	39-20-1	33-14-1
TOTAL OFFENSE PLAYS-YARDS	61-166	83-429
Fumble Returns-Yards	0-0	0-0
Punt Returns-Yards	0-0	4-55
Kickoff Returns-Yards	0-0	0-0
Interception Returns-Yards	1-0	1-0
Punts (Number-Avg)	10-46.2	7-43.6
Fumbles-Lost	0-0	2-0
Penalties-Yards	2-21	7-78
Possession Time	27:21	32:39
Third-Down Conversions	2 of 16	7 of 17
Fourth-Down Conversions	0 of 2	0 of 0
Red-Zone Scores-Chances	0-1	5-5
Sacks By: Number-Yards	2-14	1-1

RUSHING: ULM-Edwards, Jyruss 3-9; Washington, M 7-7; Brown, Brayle 1-6; Davis, Cortney 3-4; Manton, Justin 1-3; Browning, K 4-3; Meadors Jr., N 2-3; McNeal, D 1-3.

OU-Knight, Trevor 13-103; Williams, Damien 16-66; Clay, Brennan 8-43; Finch, Roy 4-42; Ford, Keith 4-20; Bell, Blake 2-10; Shepard, Sterling 1-9; Ross, Alex 1-8; Millard, Trey 1-4.

PASSING: ULM-Browning, K 20-39-1-128. Oklahoma-Knight, Trevor 11-28-1-86; Bell, Blake 3-5-0-38.

RECEIVING: ULM-Ceaser, Rashon 5-39; Hamm, Je'Ron 5-38; Maye, Tavarese 3-19; Washington, M 2-7; Cook, Tony 1-11; Scioneaux, H 1-7; Jackson, Kenzee 1-4; Davis, Cortney 1-3; Edwards, Jyruss 1-0. OU-Saunders, Jalen 3-30; Neal, Durron 2-27; Millard, Trey 2-11; Finch, Roy 2-2; Metoyer, Trey 1-13; Reynolds, Jaz 1-12; Shepard, Sterling 1-11; Bennett, Austin 1-11; Bester, LaColtan 1-7.

INTERCEPTIONS: ULM-Smith, Cordero 1-0, Oklahoma-Wilson, Julian 1-0,

FUMBLES: ULM-None. Oklahoma-Millard, Trey 1-0; Knight, Trevor 1-0.

SACKS (UA-A): ULM-Blakes, Cameron 1-1; Caldwell, K 0-1. Oklahoma-Nelson, Corey 1-0.

TACKLES (UA-A): ULM-Blakes, Cameron 9-7; Smith, Cordero 4-6; Lane, Mitch 3-4; Stovall, Ray 5-1; Backus, Justin 5-1; Johnson, M 3-3; Lewis, R 3-0; Newsome, Isaiah 2-1; Caldwell, Trey 2-1; Moss, Austin 1-2; Pipkins, Lenzy 0-3; Kissinger, H 2-0; Eddie, Vincent 2-0; Gautney, Joey 1-1; Cagins, Tevyn 1-1; Jefferies, E 0-2; Johnson, G 0-2; Caldwell, K 0-1; Edmond, Malcolm 0-1; Tharp, Madison 0-1. OU-Nelson, Corey 5-3; Shannon, Frank 4-3; Colvin, Aaron 4-0; Gastelum, Caleb 3-0; Sanchez, Zack 2-1; Tapper, Charles 2-1; Lynn, Gabe 2-0; Grissom, Geneo 2-0; Phillips, Jordan 1-1; Hayes, Quentin 1-1; Wade, Jordan 1-1; Russell, Quincy 0-2; Clay, Brennan 1-0; Striker, Eric 1-0; Alexander, Dominique 0-1.

9.7.13 • Gaylord Family - Oklahoma Mem. Stadium (84,692) • Norman, Okla.

	WEST VIRGINIA	7
N	#16 OKLAHOMA	16

NORMAN, Okla. -- A pounding rushing attack, and a relentless defense gave No. 16 Oklahoma a 16-7 win over West Virginia to open Big 12 play.

Brennan Clay had a career-high 170 yards rushing to lead the Sooner ground attack that went for 316 yards. Clay finished with 22 carries and topped his previous best of 157 yards rushing against lowa State (11/3/12) and rushed for the most yardage by an OU player since DeMarco Murray had 208 yards vs. Utah State (9/4/10)

The No. 16 Sooners (2-0, 1-0 Big 12) scored the game's final 16 points after trailing 7-0 in the first quarter. Senior fullback Trey Millard caught a 1-yard touchdown and junior kicker Michael Hunnicutt tacked on three field goals.

The win was the ninth straight for the Sooners over Big 12 opponents and gave OU its 12th season starting 2-0 in the last 15 seasons under head coach Bob Stoops.

Score by Quarters	1	2	3	4	Score	
West Virginia	7	0	0	0	- 7	Record: (1-1)
Oklahoma	3	10	0	3	- 16	Record: (2-0)

Scoring Summary:

- 08:54 WVU Smith,Dreamius 75 yd run (Lambert,Josh kick), 3-85 0:47 1st
- 04:22 OU Hunnicutt, Mike 44 yd field goal, 12-51 4:32 13:35 OU - Millard, Trey 1 yd pass from Knight, Trevor (Hunnicutt, Mike kick), 5-32 1:29 2nd
- 00:11 OU Hunnicutt, Mike 21 yd field goal, 13-83 3:58 4th
- 10:16 OU Hunnicutt, Mike 32 yd field goal, 9-45 4:34

	wvu	OU
FIRST DOWNS	19	21
RUSHES-YARDS (NET)	24-169	57-316
PASSING YDS (NET)	218	119
Passes Att-Comp-Int	41-21-1	21-10-2
TOTAL OFFENSE PLAYS-YARDS	65-387	78-435
Fumble Returns-Yards	0-0	1-27
Punt Returns-Yards	12	3-25
Kickoff Returns-Yards	3-45	1-20
Interception Returns-Yards	2-11	1-6
Punts (Number-Avg)	7-45.3	5-44.6
Fumbles-Lost	3-3	3-2
Penalties-Yards	8-66	9-53
Possession Time	25:34	34:26
Third-Down Conversions	3 of 13	5 of 17
Fourth-Down Conversions	0 of 1	0 of 0
Red-Zone Scores-Chances	0-1	3-5
Sacks By: Number-Yards	1-6	1-9

RUSHING: WVU-Smith, Dreamius 3-77; Sims, Charles 11-57; Smallwood, Wendell 5-25; Garrison, Dustin 3-16; TEAM 1-minus 3; Millard, Paul 1-minus 3. Oklahoma-Clay, Brennan 22-170; Williams, Damien 21-95; Knight, Trevor 7-42; Bell, Blake 2-21; Millard, Trey 1-6; Finch, Roy 3-0; team 1-minus 18.

PASSING: WVU-Millard, Paul 21-41-1-218. Oklahoma-Knight, Trevor 10-20-2-119; Bell, Blake 0-1-0-0.

RECEIVING: WVU-White,Kevin 7-80; Carswell,Ronald 3-44; McCartney,Ivan 3-26; Sims,Charles 2-26; Wendell Smallwood 2-24; Alford, Mario 2-11; Thompson, Jordan 1-5; Clay, Cody 1-2. Oklahoma-Saunders, Jalen 4-60; Bester, Lacoltan 3-46; Shepard, Sterling 2-12; Millard, Trey 1-1.

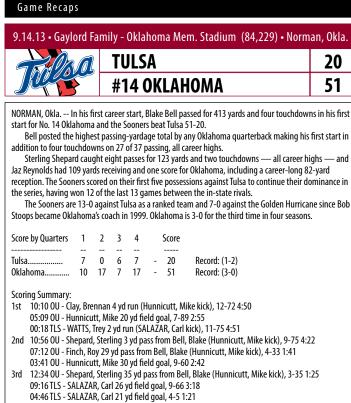
INTERCEPTIONS: WVU-Joseph, Karl 1-11; Cook, Darwin 1-0. Oklahoma-Lynn, Gabe 1-6.

FUMBLES: WVU-Alford, Mario 1-1; White, Kevin 1-1; Millard, Paul 1-1. Oklahoma-Knight, Trevor 1-1; Bester, LaColtan 1-1; team 1-0.

SACKS (UA-A): WVU-Golson, Brandon 2-0. Oklahoma-Everett, Kass 1-0.

TACKLES (UA-A): WVU-Cook, Darwin 9-2; Nick Kwiatkoski 6-5; Joseph, Karl 5-1; Rigg, Doug 3-3; Barber, Jared 3-2; Banks, Ishmael 4-0; Rose, Kyle 3-1; Tonkery, Wes 2-2; Golson, Brandon 3-0; Rowell, Shaq 2-1; Dillon,KJ 2-1; Anderson,Tyler 2-1; Kinsey,Eric 2-1; Bruce,Isaiah 1-2; Bell,Travis 1-2; Rumph,Ricky 0-3; Spain,Quinton 2-0; Clarke,Will 1-1; Brown,Christian 0-2; Hyman,Dontrill 1-0; Millard,Paul 0-1; Harper, Jarrod 0-1; Worley, Daryl 0-1; Gross, Marvin 0-1. Oklahoma-Hayes, Quentin 3-5; Nelson, Corey 3-4; Sanchez, Zack 4-2; Wilson, Julian 2-3; Tapper, Charles 2-3; Striker, Eric 1-4; Colvin, Aaron 3-1; Lynn, Gabe 2-1; Johnson, Cortez 1-2; Grissom, Geneo 1-2; Shannon, Frank 1-1; Franklin, Aaron 1-0; Williams, Damien 1-0; Franks, Trey 1-0; Millard, Trey 1-0; Ndulue, Chuka 1-0; Everett, Kass 1-0; Phillips, Jordan 0-1; Alexander, Dominique 0-1.





Hth 14:53 OU - Hunnicutt, Mike 36 yd field goal, 14-56 4:53 11:59 TLS - DOUGLAS, Ja'Terian 6 yd run (SALAZAR, Carl kick), 10-75 2:54 09:33 OU - Saunders, Jalen 25 yd pass from Bell, Blake (Hunnicutt, Mike kick), 5-75 2:26 02:35 OU - Ford, Keith 3 yd run (Hunnicutt, Mike kick), 11-84 5:35

	TU	OU
FIRST DOWNS	19	27
RUSHES-YARDS (NET)	31-95	44-194
PASSING YDS (NET)	226	413
Passes Att-Comp-Int	33-17-1	37-27-0
TOTAL OFFENSE PLAYS-YARDS	64-321	81-607
Fumble Returns-Yards	0-0	0-0
Punt Returns-Yards	1-77	1-28
Kickoff Returns-Yards	3-69	2-52
Interception Returns-Yards	0-0	1-31
Punts (Number-Avg)	5-40.6	1-45.0
Fumbles-Lost	0-0	0-0
Penalties-Yards	3-15	3-16
Possession Time	24:44	35:16
Third-Down Conversions	7 of 15	12 of 16
Fourth-Down Conversions	1 of 1	0 of 0
Red-Zone Scores-Chances	4-4	7-7
Sacks By: Number-Yards	1-6	1-4

RUSHING: Tulsa-WATTS, Trey 14-60; DOUGLAS, Ja'Terian 8-20; GREEN, Cody 4-6; LANGER, Zack 4-6; HALL, Chris 1-3. Oklahoma-Finch, Roy 8-68; Clay, Brennan 15-49; Ford, Keith 7-46; Bell, Blake 10-24; Millard, Trey 3-7; Saunders, Jalen 1-0.

PASSING: Tulsa-GREEN, Cody 17-33-1-226. Oklahoma-Bell, Blake 27-37-0-413.

RECEIVING: Tulsa-JAMES, Jordan 6-100; WATTS, Trey 5-65; FLOYD, Conner 3-38; WILSON, Tyler 1-14; EPPS, Zach 1-6; PATTERSON, Derek 1-3. Oklahoma-Shepard, Sterling 8-123; Reynolds, Jaz 4-109; Neal, Durron 4-64; Saunders, Jalen 3-47; Bester, LaColtan 2-16; Millard, Trey 2-minus 1; Finch, Roy 1-29; Bennett, Austin 1-12; Woods, Derrick 1-9; Metoyer, Trey 1-5.

INTERCEPTIONS: Tulsa-None. Oklahoma-Lynn, Gabe 1-31.

FUMBLES: Tulsa-None. Oklahoma-None.

SACKS (UA-A): Tulsa-JACKSON, Shawn 1-0. Oklahoma-Phillips, Jordan 0-1; Tapper, Charles 0-1.

TACKLES (UA-A): Tulsa-JACKSON, Shawn 9-6; MUDOH, Michael 6-4; DOBBINS, Dwight 8-1; WALKER, Darnell 5-3; WHITE, Bradley 2-6; OSBORNE, Mitchell 4-3; SIZELOVE, Jake 4-1; LUETJEN, Derrick 2-2; TODD, Brentom 1-3; HUMMINGBIRD, Chris 2-1; MARTIN, Trent 1-2; JENNINGS, DeWitt 1-1; BRUBAKER, Jesse 1-1; ALEXANDER, Derrick 0-2; LANGER, Zack 1-0; McDANIEL, Austin 1-0; CARMAN, Hayden 1-0; WATTS, Trey 0-1; DOUGLAS, JaTerian 0-1. Oklahoma-Shannon, Frank 6-4; Sanchez, Zack 4-2; Tapper, Charles 1-5; Nelson, Corey 4-1; Striker, Eric 3-1; Evans, Jordan 1-3; Alexander, Dominique 0-4; Taylor, Stanvon 3-0; Wilson, Julian 1-2; Byrd, Hatari 1-2; Grissom, Geneo 0-3; Phillips, Jordan 0-3; Johnson, Cortez 1-1; Hayes, Quentin 1-1; Bester, LaColtan 1-0; Dimon, Matt 1-0; Franks, Trey 1-0; Everett, Kass 0-1; Austin, Dakota 0-1; Russell, Quincy 0-1; Moore, LJ 0-1; Nelson, Chaz 0-1; Ford, Keith 0-1.

9.28.13 • Notre Dame Stadium (80,795) • South Bend, Ind.

1 I I	#14 OKLAHOMA	21
	#22 NOTRE DAME	35

SOUTH BEND, Ind. - Oklahoma took advantage of three interceptions, two in the first three minutes as they jumped to a 14-0 lead, and Blake Bell passed for two touchdowns to lead the Sooners to a 35-21 victory over the 22nd-ranked Fighting Irish.

The win ended a seven-game losing streak to Notre Dame and was just the second in 11 meetings for the Sooners against the Irish, including ending an NCAA-record 47-game winning streak in 1957.

Rees didn't see Oklahoma linebacker Eric Striker blitzing and was hit from behind, popping the ball loose, and linebacker Corey Nelson caught it and returned it 24 yards for a TD.

On Notre Dame's next play from scrimmage, Rees' pass ricocheted off the arm of receiver TJ Jones and linebacker Frank Shannon bobbled it before returning it 17 yards to the Notre Dame 32. The Sooners scored another TD four plays later on an 11-yard run by Damien Williams.

Bell, making his second career start, was 22 of 30 passing for 232 yards and two touchdowns including a 26-yard toss to Lacoltan Bester and a 54-yard strike to Sterling Shepard.

Score by Quarters	1	2	3	4	Score	
Oklahoma	14	7	6	8	- 35	Record: (4-0)
Notre Dame	7	0	7	7	- 21	Record: (3-2)

Scoring Summary:

- 1st 14:11 0U Nelson, Corey 24 yd interception return (Hunnicutt, Mike kick) 12:15 0U - Williams, Dam. 11 yd run (Hunnicutt, Mike kick), 4-32 1:35 04:03 ND - JONES, TJ 6 yd pass from REES (BRINDZA kick), 10-80 5:03
- 2nd 00:42 OU Bester, L. 26 yd pass from Bell, Blake (Hunnicutt, Mike kick), 10-88 4:43 3rd 12:31 ND - ATKINSON, G. 80 yd run (BRINDZA kick), 1-80 0:13
- 08:11 0U Hunnicutt, Mike 27 yd field goal, 9-43 4:20
- 02:43 0U Hunnicutt, Mike 19 yd field goal, 9-65 3:53 4th 14:10 ND - NIKLAS 30 yd pass from REES (BRINDZA kick), 7-75 3:33
- 12:24 OU Shepard, S. 54 yd pass from Bell, Blake (Shepard, S. pass from Bell, Blake), 5-75 1:46

	00	ND
FIRST DOWNS	25	12
RUSHES-YARDS (NET)	42-212	29-220
PASSING YDS (NET)	238	104
Passes Att-Comp-Int	31-23-0	25-9-3
TOTAL OFFENSE PLAYS-YARDS	73-450	54-324
Fumble Returns-Yards	0-0	0-0
Punt Returns-Yards	1-1	1-1
Kickoff Returns-Yards	3-75	1-29
Interception Returns-Yards	3-41	0-0
Punts (Number-Avg)	5-42.0	6-40.3
Fumbles-Lost	0-0	0-0
Penalties-Yards	4-31	8-77
Possession Time	35:44	24:16
Third-Down Conversions	5 of 14	4 of 12
Fourth-Down Conversions	0 of 1	0 of 0
Red-Zone Scores-Chances	3-4	1-1
Sacks By: Number-Yards	1-5	0-0

RUSHING: Oklahoma-Clay, Brennan 14-77; Bell, Blake 12-59; Williams, Dam. 9-42; Knight, Trevor 2-24; Finch, Roy 3-15; team 2-minus 5. Notre Dame-ATKINSON, G. 14-148; FOLSTON 2-43; CARLISLE 3-13; MCDANIEL 3-12; HENDRIX 5-10; TEAM 1-minus 1; REES 1-minus 5.

PASSING: Oklahoma-Bell, Blake 22-30-0-232; Knight, Trevor 1-1-0-6. Notre Dame-REES 9-24-3-104; HENDRIX 0-1-0-0.

RECEIVING: Oklahoma-Saunders, Jalen 7-46; Shepard, S. 5-83; Williams, Dam. 4-41; Millard, Trey 2-13; Clay, Brennan 2-7; Bester, L. 1-26; Reynolds, Jaz 1-16; Finch, Roy 1-6. Notre Dame-JONES, TJ 4-42; NIKLAS 2-43; DANIELS 1-13; FULLER 1-11; ATKINSON, G. 1-minus 5.

INTERCEPTIONS: Oklahoma-Nelson, Corey 1-24; Shannon, Frank 1-17; Wilson, Julian 1-0. Notre Dame-None.

FUMBLES: Oklahoma-None. Notre Dame-None.

SACKS (UA-A): Oklahoma-Phillips, J. 1-0. Notre Dame-None.

TACKLES (UA-A): Oklahoma-Shannon, Frank 4-4; Hayes, Quentin 3-5; Grissom, Geneo 3-3; Lynn, Gabe 4-0; Alexander, D. 2-2; Tapper, Charles 0-4; Sanchez, Zack 2-0; Colvin, Aaron 2-0; Wilson, Julian 2-0; Striker, Eric 0-2; Phillips, J. 1-0; Woods, Austin 0-1; Dimon, Matt 0-1; Bester, L. 0-1; Nelson, Corey 0-1. Notre Dame-CALABRESE 3-7; FARLEY 4-5; GRACE 3-6; JACKSON, B. 6-1; SHUMATE 3-4; SMITH, J. 2-5; RUSSELL 4-1; TUITT 2-3; NIX 1-4; COLLINSWORTH 0-4; SCHWENKE 1-1; SHEMBO 1-1; COUNCELL 1-1; FOX 0-2; WILLIAMS, Ish. 0-2; ONWUALU 1-0; BRINDZA 1-0; BUTLER 0-1; CAVALARIS 0-1; SCHMIDT, J. 0-1.



10.5.13 • Gaylord Family - Oklahoma Mem. Stadium (84,992) • Norman, Okla.



NORMAN, Okla. — Brennan Clay broke a 76-yard touchdown run late in the fourth quarter and No. 11 Oklahoma held off TCU 20-17.

Trey Millard had a touchdown run for the Sooners (5-0, 2-0 Big 12) and Michael Hunnicutt hit field goals of 39 and 32 yards.

Oklahoma opened with seven straight defensive 3-and-outs, after finishing a 35-21 win at Notre Dame last Saturday with three. The 10 straight 3-and-outs was the longest such streak recorded by the Sooners since at least the 2003 season.

Oklahoma has won 10 straight Big 12 games, its third-longest streak in conference play since the league formed in 1996. The Sooners have won their last three against TCU (2-3, 0-2) since the Horned Frogs won in Norman in 2005. Against the Sooners, TCU managed only 210 yards of offense, including only 44 yards rushing. TCU had entered the game having won 16 of its last 18 conference road contests.

Score by Quarters	1	2	3	4	Score	
TCU	0	0	10	7	- 17	Record: (2-3, 0-2)
Oklahoma	3	10	0	7	- 20	Record: (5-0, 2-0)

Scoring Summary:

- 02:45 OU Hunnicutt, Mike 39 yd field goal, 11-42 4:54 1st
- 02:29 OU Millard, Trey 8 yd run (Hunnicutt, Mike kick), 13-84 6:14 2nd 00:00 OU - Hunnicutt, Mike 37 yd field goal, 8-48 1:15
- 03:32 TCU Oberkrom, Jaden 25 yd field goal, 12-45 7:17 3rd
- 00:08 TCU Boykin, Trevone 2 yd run (Oberkrom, Jaden kick), 6-35 3:24 04:37 OU - Clay, Brennan 76 yd run (Hunnicutt, Mike kick), 2-82 0:53 4th 02:26 TCU - Boykin, Trevone 8 yd run (Oberkrom, Jaden kick), 5-75 2:11

	TCU	OU
FIRST DOWNS	10	20
RUSHES-YARDS (NET)	27-44	38-203
PASSING YDS (NET)	166	152
Passes Att-Comp-Int	26-16-0	31-20-0
TOTAL OFFENSE PLAYS-YARDS	53-210	69-355
Fumble Returns-Yards	0-0	0-0
Punt Returns-Yards	4-16	1-0
Kickoff Returns-Yards	1-18	1-0
Interception Returns-Yards	0-0	0-0
Punts (Number-Avg)	9-43.4	7-36.6
Fumbles-Lost	3-0	2-1
Penalties-Yards	5-25	3-35
Possession Time	30:02	29:58
Third-Down Conversions	3 of 14	3 of 13
Fourth-Down Conversions	1 of 1	2 of 2
Red-Zone Scores-Chances	3-3	2-2
Sacks By: Number-Yards	3-23	4-15

RUSHING: TCU-James, Waymon 6-22; Boykin, Trevone 12-18; Catalon, B.J. 8-8; TEAM 1-minus 4. Oklahoma-Clay, Brennan 9-111; Bell, Blake 14-61; Williams, Damien 11-27; Millard, Trey 1-8; Finch, Roy 1-0: team 2-minus 4.

PASSING: TCU-Boykin, Trevone 16-26-0-166. Oklahoma-Bell, Blake 20-31-0-152.

RECEIVING: TCU-Slanina, Ty 6-38; White, Cam 4-38; Doctson, Josh 2-18; Porter, David 1-45; Catalon, B.J. 1-21; James, Waymon 1-5; Story, Ja'Juan 1-1. Oklahoma-Shepard, Sterling 5-37; Saunders, Jalen 5-30; Neal, Durron 4-42; Clay, Brennan 4-21; Bester, LaColtan 1-19; Finch, Roy 1-3.

INTERCEPTIONS: TCU-None, Oklahoma-None,

FUMBLES: TCU-TEAM 2-0; Boykin, Trevone 1-0. Oklahoma-Bell, Blake 1-0; Team 1-1.

SACKS (UA-A): TCU-Lathan, Terrell 1-0; Hunter, Chucky 1-0; Tuaua, Mike 1-0. Oklahoma-Tapper, Charles 2-0; Wade, Jordan 1-0; Colvin, Aaron 1-0.

TACKLES (UA-A): TCU-Hackett, Chris 8-3; Olabode, Elisha 5-3; Anderson, J. 3-5; Mallet, Marcus 1-6; Verrett, Jason 4-2; White, Kevin 3-2; Lathan, Terrell 3-2; Kindred, D. 2-1; Carter, Sam 2-1; Hunter, Chucky 2-1; Lewis, Jon 1-1; Pierson, Davion 1-1; Dawson, Paul 0-2; Tuaua, Mike 1-0; Lawson, Tevin 1-0; Gray, Deante' 1-0. Oklahoma-Shannon, Frank 4-3; Ndulue, Chuka 2-4; Nelson, Corey 1-5; Colvin, Aaron 5-0; Tapper, Charles 4-1; Lynn, Gabe 3-1; Hayes, Quentin 1-3; Wade, Jordan 2-0; Wilson, Julian 2-0; Franks, Trey 2-0; Sanchez, Zack 1-1; Striker, Eric 1-1; Peterson, Torrea 0-2; Bester, Lacoltan 1-0; Millard, Trey 1-0; Grissom, Geneo 0-1.

10.12.13 • Cotton Bowl (92,500) • Dallas, Texas

#12 OKLAHOMA	20
TEXAS	36

DALLAS — The Texas defense forced two interceptions, including one returned for a touchdown and limited the Sooners' explosive offense in No. 12 Oklahoma's 36-20 loss to Texas

Texas never trailed after the impressive rumble late in the first quarter by defensive lineman Chris Whaley and went on to a double-digit win. There was also an 85-yard punt return for a touchdown by Daje Johnson in the third quarter after Oklahoma had gotten within 23-13.

OU's Damien Williams scored on a three-vard touchdown run and defensive lineman Geneo Grissom returned an interception 54 yards for a score late in the fourth quarter for the Sooners.

The Sooners had won the last two games in the series by a combined score of 118-38, but came out with their 10-game Big 12 winning streak snapped.

Score by Quarters	1	2	3	4	Score	
Oklahoma	3	7	3	7	- 20	Record: (5-1, 2-1)
Texas	10	13	13	0	- 36	Record: (4-2, 3-0)

Scoring Summary: 15

	ing summary.			
1st	10:13 UT - Fera, Anthony 31	yd field goa	l, 15-61 4:47	
	06:53 OU - Hunnicutt, Micha	ael 34 yd fiel	d goal, 10-58	3:20
	02:29 UT - Whaley, Chris 31	yd intercept	ion return (Fe	ra, Anthony kick)
2nd	08:46 UT - Johnson, Marcus	, 59 yd pass f	rom McCoy, C	ase (Fera, Anthony kick), 6-73 2:29
	03:22 UT - Fera, Anthony 50	yd field goa	I, 7-20 2:45	
	01:06 OU - Williams, Damie	n 3 yd run (H	lunnicutt, Mi	:hael kick), 5-27 2:04
	00:00 UT - Fera, Anthony 43	yd field goa	l, 6-64 0:58	
3rd	11:08 OU - Hunnicutt, Mich	ael 37 yd fiel	d goal, 8-55	3:52
	07:22 UT - Johnson, Daje 85	yd punt ret	urn (Fera, Ant	hony kick blockd)
	00:21 UT - Davis, Mike 38 yo	pass from N	AcCoy, Case (I	era, Anthony kick), 9-70 3:56
4th	10:07 OU - Grissom, Geneo	54 yd interce	ption return	(Hunnicutt, Michael kick)
		OU	UT	
FIRS	T DOWNS	13	24	
	T DOWNS HES-YARDS (NET)			
RUS		13	24	
RUSI	HES-YARDS (NET)	13 33-130	24 60-255 190	
RUSI PASS Pass	HES-YARDS (NET) SING YDS (NET)	13 33-130 133	24 60-255 190	
RUSI PASS Pass TOTA	HES-YARDS (NET) SING YDS (NET) es Att-Comp-Int	13 33-130 133 26-12-2	24 60-255 190 22-13-1	
RUSI PASS Pass TOTA Fum	HES-YARDS (NET) SING YDS (NET) es Att-Comp-Int AL OFFENSE PLAYS-YARDS	13 33-130 133 26-12-2 59-263	24 60-255 190 22-13-1 82-445	
RUSI PASS Pass TOTA Fum Punt	HES-YARDS (NET) SING YDS (NET) es Att-Comp-Int AL OFFENSE PLAYS-YARDS ble Returns-Yards	13 33-130 133 26-12-2 59-263 0-0	24 60-255 190 22-13-1 82-445 0-0	
RUSI PASS Pass TOTA Fum Punt Kicke	HES-YARDS (NET) SING YDS (NET) es Att-Comp-Int AL OFFENSE PLAYS-YARDS ble Returns-Yards t Returns-Yards	13 33-130 133 26-12-2 59-263 0-0 0-0	24 60-255 190 22-13-1 82-445 0-0 5-124	

Interception Returns-Yards	1-54	2-31	
Punts (Number-Avg)	6-46.3	3-31.0	
Fumbles-Lost	0-0	1-1	
Penalties-Yards	8-63	3-15	
Possession Time	24:45	35:15	
Third-Down Conversions	2 of 13	13 of 20	
Fourth-Down Conversions	0 of 1	0 of 1	
Red-Zone Scores-Chances	3-4	1-1	
Sacks By: Number-Yards	0-0	4-35	

RUSHING: Oklahoma-Ford, Keith 6-34; Millard, Trey 7-32; Williams, Damien 6-29; Clay, Brennan 5-26; Shepard, Sterling 1-24; Finch, Roy 1-12; Bell, Blake 7-minus 27. Texas-Gray, Johnathan 29-123; Brown, Malcolm 23-120; Johnson, Daje 6-9; Bergeron, Joe 1-4; TEAM 1-minus 1.

PASSING: Oklahoma-Bell, Blake 12-26-2-133. Texas-McCoy, Case 13-21-1-190; TEAM 0-1-0-0.

RECEIVING: Oklahoma-Bester, Lacoltan 5-70; Saunders, Jalen 3-18; Millard, Trey 1-29; Clay, Brennan 1-12; Finch, Roy 1-5; Williams, Damien 1-minus 1. Texas-Shipley, Jaxon 5-59; Sanders, Kendall 4-29; Johnson, Marcus 1-59; Davis, Mike 1-38; Johnson, Daje 1-3; Gray, Johnathan 1-2.

INTERCEPTIONS: Oklahoma-Grissom, Geneo 1-54. Texas-Whaley, Chris 1-31; Thomas, Duke 1-0.

FUMBLES: Oklahoma-None. Texas-Bergeron, Joe 1-1.

SACKS (UA-A): Oklahoma-None. Texas-Jeffcoat, Jackson 2-0; Reed, Cedric 1-0; Diggs, Quandre 1-0.

TACKLES (UA-A): Oklahoma-Alexander, Dominique 13-6; Shannon, Frank 7-9; Ndulue, Chuka 3-12; Colvin, Aaron 6-3; Hayes, Quentin 5-3; Striker, Eric 2-5; Lynn, Gabe 3-2; Tapper, Charles 1-2; Grissom, Geneo 2-0; Franklin, Aaron 1-1; Sanchez, Zack 1-1; Lindley, P.L. 0-2; Johnson, Cortez 0-2; Wade, Jordan 0-2; Peterson, Torrea 1-0; Dimon, Matt 1-0; Everett, Kass 1-0; Ford, Keith 1-0; Franks, Trey 0-1; Grant, Sam 0-1. Texas-Phillips, Adrian 5-4; Reed, Cedric 2-6; Diggs, Quandre 4-2; Santos, Dalton 2-4; Edmond, Steve 1-5; Thomas, Duke 2-3; Thompson, Mykkele 0-5; Whaley, Chris 1-3; Jeffcoat, Jackson 2-1; Byndom, Carrington 1-1; Scott, Leroy 1-1; Turner, Josh 1-1; Brown, Malcom 1-1; Wilson, Reggie 1-1; Jinkens, Peter 0-2; Echols, Bryson 1-0; Cottrell, Bryce 0-1; Davis, Shiro 0-1.



LAWRENCE, Kan. -- Blake Bell threw for 131 yards and two touchdowns, and No. 18 Oklahoma awoke from a slow first quarter to beat Kansas 34-19.

After falling behind, 13-0, the Sooners came back behind Bell's steady play, a stingy pass defense and a 49-yard touchdown toss from wide receiver Lacoltan Bester to Sterling Shepard on an end-around play, the Sooners scored 25 straight points on their way to winning their ninth straight over the Jayhawks. It was Oklahoma's 15th straight win the week after playing the Longhorns.

James Sims ran for 129 yards and two touchdowns for Kansas (2-4, 0-3), but he didn't have much help. Jake Heaps was just 5 of 13 for 16 yards passing, the fewest yards through the air for Kansas since throwing for 15 yards in a loss to Nebraska in 2010.

The Jayhawk's tried to make it interesting in the fourth quarter, when they blocked a punt deep in Oklahoma territory. Sims promptly scored from six yards out to pull them within 25-19, but the extra point was blocked and returned by Aaron Colvin to give the Sooners two points.

Oklahoma, which has won 21 straight following a loss, promptly went 75 yards the other direction. Damien Williams finished the drive with a short TD run with 4:19 left to seal the win.

Score by Quarters	1	2	3	4	Score	
Oklahoma	0	18	7	9	- 34	Record: (6-1, 3-1)
Kansas	7	6	0	6	- 19	Record: (2-4, 0-3)

Scoring Summary:

- 1st 08:23 KU Mundine, Jimmay 1 yd pass from Heaps, Jake (Wyman, Matthew kick), 10-70 4:44
- 2nd 14:49 KU Sims, James 11 yd run (Wyman, Matthew kick failed), 4-68 2:05
 - 07:05 OU Reynolds, Jaz 16 yd pass from Bell, Blake (Hunnicutt, Michael kick failed), 6-55 3:09 04:42 OU -Team safety
 - 04:24 OU Shepard, Sterling 49 yd pass from Bester, Lacoltan (Hunnicutt, Michael kick), 1-49 0:10
- 00:11 OU Hunnicutt, Michael 37 yd field goal, 8-28 2:07 3rd 10:47 OU - Shepard, Sterling 10 yd pass from Bell, Blake (Hunnicutt, Michael kick), 6-58 2:18
- 4th 10:15 KU Sims, James 6 yd run (Wyman, Matthew kick blockd), 1-6 0:04
 - 10:15 OU Colvin, Aaron PAT return

04:19 OU - Williams, Damien 6 yd run (Hunnicutt, Michael kick), 11-75 5:56

	OU	KU
FIRST DOWNS	22	12
RUSHES-YARDS (NET)	45-235	39-185
PASSING YDS (NET)	180	16
Passes Att-Comp-Int	26-16-1	13-5-0
TOTAL OFFENSE PLAYS-YARDS	71-415	52-201
Fumble Returns-Yards	0-0	0-0
Punt Returns-Yards	3-15	1-12
Kickoff Returns-Yards	2-40	3-70
Interception Returns-Yards	0-0	1-0
Punts (Number-Avg)	5-28.2	8-29.6
Fumbles-Lost	1-1	0-0
Penalties-Yards	7-50	6-65
Possession Time	33:22	26:38
Third-Down Conversions	7 of 14	2 of 11
Fourth-Down Conversions	0 of 1	0 of 1
Red-Zone Scores-Chances	4-5	3-3
Sacks By: Number-Yards	3-19	1-14

RUSHING: Oklahoma-Williams, Damien 15-56; Finch, Roy 7-53; Bell, Blake 10-53; Millard, Trey 3-34; Clay, Brennan 6-20; Ford, Keith 3-19; team 1-0. Kansas-Sims, James 23-129; Miller, Darrian 9-67; Cozart, Montell 3-8; TEAM 1-0; Heaps, Jake 3-minus 19.

PASSING: Oklahoma-Bell, Blake 15-25-1-131; Bester, Lacoltan 1-1-0-49. Kansas-Heaps, Jake 5-13-0-16.

RECEIVING: Oklahoma-Shepard, Sterling 7-82; Saunders, Jalen 4-47; Millard, Trey 2-11; Reynolds, Jaz 1-16; Clay, Brennan 1-13; Finch, Roy 1-11. Kansas-McCay,Justin 1-10; Ford,Josh 1-6; Mundine,Jimmay 1-1; Miller,Darrian 1-1; Bourbon,Brandon 1-minus 2.

INTERCEPTIONS: Oklahoma-None. Kansas-Shepherd, JaCorey 1-0.

FUMBLES: Oklahoma-Ford, Keith 1-1. Kansas-None.

SACKS (UA-A): Oklahoma-Tapper, Charles 2-0; Striker, Eric 1-0. Kansas-Johnson, Isaiah 0-1; Reynolds, Michael 0-1.

TACKLES (UA-A): Oklahoma-Colvin, Aaron 5-3; Alexander, Dominique 6-1; Tapper, Charles 4-2; Striker, Eric 1-5; Lindley, P.L. 3-2; Hayes, Quentin 2-3; Grissom, Geneo 2-2; Lynn, Gabe 1-3; Everett, Kass 2-0; Sanchez, Zack 1-1; Dimon, Matt 1-1; Wade, Jordan 1-1; Shannon, Frank 0-2; Franklin, Aaron 1-0; Shepard, Sterling 1-0. Kansas-Linton, Dexter 6-3; Simmons, Victor 7-1; Johnson, Isaiah 4-4; Love, Jake 3-5; Arnick, Courtney 4-2; Stowers, Keon 3-1; Shepherd, JaCorey 3-1; Sendish, Cassius 2-2; Willis, Darius 3-0; Kande, Prinz 0-3; Agostinho, Keba 2-0; McDonald, Dexter 2-0; McCay, Justin 1-1; Goodman, Ben 1-1; Young, Kevin 1-1; Reynolds, Michael 0-2; McKinney, Ty 1-0; Miles, Schyler 1-0; Matlock, Alex 1-0; Tavai, Jordan 0-1.



BIG 12 TELECONFERENCE

This call is available to media only each Monday., August 26-December 2. Each coach is available for approximately 10 minutes. To receive the media dial-in number, please email Joni Lehmann at joni@ big12sports.com. Here is the order of participants:

- 9:50 Mack Brown, Texas
- 10:00 Charlie Weis, Kansas
- 10:10 Bob Stoops, Oklahoma
- Mike Gundy, Oklahoma State 10:20 10:30 Bill Snyder, Kansas State
- Dana Holgorsen, West Virginia 10:40
- Kliff Kingsbury, Texas Tech 10:50
- 11:00
- Art Briles, Baylor
- 11:10 Paul Rhoads, Iowa State
- 11:20 Gary Patterson, TCU

The call will be available live and archived on www. Big12Sports.com. A replay will also be provided for 48 hours, beginning at 4 p.m. CT on Mondays at 866-243-0021.



BIG 12 MEDIA PRESEASON POLL

1. Oklahoma State (15)	365
2. Oklahoma (8)	. 355
3. TCU (9)	347
4. Texas (8)	337
5. Baylor (2)	282
6. Kansas State (1)	240
7. Texas Tech	161
8. West Virginia	126
9. Iowa State	96
10. Kansas	56

Tough to win on the road in Conference play:

- Thus far this season, the road team is 5-12.

- Ranked teams are 3-3 on the road vs. unranked home teams.

Parity in the Conference:

- Since 2011, the Big 12 has had 15 games in which an unranked team has beaten a ranked conference foe the most among peer conferences.

- 11-of-17 conference games this season have been decided by 10-or-fewer points, including four by a touchdown or less.

COVERING THE SOONERS

CREDENTIALS

Requests for credentials are accepted online at SoonerSportsMedia.com. Requests must be submitted by a sports director/editor at least eight days prior to the contest. Media must show government issued photo identification upon entering the stadium. If the name on the credential and the photo ID do not match, the credential is void.

PRACTICE

All practice sessions are closed to media and public unless otherwise posted. On days when post-practice interviews are conducted, media should gather at Gate 1 under the Asp Avenue parking garage. Members of the athletics communications staff will escort media into the practice facility at the appropriate time.

ON THE INTERNET - SOONERSPORTS.COM

- Live video of Bob Stoops' Monday media conference (Live air at 12:05 p.m.).
- Live audio and live/archived video of Sooner Sports Talk with Bob Stoops (Tuesday nights at 7 p.m. CT).
- Archived video of the Sooner Playbook show (airs Wednesday nights each week).
- Live audio and live/archived video of Coaches' Corner radio show (Thursday nights at 7 p.m. CT).
- Live second-screen experience with studio analysis, in-game stats and audio from the Sooner Radio Network.
- Live/archived video of Bob Stoops' postgame press conference.
- Highlights, archived full-game video and Bob Stoops'TV review show (airs Sunday nights each week).
- Roster, schedules, media guides, game notes, depth chart and more at Sooner Gameday Central.

DAILY MEDIA AVAILABILITY (SUBJECT TO CHANGE)

Monday - Bob Stoops participates on the Big 12's weekly teleconference at 10:10 a.m. A weekly media luncheon will begin at 11:15 a.m. at the east-side stadium club on the third floor. Select players will be available at media tables at approximately 11:15 a.m with lunch served at 11:30 a.m. Coach Stoops' comments at the podium will begin at 12:05 p.m. Defensive players are available following practice at approximately 5:40 p.m. Please wait at the SW corner of the stadium to be escorted to the Adrian Peterson Team Meeting Room for interviews.**

Tuesday - Offensive players will be available for post-practice interviews at approximately 5:40 p.m. Please wait at the SW corner of the stadium to be escorted to the Adrian Peterson Team Meeting Room for interviews.**

Wednesday - Head coach Bob Stoops will be available for a five-minute, off-camera media briefing immediately following practice at approximately 5:40 p.m. Media wishing to utilize this opportunity should advise Pete Moris on Wednesdays if they have a need to participate.

Thursday, Friday - No availability

Saturday - Postgame availability only. Members of the OU Athletics Communications staff will escort media representatives to the appropriate postgame interview areas with five minutes remaining in the game. The Oklahoma locker room, home or away, is closed to the media at all times. Coach Stoops and several Sooner players will be brought to a designated interview area; for home games that area is the Adrian Peterson Team Meeting Room.

*Players available at the luncheon will be unavailable the remainder of the week.

**Some players may have evening classes and will not available. Coach Stoops' radio show is Tuesday evenings and he may not be available after practice that evening.

The communications office

you to Mike Brooks. The

Blanchard, Okla., resident

possesses what is likely

the most comprehensive

statistical database on OU

football. His assistance

and tireless research on

game day and numerous

other research projects is

greatly appreciated.

extends a special thank

2013 Oklahoma Football Oklahoma Combined Team Statistics (as of Oct 21, 2013) All games

Date Aug 31, 2013 Sep 07, 2013 Sep 14, 2013 Sep 28, 2013 * Oct 05, 2013 * Oct 12, 2013 * Oct 19, 2013	Opponent ULM WEST VIRGINIA TULSA at #22 Notre Dame TCU vs Texas at Kansas		Score W 34-0 W 16-7 W 51-20 W 35-21 W 20-17 L 20-36 W 34-19	Att. 84911 84692 84229 80795 84992 92500 41113
Rushing Clay, Brennan Williams, Dam. Bell, Blake Finch, Roy Knight, Trevor Ford, Keith Millard, Trey Shepard, S. Ross, Alex Saunders, Jalen team Total Opponents	7 79 6 78 7 57 7 27 3 22 6 20 7 16 7 2 5 1 7 1 5 6 7 309 1		avg td 96 6.3 3 115 4.0 3 101 3.5 0 90 7.0 0 69 7.7 0 19 5.9 1 91 5.7 1 93 16.5 0 0 0.0 0 27 -4.5 0 95 5.2 8 96 4.3 8	lg avg/g 76 70.9 19 52.5 27 28.7 48 27.1 30 56.3 23 19.8 33 13.0 24 4.7 8 1.6 0 0.0 0 -5.4 76 227.9 80 143.7
Passing Bell, Blake Knight, Trevor Bester, L. Total Opponents	gp effic 7 136.59 3 95.76 7 841.60 7 130.27 7 96.25	comp-att-int 99-155-3 22-49-3 1-1-0 122-205-6 101-199-7	pctyds63.9109944.9211100.04959.5135950.81048	td lg avg/g 8 82 157.0 4 32 70.3 1 49 7.0 13 82 194.1 5 59 149.7
Receiving Saunders, Jalen Shepard, S. Bester, L. Neal, Durron Millard, Trey Clay, Brennan Reynolds, Jaz Finch, Roy Williams, Dam. Bennett, Austin Metoyer, Trey Woods, Derrick Total Opponents	7 29 7 28 7 13 7 10 7 10 7 10 7 8 7 7 7 7 6 5 4 2 4 2 5 1 7 122 1	yds avg 278 9.6 348 12.4 184 14.2 133 13.3 64 6.4 53 6.6 153 21.9 56 8.0 40 8.0 23 11.5 18 9.0 359 11.1 048 10.4	0 13 7 1 82 21 1 29 8 0 17 6 0 12 5 1 13 4	2.7 2.3 0.0 0.1 2.6 0.7 2.8 2.5 2.8 2.1
Field Goals Hunnicutt, M.	fg pct 15-16 93.8	. 01-19 20-29 3 1-1 3-3	30-39 40-4 9-10 2-2	5
Scoring Hunnicutt, M. Shepard, S. Williams, Dam. Saunders, Jalen Clay, Brennan Millard, Trey Grissom, Geneo Reynolds, Jaz Bester, L. Finch, Roy Ford, Keith Metoyer, Trey Nelson, Corey team Colvin, Aaron Bell, Blake Total Opponents	td fg - 15-16 5 - 3 - 3 - 2 - 1	kick rus 21-22 - -	AT h rcv pass 1 - 1 - 	dxp saf pts - - 66 - - 32 - - 18 - - 18 - - 18 - - 12 - - 6 - - 6 - - 6 - - 6 - - 6 - - 6 - - 6 - - 6 - - 6 - - 6 - - 6 - - 6 - - 6 - - 6 - - 6 - - 6 - - 6 - 1 2 1 - 2 - - 0 1 1 210 - - 120
Score by Quarter Oklahoma Opponents	rs 1st 33 38	82 44 5	1th OT T 51 0 27 0	<u>otal</u> 210 120

Record: All games Conference Non-Conference	Overall 6-1 3-1 3-0	Home 4-0 2-0 2-0	Away 2-0 1-0 1-0	Neutral 0-1 0-1 0-0
Team Statistics FIRST DOWNS Rushing			OU 153 89	OPP 105 39
Passing			57	54
Penalty			7	12
RUSHING YARDAGE			1595	1006
Rushing Attempts			309	232
Average Per Rush			5.2	4.3
Average Per Game			227.9	143.7
TDs Rushing			8	8
PASSING YARDAGE		100	1359	1048
Comp-Att-Int		1ZZ [.]	-205-6 6.6	101-199-7 5.3
Average Per Pass Average Per Catch			0.0 11.1	5.3
Average Per Game			194.1	149.7
TDs Passing			13	5
TOTAL OFFENSE			2954	2054
Average Per Play			5.7	4.8
Average Per Game			422.0	293.4
KICK RETURNS: #-Y	ards	1	1-284	12-260
PUNT RETURNS: #-	/ards	1	3-124	13-228
INT RETURNS: #-Yar	ds		7-132	6-42
FUMBLES-LOST			8-4	7-4
PENALTIES-Yards			1-326	35-284
PUNTS-AVG	011/0	3	6-40.5	48-40.5
TIME OF POSSESSI			32:19	27:41
3RD-DOWN Convers 4TH-DOWN Conversi		4	11/104 2/5	34/101 2/7
	0115		2/3	211
Interceptions	no.	yds avg	td Ig	
Wilson, Julian	2	0 0.0	0 0	
Lynn, Gabe	2	37 18.5	0 31	
Nelson, Corey	1	24 24.0	1 24	
Grissom, Geneo	1	54 54.0	1 54	
Shannon, Frank	1	17 17.0	0 17	
Punting	,	ds avg lg		i20 50+ blk
Barnett, Jed		58 41.7 54		12 5 0
team	I	0 0.0 0	0 0	0 0 1
Punt Returns	no.	yds avg	td Ig	
Saunders, Jalen	12	110 9.2	0 45	
Dimon, Matt	1	14 14.0	0 0	
Total	13	124 9.5	0 45	
Opponents	13	228 17.5	1 85	
Kick Returns	no.	yds avg	td Ig	
Finch, Roy	5	161 32.2	0 73	
Franks, Trey	3	92 30.7	0 40	
Clay, Brennan team	1 1	20 20.0	0 20	
Millard, Trey	1	0 0.0 11 11.0	0 0 0 11	
Total	11	284 25.8	0 73	
Opponents	12	260 21.7	0 29	
1.			/	

2013 Oklahoma Football Oklahoma Overall Team Statistics (as of Oct 21, 2013) All games

Team Statistics	OU	OPP
SCORING	210	120
Points Per Game	30.0	17.1
FIRST DOWNS	153	105
Rushing	89	39
Passing	57	54
Penalty	7	12
RUSHING YARDAGE	1595	1006
Yards gained rushing	1792	1119
Yards lost rushing	197	113
Rushing Attempts	309	232
Average Per Rush	5.2	4.3
Average Per Game	227.9	143.7
TDs Rushing	8	143.7
PASSING YARDAGE	1359	1048
Comp-Att-Int	122-205-6	101-199-7
Average Per Pass	6.6	5.3
Average Per Catch	11.1	10.4
Average Per Game	194.1	149.7
TDs Passing	13	5
TOTAL OFFENSE	2954	2054
Total Plays	514	431
Average Per Play	5.7	4.8
Average Per Game	422.0	293.4
KICK RETURNS: #-Yards	11-284	12-260
PUNT RETURNS: #-Yards	13-124	13-228
INT RETURNS: #-Yards	7-132	6-42
KICK RETURN AVERAGE	25.8	21.7
PUNT RETURN AVERAGE	9.5	17.5
INT RETURN AVERAGE	18.9	7.0
FUMBLES-LOST	8-4	7-4
PENALTIES-Yards	41-326	35-284
Average Per Game	46.6	40.6
PUNTS-Yards	36-1458	48-1945
Average Per Punt	40.5	40.5
Net punt average	33.1	37.1
KICKOFFS-Yards	44-2830	27-1700
Average Per Kick	64.3	63.0
Net kick average	42.1	37.6
TIME OF POSSESSION/Game	32:19	27:41
3RD-DOWN Conversions	41/104	34/101
3rd-Down Pct	39%	34%
4TH-DOWN Conversions	2/5	2/7
4th-Down Pct	40%	29%
SACKS BY-Yards	11-53	12-98
MISC YARDS	0	0
TOUCHDOWNS SCORED	23	15
FIELD GOALS-ATTEMPTS	15-16	6-6
ON-SIDE KICKS	0-0	0-1
RED-ZONE SCORES	(27-32) 84%	(12-14) 86%
RED-ZONE TOUCHDOWNS	(15-32) 47%	(8-14) 57%
PAT-ATTEMPTS	(21-22) 95%	(12-15) 80%
ATTENDANCE	338824	121908
Games/Avg Per Game	4/84706	2/60954
Neutral Site Games		1/92500
Score by Quarters 1st 2nd 3rd 4th OT Total		
Oklahoma 33 82 44 51 0 210		
Opponents 38 19 36 27 0 120		

2013 Oklahoma Football Oklahoma Overall Individual Statistics (as of Oct 21, 2013) All games

Rushing	gp	att	gain	loss	net	avg	td	lg	avg	/g
Clay, Brennan	7	79	522	26	496	6.3	3	76	70	.9
Williams, Dam.	6	78	323	8	315	4.0	3	19	52	.5
Bell, Blake	7	57	291	90	201	3.5	0	27	28	.7
Finch, Roy	7	27	205	15	190	7.0	0	48	27	.1
Knight, Trevor	3	22	197	28	169	7.7	0	30	56	.3
Ford, Keith	6	20	119	0	119	5.9	1	23	19	.8
Millard, Trey	7	16	94	3	91	5.7	1	33	13	.0
Shepard, S.	7	2	33	0	33	16.5	0	24	4	.7
Ross, Alex	5	1	8	0	8	8.0	0	8	1	.6
Saunders, Jalen	7	1	0	0	0	0.0	0	0	0	.0
team	5	6	0	27	-27	-4.5	0	0	-5	.4
Total	7	309	1792	197	1595	5.2	8	76	227	.9
Opponents	7	232	1119	113	1006	4.3	8	80	143	.7
Passing	gp			p-att-ir			yds	td	lg	avg/g
Bell, Blake	7	136.5		-155-3	63		099	8	82	157.0
Knight, Trevor	3	95.7		2-49-3	44		211	4	32	70.3
Bester, L.	7	841.6		1-1-0	100	.0	49	1	49	7.0
Total	7	130.2		2-205-6			359	13	82	194.1
Opponents	7	96.2	5 101	1-199-7	7 50	.8 1	048	5	59	149.7
Receiving	gp	no.	yds	avg		lg	avg			
Saunders, Jalen	7	29	278	9.6		30	39			
Shepard, S.	7	28	348	12.4		54	49			
Bester, L.	7	13	184	14.2		47	26			
Neal, Durron	7	10	133	13.3		41	19			
Millard, Trey	7	10	64	6.4		29		.1		
Clay, Brennan	7	8	53	6.6		13		.6		
Reynolds, Jaz	7	7	153	21.9		82	21	.9		
Finch, Roy	7	7	56	8.0		29		.0		
Williams, Dam.	6	5	40	8.0	0	17	6	.7		
Bennett, Austin	4	2	23	11.5	0	12		.8		
Metoyer, Trey	4	2	18	9.0	1	13	4	.5		
Woods, Derrick	5	1	9	9.0		9		.8		
Total	7	122	1359	11.1	13	82	194			
Opponents	7	101	1048	10.4	5	59	149	.7		

Punt Returns	no.	yds	avg	td	lg
Saunders, Jalen	12	110	9.2	0	45
Dimon, Matt	1	14	14.0	0	0
Total	13	124	9.5	0	45
Opponents	13	228	17.5	1	85
Interceptions	no.	yds	avg	td	lg
Wilson, Julian	2	0	0.0	0	0
Lynn, Gabe	2	37	18.5	0	31
Shannon, Frank	1	17	17.0	0	17
Nelson, Corey	1	24	24.0	1	24
Grissom, Geneo	1	54	54.0	1	54
Total	7	132	18.9	2	54
Opponents	6	42	7.0	1	31
Kick Returns	no.	yds	avg	td	lg
Kick Returns Finch, Roy	no. 5	yds 161	avg 32.2	td 0	lg 73
			5		
Finch, Roy	5	161	32.2	0	73
Finch, Roy Franks, Trey	5 3	161 92	32.2 30.7	0 0	73 40
Finch, Roy Franks, Trey Millard, Trey	5 3 1	161 92 11 0	32.2 30.7 11.0	0 0 0	73 40 11
Finch, Roy Franks, Trey Millard, Trey team	5 3 1 1	161 92 11 0	32.2 30.7 11.0 0.0	0 0 0 0	73 40 11 0
Finch, Roy Franks, Trey Millard, Trey team Clay, Brennan	5 3 1 1 1	161 92 11 0 20 284	32.2 30.7 11.0 0.0 20.0	0 0 0 0	73 40 11 0 20
Finch, Roy Franks, Trey Millard, Trey team Clay, Brennan Total	5 3 1 1 1 1	161 92 11 0 20 284	32.2 30.7 11.0 0.0 20.0 25.8	0 0 0 0 0	73 40 11 0 20 73
Finch, Roy Franks, Trey Millard, Trey team Clay, Brennan Total	5 3 1 1 1 1	161 92 11 0 20 284	32.2 30.7 11.0 0.0 20.0 25.8	0 0 0 0 0	73 40 11 0 20 73
Finch, Roy Franks, Trey Millard, Trey team Clay, Brennan Total Opponents	5 3 1 1 1 11 12	161 92 11 0 20 284 260	32.2 30.7 11.0 20.0 25.8 21.7	0 0 0 0 0 0	73 40 11 0 20 73 29
Finch, Roy Franks, Trey Millard, Trey team <u>Clay, Brennan</u> Total Opponents Fumble Returns	5 3 1 1 1 11 12 no.	161 92 11 0 20 284 260 yds	32.2 30.7 11.0 20.0 25.8 21.7 avg	0 0 0 0 0 0 0 0 td	73 40 11 0 20 73 29 Ig
Finch, Roy Franks, Trey Millard, Trey team Clay, Brennan Total Opponents Fumble Returns Lynn, Gabe	5 3 1 1 1 11 12 no. 1	161 92 11 0 20 284 260 yds 27	32.2 30.7 11.0 20.0 25.8 21.7 avg 27.0	0 0 0 0 0 0 0 td	73 40 11 0 20 73 29 Ig 27

2013 Oklahoma Football Oklahoma Overall Individual Statistics (as of Oct 21, 2013) All games

			PAT						
Scoring	td	fg	kick	rush	rcv	pass	dxp	saf	pts
Hunnicutt, M.	-	15-16	21-22	-	-	-	-	-	66
Shepard, S.	5	-	-	-	1	-	-	-	32
Saunders, Jalen	3	-	-	-	-	-	-	-	18
Clay, Brennan	3	-	-	-	-	-	-	-	18
Williams, Dam.	3	-	-	-	-	-	-	-	18
Millard, Trey	2	-	-	-	-	-	-	-	12
Metoyer, Trey	1	-	-	-	-	-	-	-	6
Ford, Keith	1	-	-	-	-	-	-	-	6
Grissom, Geneo	1	-	-	-	-	-	-	-	6
Nelson, Corey	1	-	-	-	-	-	-	-	6
Finch, Roy	1	-	-	-	-	-	-	-	6
Reynolds, Jaz	1	-	-	-	-	-	-	-	6
Bester, L.	1	-	-	-	-	-	-	-	6
team	-	-	-	-	-	-	-	1	2
Colvin, Aaron	-	-	-	-	-	-	1	-	2
Bell, Blake	-	-	-	-	-	1-1	-	-	0
Total	23	15-16	21-22	-	1	1-1	1	1	210
Opponents	15	6-6	12-15	-	-	-	-	-	120

Total Offense	g	plays	rush	pass	total	avg/g
Bell, Blake	7	212	201	1099	1300	185.7
Clay, Brennan	7	79	496	0	496	70.9
Knight, Trevor	3	71	169	211	380	126.7
Williams, Dam.	6	78	315	0	315	52.5
Finch, Roy	7	27	190	0	190	27.1
Ford, Keith	6	20	119	0	119	19.8
Millard, Trey	7	16	91	0	91	13.0
Bester, L.	7	1	0	49	49	7.0
Shepard, S.	7	2	33	0	33	4.7
Ross, Alex	5	1	8	0	8	1.6
team	5	6	-27	0	-27	-5.4
Total	7	514	1595	1359	2954	422.0
Opponents	7	431	1006	1048	2054	293.4

Field Goals	fg pct	. 01-19	20-29	30-39	40-49	50-99	lg blk			
Hunnicutt, M.	15-16 93.8	3 1-1	3-3	9-10	2-2	0-0	44 0			
				-						
FG Sequence	Oklahoma			Oppo	nents					
ULM	(41),(33)			-						
West Virginia	(44),(21),(32	2),35		-						
Tulsa	(20),(30),(36)		(26),(21)						
Notre Dame	(27),(19)			-						
TCU	(39),(37)			(25)						
Texas	(34),(37)			(31),(50),(43)						
Kansas	(37)			-						

Punting	no.	yds	avg	lg	tb	fc	i20	50+	blk
Barnett, Jed	35	1458	41.7	54	2	15	12	5	0
team	1	0	0.0	0	0	0	0	0	1
Total	36	1458	40.5	54	2	15	12	5	1
Opponents	48	1945	40.5	61	2	21	16	9	1
Kickoffs	no.	yds	avg	tb	ob	retr	ו n	net y	ydln
Hodgson, Nick	44	2830	64.3	30	2				
Total	44	2830	64.3	30	2	21.7	7 41	.4	23
Opponents	27	1700	63.0	16	1	25.8	3 37	.6	27

Numbers in (parentheses) indicate field goal was made.

2013 Oklahoma Football Oklahoma Overall Individual Statistics (as of Oct 21, 2013) All games

All Purpose	g	rush	rcv	pr	kr	ir	total	avg/g
Clay, Brennan	7	496	53	0	20	0	569	81.3
Finch, Roy	7	190	56	0	161	0	407	58.1
Saunders, Jalen	7	0	278	110	0	0	388	55.4
Shepard, S.	7	33	348	0	0	0	381	54.4
Williams, Dam.	6	315	40	0	0	0	355	59.2
Bell, Blake	7	201	0	0	0	0	201	28.7
Bester, L.	7	0	184	0	0	0	184	26.3
Knight, Trevor	3	169	0	0	0	0	169	56.3
Millard, Trey	7	91	64	0	11	0	166	23.7
Reynolds, Jaz	7	0	153	0	0	0	153	21.9
Neal, Durron	7	0	133	0	0	0	133	19.0
Ford, Keith	6	119	0	0	0	0	119	19.8
Franks, Trey	7	0	0	0	92	0	92	13.1
Grissom, Geneo	7	0	0	0	0	54	54	7.7
Lynn, Gabe	7	0	0	0	0	37	37	5.3
Nelson, Corey	5	0	0	0	0	24	24	4.8
Bennett, Austin	4	0	23	0	0	0	23	5.8
Metoyer, Trey	4	0	18	0	0	0	18	4.5
Shannon, Frank	7	0	0	0	0	17	17	2.4
Dimon, Matt	7	0	0	14	0	0	14	2.0
Woods, Derrick	5	0	9	0	0	0	9	1.8
Ross, Alex	5	8	0	0	0	0	8	1.6
team	5	-27	0	0	0	0	-27	-5.4
Total	7	1595	1359	124	284	132	3494	499.1
Opponents	7	1006	1048	228	260	42	2584	369.1

2013 Oklahoma Football Oklahoma Overall Defensive Statistics (as of Oct 21, 2013) All games

			Ta	ickles		Sacks	Pass of	defens	e	Fumbles		blkd	
# Defensive Leaders	gp	ua	а	tot	tfl/yds	no-yds		brup	qbh	rcv-yds	ff	kick	saf
20 Shannon, Frank	7	26	26	52	2.5-8		1-17		3		1		
1H Hayes, Quentin	7	16	21	37	3.0-5						1		
42 Alexander, D.	7	21	15	36	1.5-2			1					
14 Colvin, Aaron	6	25	7	32	5.0-11	1.0-3		3					
91 Tapper, Charles	7	14	18	32	6.0-28	4.5-24			4				
19 Striker, Eric	7	9	18	27	4.0-20	1.0-8		1	5				
7 Nelson, Corey	5	13	14	27	3.0-6	1.0-1	1-24	4	3				
15 Sanchez, Zack	7	15	8	23	0.5-1			10					
98 Ndulue, Chuka	6	6	16	22	0.5-1					1-0			
9L Lynn, Gabe	7	15	7	22			2-37	2		1-27			
85 Grissom, Geneo	7	10	11	21	3.5-11		1-54	2					
2 Wilson, Julian	7	7	5	12	1.5-6		2-0	3					
93 Wade, Jordan	6	4	4	8	1.0-1	1.0-1						2	
40 Lindley, P.L.	4	3	4	7						1-0			
80 Phillips, J.	4	2	5	7	2.0-8	1.5-7		1	1				
2J Johnson, Cortez	5	2	5	7				1					
23 Everett, Kass	6	4	1	5	2.0-11	1.0-9					1		
32 Franks, Trey	7	4	1	5						1-0			
90 Dimon, Matt	7	3	2	5								1	
2E Evans, Jordan	6	1	3	4	0.5-0								
25 Franklin, Aaron	6	3	1	4									
95 Russell, Quincy	2		3	3					1				
94 Peterson, T.	4	1	2	3	0.5-1								
6T Taylor, Stanvon	7	3		3				2					
4 Byrd, Hatari	2	1	2	3									
45 Gastelum, Caleb	7	3		3									
11 Bester, L.	7	2	1	3									
21 Ford, Keith	6	1	1	2									
33 Millard, Trey	7	2		2									
99 Nelson, Chaz	7		1	1									
84 Onuoha, Mike	1		1	1									
27 Austin, Dakota	2		1	1									
50 Woods, Austin	6		1	1									
1M Moore, LJ	2		1	1									
26 Williams, Dam.	6	1		1									
3 Shepard, S.	7	1		1									
24 Clay, Brennan	7	1		1									
TM team	5												1
Total	7	219	206	425	37-120	11-53	7-132	30	17	4-27	3	3	1
Opponents	7	286	260	546	45-201	12-98	6-42	20	15	4-0	7	1	

2013 Oklahoma Football Oklahoma Team Game-by-Game (as of Oct 21, 2013) All games

TEAM STATISTICS

Date	Opponent		no.			g no.		d lg		o-att-int	ssing yds		lg n			td	lg	Pur no.	nt Retu yds	td	lg	tot off
Aug 31	ULM		50	305	1 2			3 18	1	4-33-1	124	3 1	8	0	0	0	0	4	55		45	429
Sep 07	WEST VIRGINIA		57		0 3			1 32		0-21-2	119		32	1	20	0	20	3	25	0	17	435
Sep 14	TULSA		44	194	24			4 82		27-37-0	413		32	2	52	0	28	1	28	0	28	607
Sep 28	at Notre Dame		42		1 3			2 54		23-31-0	238		54	3	75	0	40	1	1	0	1	450
Oct 05	TCU		38	203	27			0 19		20-31-0	152		19	1	0	0	0	1	0	0	0	355
Oct 12	vs Texas		33	130	1 2			0 47		2-26-2	133	0 4			97		73	0	0	0	0	263
Oct 19	at Kansas		45	235	1 3			3 49		6-26-1	180		19	2	40	0	29	3	15	0	2	415
			309		8 7			3 82		2-205-6		13 8			284		73		124			2954
Opponent	S		232	1006	88	0 101	1048	5 59	101	-199-7	1048	55	59	12 2	260	0	29	13	228	1	85	2054
Pass effic Kick ret a Punt ret a All purpos	ush: 5.2 :atch: 11.1 ciency: 130.27 ivg: 25.8																					
i otai ono	1130 avg/gill. 122.0	1	٦	ackles		1	Sack	s	Fumbl	e	Pass	s Defe	nse	1	Blko	ł	PAT	Atten	npts			
Date C	Opponent	ua				tfl-yds	no-yd			fr-yds	int-yds			orup	kicl			k rus		:v	saf	pts
	JLM	29		43		4.0-9	1.0-		0	0-0	1-0		6	4	(_	4-4			0	0	34
	NEST VIRGINIA	29	30	59		3.0-17	1.0-	9	2	3-27	1-6		4	3	()	1-	1	0	0	0	16
Sep 14 T		29		67		5.0-11	1.0-	4	0	0-0	1-31		0	6)	6-0	6	0	0	0	51
	at Notre Dame	23		47		4.0-20	1.0-	_	0	0-0	3-41		5	6	()	3-3		0	1	0	35
	ΓCU	30		52		7.0-22	4.0-1	5	0	0-0	0-0		1	5		D	2-2		0	0	0	20
Oct 12 v	vs Texas	48	52	100		7.0-14	0.0-	0	1	1-0	1-54		1	1	-	1	2-2	2	0	0	0	20
Oct 19 a	at Kansas	31	26	57		7.0-27	3.0-1	9	0	0-0	0-0		0	5	2	2	3-4	4	0	0	1	34
		219	206	425	3	7.0-120	11.0-5	3	3	4-27	7-132	1	17	30	3		21-22	2	0	1	1	210
Opponent	S	286	260	546	45	5.0-201	13.0-11	6	7	4-0	6-42	1	15	20		1	12-1	5	0	0	0	120
		1				Pur	ting					F	ield (Goals	5			ŀ	Kicko	ffs		
	Opponent	no.	yd			long	blkd	tb	fc	50+	i20		-att	long		k	no.	yds		avg	tb	ob
Aug 31 L	JLM	7	30	5 43	.6	54	0	0	5	1	4		2-2	41	()	7	455	6	5.0	7	0
	VEST VIRGINIA	5	22	3 44	.6	50	0	0	4	2	3		3-4	44	. ()	5	323	6	4.6	2	0
Sep 14 T	TULSA	1	4	5 45	.0	45	0	0	0	0	0		3-3	36) ()	10	644	6	4.4	6	1
Sep 28 a	at Notre Dame	5	21	0 42	.0	49	0	2	2	0	0		2-2	27	()	7	450	6	4.3	6	0
Oct 05 T	ICU	7	25	6 36	.6	49	0	0	1	0	2		2-2	39)	4	254	6	3.5	3	0
Oct 12 v	/s Texas	6		8 46	3	52	0	0	1	2	1		2-2	37)	5	321	6	4.2	4	0
Oct 19 a	at Kansas	5				44	1	0	2	0	2		1-1	37			6	383	6	3.8	2	1
		36	145	8 40	5	54	1	2	15	5	12	15	-16	44	. ()	44	2830	6	4.3	30	2
Opponent	S	48	194	5 40	5	61	1	2	21	9	16		6-6	50	()	27	1700	6	3.0	16	1

2013 Oklahoma Football Oklahoma Opponent Game-by-Game (as of Oct 21, 2013) All games

OPPONENT STATISTICS

Date Aug 31 Sep 07 Sep 14 Sep 28 Oct 05 Oct 12 Oct 19	Opponent ULM WEST VIRGINIA TULSA at Notre Dame TCU vs Texas at Kansas		no. 22 24 31 29 27 60 39 232	38 169 95 220 44 255 185	d lc 0 6 1 75 2 22 1 80 2 12 0 38 2 38 8 80	no. 20 21 21 21 21 21 21 20 9 21 20 9 21 20 21 20 21 20 20 20 20 20 20 20 20 20 20 20 20 20	128 218 226 104 166 190 16	td lg 0 14 0 33 0 35 2 30 0 45 2 59 1 10 5 59	2 2 1 1 1	Pas <u>0-att-int</u> 0-39-1 1-41-1 7-33-1 9-25-3 6-26-0 3-22-1 5-13-0 -199-7	ssing yds 128 218 226 104 166 190 16 1048	0 1 0 3 0 3 2 3 0 4 2 5 1 1	lg n 14 33 35 35 30 15 59 10	0 3 4 3 6 1 2 1 1 1 2	ds tr 0 (45 (69 (29 (18 (29 (70 (no. 0 1 1 1 4 5 1	-2 77 1 16 124 12	td 0 0 0 0 0 0 0 0 0 0 0 0 0 0 0 0 0 0 0	lg 0 77 1 11 85 0	tot <u>off</u> 166 387 321 324 210 445 <u>201</u> 2054
Oklahoma			309		8 76			3 82		-205-6		13 8		1 28) 73			0		2954
Kick ret av Punt ret a All purpos	uśh: 4.3 atch: 10.4 :iency: 96.25 vg: 21.7	1		Foolklop		I	Soci	ral	Fumble	. 1	Door	Dofo		I	Dita		17.044	mate	1		
Date O	Opponent	ua		Fackles total		tfl-yds	Sack no-yc		Fumble ff f	e fr-yds	Pass int-yds	s Defe ab		rup	Blkd kick		AT Atte .ick ru		rcv	saf	pts
Aug 31 U		43				3.0-17	2.0-1		1	0-0	1-0		1	5	0		0-0	0	0	0	0
	VEST VIRGINIA	52	34	86	1	0.0-49	1.0-2	4	3	2-0	2-11		1	3	0		1-1	0	0	0	7
Sep 14 T	ULSA	49	38	87		6.0-22	1.0-	-6	0	0-0	0-0		0	4	0		2-2	0	0	0	20
	t Notre Dame	33		83		3.0-10	0.0-	0	0	0-0	0-0		3	1	0		3-3	0	0	0	21
	CU	38				7.0-30	3.0-2		1	1-0	0-0		3	2	0		2-2	0	0	0	17
	s Texas	26				7.0-38	4.0-3	-	1	0-0	2-31		5	4	0		3-4	0	0	0	36
Oct 19 a	t Kansas	45				9.0-35	1.0-1		1	1-0	1-0		2	1	1		1-3	0	0	0	19
		286				.0-201	13.0-11		7	4-0	6-42		5	20	1		-15	0	0	0	120
Oklahoma		219	206	425	37	.0-120	11.0-5	3	3	4-27	7-132	1	7	30	3	21	-22	0	1	1	210
						Pun	0						ield G					Kick			
)pponent	no.	yo			long	blkd	tb	fc	50+	i20	md		long		no	yc		avg	tb	<u>ob</u>
		10				61	0	1	4	2	3		0-0	0	0	1			65.0	1	0
	VEST VIRGINIA	7				54	0	0	2	2	3		0-0	0	0	2			64.0	1	0
Sep 14 T		5				52	0	0	4	1	3		2-2	26	0	5			64.8	3	0
	t Notre Dame	6				55	0	0	4	1	1		0-0	0	0	4			62.8	1	0
	CU	9				52	0	1	4	2	4		1-1	25	0	3			62.0	2	1
Oct 12 v		3		3 31		35	0	0	2	0	1		3-3	50	0	7			64.6	5	0
Oct 19 a	t Kansas	48				<u>52</u> 61	1	0	<u>1</u> 21	<u>1</u> 9	16		<u>0-0</u> 6-6	0 50	0 0	27			58.8 63.0	3 16	0
Oklahoma		36				54	1	2	15	9 5	12		0-0 -16	50 44	0	44			63.0 64.3	30	2

INDIVIDUAL GAME HIGHS

Rushes	22	Clay, Brennan vs West Virginia (Sep 07, 2013)
Yards Rushing	170	Clay, Brennan vs West Virginia (Sep 07, 2013)
TD Rushes	1	Clay, Brennan vs ULM (Aug 31, 2013)
	1	Ford, Keith vs Tulsa (Sep 14, 2013)
	1	Clay, Brennan vs Tulsa (Sep 14, 2013)
	1	Williams, Dam. at Notre Dame (Sep 28, 2013)
	1	Clay, Brennan vs TCU (Oct 05, 2013)
	1	Millard, Trey vs TCU (Oct 05, 2013)
	1	Williams, Dam. vs Texas (Oct 12, 2013)
	1	Williams, Dam. at Kansas (Oct 19, 2013)
Long Rush	76	Clay, Brennan vs TCU (Oct 05, 2013)
Pass attempts	37	Bell, Blake vs Tulsa (Sep 14, 2013)
Pass completions	27	Bell, Blake vs Tulsa (Sep 14, 2013)
Yards Passing	413	Bell, Blake vs Tulsa (Sep 14, 2013)
TD Passes	4	Bell, Blake vs Tulsa (Sep 14, 2013)
Long Pass	82	Bell, Blake vs Tulsa (Sep 14, 2013)
Receptions	8	Shepard, S. vs Tulsa (Sep 14, 2013)
Yards Receiving	123	Shepard, S. vs Tulsa (Sep 14, 2013)
TD Receptions	2	Saunders, Jalen vs ULM (Aug 31, 2013)
	2	Shepard, S. vs Tulsa (Sep 14, 2013)
	2	Shepard, S. at Kansas (Oct 19, 2013)
Long Reception	82	Reynolds, Jaz vs Tulsa (Sep 14, 2013)
Field Goals	3	Hunnicutt, M. vs West Virginia (Sep 07, 2013)
	3	Hunnicutt, M. vs Tulsa (Sep 14, 2013)
Long Field Goal	44	Hunnicutt, M. vs West Virginia (Sep 07, 2013)
Punts	7	Barnett, Jed vs ULM (Aug 31, 2013)
T unto	7	Barnett, Jed vs TCU (Oct 05, 2013)
Punting Avg	46.3	Barnett, Jed vs Texas (Oct 12, 2013)
Long Punt	54	Barnett, Jed vs ULM (Aug 31, 2013)
Punts inside 20	4	Barnett, Jed vs ULM (Aug 31, 2013)
Long Punt Return	45	Saunders, Jalen vs ULM (Aug 31, 2013)
Long Kickoff Return	73	Finch, Roy vs Texas (Oct 12, 2013)
Tackles	19	Alexander, D. vs Texas (Oct 12, 2013)
Sacks	2.0	Tapper, Charles vs TCU (Oct 05, 2013)
Jacks	2.0	Tapper, Charles at Kansas (Oct 19, 2013)
Tackles For Loss	3.0	Tapper, Charles at Kansas (Oct 19, 2013)
Interceptions	1	Wilson, Julian vs ULM (Aug 31, 2013)
Interceptions	1	Lynn, Gabe vs West Virginia (Sep 07, 2013)
	1	Lynn, Gabe vs West Virginia (Sep 07, 2013)
	1	Wilson, Julian at Notre Dame (Sep 28, 2013)
	1	Nelson, Corey at Notre Dame (Sep 28, 2013)
	1	Shannon, Frank at Notre Dame (Sep 28, 2013)
	1	Grissom, Geneo vs Texas (Oct 12, 2013)
	11	O(13000) O(100) O(100

TEAM GAME HIGHS

Rushes	57	vs West Virginia (Sep 07, 2013)
Yards Rushing	316	vs West Virginia (Sep 07, 2013)
Yards Per Rush	6.1	vs ULM (Aug 31, 2013)
TD Rushes	2	vs Tulsa (Sep 14, 2013)
	2	vs TCU (Oct 05, 2013)
Pass attempts	37	vs Tulsa (Sep 14, 2013)
Pass completions	27	vs Tulsa (Sep 14, 2013)
Yards Passing	413	vs Tulsa (Sep 14, 2013)
Yards Per Pass	11.2	vs Tulsa (Sep 14, 2013)
TD Passes	4	vs Tulsa (Sep 14, 2013)
Total Plays	83	vs ULM (Aug 31, 2013)
Total Offense	607	vs Tulsa (Sep 14, 2013)
Yards Per Play	7.5	vs Tulsa (Sep 14, 2013)
Points	51	vs Tulsa (Sep 14, 2013)
Sacks By	4	vs TCU (Oct 05, 2013)
First Downs	27	vs Tulsa (Sep 14, 2013)
Penalties	9	vs West Virginia (Sep 07, 2013)
Penalty Yards	78	vs ULM (Aug 31, 2013)
Turnovers	4	vs West Virginia (Sep 07, 2013)
Interceptions By	3	at Notre Dame (Sep 28, 2013)
Punts	7	vs ULM (Aug 31, 2013)
	7	vs TCU (Oct 05, 2013)
Punting Avg	46.3	vs Texas (Oct 12, 2013)
Long Punt	54	vs ULM (Aug 31, 2013)
Punts inside 20	4	vs ULM (Aug 31, 2013)
Long Punt Return	45	vs ULM (Aug 31, 2013)

OPPONENT INDIVIDUAL GAME HIGHS

Rushes	29	Gray, Johnathan, vs Texas (Oct 12, 2013)
Yards Rushing	148	ATKINSON, G., at Notre Dame (Sep 28, 2013)
TD Rushes	2	Boykin, Trevone, vs TCU (Oct 05, 2013)
	2	Sims, James, at Kansas (Oct 19, 2013)
Long Rush	80	ATKINSON, G., at Notre Dame (Sep 28, 2013)
Pass attempts	41	Millard, Paul, vs West Virginia (Sep 07, 2013)
Pass completions	21	Millard, Paul, vs West Virginia (Sep 07, 2013)
Yards Passing	226	GREEN, C., vs Tulsa (Sep 14, 2013)
TD Passes	2	REES, at Notre Dame (Sep 28, 2013)
	2	McCoy, Case, vs Texas (Oct 12, 2013)
Long Pass	59	McCoy, Case, vs Texas (Oct 12, 2013)
Receptions	7	White, Kevin, vs West Virginia (Sep 07, 2013)
Yards Receiving	100	JAMES, J., vs Tulsa (Sep 14, 2013)
TD Receptions	1	JONES, TJ, at Notre Dame (Sep 28, 2013)
•	1	NIKLAS, at Notre Dame (Sep 28, 2013)
	1	Davis, Mike, vs Texas (Oct 12, 2013)
	1	Johnson, Marcus, vs Texas (Oct 12, 2013)
	1	Mundine, Jimmay, at Kansas (Oct 19, 2013)
Long Reception	59	Johnson, Marcus, vs Texas (Oct 12, 2013)
Field Goals	3	Fera, Anthony, vs Texas (Oct 12, 2013)
Long Field Goal	50	Fera, Anthony, vs Texas (Oct 12, 2013)
Punts	10	Manton, Justin, vs ULM (Aug 31, 2013)
Punting Avg	46.2	Manton, Justin, vs ULM (Aug 31, 2013)
Long Punt	61	Manton, Justin, vs ULM (Aug 31, 2013)
Punts inside 20	4	Perry, Ethan, vs TCU (Oct 05, 2013)
Long Punt Return	85	Johnson, Daje, vs Texas (Oct 12, 2013)
Long Kickoff Return	29	WATTS, T., vs Tulsa (Sep 14, 2013)
	29	ATKINSON, G., at Notre Dame (Sep 28, 2013)
	29	Shepherd, J., at Kansas (Oct 19, 2013)
Tackles	16	Blakes, Cameron, vs ULM (Aug 31, 2013)
Sacks	2.0	Golson,Brandon, vs West Virginia (Sep 07, 2013)
	2.0	Jeffcoat, Jacks, vs Texas (Oct 12, 2013)
Tackles For Loss	3.0	JACKSON, S., vs Tulsa (Sep 14, 2013)
Interceptions	1	Smith, Cordero, vs ULM (Aug 31, 2013)
	1	Joseph,Karl, vs West Virginia (Sep 07, 2013)
	1	Cook,Darwin, vs West Virginia (Sep 07, 2013)
	1	Thomas, Duke, vs Texas (Oct 12, 2013)
	1	Whaley, Chris, vs Texas (Oct 12, 2013)
	1	Shepherd, J., at Kansas (Oct 19, 2013)

OPPONENT TEAM GAME HIGHS

Rushes	60	vs Texas (Oct 12, 2013)
Yards Rushing	255	vs Texas (Oct 12, 2013)
Yards Per Rush	7.6	at Notre Dame (Sep 28, 2013)
TD Rushes	2	vs Tulsa (Sep 14, 2013)
	2	vs TCU (Oct 05, 2013)
	2	at Kansas (Oct 19, 2013)
Pass attempts	41	vs West Virginia (Sep 07, 2013)
Pass completions	21	vs West Virginia (Sep 07, 2013)
Yards Passing	226	vs Tulsa (Sep 14, 2013)
Yards Per Pass	8.6	vs Texas (Oct 12, 2013)
TD Passes	2	at Notre Dame (Sep 28, 2013)
	2	vs Texas (Oct 12, 2013)
Total Plays	82	vs Texas (Oct 12, 2013)
Total Offense	445	vs Texas (Oct 12, 2013)
Yards Per Play	6.0	at Notre Dame (Sep 28, 2013)
Points	36	vs Texas (Oct 12, 2013)
Sacks By	4	vs Texas (Oct 12, 2013)
First Downs	24	vs Texas (Oct 12, 2013)
Penalties	8	vs West Virginia (Sep 07, 2013)
	8	at Notre Dame (Sep 28, 2013)
Penalty Yards	77	at Notre Dame (Sep 28, 2013)
Turnovers	4	vs West Virginia (Sep 07, 2013)
Interceptions By	2	vs West Virginia (Sep 07, 2013)
	2	vs Texas (Oct 12, 2013)
Punts	10	vs ULM (Aug 31, 2013)
Punting Avg	46.2	vs ULM (Aug 31, 2013)
Long Punt	61	vs ULM (Aug 31, 2013)
Punts inside 20	4	vs TCU (Oct 05, 2013)
Long Punt Return	85	vs Texas (Oct 12, 2013)

2013 Oklahoma Football Oklahoma Rushing/Receiving Game-by-Game (as of Oct 21, 2013) All games

Williams, Dam. RB 78-315/3 16-66/0 21-95/0 DNP 9-42/1 11-27/0 6-29/1	6-20/0 15-56/1 10-53/0 7-53/0 DNP
	10-53/0 7-53/0
Bell, Blake QB 57-201/0 2-10/0 2-21/0 10-24/0 12-59/0 14-61/0 727/0	7-53/0
Finch, Roy RB 27-190/0 4-42/0 3-0/0 8-68/0 3-15/0 1-0/0 1-12/0	DNP
Knight, Trevor QB 22-169/0 13-103/0 7-42/0 DNP 2-24/0 DNP DNP	
Ford, Keith RB 20-119/1 4-20/0 DNP 7-46/1 6-34/0	3-19/0
Millard, Trey FB 16-91/1 1-4/0 1-6/0 3-7/0 - 1-8/1 7-32/0	3-34/0
Shepard, S. WR 2-33/0 1-9/0 1-24/0	-
Ross, Alex RB 1-8/0 1-8/0 DNP	DNP
Saunders, Jalen WR 1-0/0 1-0/0	-
team 627/0 DNP 118/0 DNP 25/0 24/0 -	1-0/0
RECEIVING No-Yds/TD ULM WVU TLS ND TCU UT	KU
Shepard, S. WR 28-348/5 1-11/0 2-12/0 8-123/2 5-83/1 5-37/0 -	7-82/2
	4-47/0
Bester, L. WR 13-184/1 1-7/0 3-46/0 2-16/0 1-26/1 1-19/0 5-70/0	-
Reynolds, Jaz WR 7-153/1 1-12/0 - 4-109/0 1-16/0	1-16/1
Neal, Durron WR 10-133/0 2-27/0 - 4-64/0 - 4-42/0 -	-
	2-11/0
Finch, Roy RB 7-56/1 2-2/0 - 1-29/1 1-6/0 1-3/0 1-5/0	1-11/0
Clay, Brennan RB 8-53/0 2-7/0 4-21/0 1-12/0	1-13/0
Williams, Dam. RB 5-40/0 DNP 4-41/0 - 11/0	-
Bennett, Austin WR 2-23/0 1-11/0 DNP 1-12/0 DNP - DNP	-
Metoyer, Trey WR 2-18/1 1-13/1 - 1-5/0 - DNP DNP	DNP
Woods, Derrick WR 1-9/0 1-9/0 - DNP DNP	-

2013 Oklahoma Football Oklahoma Passing Game-by-Game (as of Oct 21, 2013) All games

#10 Bell, Blake	Comp	Att	Int	Pct	Yards	TD I	Long	Sacked	Effic
ULM	3	5	0	60.0	38	0	16	1-5	123.84
West Virginia	0	1	0	0.0	0	0	0	0-0	0.00
Tulsa	27	37	0	73.0	413	4	82	1-6	202.41
Notre Dame	22	30	0	73.3	232	2	54	0-0	160.29
TCU	20	31	0	64.5	152	0	19	3-23	105.70
Texas	12	26	2	46.2	133	0	47	4-35	73.74
Kansas	15	25	1	60.0	131	2	25	1-14	122.42
TOTALS	99	155	3	63.9	1099	8	82	10-83	136.59
#9 Knight, Trevor	Comp	Att	Int	Pct	Yards	TD I	Long	Sacked	Effic
ULM	11	28	1	39.3	86	3	18	1-9	93.30
West Virginia	10	20	2	50.0	119	1	32	1-6	96.48
Notre Dame	1	1	0	100.0	6	0	6	0-0	150.40
TOTALS	22	49	3	44.9	211	4	32	2-15	95.76
#11 Bester, L.	Comp	Att	Int	Pct	Yards	TD I	Long	Sacked	Effic
Kansas	1	1	0	100.0	49	1	49	0-0	841.60
TOTALS	1	1	0	100.0	49	1	49	0-0	841.60

2013 Oklahoma Football Oklahoma Total Tackles Game-by-Game (as of Oct 21, 2013) All games

Total Tackles	UA-A	Total	ULM	WVU	TLS	ND	TCU	UT	KU
Shannon, Frank LB	26-26	52	4-3	1-1	6-4	4-4	4-3	7-9	0-2
Hayes, Quentin DB	16-21	37	1-1	3-5	1-1	3-5	1-3	5-3	2-3
Alexander, D. LB	21-15	36	0-1	0-1	0-4	2-2	-	13-6	6-1
Tapper, Charles DE	14-18	32	2-1	2-3	1-5	0-4	4-1	1-2	4-2
Colvin, Aaron DB	25-7	32	4-0	3-1	DNP	2-0	5-0	6-3	5-3
Striker, Eric LB	9-18	27	1-0	1-4	3-1	0-2	1-1	2-5	1-5
Nelson, Corey LB	13-14	27	5-3	3-4	4-1	0-1	1-5	DNP	DNP
Sanchez, Zack DB	15-8	23	2-1	4-2	4-2	2-0	1-1	1-1	1-1
Lynn, Gabe DB	15-7	22	2-0	2-1	-	4-0	3-1	3-2	1-3
Ndulue, Chuka DE	6-16	22	DNP	1-0	-	-	2-4	3-12	-
Grissom, Geneo DE	10-11	21	2-0	1-2	0-3	3-3	0-1	2-0	2-2
Wilson, Julian DB	7-5	12	-	2-3	1-2	2-0	2-0	-	-
Wade, Jordan DT	4-4	8	1-1	DNP	-	-	2-0	0-2	1-1
Lindley, P.L. DE	3-4	7	-	DNP	-	DNP	DNP	0-2	3-2
Johnson, Cortez DB	2-5	7	DNP	1-2	1-1	DNP	-	0-2	-
Phillips, J. DT	2-5	7	1-1	0-1	0-3	1-0	DNP	DNP	DNP
Everett, Kass DB	4-1	5	-	1-0	0-1	-	DNP	1-0	2-0
Dimon, Matt DE	3-2	5	-	-	1-0	0-1	-	1-0	1-1
Franks, Trey DB	4-1	5	-	1-0	1-0	-	2-0	0-1	-
Franklin, Aaron LB	3-1	4	-	1-0	DNP	-	-	1-1	1-0
Evans, Jordan LB	1-3	4	-	-	1-3	-	-	-	DNP
Taylor, Stanvon DB	3-0	3	-	-	3-0	-	-	-	-
Russell, Quincy DT	0-3	3	0-2	DNP	0-1	DNP	DNP	DNP	DNP
Peterson, T. DT	1-2	3	DNP	-	-	DNP	0-2	1-0	DNP
Byrd, Hatari DB	1-2	3	-	DNP	1-2	DNP	DNP	DNP	DNP
Bester, L.	2-1	3	-	-	1-0	0-1	1-0	-	-
Gastelum, Caleb LB	3-0	3	3-0	-	-	-	-	-	-
Ford, Keith	1-1	2	-	DNP	0-1	-	-	1-0	-
Millard, Trey	2-0	2	-	1-0	-	-	1-0	-	-
Woods, Austin	0-1	1	-	-	-	0-1	-	-	DNP
Moore, LJ DB	0-1	1	-	DNP	0-1	DNP	DNP	DNP	DNP
Shepard, S.	1-0	1	-	-	-	-	-	-	1-0
Nelson, Chaz DE	0-1	1	-	-	0-1	-	-	-	-
Austin, Dakota DB	0-1	1	DNP	-	0-1	DNP	DNP	DNP	DNP
Onuoha, Mike DE	0-1	1	DNP	DNP	DNP	DNP	DNP	0-1	DNP
Williams, Dam.	1-0	1	-	1-0	DNP	-	-	-	-
Clay, Brennan	1-0	1	1-0	-	-	-	-	-	-

2013 Oklahoma Football Oklahoma Sacks Game-by-Game (as of Oct 21, 2013) All games

SACKS	UA-A	Total	ULM	WVU	TLS	ND	TCU	UT	KU
Tapper, Charles DE	4-1	4.5	-	-	0.5-2	-	2.0-11	-	2.0-11
Phillips, J. DT	1-1	1.5	-	-	0.5-2	1.0-5	DNP	DNP	DNP
Wade, Jordan DT	1-0	1.0	-	DNP	-	-	1.0-1	-	-
Colvin, Aaron DB	1-0	1.0	-	-	DNP	-	1.0-3	-	-
Nelson, Corey LB	1-0	1.0	1.0-1	-	-	-	-	DNP	DNP
Everett, Kass DB	1-0	1.0	-	1.0-9	-	-	DNP	-	-
Striker, Eric LB	1-0	1.0	-	-	-	-	-	-	1.0-8

2013 Oklahoma Football Oklahoma Tackle For Loss Game-by-Game (as of Oct 21, 2013) All games

TACKLES FOR LOSS	UA-A	Total	ULM	WVU	TLS	ND	TCU	UT	KU
Tapper, Charles DE	5-2	6.0	-	-	0.5-2	0.5-1	2.0-11	-	3.0-14
Colvin, Aaron DB	4-2	5.0	-	0.5-2	DNP	-	1.0-3	2.0-4	1.5-2
Striker, Eric LB	3-2	4.0	-	1.0-5	-	-	1.0-4	1.0-3	1.0-8
Grissom, Geneo DE	2-3	3.5	1.0-1	-	0.5-2	0.5-4	-	1.0-3	0.5-1
Nelson, Corey LB	3-0	3.0	2.0-5	-	1.0-1	-	-	DNP	DNP
Hayes, Quentin DB	2-2	3.0	-	0.5-1	-	0.5-1	-	2.0-3	-
Shannon, Frank LB	2-1	2.5	1.0-3	-	-	0.5-4	1.0-1	-	-
Everett, Kass DB	2-0	2.0	-	1.0-9	-	-	DNP	-	1.0-2
Phillips, J. DT	1-2	2.0	-	-	1.0-3	1.0-5	DNP	DNP	DNP
Wilson, Julian DB	1-1	1.5	-	-	0.5-1	1.0-5	-	-	-
Alexander, D. LB	1-1	1.5	-	-	0.5-1	-	-	1.0-1	-
Wade, Jordan DT	1-0	1.0	-	DNP	-	-	1.0-1	-	-
Evans, Jordan LB	0-1	0.5	-	-	0.5-0	-	-	-	DNP
Sanchez, Zack DB	0-1	0.5	-	-	0.5-1	-	-	-	-
Ndulue, Chuka DE	0-1	0.5	DNP	-	-	-	0.5-1	-	-
Peterson, T. DT	0-1	0.5	DNP	-	-	DNP	0.5-1	-	DNP

2013 Oklahoma Football Oklahoma Return Stats Game-by-Game (as of Oct 21, 2013) All games

PUNT RETURNS	No-Yds	ULM	WVU	TLS	ND	TCU	UT	KU
Saunders, Jalen	12-110	4-55	3-25	1-28	1-1	1-0	-	2-1
Dimon, Matt	1-14	-	-	-	-	-	-	1-14
KICK RETURNS	No-Yds	ULM	WVU	TLS	ND	TCU	UT	KU
Finch, Roy	5-161	-	-	-	2-35	-	2-97	1-29
Franks, Trey	3-92	-	-	2-52	1-40	-	-	-
Clay, Brennan	1-20	-	1-20	-	-	-	-	-
Millard, Trey	1-11	-	-	-	-	-	-	1-11
team	1-0	DNP	-	DNP	-	1-0	-	-
INT. RETURNS	No-Yds	ULM	WVU	TLS	ND	TCU	UT	KU
	No-Yds 2-0	ULM 1-0	WVU -	TLS -	ND 1-0	TCU -	UT -	<u>KU</u> -
Wilson, Julian Lynn, Gabe			WVU - 1-6				UT - -	KU - -
Wilson, Julian Lynn, Gabe	2-0	1-0	-	-	1-0	-	-	KU - -
INT. RETURNS Wilson, Julian Lynn, Gabe Grissom, Geneo Shannon, Frank	2-0 2-37	1-0 -	- 1-6	- 1-31	1-0 -	-	-	KU - - -
Wilson, Julian Lynn, Gabe Grissom, Geneo	2-0 2-37 1-54	1-0 - -	- 1-6 -	- 1-31 -	1-0 - -		- - 1-54	<u>KU</u> - - - DNP
Wilson, Julian Lynn, Gabe Grissom, Geneo Shannon, Frank	2-0 2-37 1-54 1-17 1-24	1-0 - - -	- 1-6 -	- 1-31 - -	1-0 - 1-17 1-24		- - 1-54 -	- - - DNP
Wilson, Julian Lynn, Gabe Grissom, Geneo Shannon, Frank Nelson, Corey	2-0 2-37 1-54 1-17	1-0 - -	- 1-6 - -	- 1-31 - -	1-0 - - 1-17		- - 1-54 - DNP	

##	PLAYER	GP-GS	ULM	WVU	TLS	ND	TCU	UT	KU
42	Alexander, D.	7/2	XXX	XXX	XXX	XXX	XXX	START	START
27	Austin, Dakota	2/-		XXX	XXX				
44	Barnett, Jed	7/-	XXX						
10	Bell, Blake	7/5	XXX	XXX	START	START	START	START	START
83	Bennett, Austin	4/-	XXX		XXX		XXX		XXX
11	Bester, L.	7/4	XXX	XXX	START	START	START	START	XXX
8G	Bothun, Grant	7/-	XXX						
4	Byrd, Hatari	2/-	XXX		XXX				
24	Clay, Brennan	7/7	START						
14	Colvin, Aaron	6/6	START	START		START	START	START	START
56	Darlington, Ty	2/-	XXX			XXX			
90	Dimon, Matt	7/-	XXX						
2E	Evans, Jordan	6/-	XXX	XXX	XXX	XXX	XXX	XXX	
23	Everett, Kass	6/-	XXX	XXX	XXX	XXX		XXX	XXX
72	Farniok, Derek	1/-				XXX			
29	Favors, Rashod	7/-	XXX						
59	Feo, Tony	6/-	XXX	XXX	XXX		XXX	XXX	XXX
22	Finch, Roy	7/1	XXX	START	XXX	XXX	XXX	XXX	XXX
21	Ford, Keith	6/-	XXX		XXX	XXX	XXX	XXX	XXX
25	Franklin, Aaron	6/-	XXX	XXX		XXX	XXX	XXX	XXX
32	Franks, Trey	7/-	XXX						
45	Gastelum, Caleb	7/-	XXX						
82	Green, Brannon	7/-	XXX						
85	Grissom, Geneo	7/4	START	START	START	START	XXX	XXX	XXX
1H	Hayes, Quentin	7/7	START						
39	Hodgson, Nick	7/-	XXX						
52	Hughes, JP	7/-	XXX						
18	Hunnicutt, M.	7/-	XXX						
64	Ikard, Gabe	7/7	START						
68	Irwin, Bronson	7/3	XXX	XXX	XXX	XXX	START	START	START
2J	Johnson, Cortez	5/-		XXX	XXX		XXX	XXX	XXX
54	Kasitati, Nila	6/4	START	START	START	START	XXX		XXX
9	Knight, Trevor	3/2	START	START		XXX			
40	Lindley, P.L.	4/1	XXX		XXX			XXX	START
9L	Lynn, Gabe	7/7	START						
78	Marrs, Kyle	7/-	XXX						
17	Metoyer, Trey	4/-	XXX	XXX	XXX	XXX			
33	Millard, Trey	7/4	START	START	XXX	XXX	XXX	START	START
1M	Moore, LJ	2/-	XXX		XXX				
98	Ndulue, Chuka	6/3		XXX	XXX	XXX	START	START	START
5	Neal, Durron	7/1	XXX	XXX	XXX	XXX	XXX	XXX	START
99	Nelson, Chaz	7/-	XXX						
7	Nelson, Corey	5/5	START	START	START	START	START		
94	Peterson, T.	4/-		XXX	XXX		XXX	XXX	
80	Phillips, J.	4/4	START	START	START	START			
16	Reynolds, Jaz	7/3	XXX	XXX	START	START	START	XXX	XXX
48	Ripkowski, A.	7/1	START	XXX	XXX	XXX	XXX	XXX	XXX

##	PLAYER	GP-GS	ULM	WVU	TLS	ND	TCU	UT	KU
28	Ross, Alex	5/-	XXX	XXX	XXX	XXX	XXX		
95	Russell, Quincy	2/-	XXX		XXX				
15	Sanchez, Zack	7/7	START						
8	Saunders, Jalen	7/7	START						
77	Savage, Dionte	7/-	XXX						
20	Shannon, Frank	7/7	START						
74	Shead, Adam	7/7	START						
3	Shepard, S.	7/7	START						
19	Striker, Eric	7/7	START						
91	Tapper, Charles	7/7	START						
31	Taylor, Londell	4/-				XXX	XXX	XXX	XXX
6T	Taylor, Stanvon	7/1	XXX	XXX	START	XXX	XXX	XXX	XXX
13	Thomas, Ahmad	6/-	XXX	XXX		XXX	XXX	XXX	XXX
71	Thompson, Tyrus	7/7	START						
93	Wade, Jordan	6/3	XXX		XXX	XXX	START	START	START
26	Williams, Dam.	6/-	XXX	XXX		XXX	XXX	XXX	XXX
79	Williams, Daryl	7/7	START						
2	Wilson, Julian	7/6	START	START	START	START	START	START	XXX
50	Woods, Austin	6/-	XXX	XXX	XXX	XXX	XXX	XXX	
12	Woods, Derrick	5/-	XXX	XXX	XXX	XXX			XXX

2013 Oklahoma Football Oklahoma By-Quarter Statistics (as of Oct 21, 2013) All games

3rd-Down Conversions

Date	Opponent		Score	Over	all	1st C	tr	2nd C	2tr	3rd C	2tr	4th Q	tr	Overtin	ne
Aug 31, 2013	ULM	W	34-0	7-17	41.2	1-5	20.0	4-6	66.7	2-3	66.7	0-3	0.0		
Sep 07, 2013	WEST VIRGINIA	W	16-7	5-17	29.4	2-6	33.3	2-5	40.0	0-3	0.0	1-3	33.3		
Sep 14, 2013	TULSA	W	51-20	12-16	75.0	3-4	75.0	4-5	80.0	4-5	80.0	1-2	50.0		
Sep 28, 2013	at Notre Dame	W	35-21	5-14	35.7	0-2	0.0	2-3	66.7	1-4	25.0	2-5	40.0		
Oct 05, 2013	TCU	W	20-17	3-13	23.1	0-3	0.0	2-5	40.0	0-2	0.0	1-3	33.3		
Oct 12, 2013	vs Texas	L	20-36	2-13	15.4	1-4	25.0	0-2	0.0	1-4	25.0	0-3	0.0		
Oct 19, 2013	at Kansas	W	34-19	7-14	50.0	0-2	0.0	2-4	50.0	3-4	75.0	2-4	50.0		
	Oklahoma			41-104	39.4	7-26	26.9	16-30	53.3	11-25	44.0	7-23	30.4	0-0	0.0
	Opponents			34-101	33.7	11-25	44.0	9-26	34.6	9-27	33.3	5-23	21.7	0-0	0.0

4th-Down Conversions

Date	Opponent		Score	Over	all	1st (2tr	2nd (Qtr	3rd Q	!tr	4th Q	tr	Overtin	ne
Aug 31, 2013	ULM	W	34-0	0-0	0.0	0-0	0.0	0-0	0.0	0-0	0.0	0-0	0.0		
Sep 07, 2013	WEST VIRGINIA	W	16-7	0-0	0.0	0-0	0.0	0-0	0.0	0-0	0.0	0-0	0.0		
Sep 14, 2013	TULSA	W	51-20	0-0	0.0	0-0	0.0	0-0	0.0	0-0	0.0	0-0	0.0		
Sep 28, 2013	at Notre Dame	W	35-21	0-1	0.0	0-0	0.0	0-1	0.0	0-0	0.0	0-0	0.0		
Oct 05, 2013	TCU	W	20-17	2-2	100.0	1-1	100.0	1-1	100.0	0-0	0.0	0-0	0.0		
Oct 12, 2013	vs Texas	L	20-36	0-1	0.0	0-0	0.0	0-0	0.0	0-0	0.0	0-1	0.0		
Oct 19, 2013	at Kansas	W	34-19	0-1	0.0	0-0	0.0	0-0	0.0	0-1	0.0	0-0	0.0		
	Oklahoma			2-5	40.0	1-1	100.0	1-2	50.0	0-1	0.0	0-1	0.0	0-0	0.0
	Opponents			2-7	28.6	0-0	0.0	0-1	0.0	1-2	50.0	1-4	25.0	0-0	0.0

Time of Possession

Date	Opponent		Score	Overall	1st Qtr	2nd Qtr	3rd Qtr	4th Qtr	Overtime
Aug 31, 2013	ULM	W	34-0	32:39	6:25	10:57	7:13	8:04	
Sep 07, 2013	WEST VIRGINIA	W	16-7	34:26	9:13	8:30	6:48	9:55	
Sep 14, 2013	TULSA	W	51-20	35:16	8:03	9:45	9:20	8:08	
Sep 28, 2013	at Notre Dame	W	35-21	35:44	4:31	8:33	10:29	12:11	
Oct 05, 2013	TCU	W	20-17	29:58	8:54	10:42	2:12	8:10	
Oct 12, 2013	vs Texas	L	20-36	24:45	6:58	5:27	8:18	4:02	
Oct 19, 2013	at Kansas	W	34-19	33:22	4:21	8:10	8:29	12:22	
	Oklahoma		Total	226:10	48:25	62:04	52:49	62:52	0:00
			Avg.	32:18	6:55	8:52	7:32	8:58	0:00
	Opponents		Total	193:50	56:35	42:56	52:11	42:08	0:00
			Avg.	27:41	8:05	6:08	7:27	6:01	0:00

2013 Oklahoma Football Oklahoma Red-Zone Results (as of Oct 21, 2013) All games

Oklahoma Inside Opponent Red-Zone

				Times	Times	Total		Rush	Pass	FGs		Failed	to sco	re inside	RZ	
Date	Opponent		Score	In RZ	Scored	Pts	TDs	TDs	TDs	Made	FGA	Down	Int	Fumb	Half	Game
Aug 31, 2013	ULM	W	34-0	5	5	31	4	1	3	1	0	0	0	0	0	0
Sep 07, 2013	WEST VIRGINIA	W	16-7	5	3	13	1	0	1	2	1	0	1	0	0	0
Sep 14, 2013	TULSA	W	51-20	7	7	37	4	2	2	3	0	0	0	0	0	0
Sep 28, 2013	at Notre Dame	W	35-21	4	3	13	1	1	0	2	0	0	0	0	1	0
Oct 05, 2013	TCU	W	20-17	2	2	10	1	1	0	1	0	0	0	0	0	0
Oct 12, 2013	vs Texas	L	20-36	4	3	13	1	1	0	2	0	1	0	0	0	0
Oct 19, 2013	at Kansas	W	34-19	5	4	23	3	1	2	1	0	0	0	0	1	0
	Totals			32	27	140	15	7	8	12	1	1	1	0	2	0

27 of 32 (84.4%)

Opponents Inside Oklahoma Red-Zone

				Times	Times	Total		Rush	Pass	FGs		Failed	to sco	re inside	e RZ	
Date	Opponent		Score	In RZ	Scored	Pts	TDs	TDs	TDs	Made	FGA	Down	Int	Fumb	Half	Game
Aug 31, 2013	ULM	W	34-0	1	0	0	0	0	0	0	0	1	0	0	0	0
Sep 07, 2013	WEST VIRGINIA	W	16-7	1	0	0	0	0	0	0	0	0	0	0	1	0
Sep 14, 2013	TULSA	W	51-20	4	4	20	2	2	0	2	0	0	0	0	0	0
Sep 28, 2013	at Notre Dame	W	35-21	1	1	7	1	0	1	0	0	0	0	0	0	0
Oct 05, 2013	TCU	W	20-17	3	3	17	2	2	0	1	0	0	0	0	0	0
Oct 12, 2013	vs Texas	L	20-36	1	1	3	0	0	0	1	0	0	0	0	0	0
Oct 19, 2013	at Kansas	W	34-19	3	3	19	3	2	1	0	0	0	0	0	0	0
	Totals			14	12	66	8	6	2	4	0	1	0	0	1	0
	10 (11/05 70/)															

12 of 14 (85.7%)

NCAA Statistics

Oklahoma - 2013-14 Football Ranking Summary thru games 10/19/2013

Statistic	Natio nal Rank	Conference Rank	Value	National Leader	Value	Conference Leader	Value
3rd Down Conversion Pct (123 ran ked)	69	6	0.394	Louisville	0.636	Baylor	0.556
3rd Down Converstion Pct Defense (123 ranked)	29	4	0.337	Virginia	0.266	Texas Tech	0.300
4th Down Conversion Pct (121 ranked)	81	4	0.400	Wake Forest Minnesota	1.21.22.22.2	lowa St. Baylor	0.636
4th Down Conversion Pct Defense (123 ranked)	15	4	0.286	4 teams tied	0.000	Kansas	0.000
Blocked Kicks (43 ranked)	2	1	3	Minnesota	4	Kansas St. Oklahoma	3
Blocked Kicks Allowed (120 ran ked)	52	3	1	51 teams tied	C	lowa St. Texas Tech	0
Blocked Punts (8 ranked)	8	2	1	Georgia Tech	3	Kansas	2
Blocked Punts Allowed (122 ranked)	92	7	1	91 teams tied	0	6 teams tied	0
Completion Percentage (123 ranked)	65	5	0.595	East Carolina	0.737	Baylor	0.703
Fewest Penalties Per Game (123ran ked)	62	4	5.86	Tulsa Navy		lowa St. Texas	5.17 5.17
Fewest Penatly Yards Per Game (123 ranked)	54	2	46.57	Tulsa	20.83	Kansas St.	44.50
First Downs Defense (122 ranked)	8	2	105	Louisville Michigan St	94 94	Baylor	101
First Downs Offense (123 ranked)	43	3	153	Texas A&M	209	Texas Tech	201
Fumbles Lost (123 ranked)	38	3	4	4 teams tied	1	lowa St.	2
Fumbles Recovered (121 ranked)	70	8	4	North Texas Ball St.		lowa St. West Virginia	9 9
Kickoff Return Defense (123 ranked)	72	6	21.67	LaMonroe	12.00	Oklahoma St.	16.94
Kickoff Returns (123 ranked)	14	3	25.82	Miami (FL)	31.35	TCU	28.33
Net Punting (123 ranked)	116	10	33.06	Memphis	43.93	West Virginia	41.95
Pass Sacks Allowed (123 ran ked)	47	4	1.71	Toledo	0.43	Oklahoma St.	1.00
Passes Had Intercepted (123ranked)	51	3	6	New Mexico	1	Texas	3
Passes Intercepted (121 ranked)	55	6	7	Oregon St. Missouri	14	TCU	13
Passing Offense (123 ranked)	97	8	194.1	Oregon St.	442.1	Texas Tech	416.4
Passing Yards Allowed (123 ranked)	1	1	149.7	Ok lah oma	149.7	Oklahoma	149.7
Passing Yards per Completion (123ranked)	92	9	11.14	Baylor	19.41	Baylor	19.41
Punt Return Defense (123ranked)	116	7	17.54	Hou ston	-1.86	West Virginia	4.64
Punt Returns (123 ran ked)	51	8	9.54	Kan sas St.	24.67	Kansas St.	24.67
Red Zone Defense (123 ranked)	80	8	0.857	Bowling Green	0.500	Baylor	0.556
Red Zon e Offen se (123 ranked)	59	6	0.844	Florida St.	0.971	lowa St.	0.944
Rushing Defense (123 ranked)	43	5	143.7	Michigan St.	59.1	TCU	115.3
Rushing Offense (123 ranked)	17	2	227.9	Army	3401	Baylor	300.3
Scoring Defense (123 ranked)	9	2	17.1	Alabama	9.7	Baylor	16.2
Scoring Offense (123 ranked)	63	6	30.0	Baylor	64.7	Baylor	64.7
Tackles for Loss Allowed (123 ranked)	83	6	6.43	Stanford	3.00	Baylor	4.33
Team Pass Sacks (123 ran ked)	85	9	1.57	Virginia Tech Clemson	3.86 3.86	Baylor	3.50
Team Passing Efficiency (123 ranked)	67	6	130.27	Baylor	213.22	Baylor	213.22
Team Passing Efficiency Defense (123 ranked)	4			Michigan St.	88.41	Oklahoma	96.25
Team Tackles for Loss (123 ranked)	92	9	5.3	Clemson	9.6	Baylor	9.2
Time of Possession (123 ranked)	25		32:18	Florida	35:57	Oklahoma	32:18
Total Defense (123 ranked)	9	1	293.4	Michigan St.	228.0	Oklahoma	2934
Total Offense (123 ranked)	60		422.0	Baylor	714.3	Baylor	714.3
Turnover Margin (123ranked)	59		1000	Hou ston		Oklahoma St.	1.2
Turnovers Gained (123 ranked)	61	8		Hou ston	21	TCU	19
Turnovers Lost (123 ran ked)	44	5	10	Florida St.	4	Texas	7

Statistic	Player	National Rank	Conference Rank	Value	National Leader	Value	Conference Leader	Value
All Purpose (250 ranked)	Brennan Clay	184	15	81.29	Antonio Andrews, Western Ky.	230.00	Antwan Goodley, Baylor	142.67
Completion Percentage (100 ranked)	Blake Bell	29	2	0.639	Shane Carden, East Carolina	0.745	Bryce Petty, Baylor	0.7 05
Completions Per Game (134 ranked)	Blake Bell	87	7	14.14	Derek Carr, Fresno St.	36.00	J.W. Walsh, Oklahoma St.	18.67
Field Goal Percentage (99 ranked)	Mike Hunnicutt	16	2	0.938	15 players tied	1.000	Kyle Peterson, Baylor	1.00
Field Goals Per Game (123 ranked)	Mike Hunnicutt	2	2	2.1	Ryan Bustin, Texas Tech	2.3	Ryan Bustin, Texas Tech	2.3
Forced Fumbles (101 ranked)					Chidera Uzo-Diribe, Colorado	0.83	Brandon Golson, West Virginia	0.57
Fumbles Recovered (121 ranked)	P.L. Lindley Chuka Ndulue	72 121	10 13		Jeremiah McKinnon, FIU	1.00	6 players tied	0.3
In terception s (193 ran ked)	Gabe Lynn Julian Wilson	103 103	14 14		Steven Nelson, Oregon St. Jimmie Ward, Northern III.	0.7 0.7	Darwin Cook, West Virginia	0.6
Kickoff Return TDs (4 ranked)					Brandon Smith, Texas St. Autrey Golden, UTEP Ty Montgomery, Stanford	2 2 2	5 players tied	1
Kickoff Returns (98 ranked)					Ty Montgomery, Stanford	35.2	B.J. Catalon, TCU	26.9
Pass Sacks (83 ranked)	Charles Tapper	47	5	0.6	Aaron Donald, Pittsburgh	1.3	Jackson Jeffcoat, Texas	0.8
Passes Defended (46 ranked)	Zach Sanchez	16	4	1.4	Tim Bennett, Indiana	2.4	Jason Verrett, TCU	1.7
Passing Efficiency (110 ranked)	Blake Bell	50	3	136.6	Bryce Petty, Baylor	221.8	Bryce Petty, Baylor	221.8
Passing TDs (111 ranked)	Blake Bell Trevor Knight	74 111	5 10	8	Sean Mannion, Oregon St.		Bryce Petty, Baylor	15
Passing Yards (135 ranked)	Blake Bell	88	7	1,099	Sean Mannion, Oregon St.	2,992	Bryce Petty, Baylor	2,023
Passing Yards Per Game (135 ranked)	Blake Bell	91	7	157.0	Sean Mannion, Oregon St.	427.4	Bryce Petty, Baylor	337.2
Passing Yards per Completion (110 ranked)	Blake Bell	80	7		Bryce Petty, Baylor		Bryce Petty, Baylor	19.8
Points Responsible For (258 ran ked)	Mike Hunnicutt Blake Bell	74 158	4		Sean Mannion, Oregon St.		Bryce Petty, Baylor	120
Points Responsible For Per Game (197 ranked)	Mike Hunnicutt Blake Bell	94 176	9 16		Sean Mannion, Oregon St.	25.7	Bryce Petty, Baylor	20.0
Punt Return TDs (6 ranked)					5 players tied	2	Josh Stewart, Oklahoma St.	2
Punt Returns (66 ranked)	Jalen Saunders	31	6	9.2	Kevonte Martin-Manley, Iowa	25.8	Josh Stewart, Oklahoma St.	23.8
Punting (91 ranked)	Jed Barnett	50	5	41.7	Zac Murphy, Miami (OH)	47.4	Trevor Pardula, Kansas	44.8
Receiving TD's (102 ranked)	Sterling Shepard Jalen Saunders	31 102	3	5	Brandin Cooks, Oregon St.	12	Antwan Goodley, Baylor	8
Receiving Yards (400 ran ked)	Sterling Shepard Jalen Saunders Lacoltan Bester	142 214 362	10 18 26	348 278		1,176	Antwan Goodley, Baylor	851
Receiving Yards Per Game (399 ranked)	Sterling Shepard Jalen Saunders Lacoltan Bester	152 224 377	13 19 30	39.7	1	168.0	Antwan Goodley, Baylor	141.8
Receptions Per Game (391 ranked)	Jalen Saunders Sterling Shepard	130 138	13 14		Brandin Cooks, Oregon St.	10.9	Jace Amaro, Texas Tech	8.0
Rushing TDs (108 ranked)					Jay Ajayi, Boise St. Marion Grice, Arizon a St.	12 12	Lache Seastrunk, Baylor	10
Rushing Yards (299 ranked)	Brennan Clay Damien Williams Blake Bell Roy Finch	64 162 269 291	6 12 22 23	315 201		1,036	Lach e Seastrun k, Baylor	760
Rushing Yards Per Game (300 ranked)	Brennan Clay Damien Williams Blake Bell Roy Finch	73 133 265 281	6 11 24 25	70.9 52.5 28.7	Ka'Deem Carey, Arizona	161.0	Lache Seastrunk, Baylor	126.7
Scoring (250 ran ked)	Mike Hunnicutt Sterling Shepard	19 240	4 22	9.4 4.6	Marion Grice, Arizon a St.	15.4	Ryan Bustin, Texas Tech	11.7
Solo Tackles (58 ran ked)					Tyler Matakevich, Temple	11.1	Jacques Washington, Iowa St.	7.0
Tackles For Loss (34 ran ked)					Aaron Donald, Pittsburgh	2.1	Shawn Oakman, Baylor	1.8
Total Offense (300 ranked)	Blake Bell Brennan Clay Damien Williams	87 195 252	7 17 22	70.9		414.3	Bryce Petty, Baylor	345.7
Total Tackles (393 ranked)	Frank Shannon Aaron Colvin	115 393	10 31		Keith Smith, San Jose St.	14.8	Jeremiah George, Iowa St.	11.5